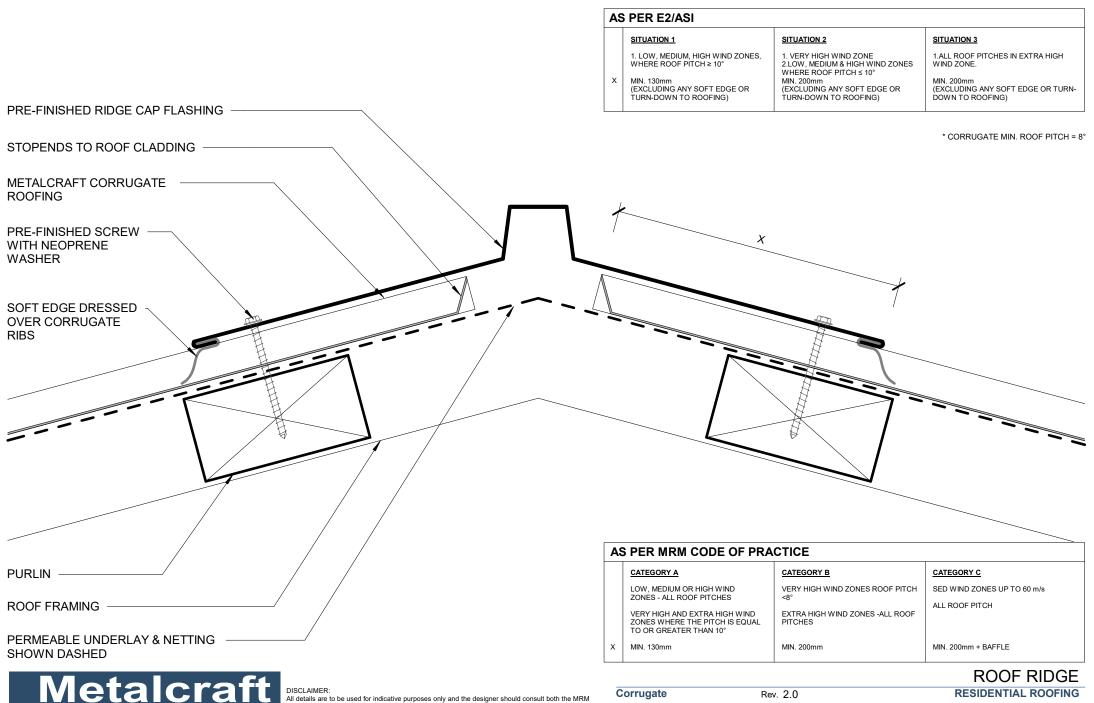
Corrugate

RESIDENTIAL ROOFING

DETAIL LIST		<u>Revision</u>	Date				
A 00 / 29	COVER SHEET			A 15 / 29	FLUSH EAVE WITH EXTERNAL GUTTER BRACKET	2.0	NOV 2023
A 01 / 29	ROOF RIDGE	2.0	NOV 2023	A 16 / 29	BARGE WITH PROFILED CLADDING	2.0	NOV 2023
A 02 / 29	ROOF RIDGE (ROUND)	2.0	NOV 2023	A 17 / 29	BARGE OVERHANG	2.0	NOV 2023
A 03 / 29	HEAD BARGE 01	2.0	NOV 2023	A 18 / 29	PARAPET WITH TRANSVERSE APRON	2.0	NOV 2023
A 04 / 29	HEAD BARGE 02	2.0	NOV 2023	A 19 / 29	TRANSVERSE APRON	2.0	NOV 2023
A 05 / 29	ROOF VALLEY	2.0	NOV 2023	A 20 / 29	PARALLEL APRON	2.0	NOV 2023
A 06 / 29	ASYMMETRICAL ROOF VALLEY	2.0	NOV 2023	A 21 / 29	PIPE PENETRATION DIRECT FIXED BOOT FLASHING	2.0	NOV 2023
A 07 / 29	INTERNAL GUTTER	2.0	NOV 2023	A 22 / 29	PIPE PENETRATION BACK TRAY BOOT FLASHING	2.0	NOV 2023
A 08 / 29	RAKING SECRET GUTTER	2.0	NOV 2023	A 23 / 29	3D RIDGE TO BARGE JUNCTION	2.0	NOV 2023
A 09 / 29	RAKING SECRET GUTTER (2 PART FLASHING)	2.0	NOV 2023	A 24 / 29	3D DUTCH GABLE	2.0	NOV 2023
A 10 / 29	ROOF - CHANGE PITCH	2.0	NOV 2023	A 25 / 29	3D APRON	2.0	NOV 2023
A 11 / 29	MANSARD	2.0	NOV 2023	A 26 / 29	BACK TRAY PENETRATION	2.0	NOV 2023
A 12 / 29	EAVE WITH METALLINE FASCIA	2.0	NOV 2023	A 27 / 29	3D CHIMNEY PENETRATION	2.0	NOV 2023
A 13 / 29	EAVE WITH SNOW STRAP	2.0	NOV 2023	A 28 / 29	3D RIDGE/BARGE FLASHINGS	2.0	NOV 2023
A 14 / 29	FLUSH EAVE WITH INTERNAL GUTTER BRACKET	2.0	NOV 2023	A 29 / 29	3D DUTCH GABLE FLASHINGS	2.0	NOV 2023

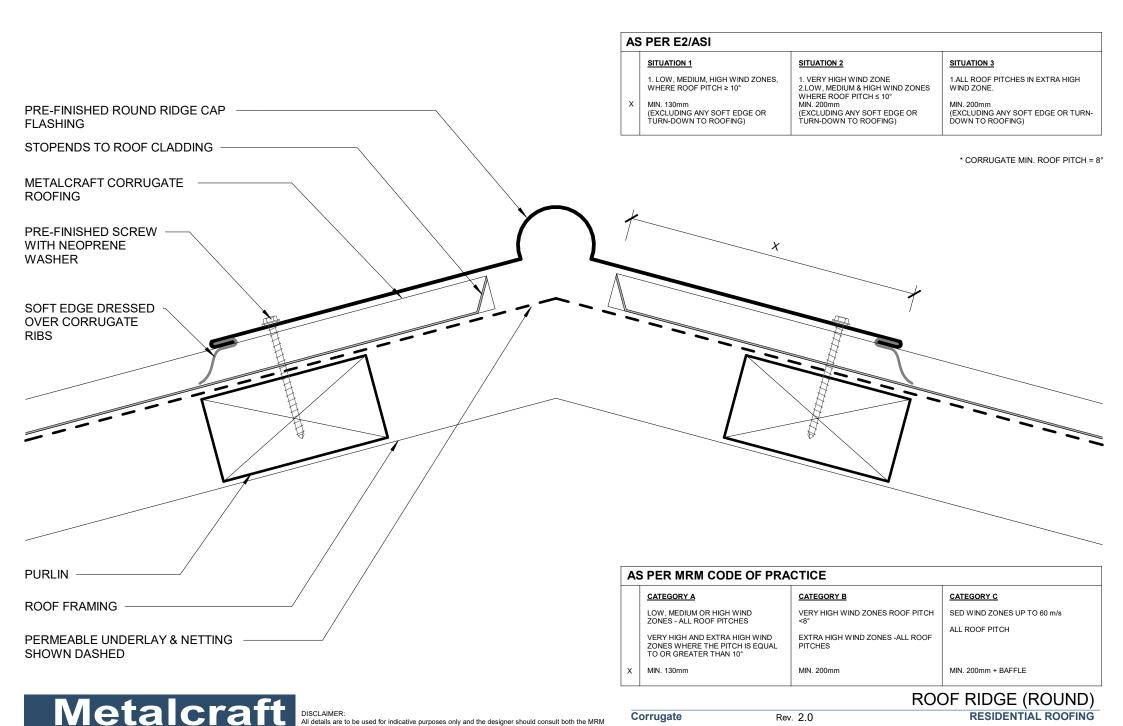




Roofing

www.metalcraftgroup.co.nz

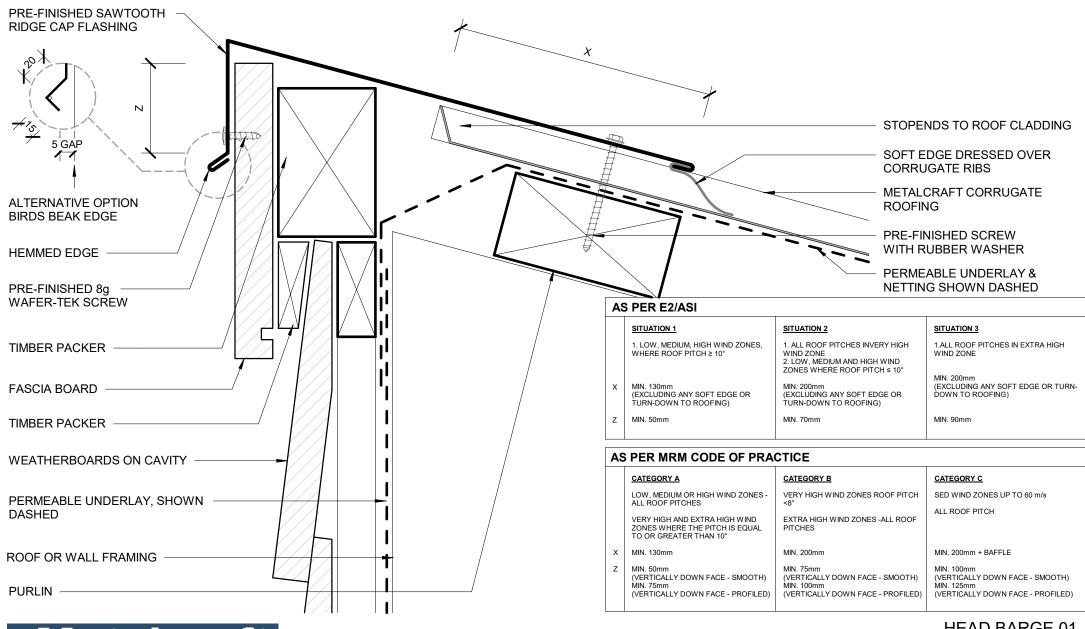
Corrugate	Rev. 2.0		RESIDENTIAL ROOFING
Reference RRCG	Date NOV 2023	Scale 1 : 2	Sheet A 01 / 29



Roofing

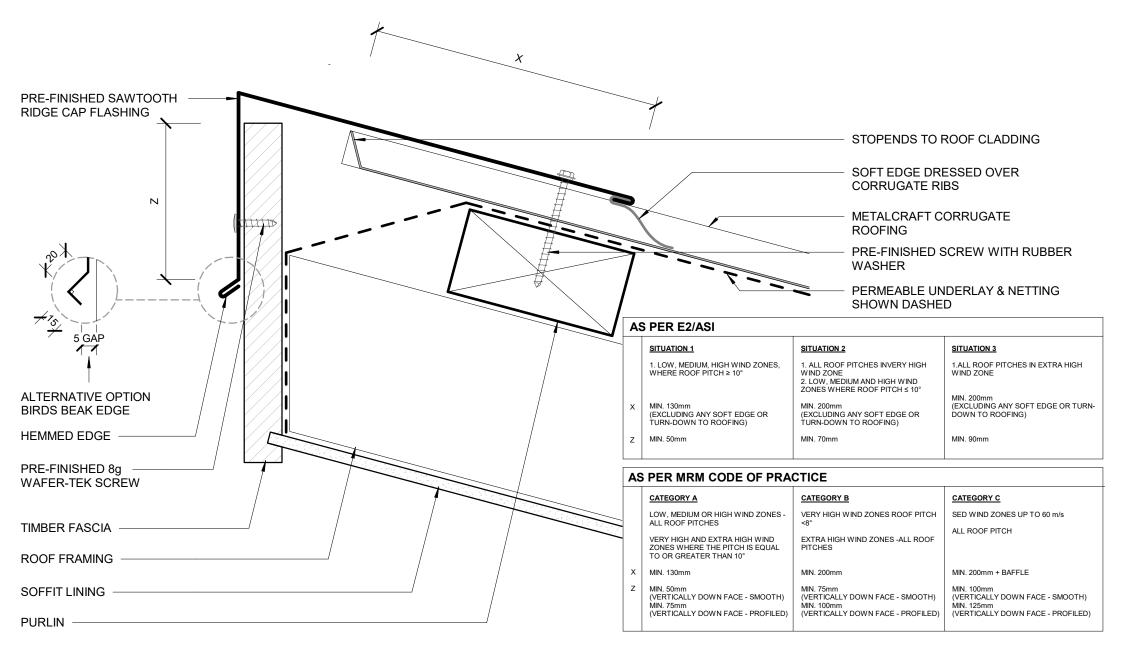
www.metalcraftgroup.co.nz

		ROOF	
Corrugate	Rev. 2.0		RESIDENTIAL ROOFING
Reference RRCG	Date NOV 2023	Scale 1 : 2	Sheet A 02 / 29



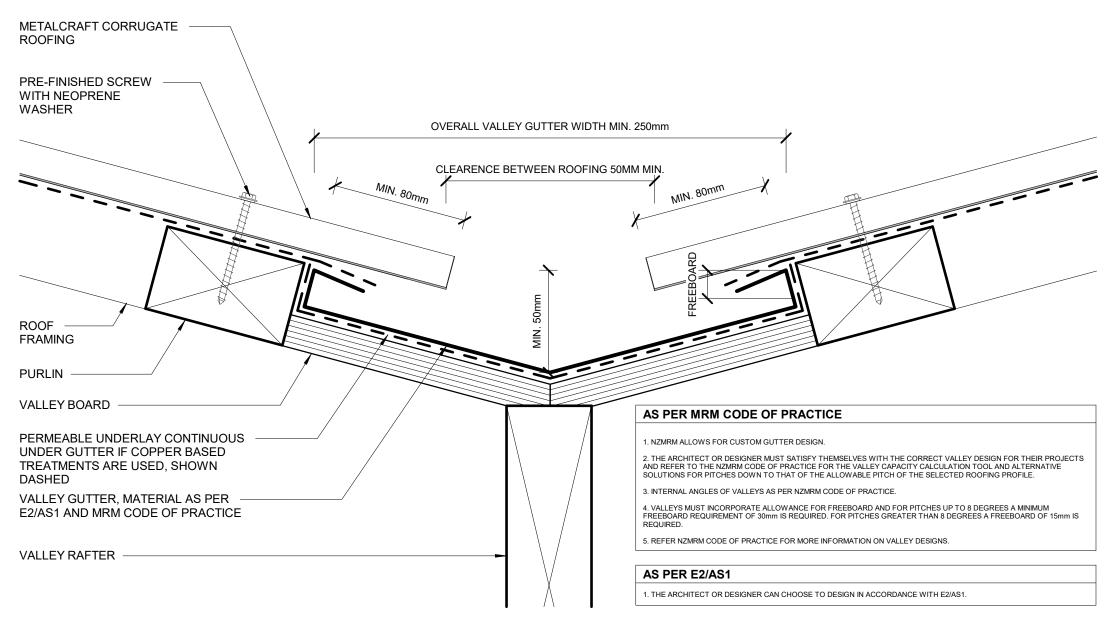
Metalcraft Roofing www.metalcraftgroup.co.nz

			IEAD DANGE UT
Corrugate	Rev. 2.0		RESIDENTIAL ROOFING
Reference RRCG	Date NOV 2023	Scale 1 : 2	Sheet A 03 / 29



Metalcraft Roofing www.metalcraftgroup.co.nz

Corrugate	Rev. 2.0		RESIDENTIAL ROOFING
Reference RRCG	Date NOV 2023	Scale 1 : 2	Sheet A 04 / 29



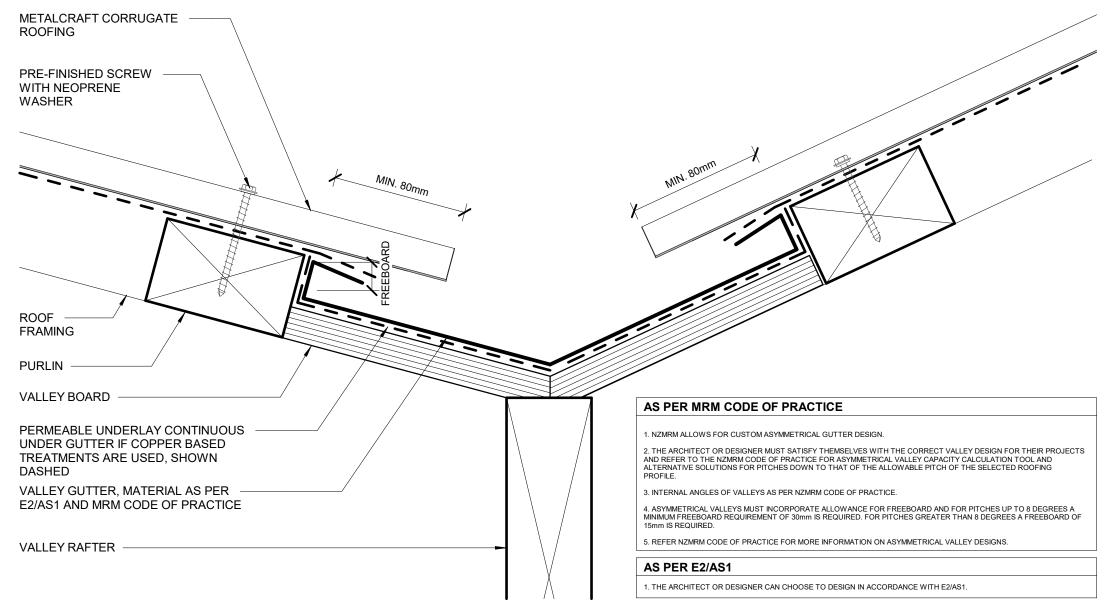
ROOF VALLEY



DISCLAIMER: All details are to be used for indicative purposes only and the designer should consult both the MRM code of practice version 3.0 / 2023, E2 and all other relevant building codes Details of the supporting mechanisms are indicative only. Compliance of the supporting mechanisms is

Decails or the supporting integrations are inducative unity. Comparate will clading. The undertains the interthe responsibility of the designer. Construction detail and any and any and the supporting integration is to be a single line for simplicity and is indicative only. Building paper type and method of installation should comply with underlay manufacturers recommendations and NZBC regulations.

Corrugate	Rev. 2.0		RESIDENTIAL ROOFING
Reference RRCG	Date NOV 2023	Scale 1 : 2	Sheet A 05 / 29



ASYMMETRICAL ROOF VALLEY

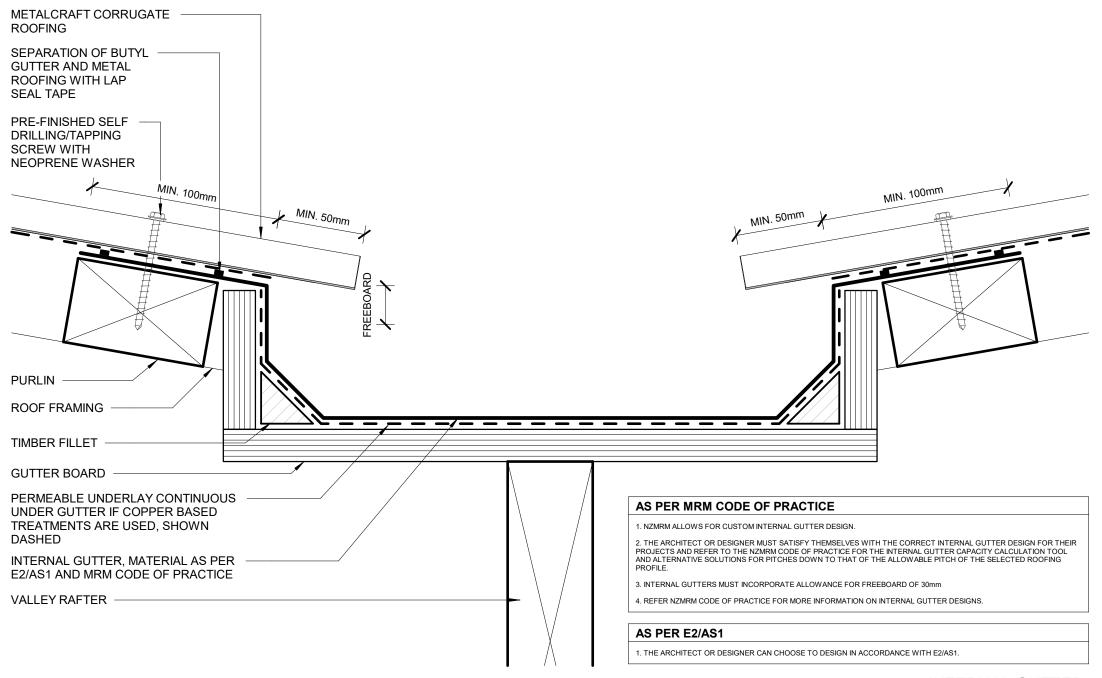
Metalcraft
Roofing
www.metalcraftgroup.co.nz

All details are to be used for indicative purposes only and the designer should consult both the MRM code of practice version 3.0 / 2023, E2 and all other relevant building codes

DISCLAIMER:

Details of the supporting mechanisms are indicative only. Compliance of the supporting mechanisms is the responsibility of the designer. Construction detail can vary for wall cladding. The underlay is detailed as a single line for simplicity and is indicative only. Building paper type and method of installation should comply with underlay manufacturers recommendations and NZBC regulations.

Corrugate	Rev. 2.0		RESIDENTIAL ROOFING
Reference RRCG	Date NOV 2023	Scale 1 : 2	Sheet A 06 / 29



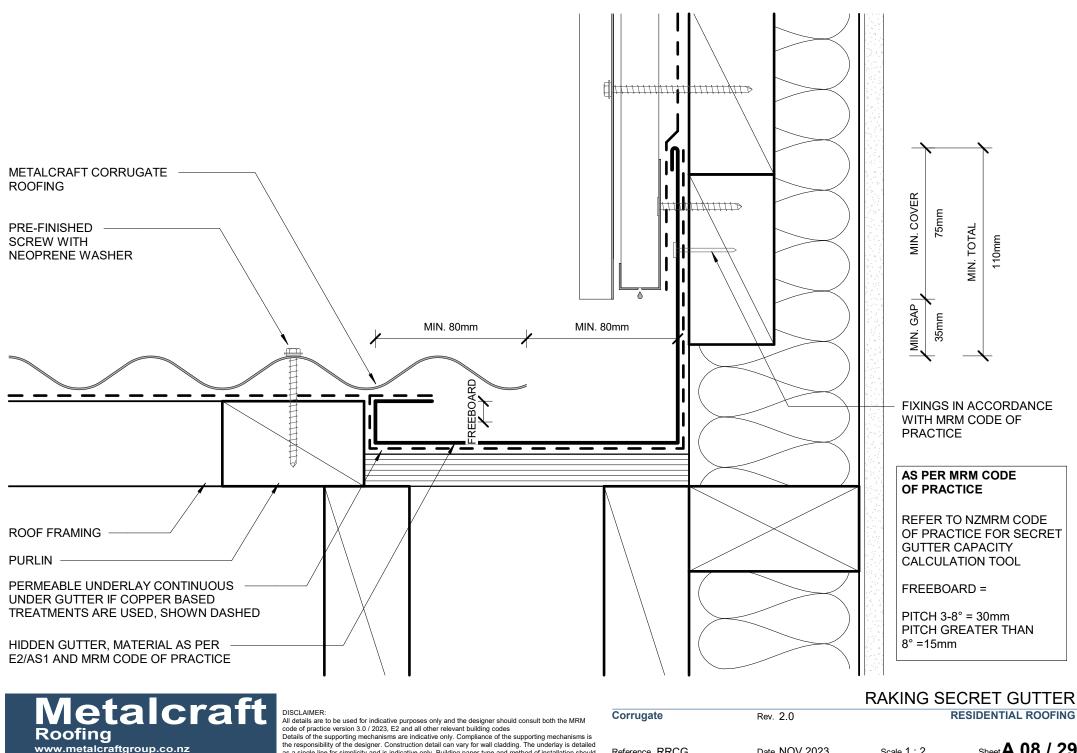
INTERNAL GUTTER

Metal	craft
Roofing	
www.metalcraftgroup	o.co.nz

DISCLAIMER: All details are to be used for indicative purposes only and the designer should consult both the MRM code of practice version 3.0 / 2023, E2 and all other relevant building codes

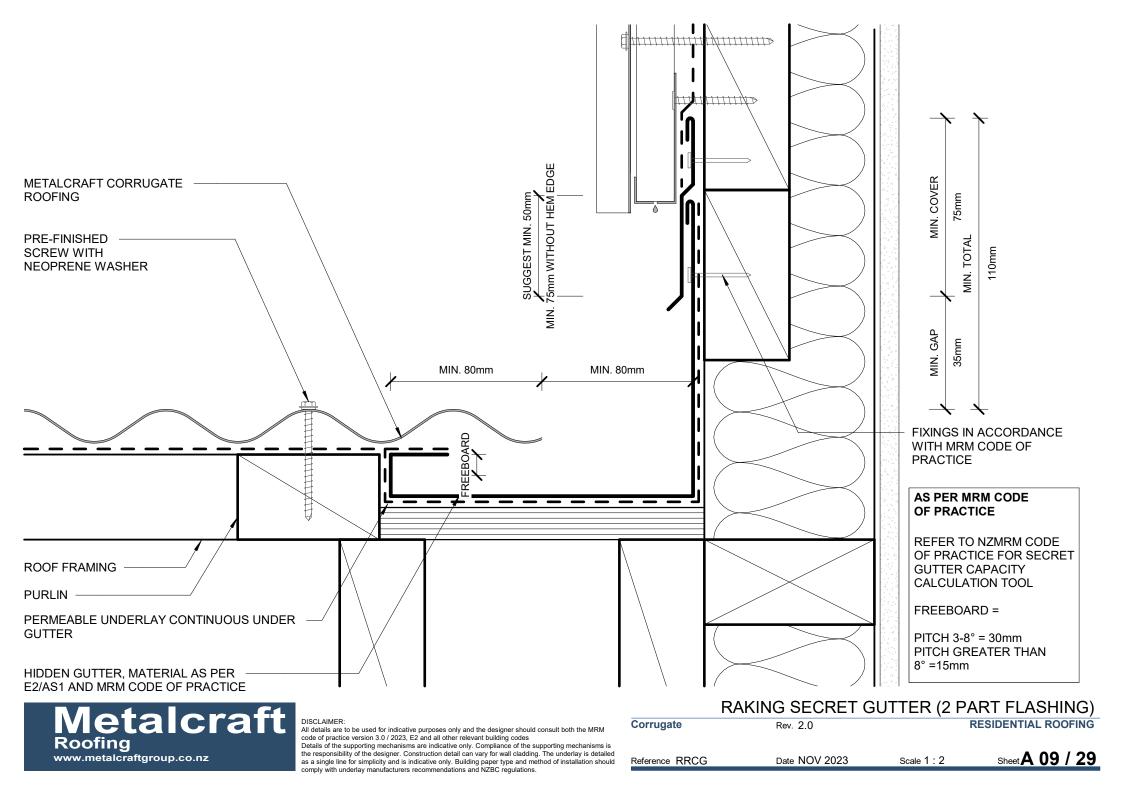
Details of the supporting mechanisms are indicative only. Compliance of the supporting mechanisms is the responsibility of the designer. Construction detail can vary for wall cladding. The underlay is detailed as a single line for simplicity and is indicative only. Building paper type and method of installation should comply with underlay manufacturers recommendations and NZBC regulations.

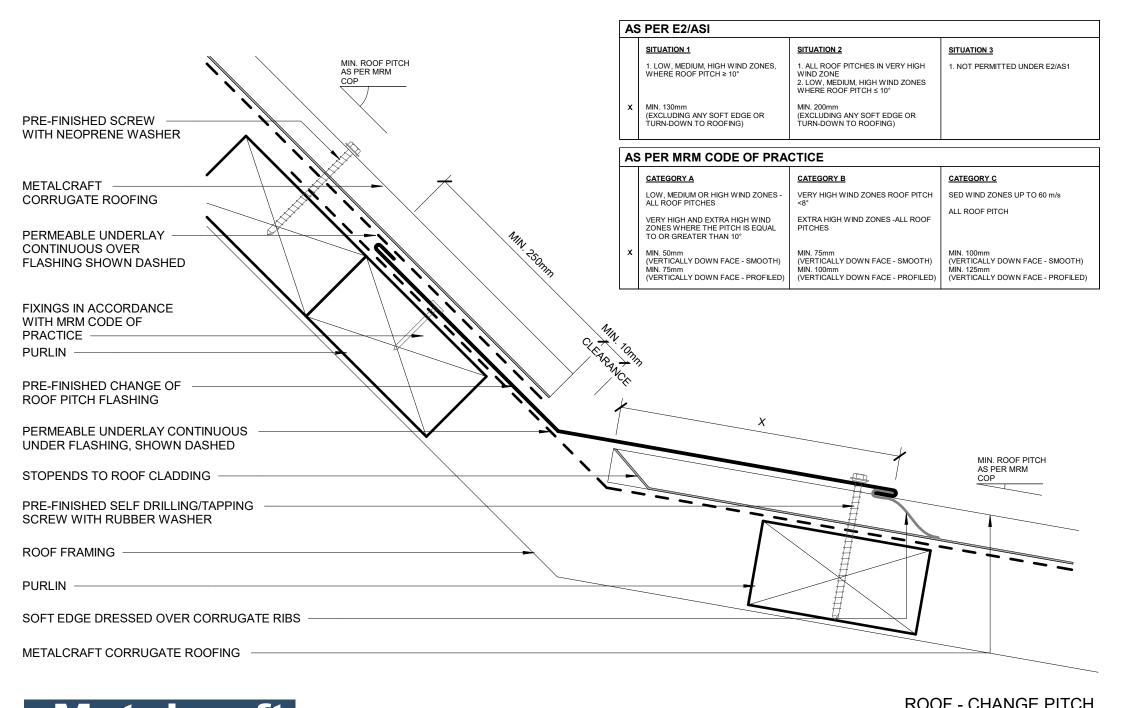
Corrugate	Rev. 2.0		RESIDENTIAL ROOFING
Reference RRCG	Date NOV 2023	Scale 1 : 2	Sheet A 07 / 29



the responsibility of the designer. Construction detail can vary for wall cladding. The underlay is detailed as a single line for simplicity and is indicative only. Building paper type and method of installation should comply with underlay manufacturers recommendations and NZBC regulations.

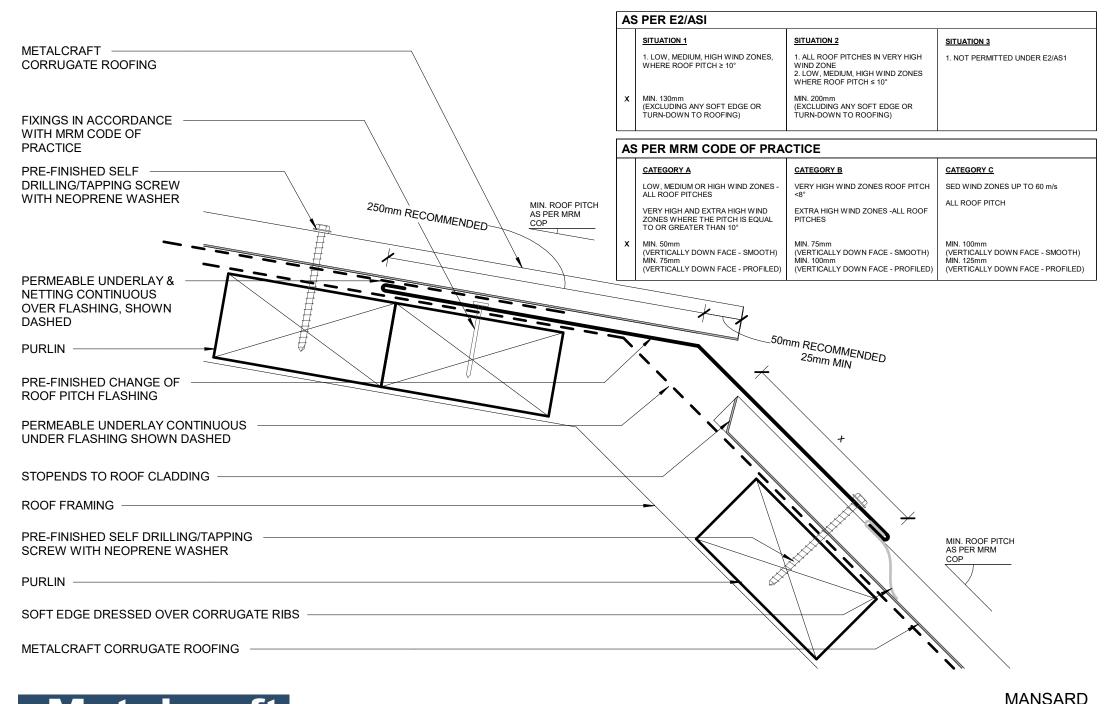
	Reference RRCG	Date NOV 2023	Scale 1 : 2	Sheet A 08 / 29
--	----------------	---------------	-------------	-----------------





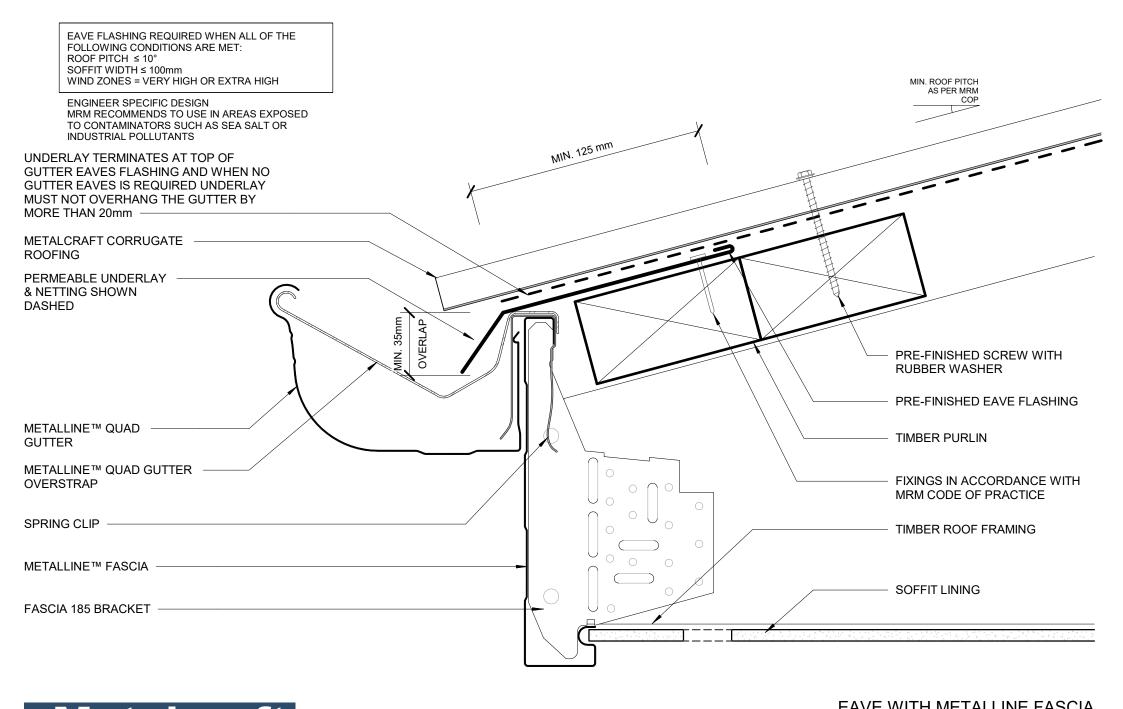


Corrugate	Rev. 2.0		RESIDENTIAL ROOFING
Reference RRCG	Date NOV 2023	Scale 1 : 2	Sheet A 10 / 29



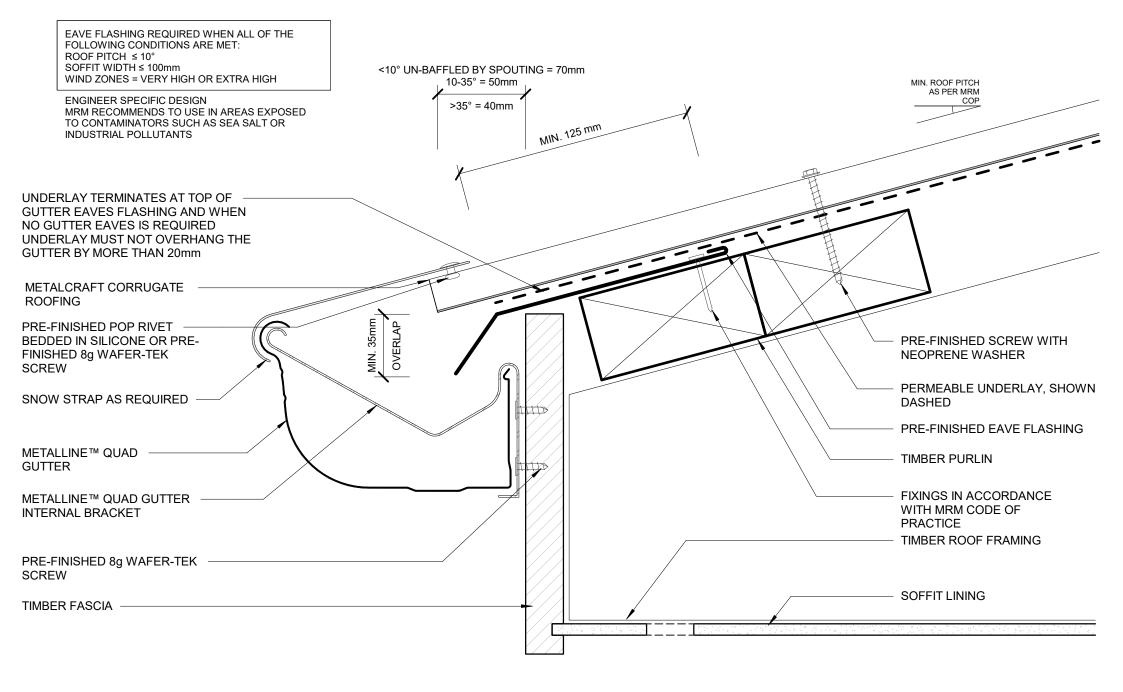


Corrugate	Rev. 2.0		RESIDENTIAL ROOFING
Reference RRCG	Date NOV 2023	Scale 1 : 2	Sheet A 11 / 29





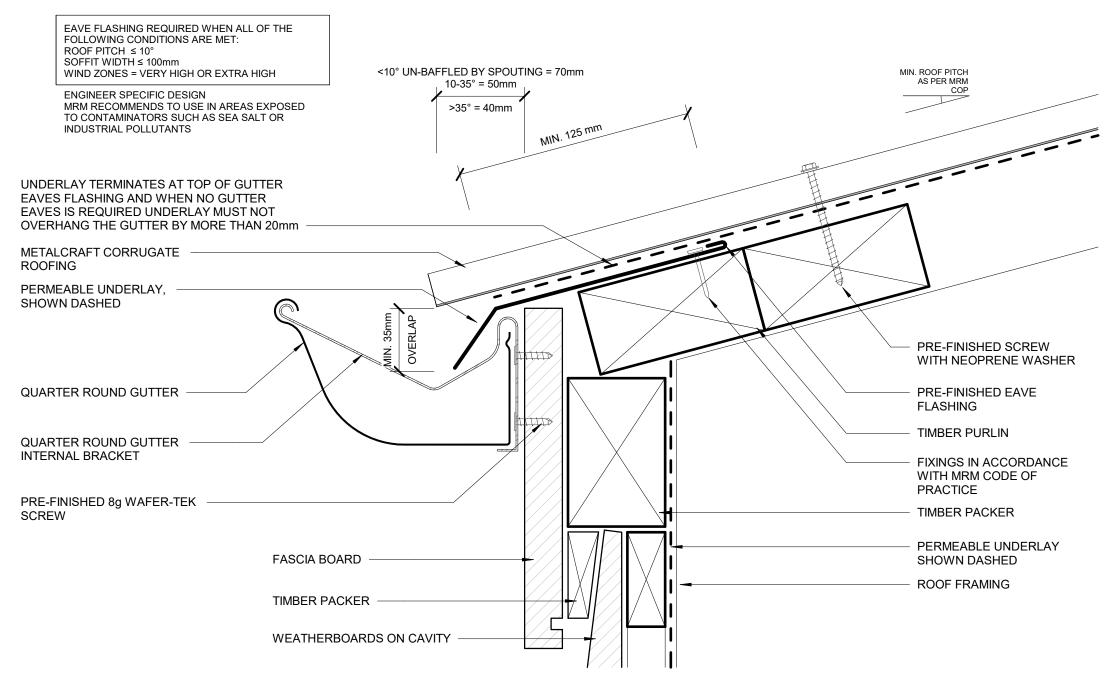
Corrugate	Rev. 2.0	R	ESIDENTIAL ROOFING
Reference RRCG	Date NOV 2023	Scale 1 : 2	Sheet A 12 / 29





Corrugate	Rev. 2.0		RESIDENTIAL ROOFING
Reference RRCG	Date NOV 2023	Scale 1 : 2	Sheet A 13 / 29

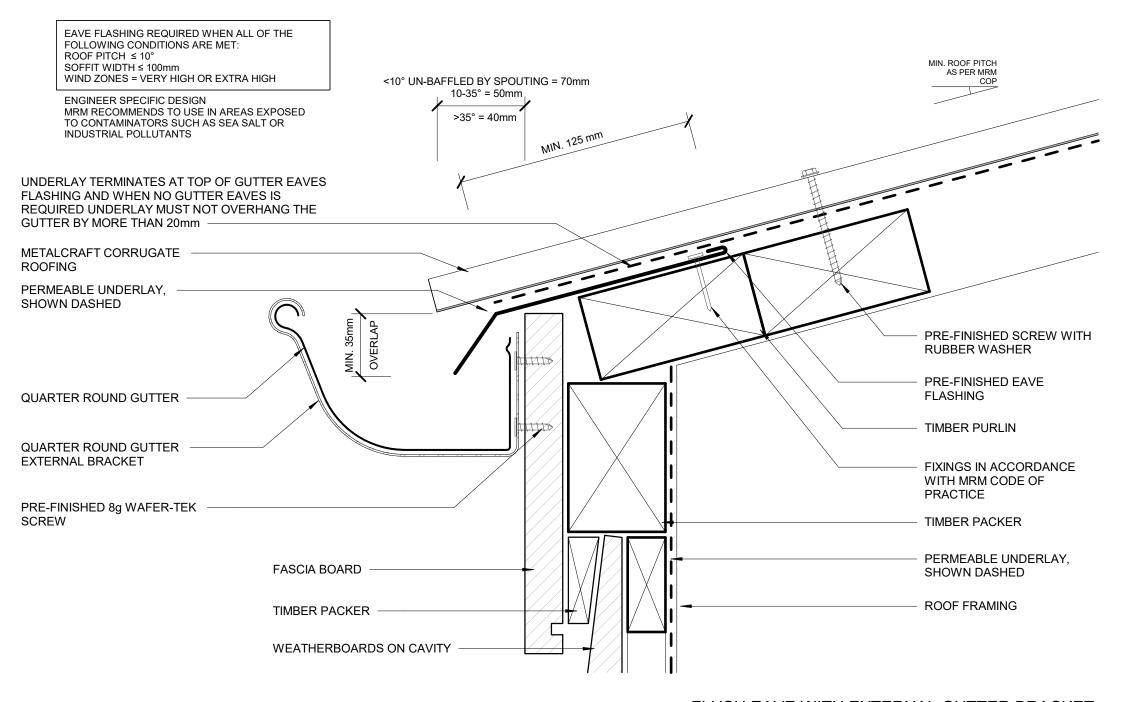
FAVE WITH SNOW STRAP





FLUSH EAVE WITH INTERNAL GUTTER BRACKET

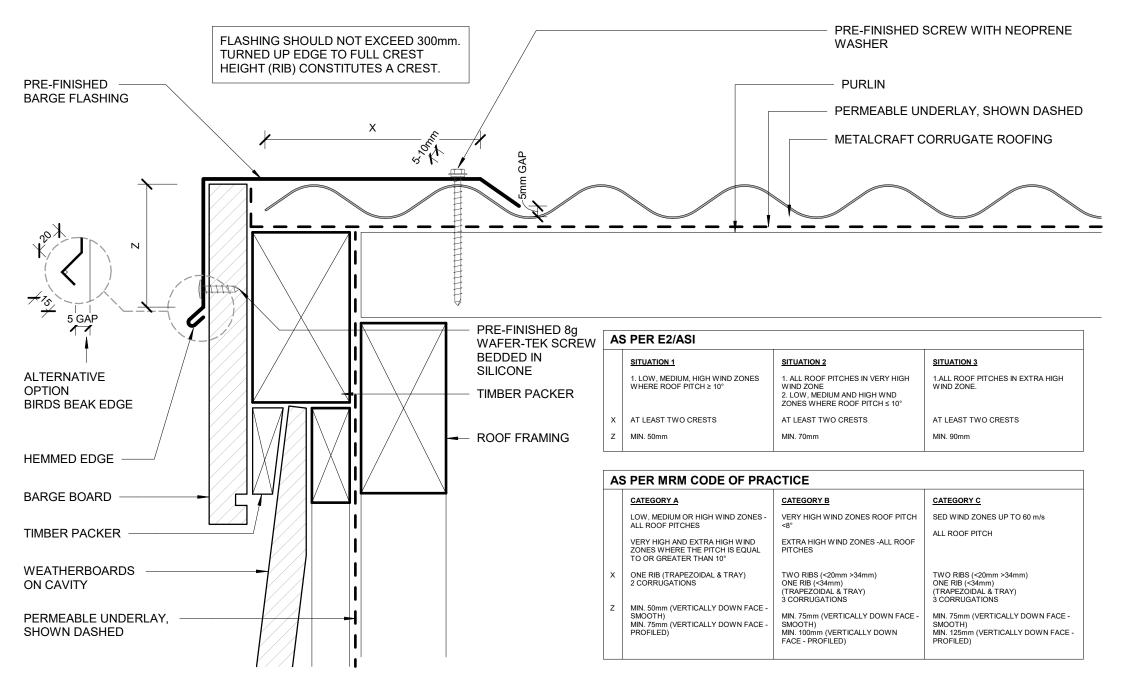
Corrugate	Rev. 2.0		RESIDENTIAL ROOFING
Reference RRCG	Date NOV 2023	Scale 1 : 2	Sheet A 14 / 29





FLUSH EAVE WITH EXTERNAL GUTTER BRACKET Corrugate REV. 2.0 RESIDENTIAL ROOFING

Reference RRCG	Date NOV 2023	Scale 1:2	Sheet A 15 / 29

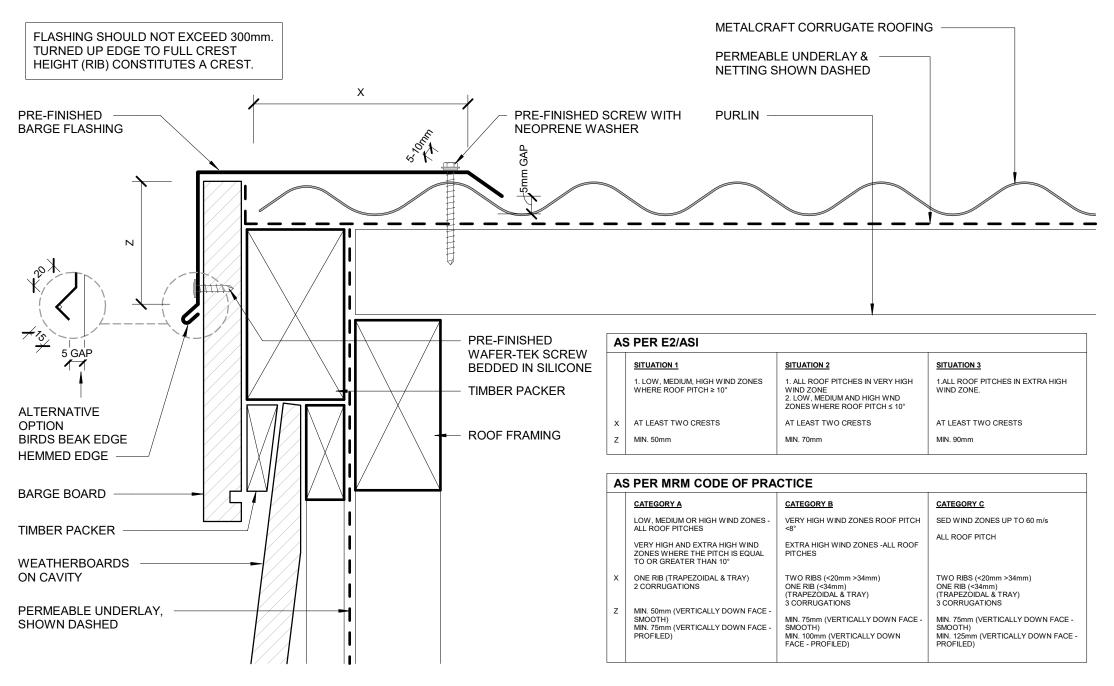




comply with underlay manufacturers recommendations and NZBC regulations.

BARGE WITH PROFILED CLADDING

Corrugate	Rev. 2.0	RESIDENTIAL ROOFING		
Reference RRCG	Date NOV 2023	Scale 1 : 2	Sheet A 16 / 29	

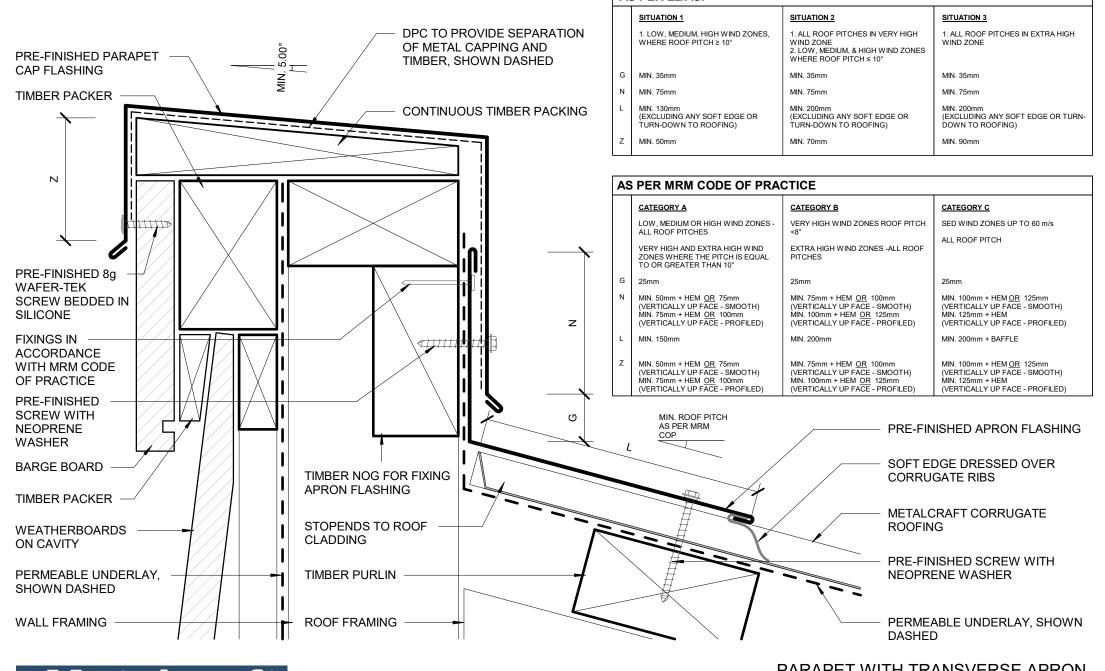




BARGE	OVERHANG
-------	----------

DESIDENTIAL BOOEINIC

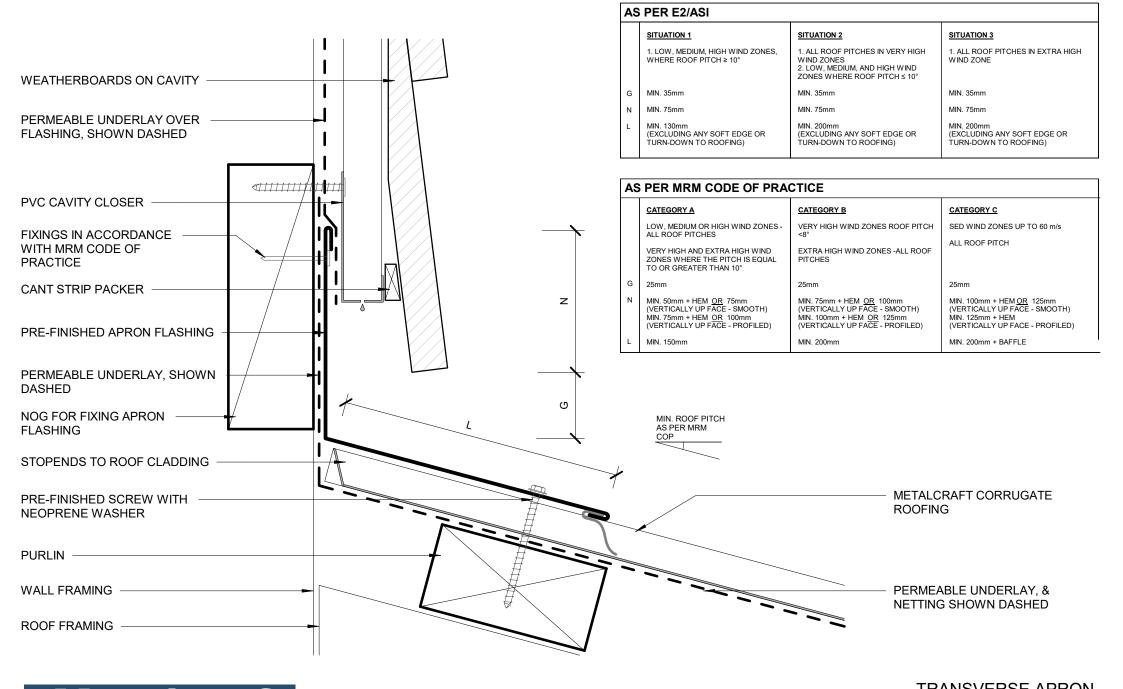
Corrugate	Rev. 2.0		RESIDENTIAL ROOFING
Reference RRCG	Date NOV 2023	Scale 1 : 2	Sheet A 17 / 29



AS PER E2/ASI

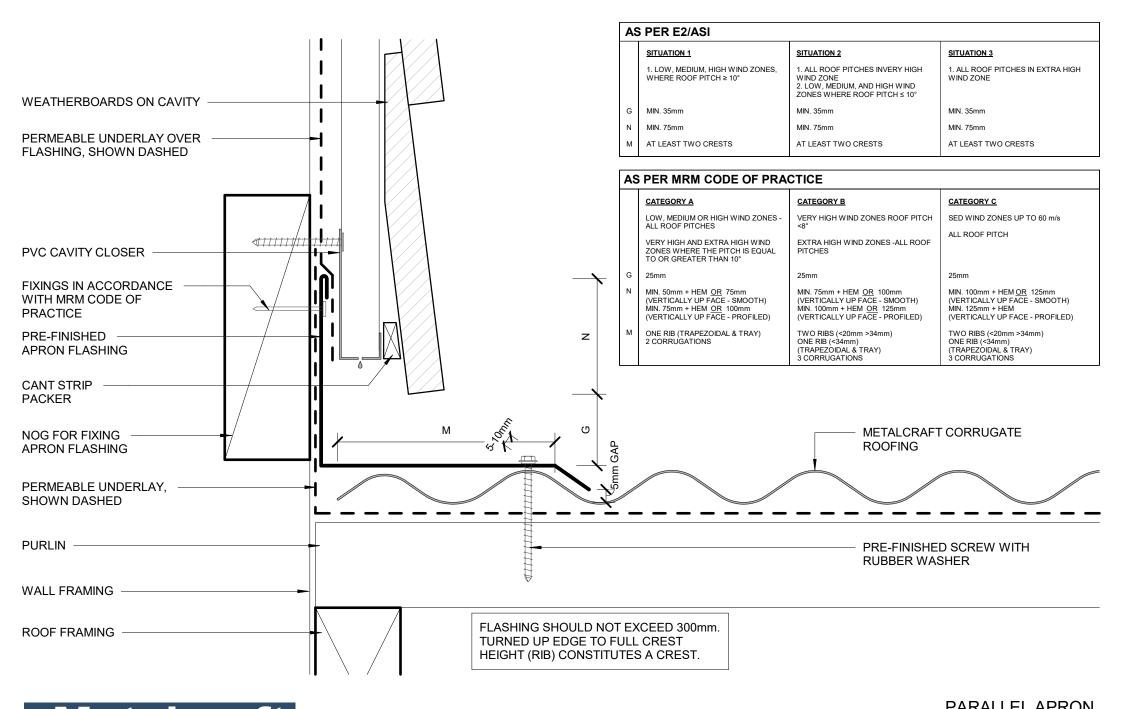


Corrugate	Rev. 2.0	RESIDENTIAL ROOFING	
Reference RRCG	Date NOV 2023	Scale 1 : 2 Sheet A 18 / 29	





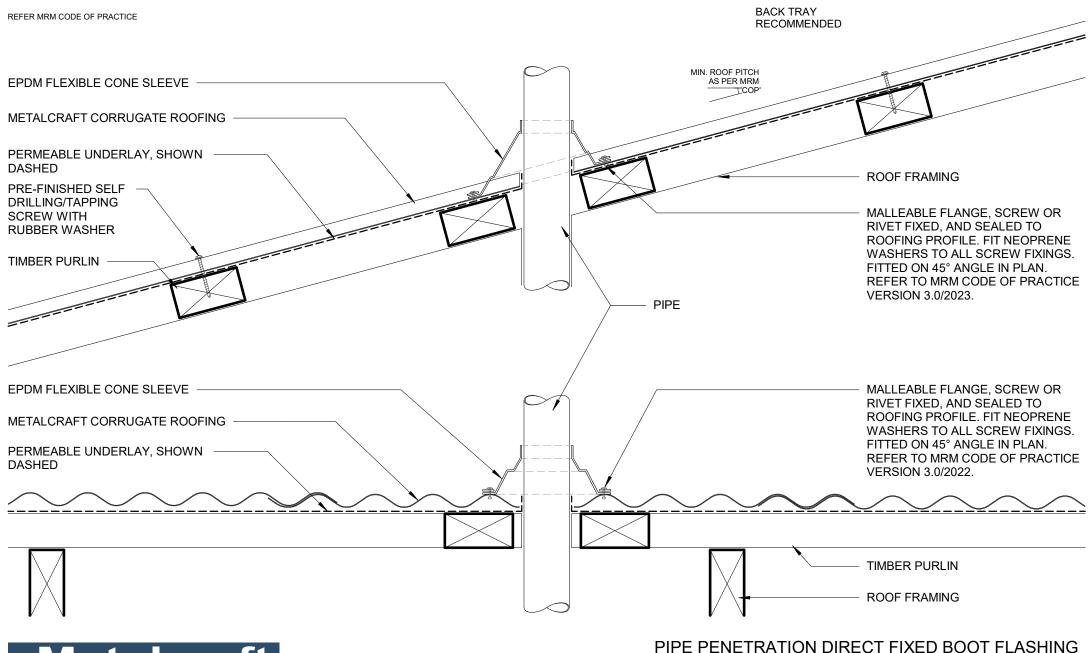
		INANG	DVENSE AFRON
Corrugate	Rev. 2.0		RESIDENTIAL ROOFING
Reference RRCG	Date NOV 2023	Scale 1 : 2	Sheet A 19 / 29





		17	
Corrugate	Rev. 2.0		RESIDENTIAL ROOFING
Reference RRCG	Date NOV 2023	Scale 1 : 2	Sheet A 20 / 29

* MINIMUM PITCH 8° FOR PIPE PENETRATION. BOOT FLASHINGS MUST BE FIXED DIAGONALLY TO THE FALL OF THE ROOF



Metalcraft Roofing www.metalcraftgroup.co.nz

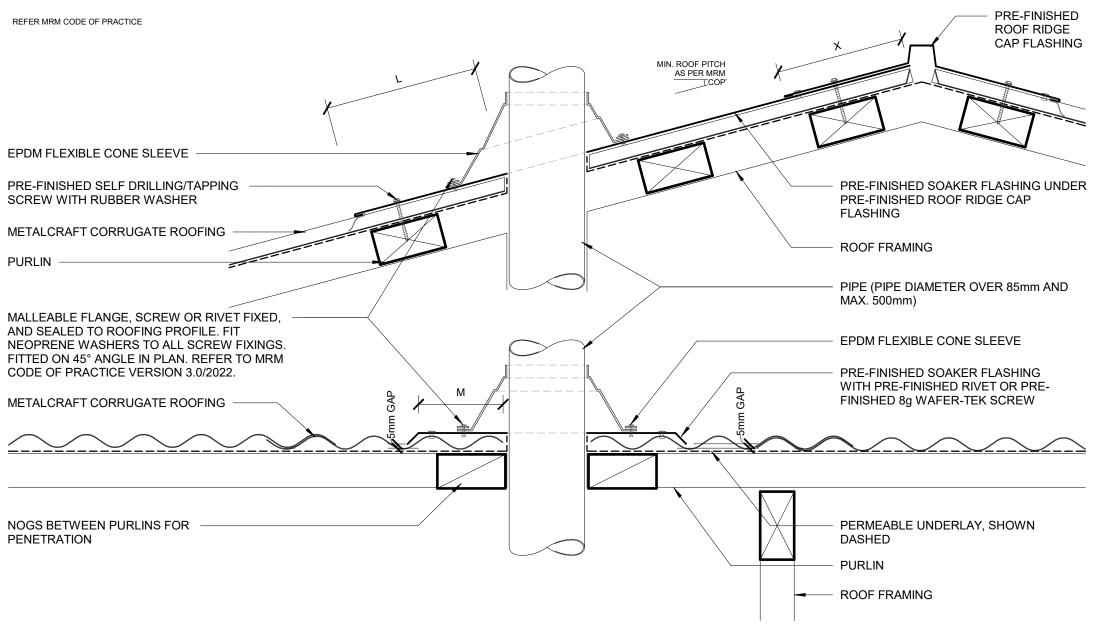
DISCLAIMER: All details are to be used for indicative purposes only and the designer should consult both the MRM code of practice version 3.0 / 2023, E2 and all other relevant building codes Details of the supporting mechanisms are indicative only. Compliance of the supporting mechanisms is

Decision or not exploring internariante der misiodate lung: seinighnet of with supporting internariante der misiodate lung: seinight internariante der misiodate land eigen auf des seinigte internariante der misiodate eigen auf des seinigte internariante der misiodate eigen auf des seinigte internariante der misiodate eigen auf des seinigte eigen auf des seinigte eigen auf des seinigte eigen auf des seinigtes ei

Corrugate	Rev. 2.0		RESIDENTIAL ROOFING	
Reference RRCG	Date NOV 2023	Scale 1 : 5	Sheet A 21 / 29	

Roofing

www.metalcraftgroup.co.nz

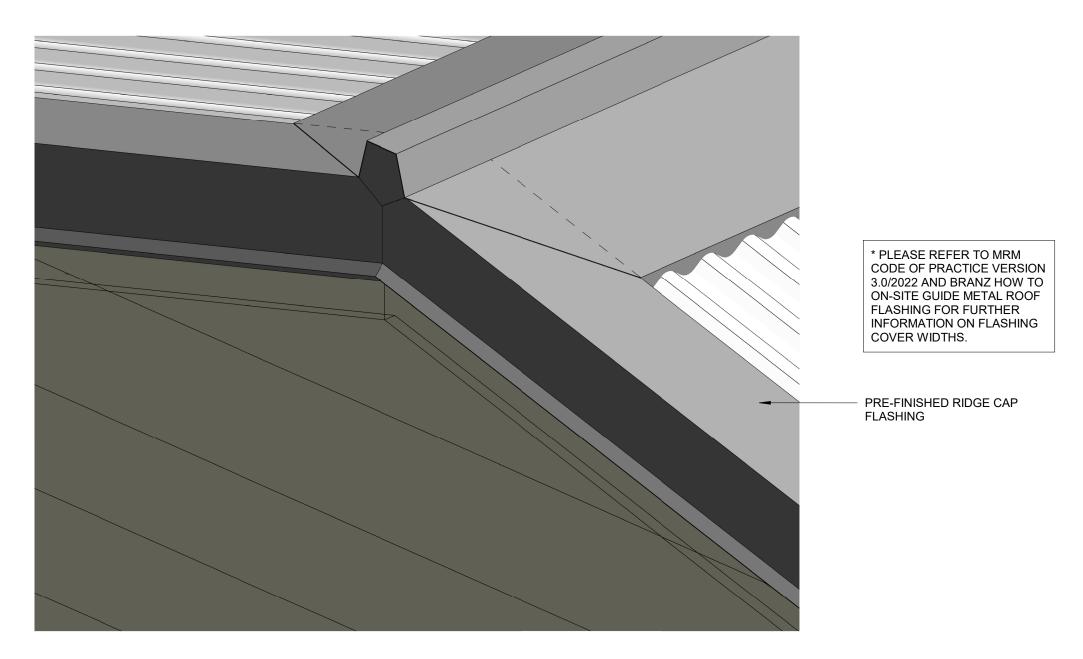


Metalcraft Disclamer: Al details are to be used for in

DISCLAIMER: All details are to be used for indicative purposes only and the designer should consult both the MRM code of practice version 3.0 / 2023, E2 and all other relevant building codes Details of the supporting mechanisms are indicative only. Compliance of the supporting mechanisms is the responsibility of the designer. Construction detail can vary for vall cladding. The underlay is detailed as a single line for simplicity and is indicative only. Building paper type and method of installation should comply with underlay manufacturers recommendations and NZBC regulations.

PIPE PENETRATION BACK TRAY BOOT FLASHING

Corrugate	Rev. 2.0		RESIDENTIAL ROOFING
Reference RRCG	Date NOV 2023	Scale 1 : 5	Sheet A 22 / 29





3D RIDGE TO BARGE JUNCTION

Reference RRCG	Date NOV 2023	Scale	Sheet A 23 / 29
Corrugate	Rev. 2.0		RESIDENTIAL ROOFING

PRE-FINISHED BARGE FLASHING	
PRE-FINISHED APRON FLASHING	
METALCRAFT CORRUGATE ROOFING TURN DOWN INTO GUTTER. REFER TO EAVE DETAILS FOR MINIMUM ROOF OVERHANG GUTTER	
FASCIA BOARD	
WALL CLADDING ON CAVITY	
* PLEASE REFER TO MRM CODE OF PRACTICE VERSION 3.0/2022 AND BRANZ HOW TO ON-SITE GUIDE METAL ROOF FLASHING FOR FURTHER INFORMATION ON FLASHING COVER WIDTHS.	



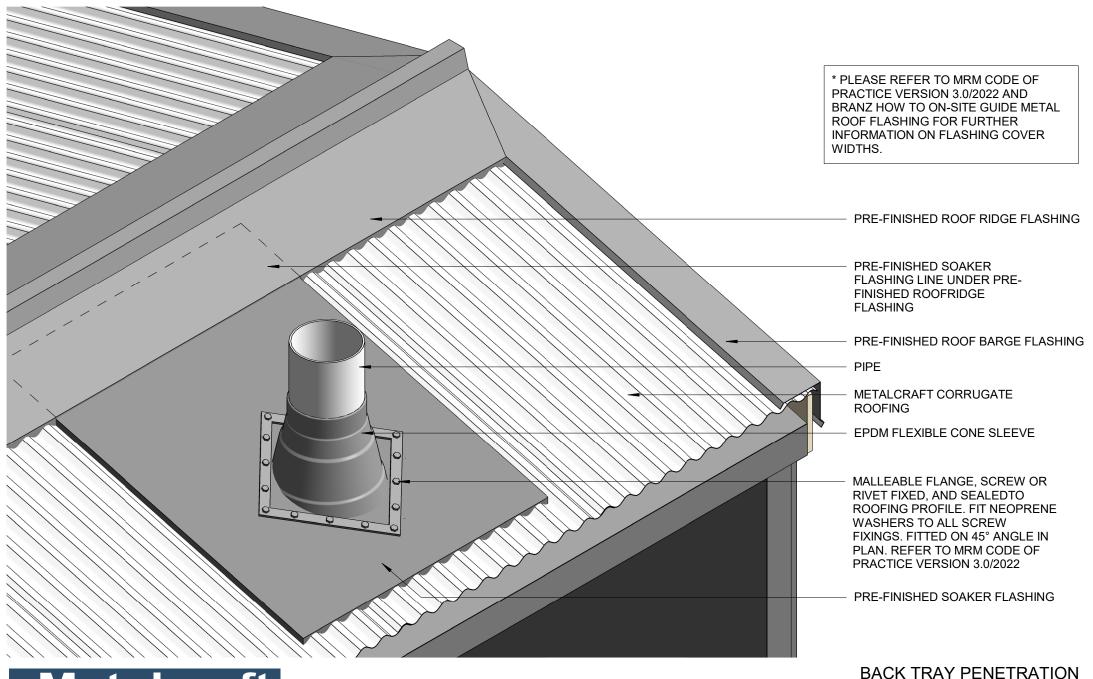
Corrugate	Rev. 2.0		RESIDENTIAL ROOFING
Reference RRCG	Date NOV 2023	Scale	Sheet A 24 / 29

3D DUTCH GABLE

WALL CLADDING ON CAVITY	
BEVELED BACK WEATHER BOARDS REMOVED FOR CLARITY	
PRE-FINISHED APRON DIVERTER	
PRE-FINISHED APRON FLASHING WITH HEMMED EDGE	
METALCRAFT CORRUGATE ROOFING. TURN DOWN INTO GUTTER REFER TO EAVE DETAILS FOR MINIMUM ROOF	
OVERHANG GUTTER	
FASCIA BOARD	
WALL CLADDING ON CAVITY	
* PLEASE REFER TO MRM CODE OF PRACTICE VERSION 3.0/2023 AND BRANZ HOW TO ON-SITE GUIDE METAL ROOF FLASHING FOR FURTHER INFORMATION ON FLASHING COVER WIDTHS.	

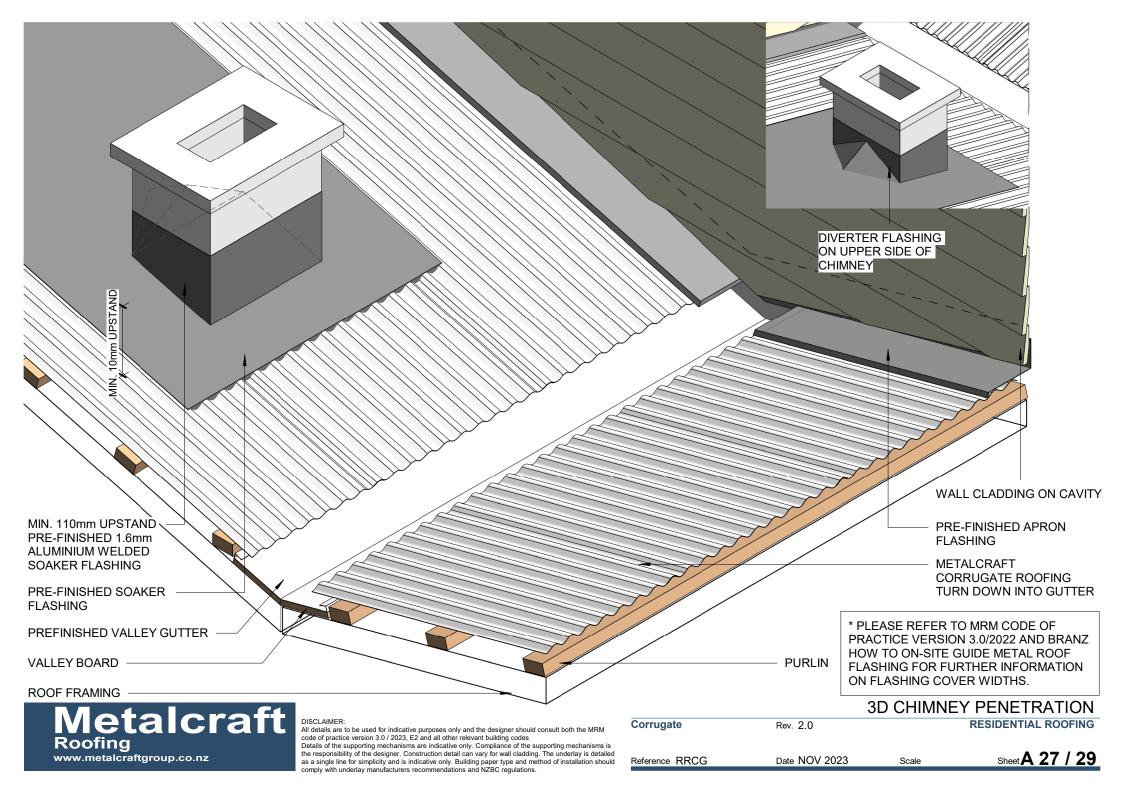
LASHing GOVERNME Metalcraftgroup.co.nz DISCLAIMER: All details are to be used for indicative purposes only and the designer should consult both the MRM code of practice version 3.0 / 2023, E2 and all other relevant building codes Designer. Construction detail can vary for wall cadding. The underlay is detailed as a single line for simplicity and is indicative only. Building paper type and method of installation should comply with underlay manufacturers recommendations and NZBC regulations.

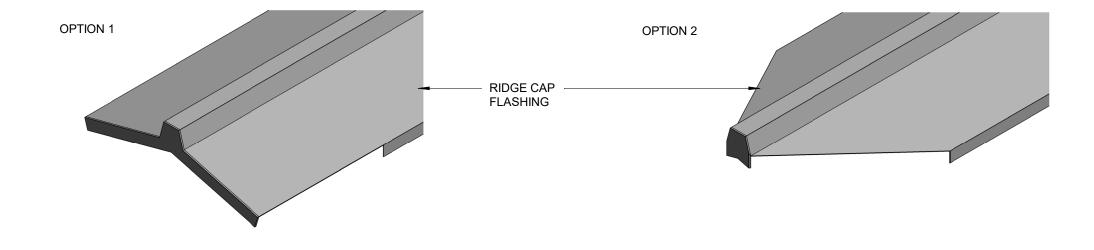
			3D APRON
Corrugate	Rev. 2.0		RESIDENTIAL ROOFING
Reference RRCG	Date NOV 2023	Scale	Sheet A 25 / 29

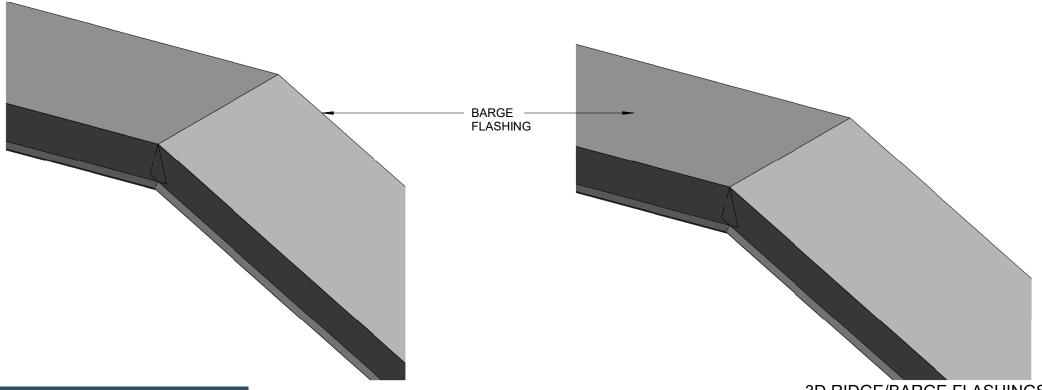


Metalcraft Roofing www.metalcraftgroup.co.nz

Corrugate	Rev. 2.0		RESIDENTIAL ROOFING
Reference RRCG	Date NOV 2023	Scale	Sheet A 26 / 29





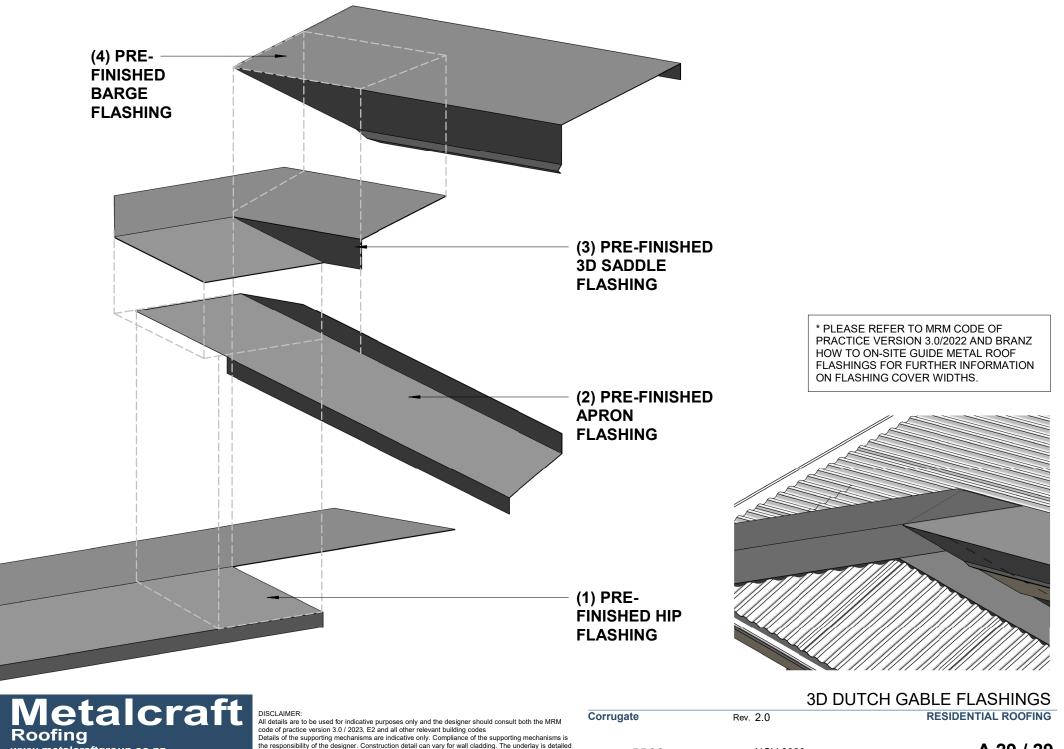


Metalcraft Roofing www.metalcraftgroup.co.nz

DISCLAIMER: All details are to be used for indicative purposes only and the designer should consult both the MRM code of practice version 3.0 / 2023, E2 and all other relevant building codes Details of the supporting mechanisms are indicative only. Compliance of the supporting mechanisms is the responsibility of the designer. Construction detail can vary for wall cladding. The underlay is detailed as a single line for simplicity and is indicative only. Building paper type and method of installation should comply with underlay manufacturers recommendations and NZBC regulations.

3D RIDGE/BARGE FLASHINGS

Corrugate	Rev. 2.0		RESIDENTIAL ROOFING
Reference RRCG	Date NOV 2023	Scale	Sheet A 28 / 29



3D DUTCH GABLE FLASHINGS RESIDENTIAL ROOFING

DISCLAIMER: All details are to be used for indicative purposes only and the designer should consult both the MRM code of practice version 3.0 / 2023, E2 and all other relevant building codes Details of the supporting mechanisms are indicative only. Compliance of the supporting mechanisms is the responsibility of the designer. Construction detail can vary for wall cladding. The underlay is detailed as a single line for simplicity and is indicative only. Building paper type and method of installation should comply with underlay manufacturers recommendations and NZBC regulations. Corrugate Reference RRCG

www.metalcraftgroup.co.nz

I	Date NOV 2023	Scale	Sheet A 29 / 29

Rev. 2.0