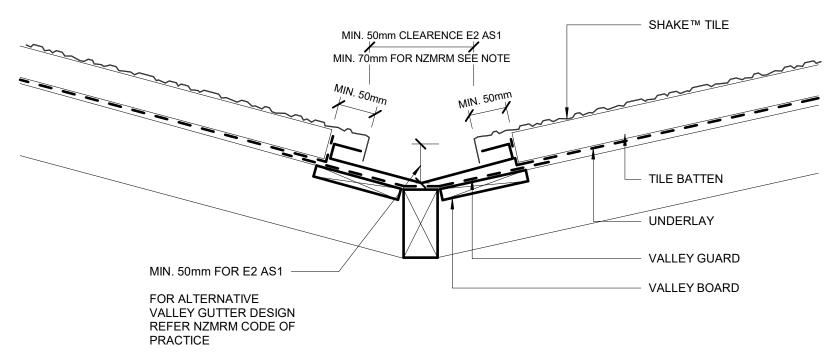
ShakeTM

DETAIL LIST Revision Date 00 / 13 **COVER SHEET** 01 / 13 **VALLEY FLASHING** 1.0 **OCT 2023 ANGLE RIDGE** 1.0 **OCT 2023** 02 / 13 **FOLDED RIDGE OCT 2023** 03 / 13 1.0 04 / 13 **ANGLE BARGE** 1.0 **OCT 2023** 05 / 13 **FOLDED BARGE OCT 2023** 1.0 **OCT 2023** 06 / 13 **ANGLE CAP BARGE** 1.0 07 / 13 **FOLDED CAP BARGE** 1.0 **OCT 2023 OCT 2023** 08 / 13 **TILE BATTEN LAYOUT 01** 1.0 09 / 13 **TILE BATTEN LAYOUT 02** 1.0 **OCT 2023** 10 / 13 **CHIMNEY SIDE VIEW OCT 2023** 1.0 11 / 13 **HEAD APRON** 1.0 **OCT 2023** 12 / 13 SIDE FLASHING 1.0 **OCT 2023 SECRET GUTTER OCT 2023** 13 / 13 1.0

RESIDENTIAL ROOFING







FOR VALLEY GUTTER DIMENSIONS AS PER TABLE 8 OF E2 AS1.

OR FOR ALTERNATIVE VALLEY GUTTER DESIGN REFER TO THE NZMRM CODE OF PRACTICE.

ROOF AND WALL UNDERLAYS. PLEASE REFER TO NZBC E2/AS1 AND NZMRM CODE OF PRACTICE VERSION SEPTEMBER 2023.



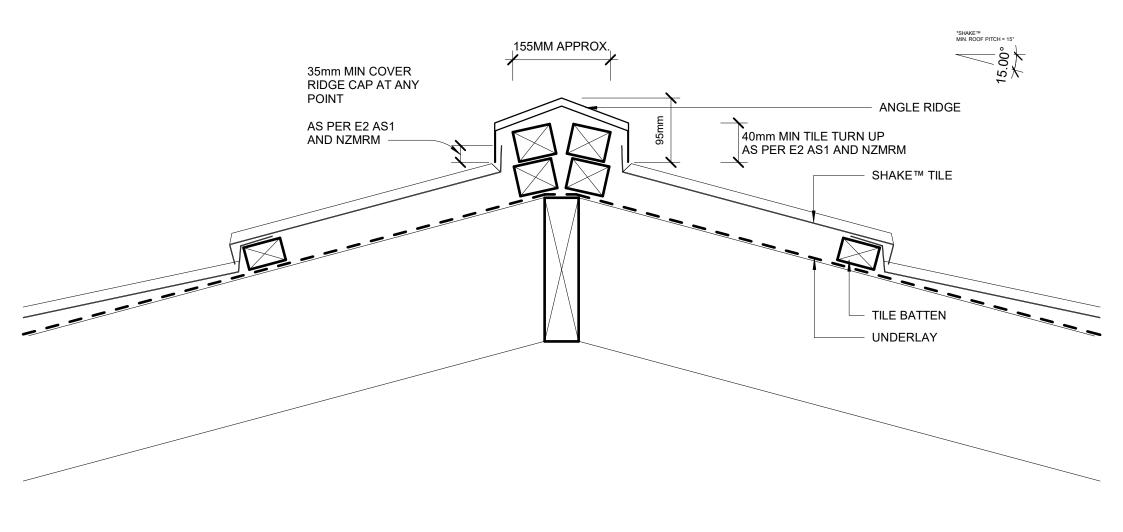
All details are to be used for indicative purposes only and the designer should consult both the NZMRM code of practice version September 2023, E2 and all other relevant building codes Details of the supporting mechanisms are indicative only. Compliance of the supporting mechanisms is the responsibility of the designer. Construction detail can vary for wall cladding. The underlay is detailed as a single line for simplicity and is indicative only. Building paper type and method of installation should comply with underlay manufacturers recommendations and NZBC regulations.

VALLEY FLASHING

Shake Rev. 1.0 RESIDENTIAL ROOFING

Date OCT 2023

Scale 1:5



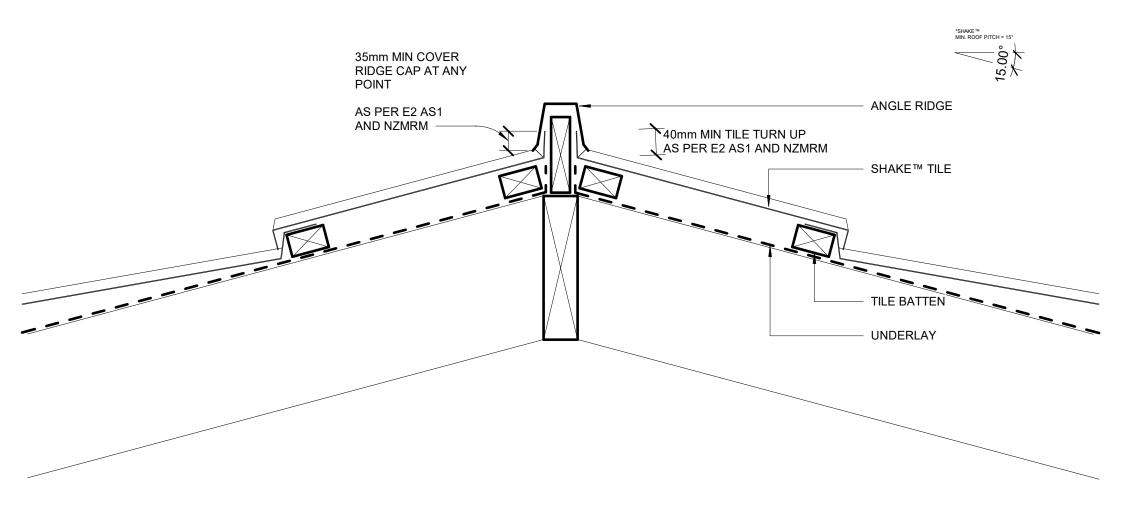


DISCLAIMER:
All details are to be used for indicative purposes only and the designer should consult both the NZMRM code of practice version September 2023, E2 and all other relevant building codes
Details of the supporting mechanisms are indicative only. Compliance of the supporting mechanisms is the responsibility of the designer. Construction detail can vary for wall cladding. The underlay is detailed as a single line for simplicity and is indicative only. Building paper type and method of installation should comply with underlay manufacturers recommendations and NZBC regulations.

ANGLE RIDGE

Shake Rev. 1.0 RESIDENTIAL ROOFING

Date OCT 2023 Scale 1:5



Shake

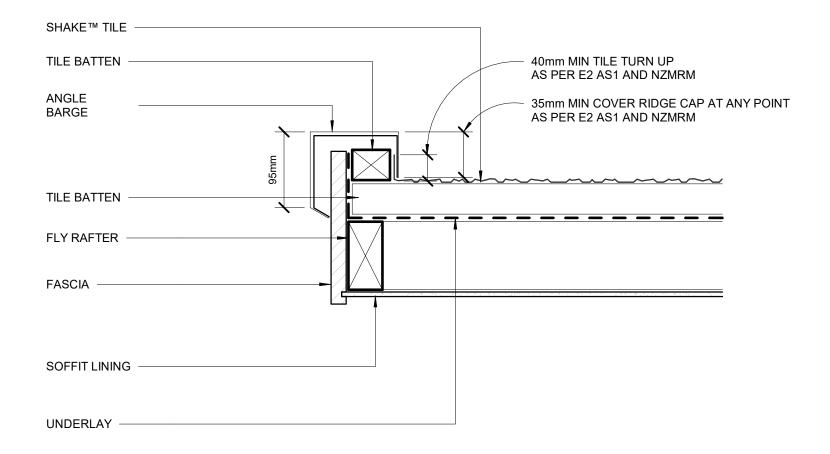
ROOF AND WALL UNDERLAYS. PLEASE REFER TO NZBC E2/AS1 AND NZMRM CODE OF PRACTICE VERSION SEPTEMBER 2023.



DISCLAIMER:
All details are to be used for indicative purposes only and the designer should consult both the NZMRM code of practice version September 2023, E2 and all other relevant building codes
Details of the supporting mechanisms are indicative only. Compliance of the supporting mechanisms is the responsibility of the designer. Construction detail can vary for wall cladding. The underlay is detailed as a single line for simplicity and is indicative only. Building paper type and method of installation should comply with underlay manufacturers recommendations and NZBC regulations.

FOLDED RIDGE Rev. 1.0 RESIDENTIAL ROOFING

> Date OCT 2023 Scale 1:5





Shake

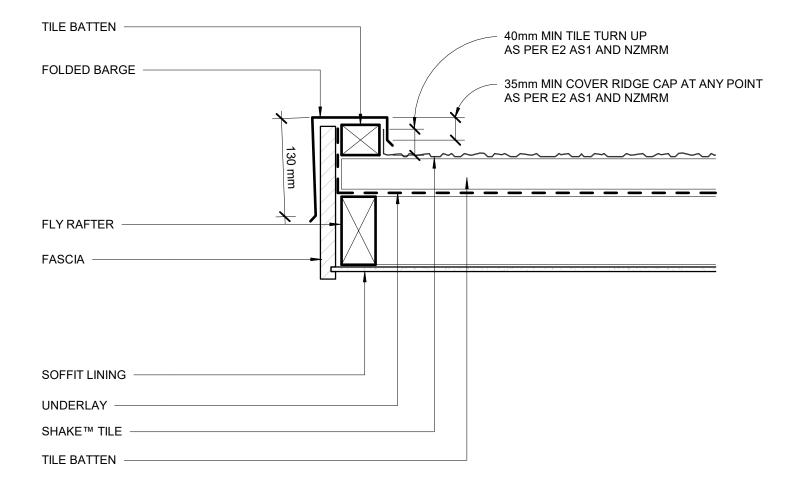
DISCLAIMER:
All details are to be used for indicative purposes only and the designer should consult both the NZMRM code of practice version September 2023, E2 and all other relevant building codes
Details of the supporting mechanisms are indicative only. Compliance of the supporting mechanisms is the responsibility of the designer. Construction detail can vary for wall cladding. The underlay is detailed as a single line for simplicity and is indicative only. Building paper type and method of installation should comply with underlay manufacturers recommendations and NZBC regulations.

ANGLE BARGE RESIDENTIAL ROOFING

Date OCT 2023 Scale 1:5

Rev. 1.0

Sheet **04 / 13**



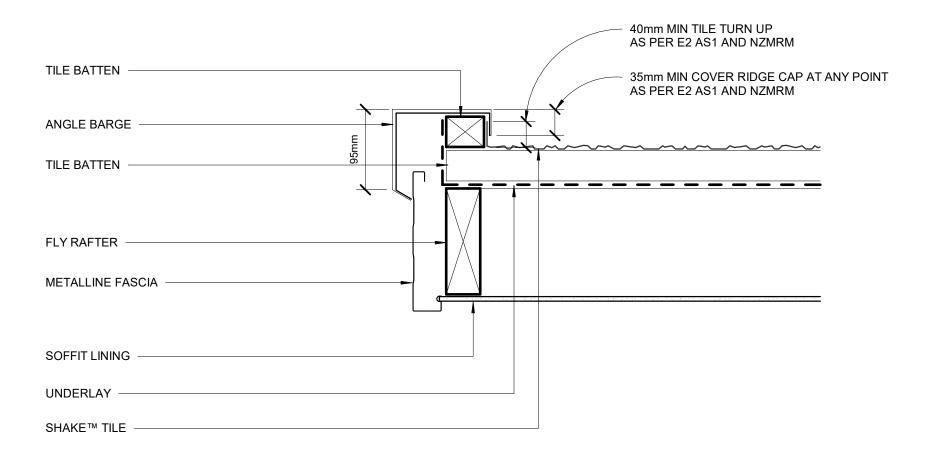


DISCLAIMER:
All details are to be used for indicative purposes only and the designer should consult both the NZMRM code of practice version September 2023, E2 and all other relevant building codes
Details of the supporting mechanisms are indicative only. Compliance of the supporting mechanisms is the responsibility of the designer. Construction detail can vary for wall cladding. The underlay is detailed as a single line for simplicity and is indicative only. Building paper type and method of installation should comply with underlay manufacturers recommendations and NZBC regulations.

FOLDED BARGE

Shake Rev. 1.0 RESIDENTIAL ROOFING

Date OCT 2023 Scale 1:5 Sheet **05 / 13**





DISCLAIMER:

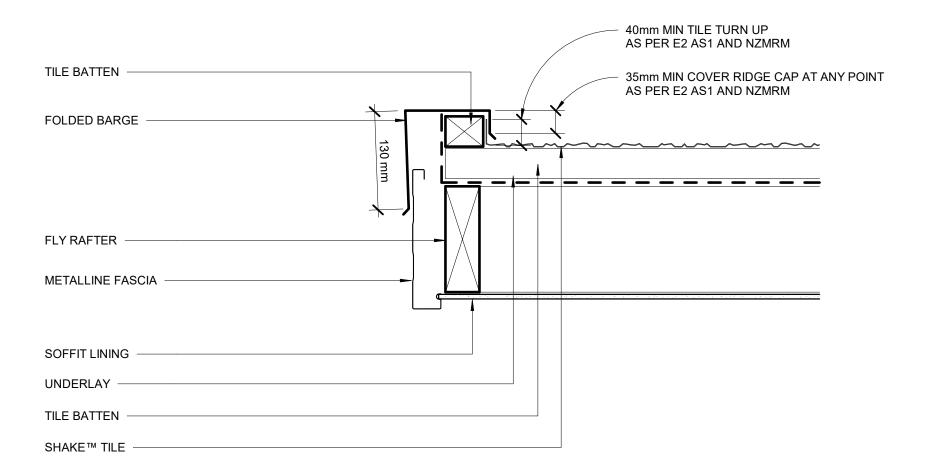
All details are to be used for indicative purposes only and the designer should consult both the NZMRM code of practice version September 2023, E2 and all other relevant building codes betails of the supporting mechanisms are indicative only. Compliance of the supporting mechanisms is the responsibility of the designer. Construction detail can vary for wall cladding. The underlay is detailed as a single line for simplicity and is indicative only. Building paper type and method of installation should comply with underlay manufacturers recommendations and NZBC regulations.

ANGLE CAP BARGE

Shake Rev. 1.0 RESIDENTIAL ROOFING

> Date OCT 2023 Scale 1:5

Sheet 06 / 13





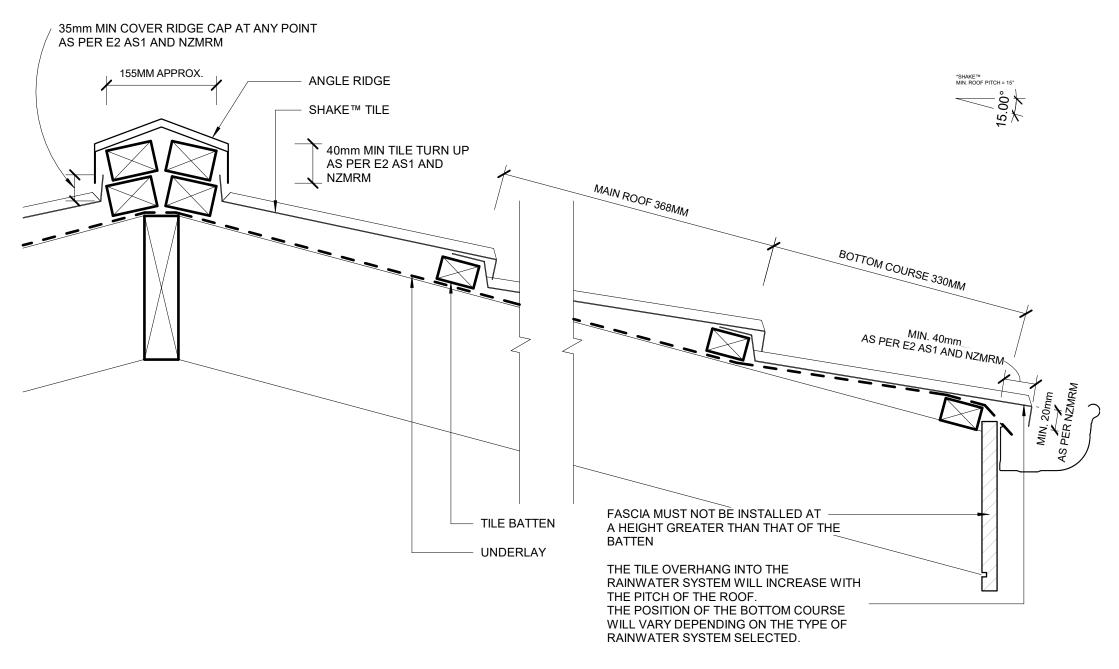
DISCLAIMER:
All details are to be used for indicative purposes only and the designer should consult both the NZMRM code of practice version September 2023, E2 and all other relevant building codes
Details of the supporting mechanisms are indicative only. Compliance of the supporting mechanisms is the responsibility of the designer. Construction detail can vary for wall cladding. The underlay is detailed

as a single line for simplicity and is indicative only. Building paper type and method of installation should comply with underlay manufacturers recommendations and NZBC regulations.

FOLDED CAP BARGE

Shake Rev. 1.0 RESIDENTIAL ROOFING

> Sheet **07 / 13** Date OCT 2023 Scale 1:5





DISCLAIMER:

All details are to be used for indicative purposes only and the designer should consult both the NZMRM code of practice version September 2023, E2 and all other relevant building codes

Details of the supporting mechanisms are indicative only. Compliance of the supporting mechanisms is the responsibility of the designer. Construction detail can vary for wall cladding. The underlay is detailed as a single line for simplicity and is indicative only. Building paper type and method of installation should comply with underlay manufacturers recommendations and NZBC regulations.

TILE BATTEN LAYOUT 01

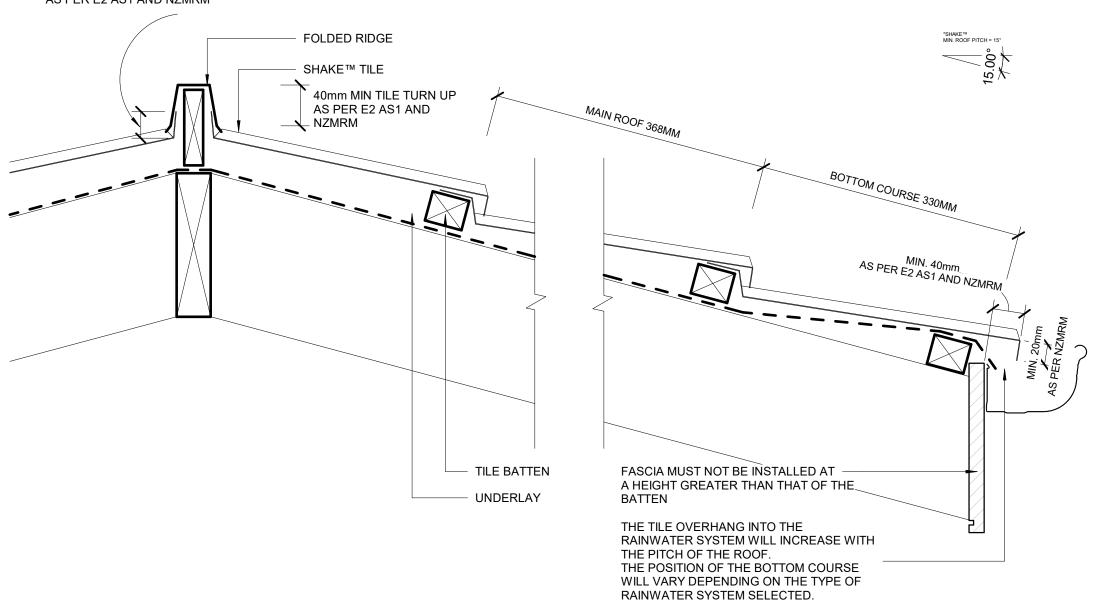
08 / 13

Shake RESIDENTIAL ROOFING Rev. 1.0

Scale 1:5

Date OCT 2023

35mm MIN COVER RIDGE CAP AT ANY POINT AS PER E2 AS1 AND NZMRM



ROOF AND WALL UNDERLAYS. PLEASE REFER TO NZBC E2/AS1 AND NZMRM CODE OF PRACTICE VERSION SEPTEMBER 2023.



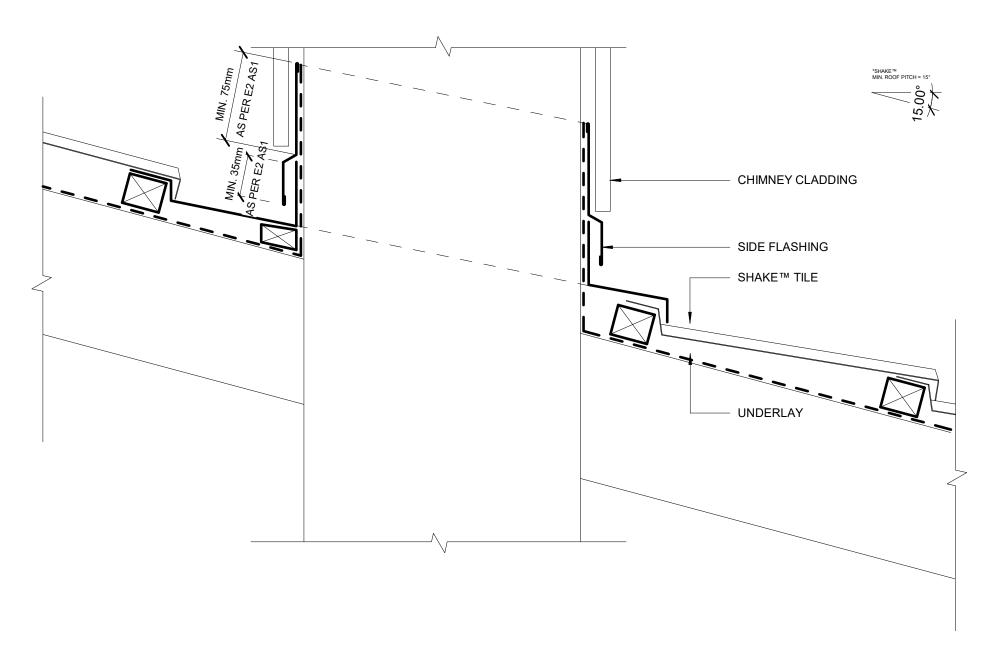
DISCLAIMER:
All details are to be used for indicative purposes only and the designer should consult both the NZMRM code of practice version September 2023, E2 and all other relevant building codes
Details of the supporting mechanisms are indicative only. Compliance of the supporting mechanisms is the responsibility of the designer. Construction detail can vary for wall cladding. The underlay is detailed

as a single line for simplicity and is indicative only. Building paper type and method of installation should comply with underlay manufacturers recommendations and NZBC regulations.

TILE BATTEN LAYOUT 02

Shake RESIDENTIAL ROOFING Rev. 1.0

> 09 / 13 Date OCT 2023 Scale 1:5



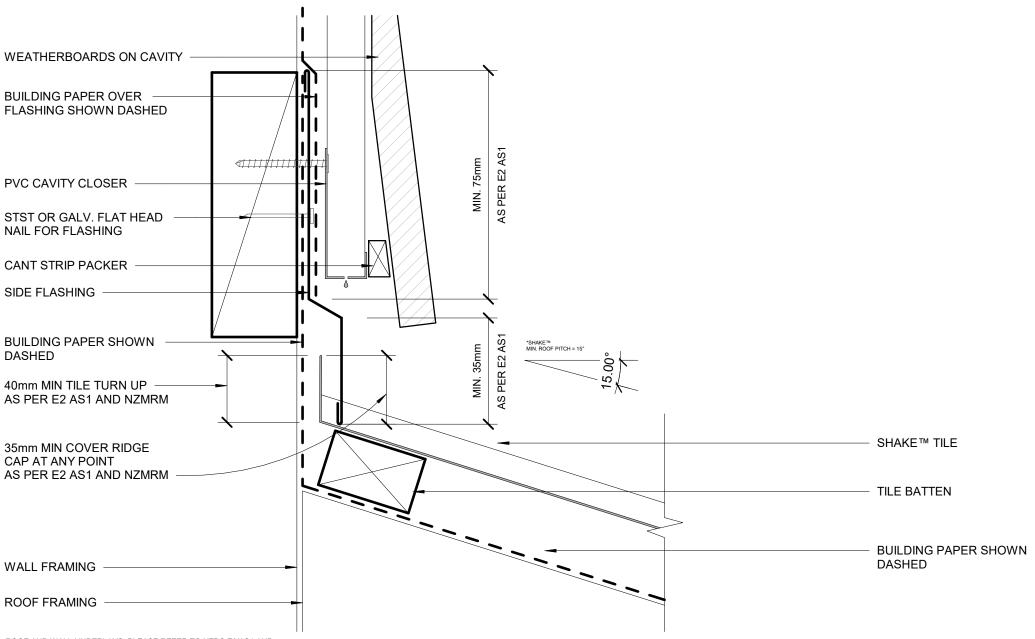


DISCLAIMER:
All details are to be used for indicative purposes only and the designer should consult both the NZMRM code of practice version September 2023, E2 and all other relevant building codes
Details of the supporting mechanisms are indicative only. Compliance of the supporting mechanisms is the responsibility of the designer. Construction detail can vary for wall cladding. The underlay is detailed as a single line for simplicity and is indicative only. Building paper type and method of installation should comply with underlay manufacturers recommendations and NZBC regulations.

CHIMNEY SIDE VIEW

Shake Rev. 1.0 RESIDENTIAL ROOFING

> Date OCT 2023 Scale 1:5

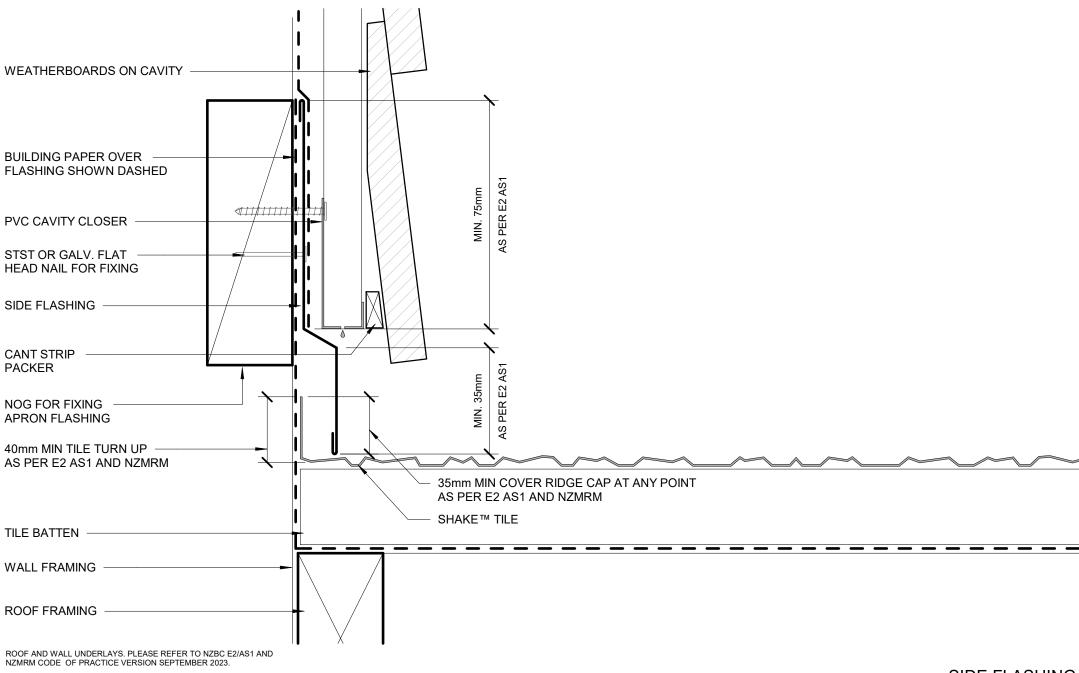




All details are to be used for indicative purposes only and the designer should consult both the NZMRM code of practice version September 2023, E2 and all other relevant building codes Details of the supporting mechanisms are indicative only. Compliance of the supporting mechanisms is the responsibility of the designer. Construction detail can vary for wall cladding. The underlay is detailed as a single line for simplicity and is indicative only. Building paper type and method of installation should comply with underlay manufacturers recommendations and NZBC regulations.

HEAD APRON Shake Rev. 1.0 RESIDENTIAL ROOFING

> Date OCT 2023 Scale 1:2



Shake

etalcraft www.metalcraftgroup.co.nz

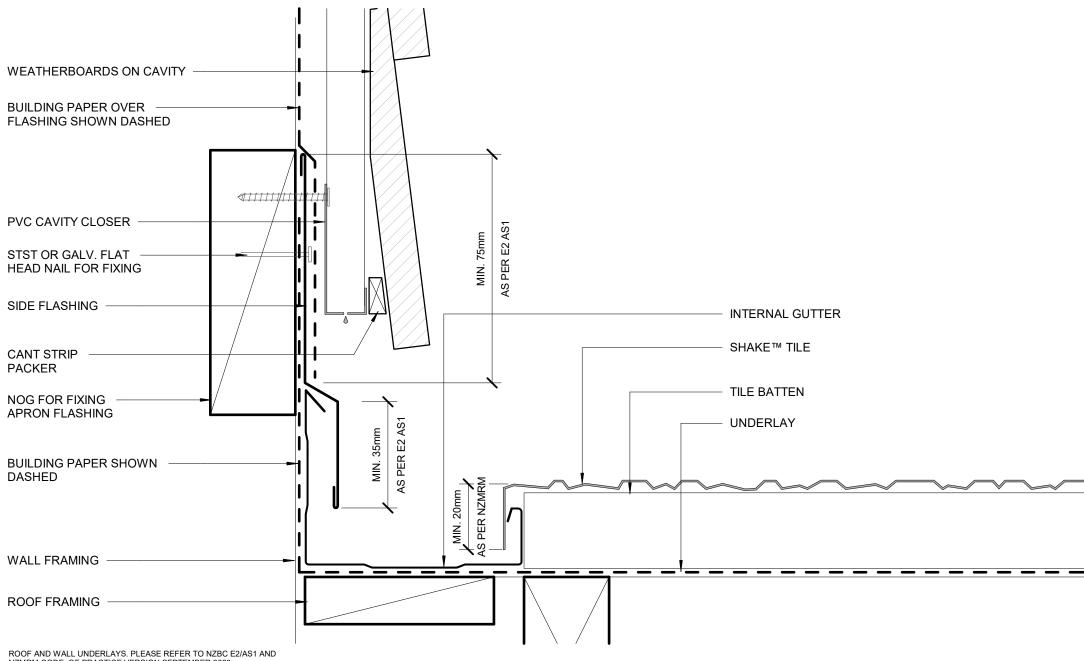
DISCLAIMER:

All details are to be used for indicative purposes only and the designer should consult both the NZMRM code of practice version September 2023, E2 and all other relevant building codes

Details of the supporting mechanisms are indicative only. Compliance of the supporting mechanisms is the responsibility of the designer. Construction detail can vary for wall cladding. The underlay is detailed as a single line for simplicity and is indicative only. Building paper type and method of installation should comply with underlay manufacturers recommendations and NZBC regulations.

SIDE FLASHING Rev. 1.0 RESIDENTIAL ROOFING

12 / 13 Date OCT 2023 Scale 1:2



Shake

ROOF AND WALL UNDERLAYS. PLEASE REFER TO NZBC E2/AS1 AND NZMRM CODE OF PRACTICE VERSION SEPTEMBER 2023.

etalcraft www.metalcraftgroup.co.nz

DISCLAIMER:
All details are to be used for indicative purposes only and the designer should consult both the NZMRM code of practice version September 2023, E2 and all other relevant building codes
Details of the supporting mechanisms are indicative only. Compliance of the supporting mechanisms is the responsibility of the designer. Construction detail can vary for wall cladding. The underlay is detailed as a single line for simplicity and is indicative only. Building paper type and method of installation should comply with underlay manufacturers recommendations and NZBC regulations.

SECRET GUTTER

RESIDENTIAL ROOFING Rev. 1.0

> Date OCT 2023 Scale 1:2