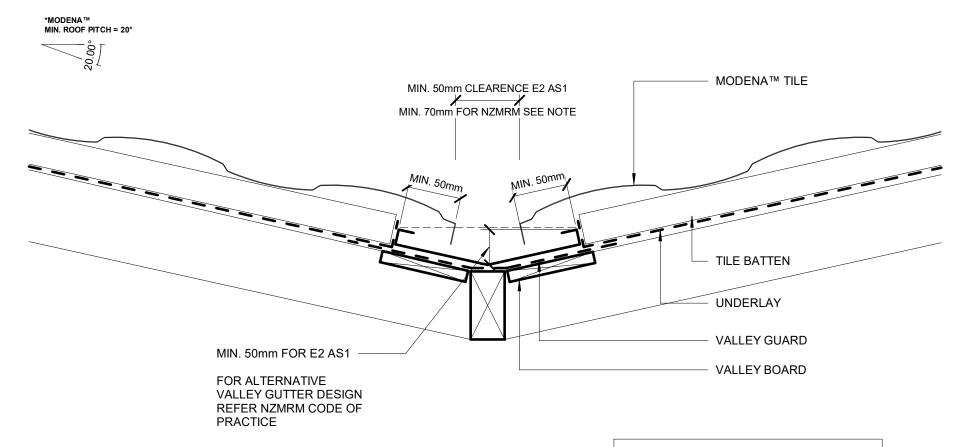
RESIDENTIAL ROOFING

DETAIL LIST		Revision	<u>Date</u>
00 / 13	COVER SHEET		
01 / 13	VALLEY FLASHING	1.0	OCT 2023
02 / 13	ANGLE RIDGE	1.0	OCT 2023
03 / 13	FOLDED RIDGE	1.0	OCT 2023
04 / 13	ANGLE BARGE	1.0	OCT 2023
05 / 13	FOLDED BARGE	1.0	OCT 2023
06 / 13	ANGLE CAP BARGE	1.0	OCT 2023
07 / 13	FOLDED CAP BARGE	1.0	OCT 2023
08 / 13	TILE BATTEN LAYOUT 01	1.0	OCT 2023
09 / 13	TILE BATTEN LAYOUT 02	1.0	OCT 2023
10 / 13	CHIMNEY SIDE VIEW	1.0	OCT 2023
11 / 13	HEAD APRON	1.0	OCT 2023
12 / 13	SIDE FLASHING	1.0	OCT 2023
13 / 13	SECRET GUTTER	1.0	OCT 2023





FOR VALLEY GUTTER DIMENSIONS AS PER TABLE 8 OF E2 AS1.

OR FOR ALTERNATIVE VALLEY GUTTER DESIGN REFER TO THE NZMRM CODE OF PRACTICE.

ROOF AND WALL UNDERLAYS. PLEASE REFER TO NZBC E2/AS1 AND NZMRM CODE OF PRACTICE VERSION SEPTEMBER 2023.



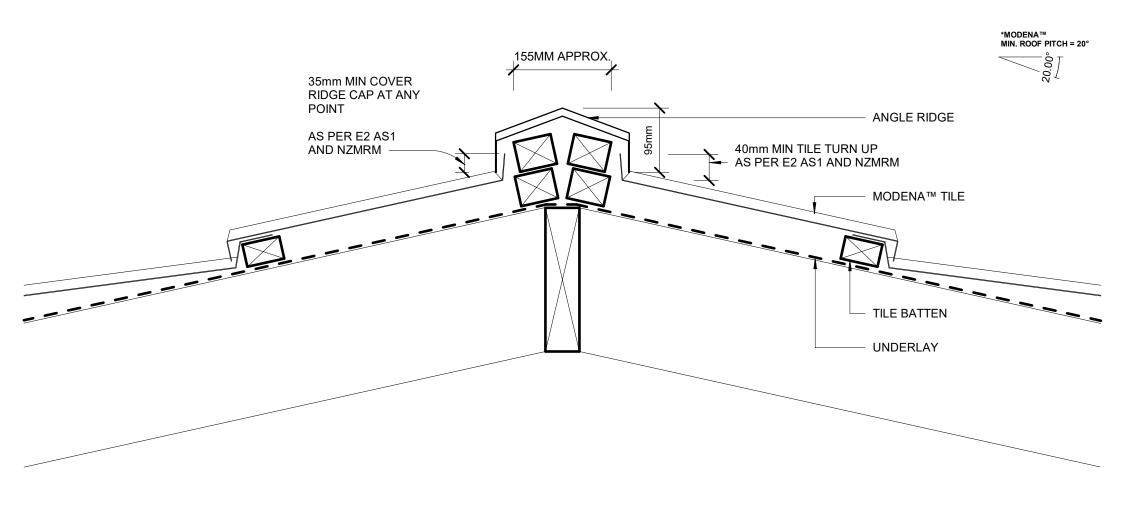
All details are to be used for indicative purposes only and the designer should consult both the NZMRM code of practice version September 2023, E2 and all other relevant building codes Details of the supporting mechanisms are indicative only. Compliance of the supporting mechanisms is the responsibility of the designer. Construction detail can vary for wall cladding. The underlay is detailed

as a single line for simplicity and is indicative only. Building paper type and method of installation should comply with underlay manufacturers recommendations and NZBC regulations.

VALLEY FLASHING

Modena Rev. 1.0 RESIDENTIAL ROOFING

Date OCT 2023 Scale 1:5



ROOF AND WALL UNDERLAYS. PLEASE REFER TO NZBC E2/AS1 AND NZMRM CODE OF PRACTICE VERSION SEPTEMBER 2023.

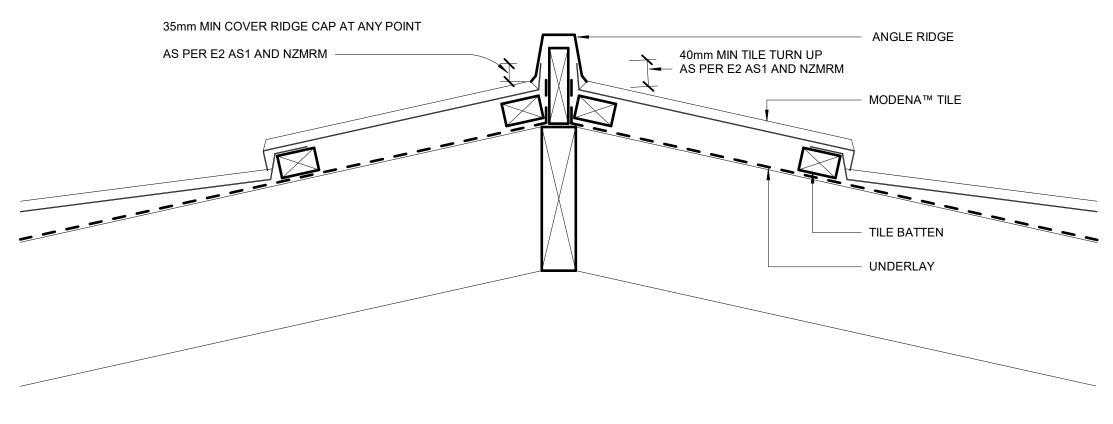


DISCLAIMER:
All details are to be used for indicative purposes only and the designer should consult both the NZMRM code of practice version September 2023, E2 and all other relevant building codes
Details of the supporting mechanisms are indicative only. Compliance of the supporting mechanisms is the responsibility of the designer. Construction detail can vary for wall cladding. The underlay is detailed as a single line for simplicity and is indicative only. Building paper type and method of installation should comply with underlay manufacturers recommendations and NZBC regulations.

ANGLE RIDGE Rev. 1.0 RESIDENTIAL ROOFING

Date OCT 2023 Scale 1:5





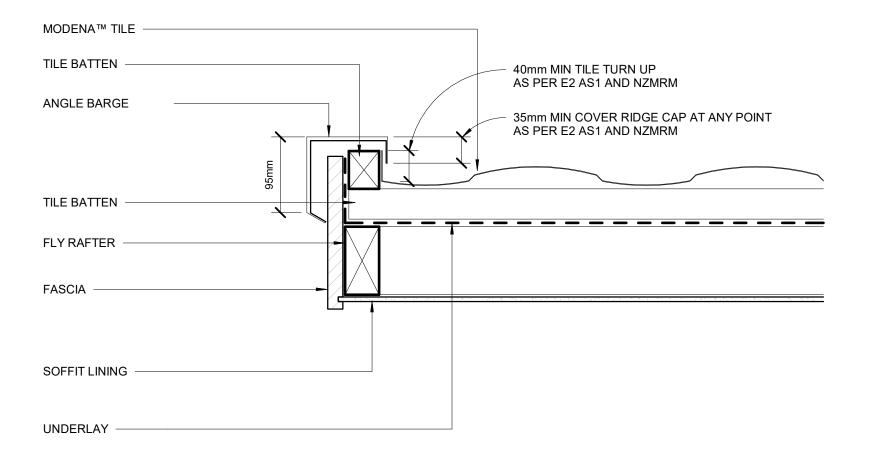
ROOF AND WALL UNDERLAYS. PLEASE REFER TO NZBC E2/AS1 AND NZMRM CODE OF PRACTICE VERSION SEPTEMBER 2023.



DISCLAIMER:
All details are to be used for indicative purposes only and the designer should consult both the NZMRM code of practice version September 2023, E2 and all other relevant building codes
Details of the supporting mechanisms are indicative only. Compliance of the supporting mechanisms is the responsibility of the designer. Construction detail can vary for wall cladding. The underlay is detailed as a single line for simplicity and is indicative only. Building paper type and method of installation should comply with underlay manufacturers recommendations and NZBC regulations.

FOLDED RIDGE Rev. 1.0 RESIDENTIAL ROOFING

> Date OCT 2023 Scale 1:5



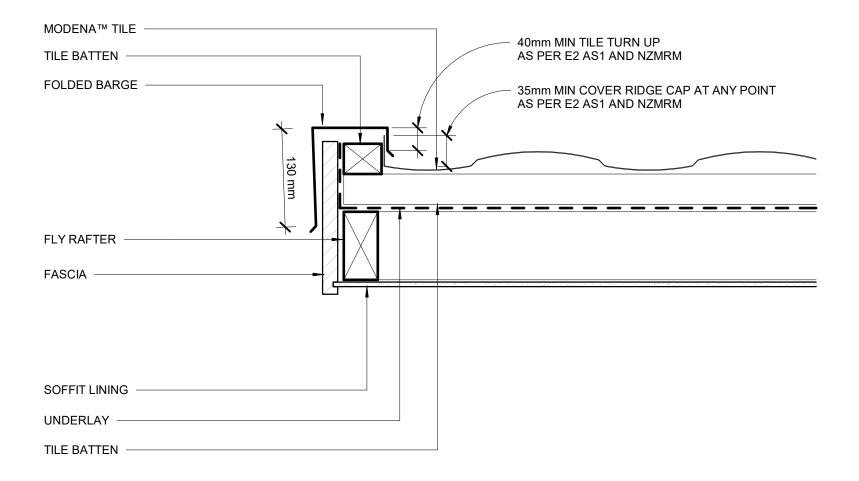


DISCLAIMER:
All details are to be used for indicative purposes only and the designer should consult both the NZMRM code of practice version September 2023, E2 and all other relevant building codes
Details of the supporting mechanisms are indicative only. Compliance of the supporting mechanisms is the responsibility of the designer. Construction detail can vary for wall cladding. The underlay is detailed as a single line for simplicity and is indicative only. Building paper type and method of installation should comply with underlay manufacturers recommendations and NZBC regulations.

ANGLE BARGE

Modena Rev. 1.0 RESIDENTIAL ROOFING

Date OCT 2023 Scale 1:5 Sheet **04 / 13**



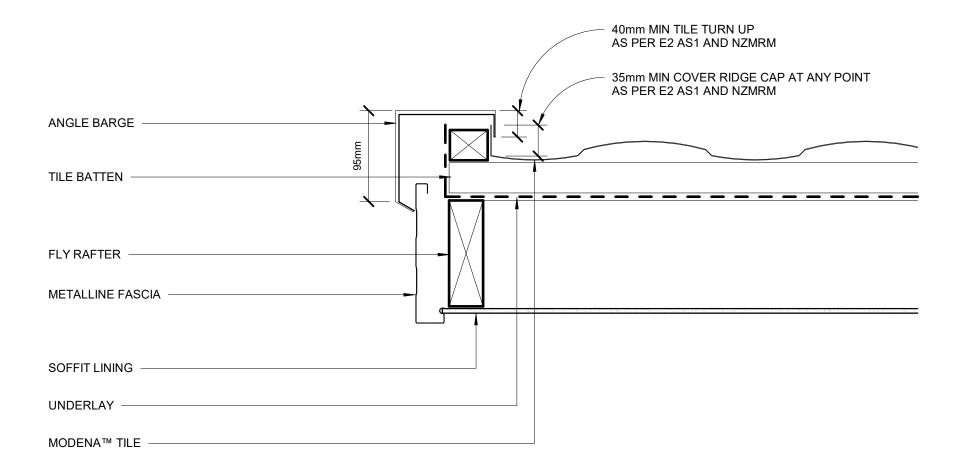


Modena

DISCLAIMER:
All details are to be used for indicative purposes only and the designer should consult both the NZMRM code of practice version September 2023, E2 and all other relevant building codes
Details of the supporting mechanisms are indicative only. Compliance of the supporting mechanisms is the responsibility of the designer. Construction detail can vary for wall cladding. The underlay is detailed as a single line for simplicity and is indicative only. Building paper type and method of installation should comply with underlay manufacturers recommendations and NZBC regulations.

FOLDED BARGE Rev. 1.0 RESIDENTIAL ROOFING

Date OCT 2023 Scale 1:5 Sheet **05 / 13**





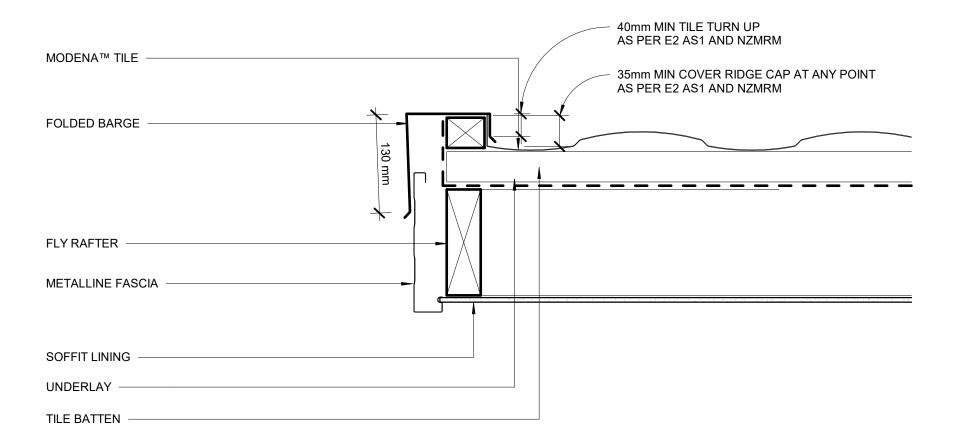
DISCLAIMER:
All details are to be used for indicative purposes only and the designer should consult both the NZMRM code of practice version September 2023, E2 and all other relevant building codes
Details of the supporting mechanisms are indicative only. Compliance of the supporting mechanisms is the responsibility of the designer. Construction detail can vary for wall cladding. The underlay is detailed as a single line for simplicity and is indicative only. Building paper type and method of installation should comply with underlay manufacturers recommendations and NZBC regulations.

ANGLE CAP BARGE

Modena Rev. 1.0 RESIDENTIAL ROOFING

> Date OCT 2023 Scale 1:5

Sheet 06 / 13





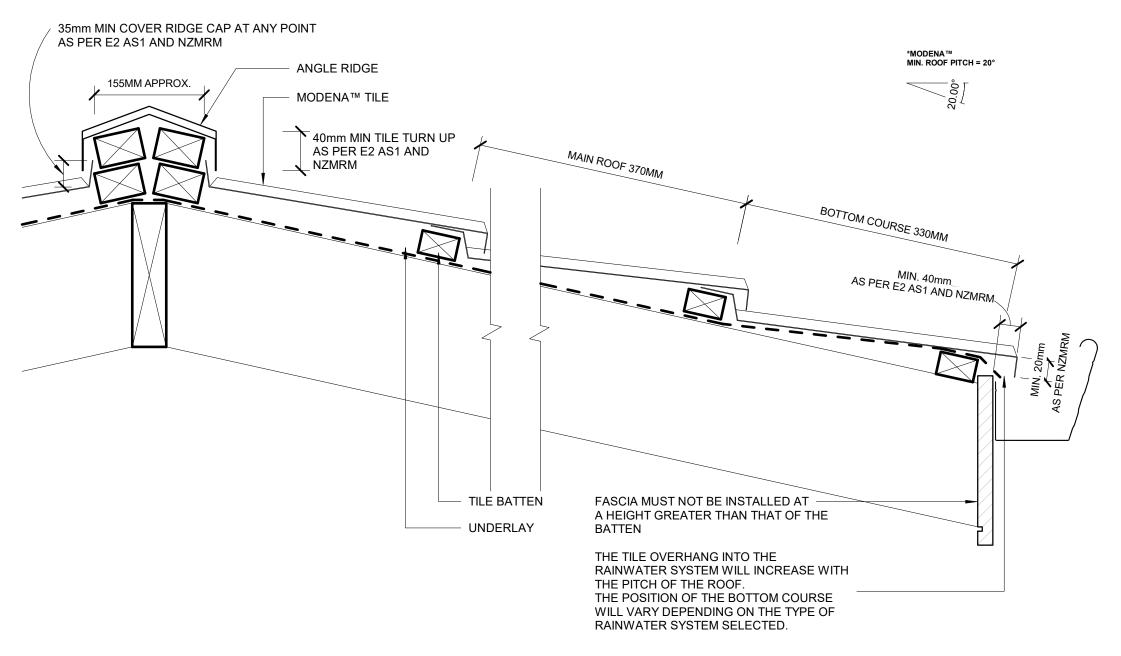
DISCLAIMER:
All details are to be used for indicative purposes only and the designer should consult both the NZMRM code of practice version September 2023, E2 and all other relevant building codes
Details of the supporting mechanisms are indicative only. Compliance of the supporting mechanisms is the responsibility of the designer. Construction detail can vary for wall cladding. The underlay is detailed as a single line for simplicity and is indicative only. Building paper type and method of installation should comply with underlay manufacturers recommendations and NZBC regulations.

FOLDED CAP BARGE

Modena Rev. 1.0 RESIDENTIAL ROOFING

> Date OCT 2023 Scale 1:5

Sheet 07 / 13





All details are to be used for indicative purposes only and the designer should consult both the NZMRM code of practice version September 2023, E2 and all other relevant building codes Details of the supporting mechanisms are indicative only. Compliance of the supporting mechanisms is the responsibility of the designer. Construction detail can vary for wall cladding. The underlay is detailed

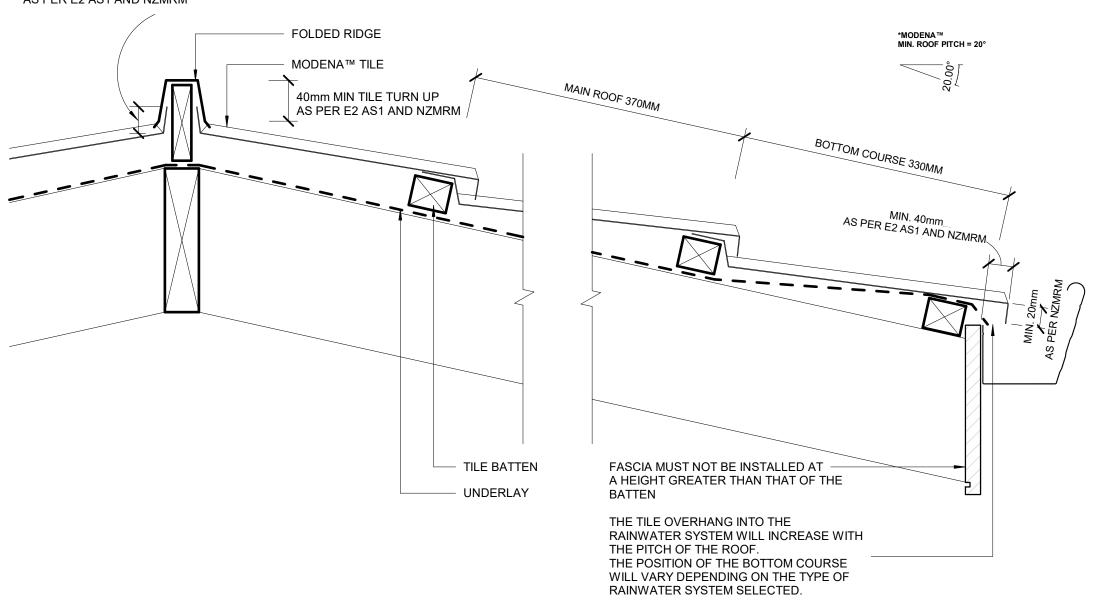
as a single line for simplicity and is indicative only. Building paper type and method of installation should comply with underlay manufacturers recommendations and NZBC regulations.

TILE BATTEN LAYOUT 01

Modena RESIDENTIAL ROOFING Rev. 1.0

> 08 / 13 Date OCT 2023 Scale 1:5

35mm MIN COVER RIDGE CAP AT ANY POINT AS PER E2 AS1 AND NZMRM



ROOF AND WALL UNDERLAYS. PLEASE REFER TO NZBC E2/AS1 AND NZMRM CODE OF PRACTICE VERSION SEPTEMBER 2023.



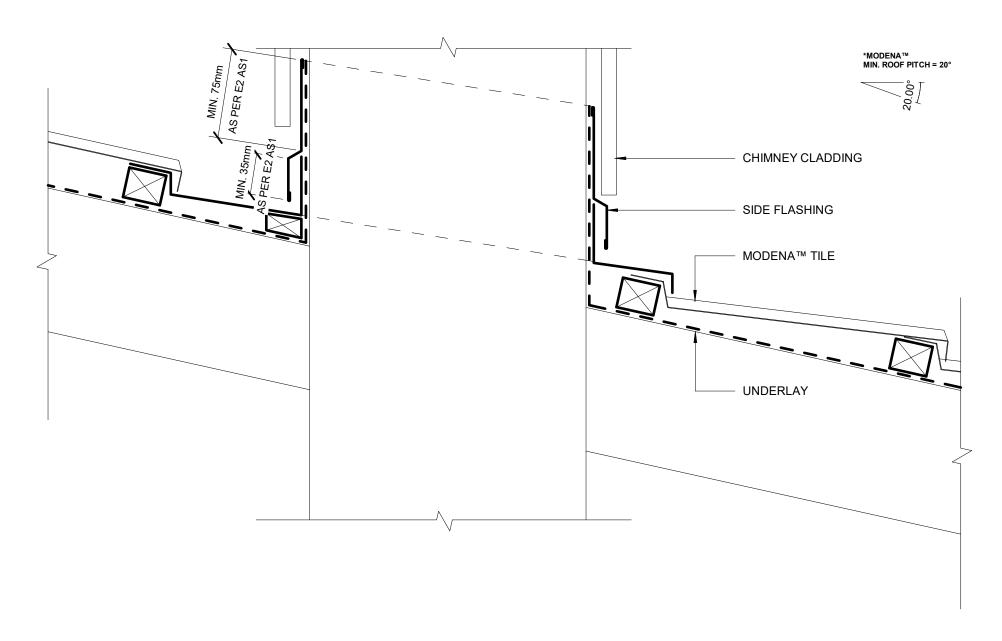
DISCLAIMER:
All details are to be used for indicative purposes only and the designer should consult both the NZMRM code of practice version September 2023, E2 and all other relevant building codes
Details of the supporting mechanisms are indicative only. Compliance of the supporting mechanisms is

the responsibility of the designer. Construction detail can vary for wall cladding. The underlay is detailed as a single line for simplicity and is indicative only. Building paper type and method of installation should comply with underlay manufacturers recommendations and NZBC regulations.

TILE BATTEN LAYOUT 02

Modena RESIDENTIAL ROOFING Rev. 1.0

> 09 / 13 Date OCT 2023 Scale 1:5



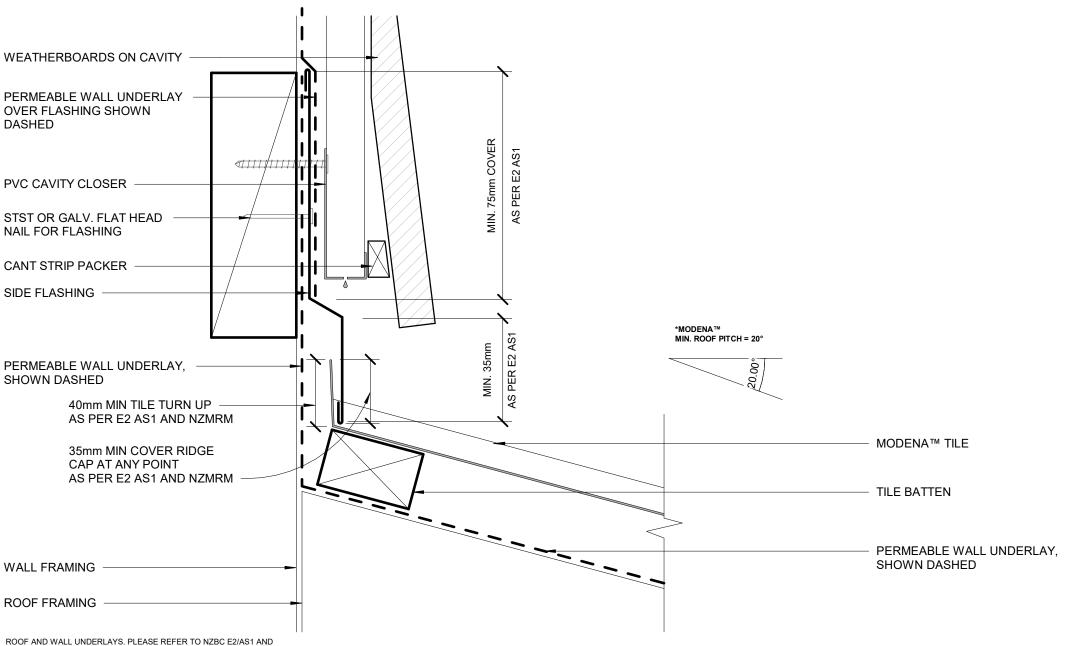


DISCLAIMER:
All details are to be used for indicative purposes only and the designer should consult both the NZMRM code of practice version September 2023, E2 and all other relevant building codes
Details of the supporting mechanisms are indicative only. Compliance of the supporting mechanisms is the responsibility of the designer. Construction detail can vary for wall cladding. The underlay is detailed as a single line for simplicity and is indicative only. Building paper type and method of installation should comply with underlay manufacturers recommendations and NZBC regulations.

CHIMNEY SIDE VIEW

Modena Rev. 1.0 RESIDENTIAL ROOFING

> 10 / 13 Date OCT 2023 Scale 1:5

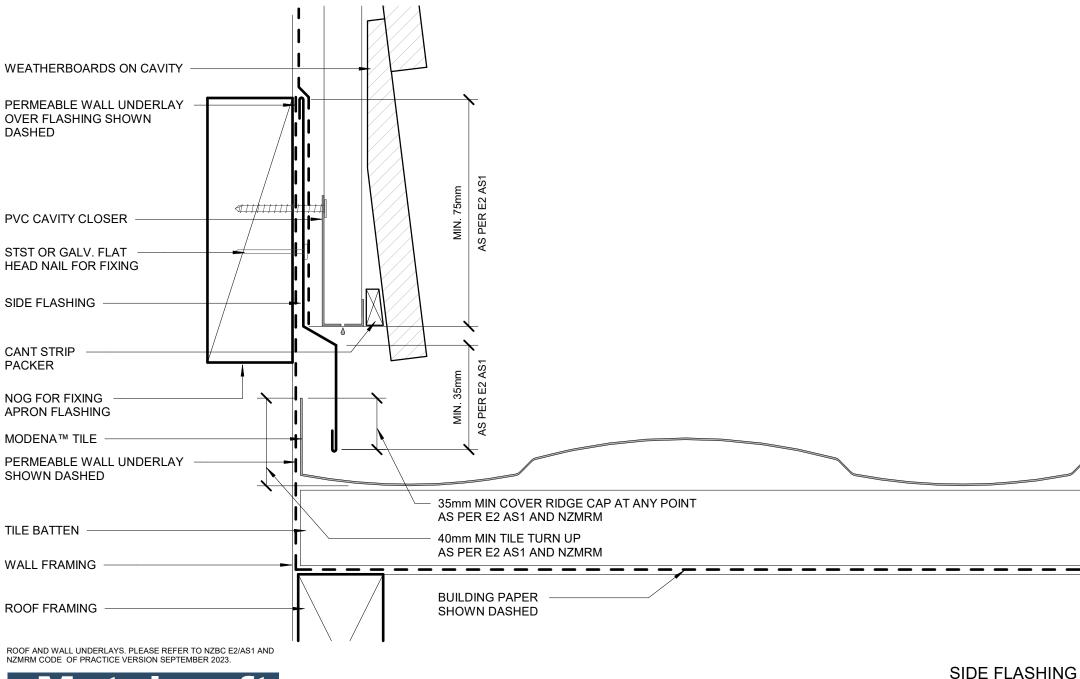




All details are to be used for indicative purposes only and the designer should consult both the NZMRM code of practice version September 2023, E2 and all other relevant building codes Details of the supporting mechanisms are indicative only. Compliance of the supporting mechanisms is the responsibility of the designer. Construction detail can vary for wall cladding. The underlay is detailed as a single line for simplicity and is indicative only. Building paper type and method of installation should comply with underlay manufacturers recommendations and NZBC regulations.

HEAD APRON Modena Rev. 1.0 RESIDENTIAL ROOFING

> Date OCT 2023 Scale 1:2



etalcraft www.metalcraftgroup.co.nz

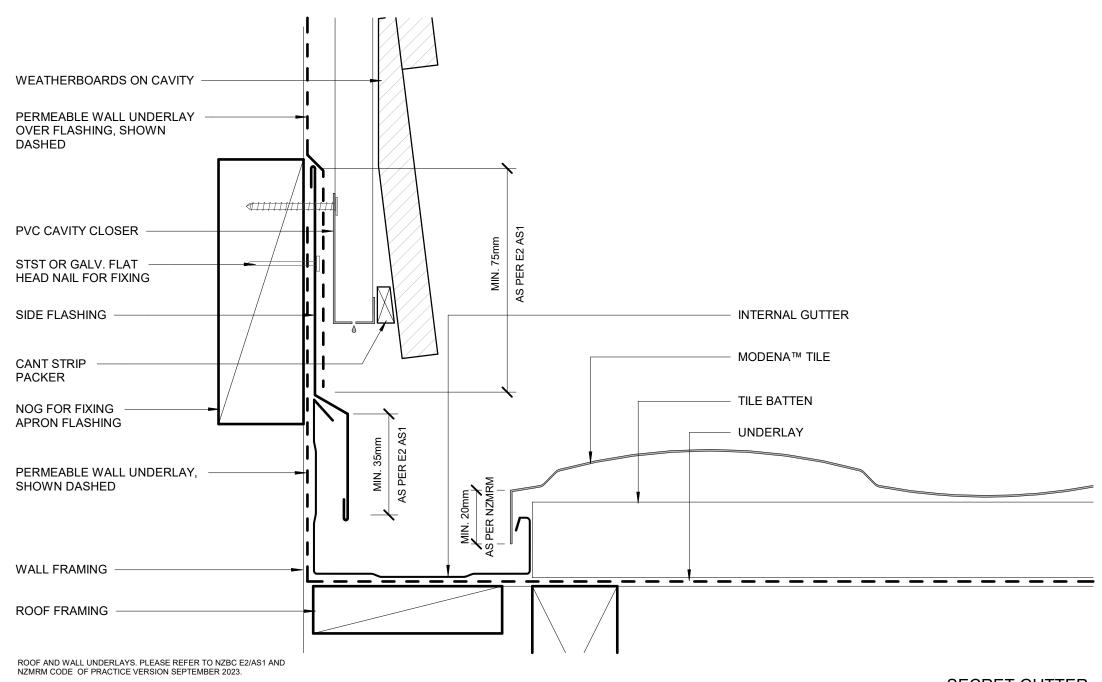
All details are to be used for indicative purposes only and the designer should consult both the NZMRM code of practice version September 2023, E2 and all other relevant building codes

Details of the supporting mechanisms are indicative only. Compliance of the supporting mechanisms is

the responsibility of the designer. Construction detail can vary for wall cladding. The underlay is detailed as a single line for simplicity and is indicative only. Building paper type and method of installation should comply with underlay manufacturers recommendations and NZBC regulations.

RESIDENTIAL ROOFING Rev. 1.0

> Date OCT 2023 Scale 1:2





DISCLAIMER:
All details are to be used for indicative purposes only and the designer should consult both the NZMRM code of practice version September 2023, E2 and all other relevant building codes
Details of the supporting mechanisms are indicative only. Compliance of the supporting mechanisms is the responsibility of the designer. Construction detail can vary for wall cladding. The underlay is detailed as a single line for simplicity and is indicative only. Building paper type and method of installation should comply with underlay manufacturers recommendations and NZBC regulations.

SECRET GUTTER Rev. 1.0 RESIDENTIAL ROOFING

> Date OCT 2023 Scale 1:2