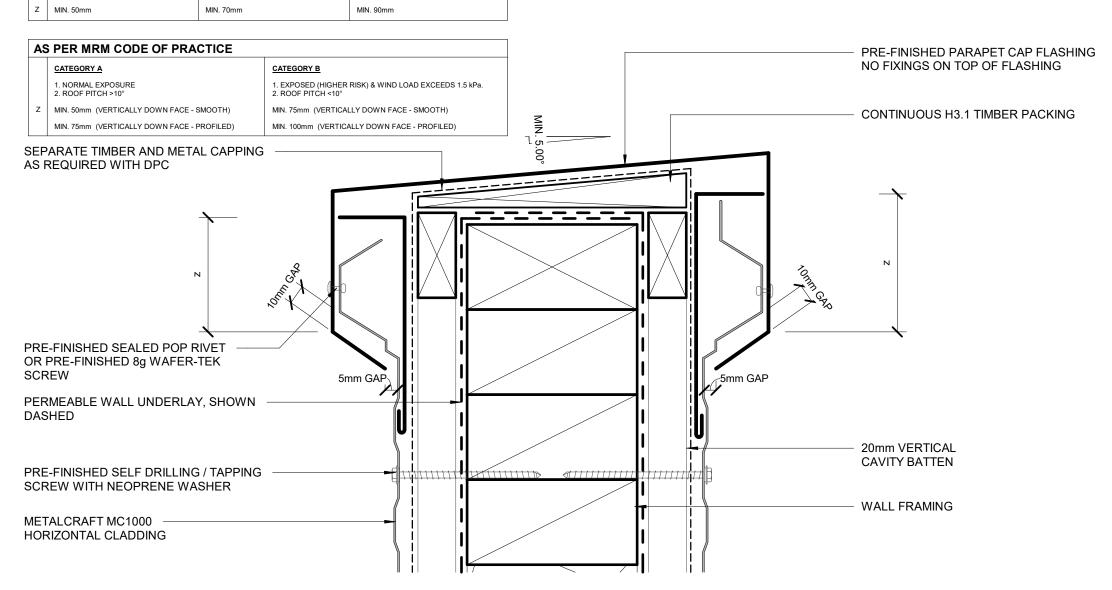
RESIDENTIAL HORIZONTAL CLADDING

DETAIL LIST		Revision	<u>Date</u>
C 00 / 20	COVER SHEET		
C 01 / 20	PARAPET AND BALUSTRADE CAPPING	1.0	JAN 2023
C 02 / 20	SCUPPER W/ RAINWATER HEAD	1.0	JAN 2023
C 03 / 20	SOFFIT	1.0	JAN 2023
C 04 / 20	WINDOW HEAD	1.0	JAN 2023
C 05 / 20	WINDOW SILL	1.0	JAN 2023
C 06 / 20	WINDOW JAMB	1.0	JAN 2023
C 07 / 20	METERBOX HEAD	1.0	JAN 2023
C 08 / 20	METERBOX SILL	1.0	JAN 2023
C 09 / 20	METERBOX JAMB	1.0	JAN 2023
C 10 / 20	INTERNAL CORNER 01	1.0	JAN 2023
C 11 / 20	INTERNAL CORNER 02	1.0	JAN 2023
C 12 / 20	EXTERNAL CORNER 01	1.0	JAN 2023
C 13 / 20	EXTERNAL CORNER 02	1.0	JAN 2023
C 14 / 20	SOAKER FLASHING	1.0	JAN 2023
C 15 / 20	CHANGE IN CLADDING	1.0	JAN 2023
C 16 / 20	CLADDING ABUTMENT	1.0	JAN 2023
C 17 / 20	BOTTOM OF CLADDING (FLUSH)	1.0	JAN 2023
C 18 / 20	BOTTOM OF CLADDING (RECESSED)	1.0	JAN 2023
C 19 / 20	3D WINDOW FLASHINGS	1.0	JAN 2023
C 20 / 20	3D RAINWATER HEAD	1.0	JAN 2023



AS PER E2/ASI SITUATION 2 **SITUATION 3** SITUATION 1 1. FOR ALL ROOF PITCHES IN EXTRA HIGH WIND ZONES 1. ALL ROOF PITCHES IN VERY HIGH 1. LOW, MEDIUM, HIGH WIND ZONES, WHERE ROOF PITCH ≥ 10° WIND ZONE 2. LOW, MEDIUM, HIGH WIND ZONES WHERE ROOF PITCH ≤ 10°





DISCLAIMER:
All details are to be used for indicative purposes only and the designer should consult both the MRM code of practice version 3.0 / 2022, E2 and all other relevant building codes

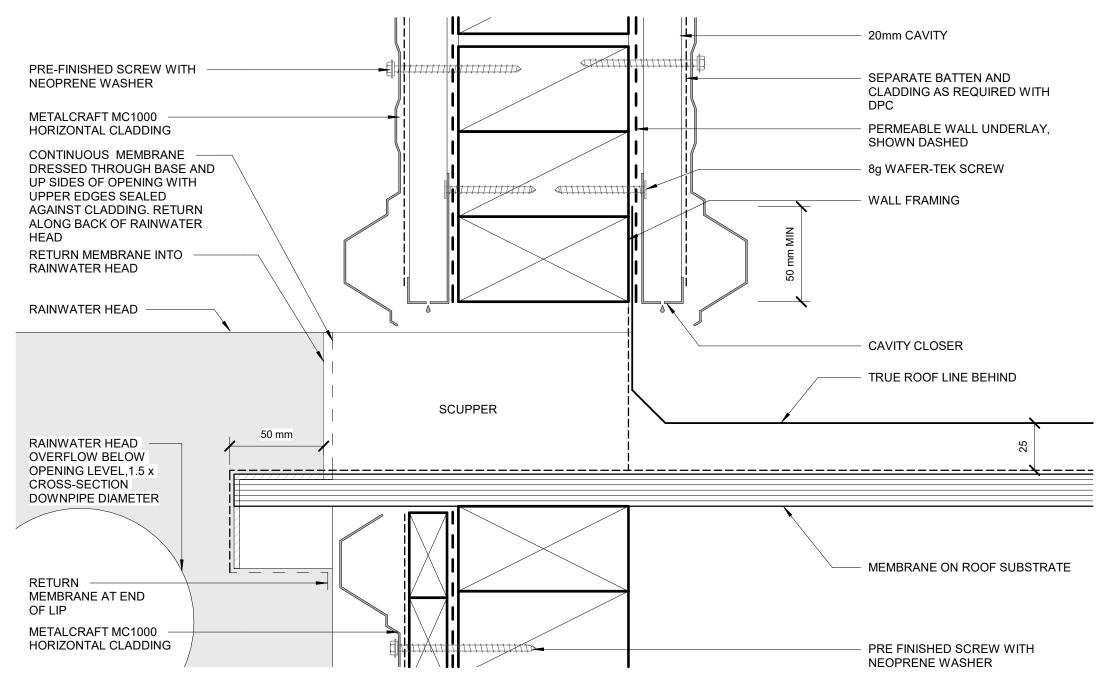
Details of the supporting mechanisms are indicative only. Compliance of the supporting mechanisms is

the responsibility of the designer. Construction detail can vary for wall cladding. The underlay is detailed as a single line for simplicity and is indicative only. Building paper type and method of installation should comply with underlay manufacturers recommendations and NZBC regulations.

PARAPET AND BALUSTRADE CAPPING

MC 1000 Rev. 1.0 RESIDENTIAL HORIZONTAL CLADDING

Sheet C 01 / 20 Date JAN 2023 Scale 1:2 Reference RHMC1000





DISCLAIMER:
All details are to be used for indicative purposes only and the designer should consult both the MRM code of practice version 3.0 / 2022, E2 and all other relevant building codes

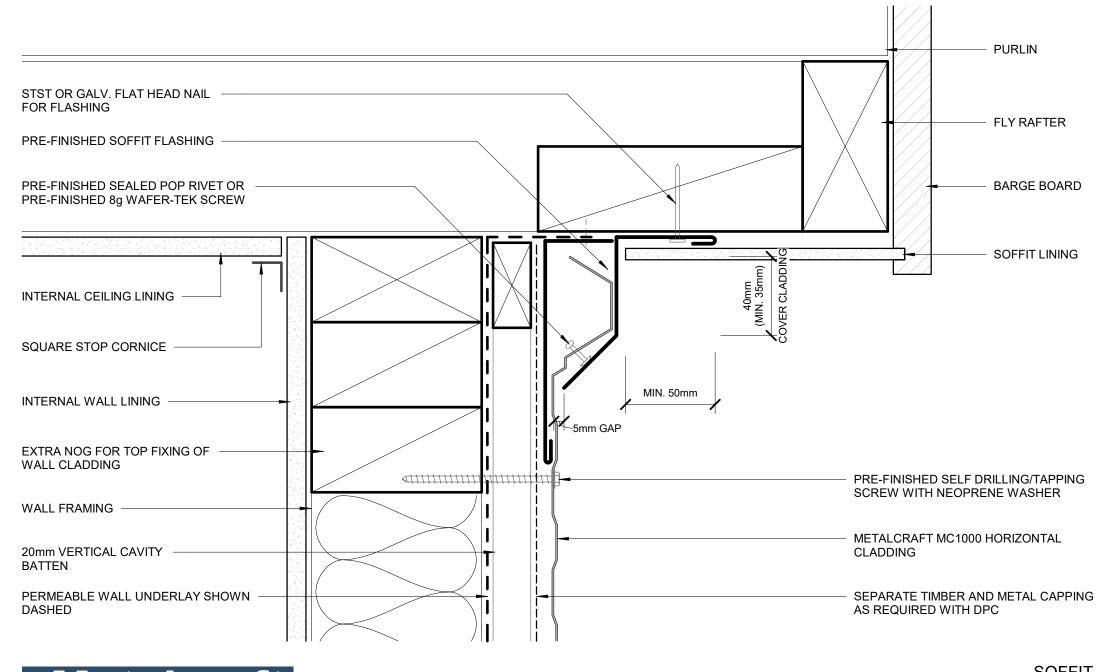
Details of the supporting mechanisms are indicative only. Compliance of the supporting mechanisms is

the responsibility of the designer. Construction detail can vary for wall cladding. The underlay is detailed as a single line for simplicity and is indicative only. Building paper type and method of installation should comply with underlay manufacturers recommendations and NZBC regulations.

SCUPPER W/ RAINWATER HEAD

MC 1000 Rev. 1.0 RESIDENTIAL HORIZONTAL CLADDING

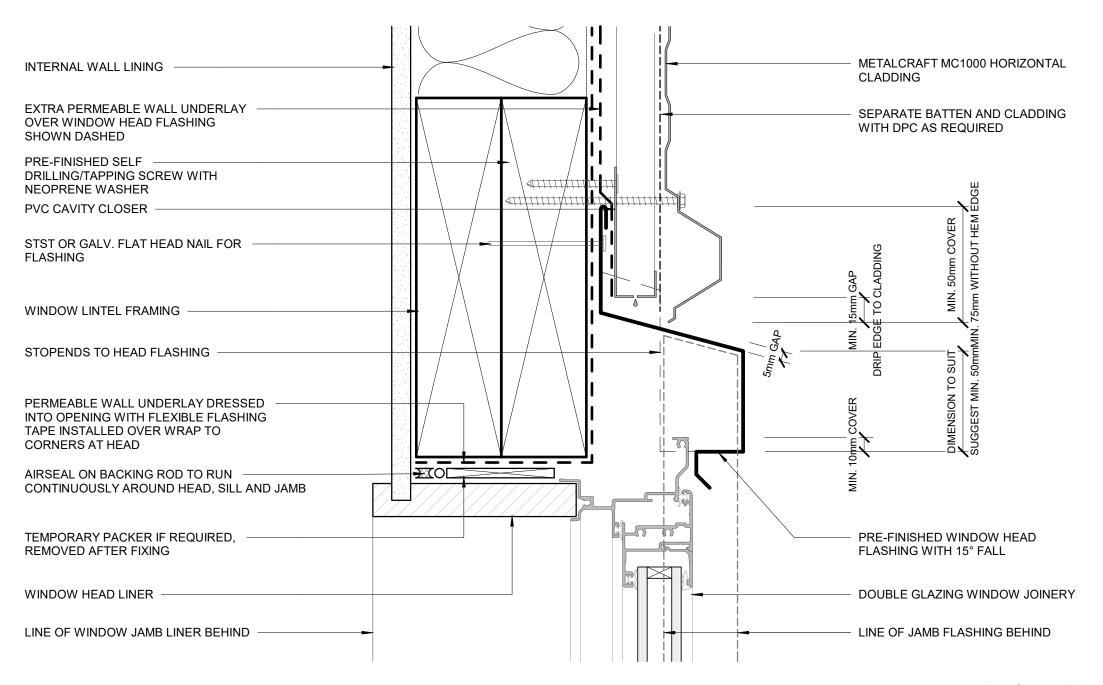
Sheet C 02 / 20 Date JAN 2023 Scale 1:2 Reference RHMC1000





		307711
MC 1000	Rev. 1.0	RESIDENTIAL HORIZONTAL CLADDING

Sheet C 03 / 20 Date JAN 2023 Scale 1:2 Reference RHMC1000





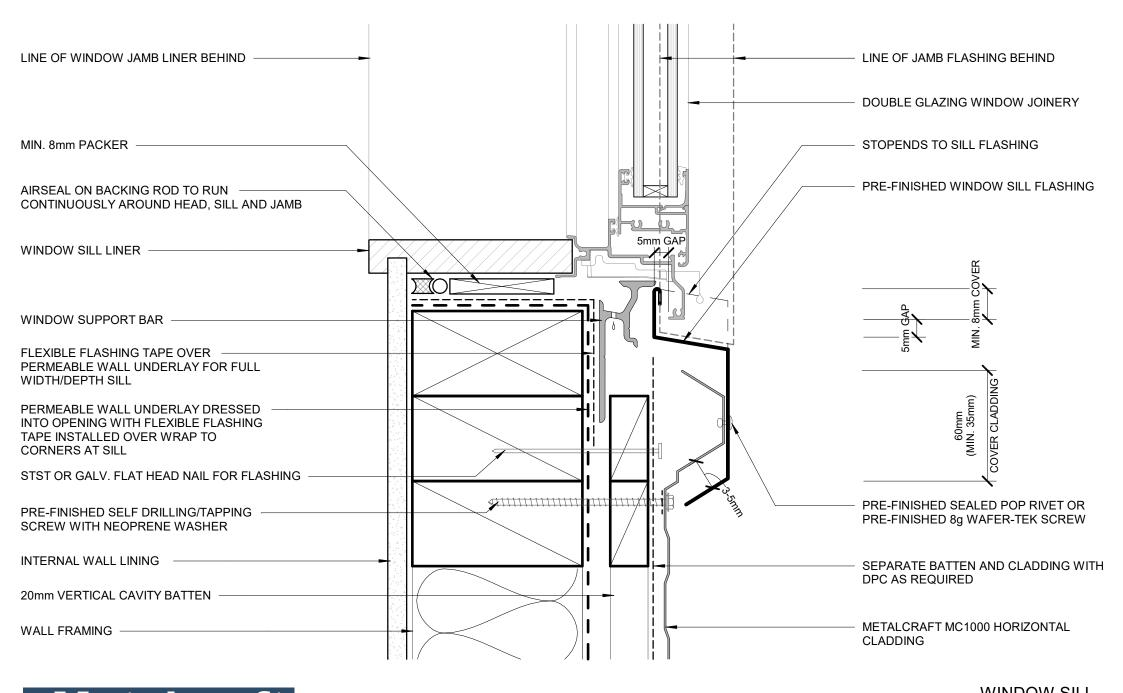
DISCLAIMER:
All details are to be used for indicative purposes only and the designer should consult both the MRM code of practice version 3.0 / 2022, E2 and all other relevant building codes

Details of the supporting mechanisms are indicative only. Compliance of the supporting mechanisms is

the responsibility of the designer. Construction detail can vary for wall cladding. The underlay is detailed as a single line for simplicity and is indicative only. Building paper type and method of installation should comply with underlay manufacturers recommendations and NZBC regulations.

WINDOW HEAD MC 1000 Rev. 1.0 RESIDENTIAL HORIZONTAL CLADDING

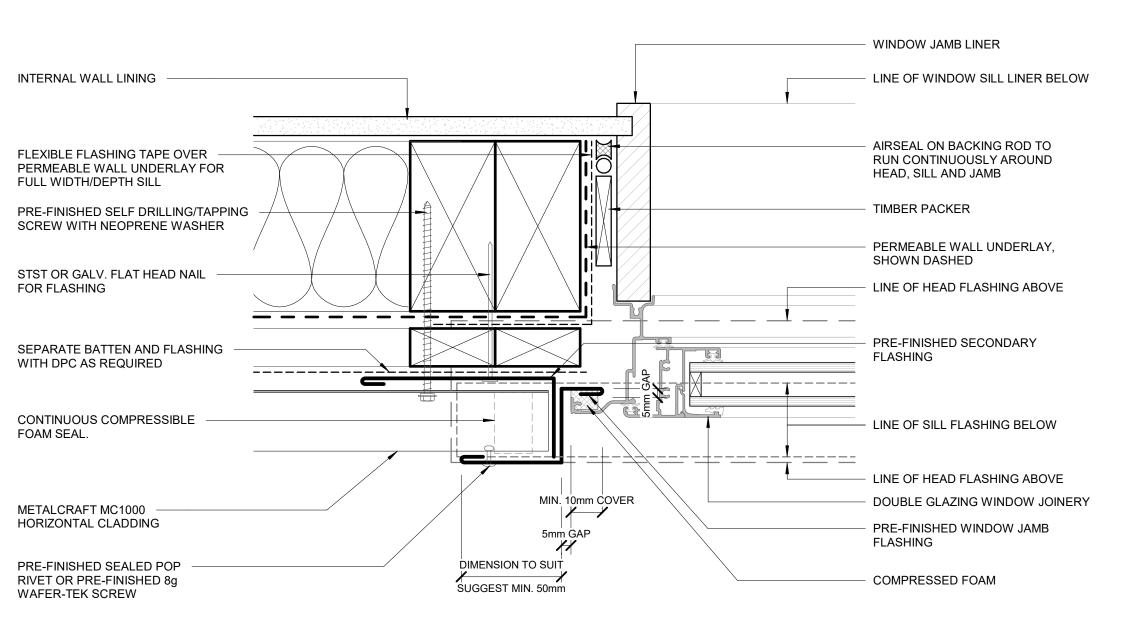
Sheet C 04 / 20 Date JAN 2023 Scale 1:2 Reference RHMC1000





		WINDOW SILL
MC 1000	Rev. 1.0	RESIDENTIAL HORIZONTAL CLADDING

Sheet C 05 / 20 Date JAN 2023 Scale 1:2 Reference RHMC1000



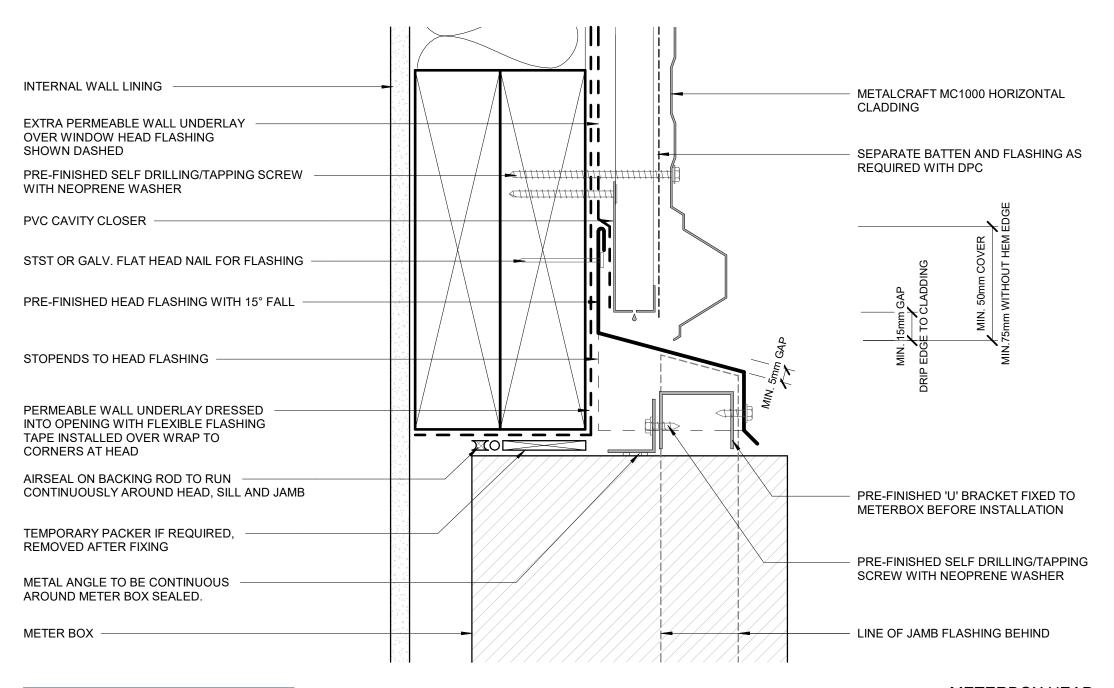


All details are to be used for indicative purposes only and the designer should consult both the MRM code of practice version 3.0 / 2022, E2 and all other relevant building codes

Details of the supporting mechanisms are indicative only. Compliance of the supporting mechanisms is the responsibility of the designer. Construction detail can vary for wall cladding. The underlay is detailed as a single line for simplicity and is indicative only. Building paper type and method of installation should comply with underlay manufacturers recommendations and NZBC regulations.

WINDOW JAMB RESIDENTIAL HORIZONTAL CLADDING Rev. 1.0

Sheet C 06 / 20 Date JAN 2023 Scale 1:2 Reference RHMC1000

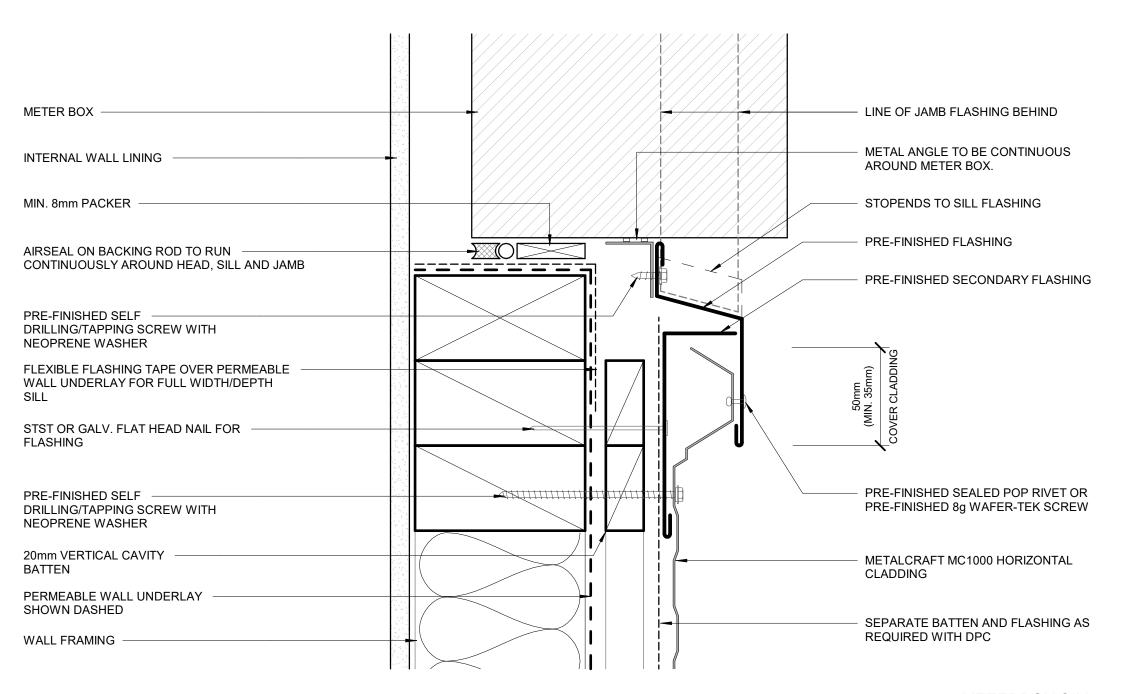




DISCLAIMER:
All details are to be used for indicative purposes only and the designer should consult both the MRM code of practice version 3.0 / 2022, E2 and all other relevant building codes Details of the supporting mechanisms are indicative only. Compliance of the supporting mechanisms is the responsibility of the designer. Construction detail can vary for wall cladding. The underlay is detailed as a single line for simplicity and is indicative only. Building paper type and method of installation should comply with underlay manufacturers recommendations and NZBC regulations.

METERBOX HEAD Rev. 1.0 RESIDENTIAL HORIZONTAL CLADDING

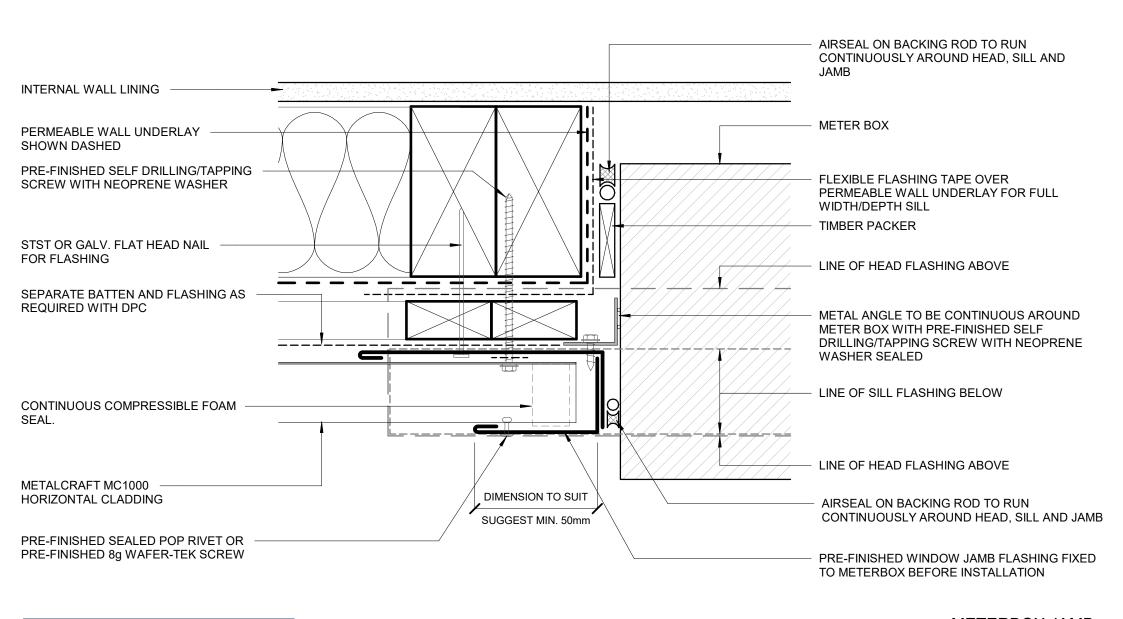
Sheet C 07 / 20 Date JAN 2023 Scale 1:2 Reference RHMC1000





METERBOX SILL MC 1000 Rev. 1.0 RESIDENTIAL HORIZONTAL CLADDING

Sheet C 08 / 20 Date JAN 2023 Reference RHMC1000 Scale 1:2



Metalcraft
Roofing
www.metalcraftgroup.co.nz

DISCLAIMER:

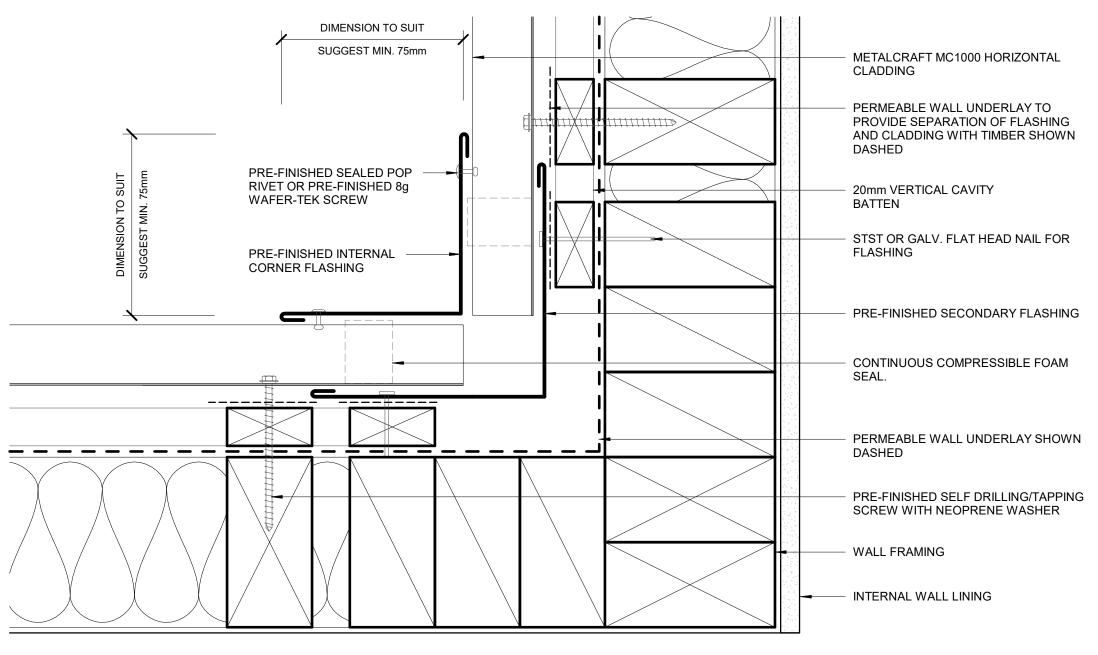
All details are to be used for indicative purposes only and the designer should consult both the MRM code of practice version 3.0 / 2022, E2 and all other relevant building codes

Details of the supporting mechanisms are indicative only. Compliance of the supporting mechanisms is the responsibility of the designer. Construction detail can vary for wall cladding. The underlay is detailed as a single line for simplicity and is indicative only. Building paper type and method of installation should comply with underlay manufacturers recommendations and NZBC regulations.

METERBOX JAMB

Rev. 1,0 RESIDENTIAL HORIZONTAL CLADDING

Reference RHMC1000 Date JAN 2023 Scale 1 : 2 Sheet C 09 / 20

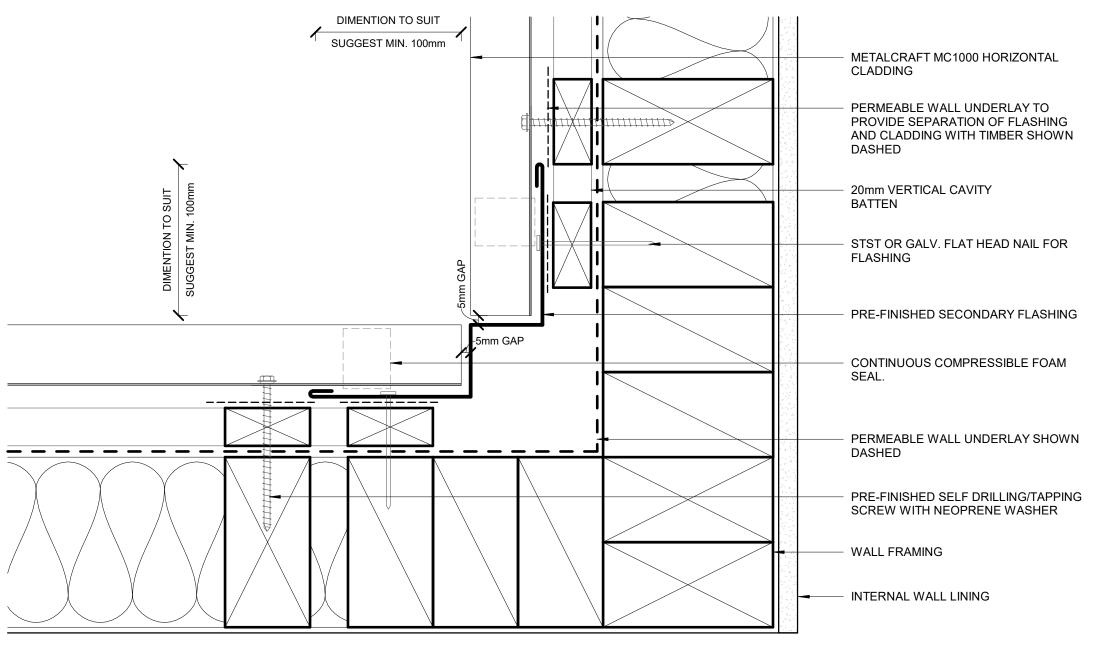




INTERNAL CORNER 01

MC 1000 Rev. 1.0 RESIDENTIAL HORIZONTAL CLADDING

Sheet C 10 / 20 Date JAN 2023 Reference RHMC1000 Scale 1:2

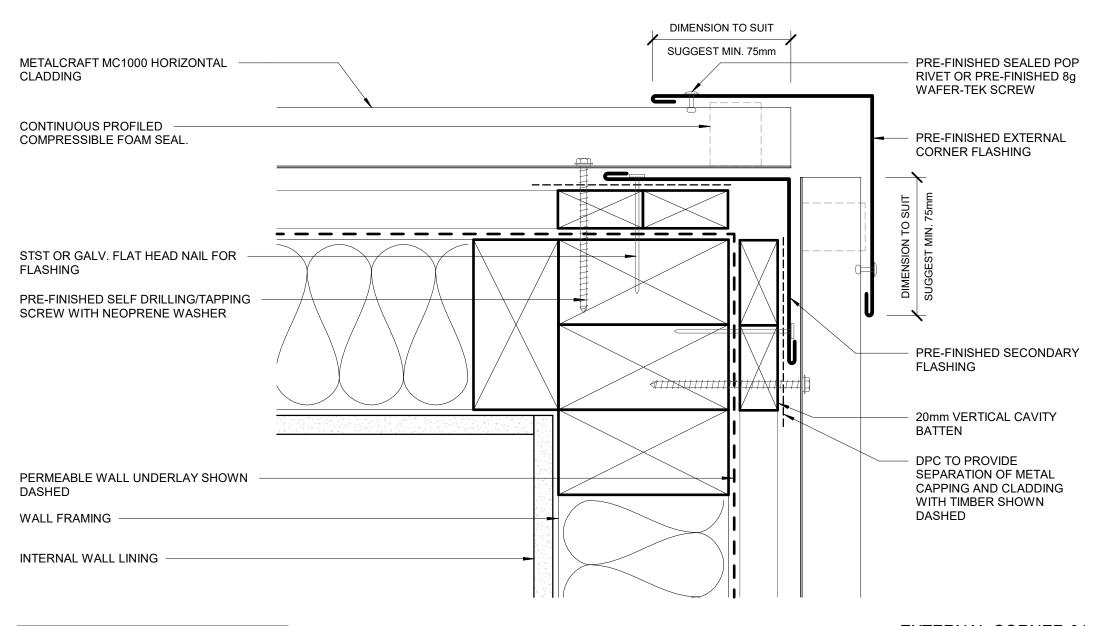




INTERNAL CORNER 02

MC 1000 Rev. 1.0 RESIDENTIAL HORIZONTAL CLADDING

Sheet C 11 / 20 Date JAN 2023 Reference RHMC1000 Scale 1:2

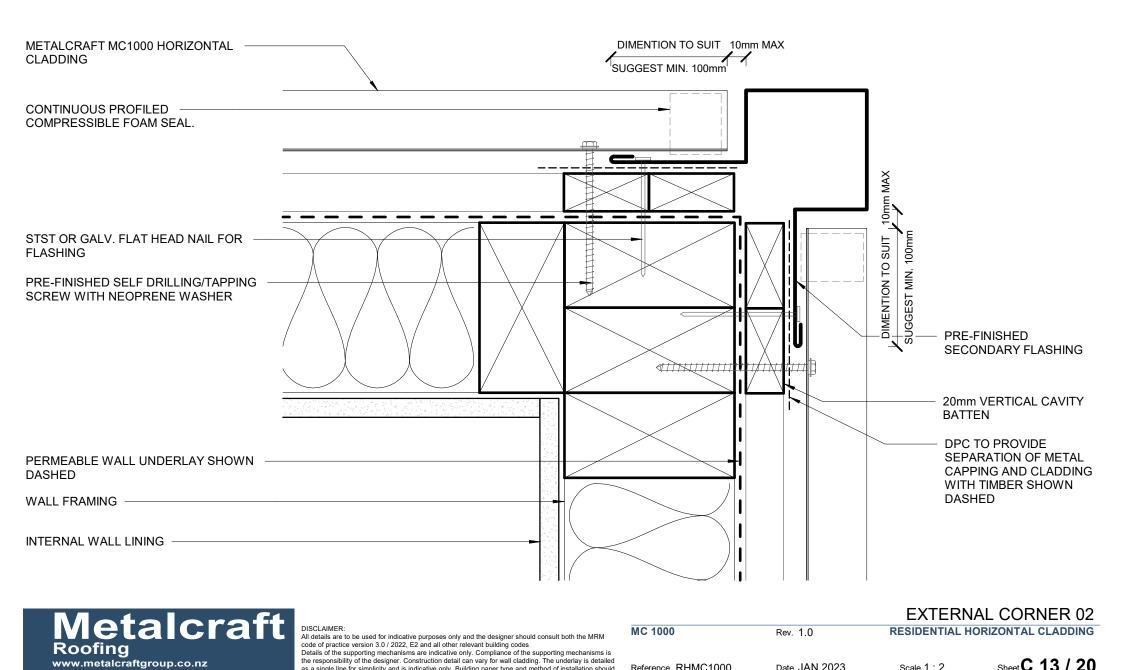


Metalcraft Roofing www.metalcraftgroup.co.nz

DISCLAIMER:
All details are to be used for indicative purposes only and the designer should consult both the MRM code of practice version 3.0 / 2022, E2 and all other relevant building codes
Details of the supporting mechanisms are indicative only. Compliance of the supporting mechanisms is the responsibility of the designer. Construction detail can vary for wall cladding. The underlay is detailed as a single line for simplicity and is indicative only. Building paper type and method of installation should comply with underlay manufacturers recommendations and NZBC regulations.

EXTERNAL CORNER 01 MC 1000 Rev. 1.0 RESIDENTIAL HORIZONTAL CLADDING

Sheet C 12 / 20 Date JAN 2023 Reference RHMC1000 Scale 1:2



as a single line for simplicity and is indicative only. Building paper type and method of installation should

comply with underlay manufacturers recommendations and NZBC regulations.

Roofing

www.metalcraftgroup.co.nz

MC 1000

Reference RHMC1000

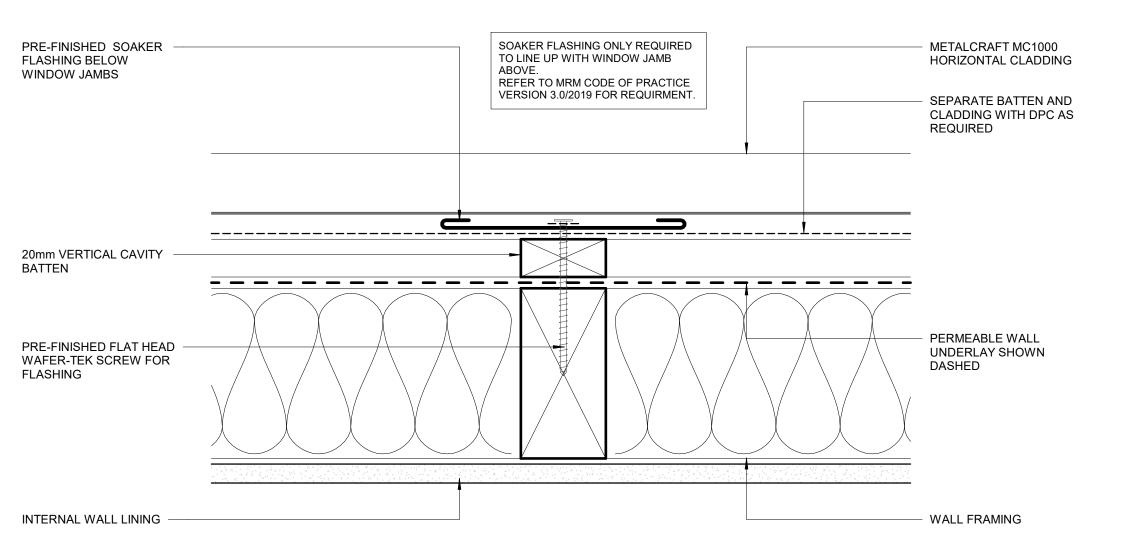
Rev. 1.0

Date JAN 2023

RESIDENTIAL HORIZONTAL CLADDING

Scale 1:2

Sheet C 13 / 20

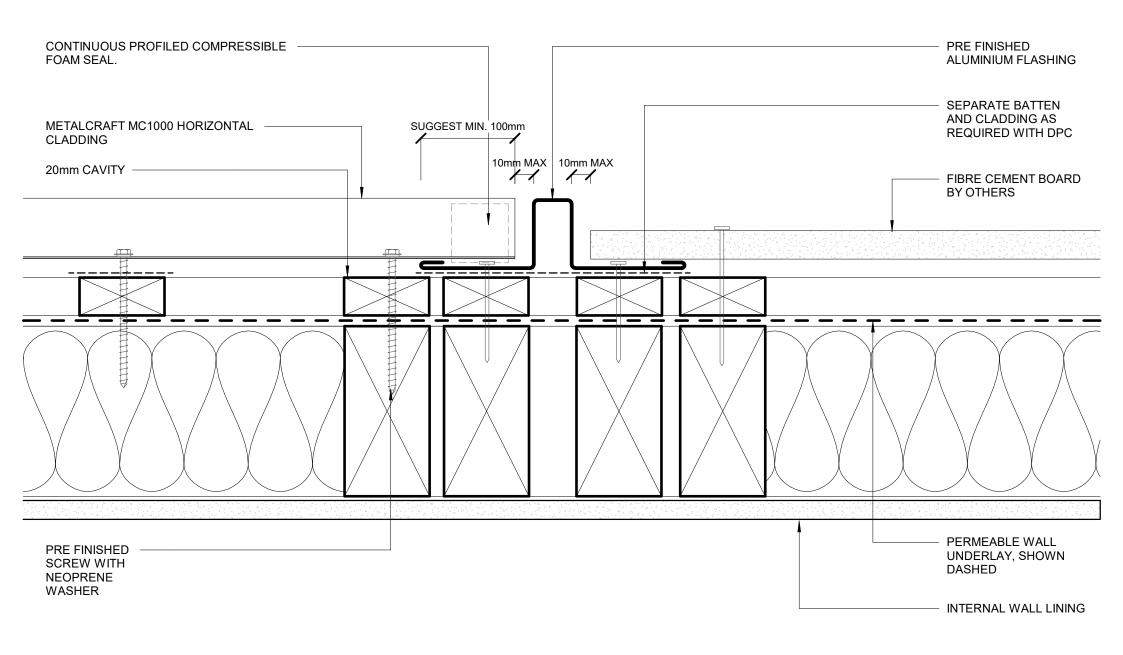




SOAKER FLASHING

MC 1000 Rev. 1.0 RESIDENTIAL HORIZONTAL CLADDING

Sheet C 14 / 20 Date JAN 2023 Reference RHMC1000 Scale 1:2

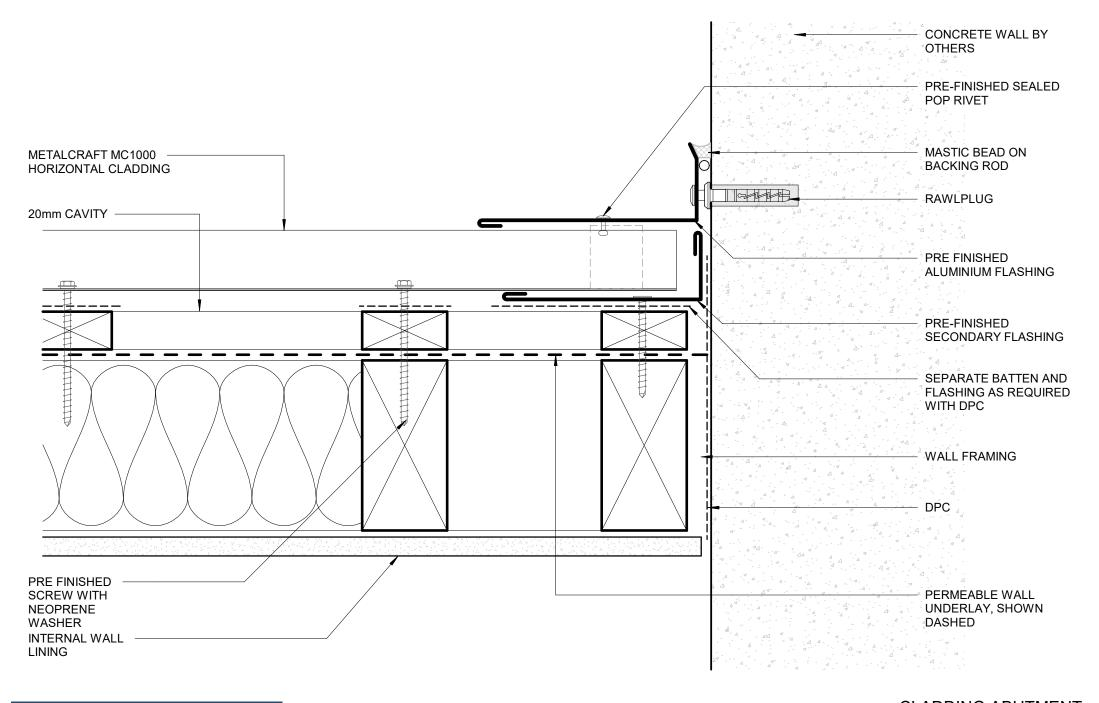




CHANGE IN CLADDING

MC 1000 Rev. 1.0 RESIDENTIAL HORIZONTAL CLADDING

Sheet C 15 / 20 Date JAN 2023 Scale 1:2 Reference RHMC1000

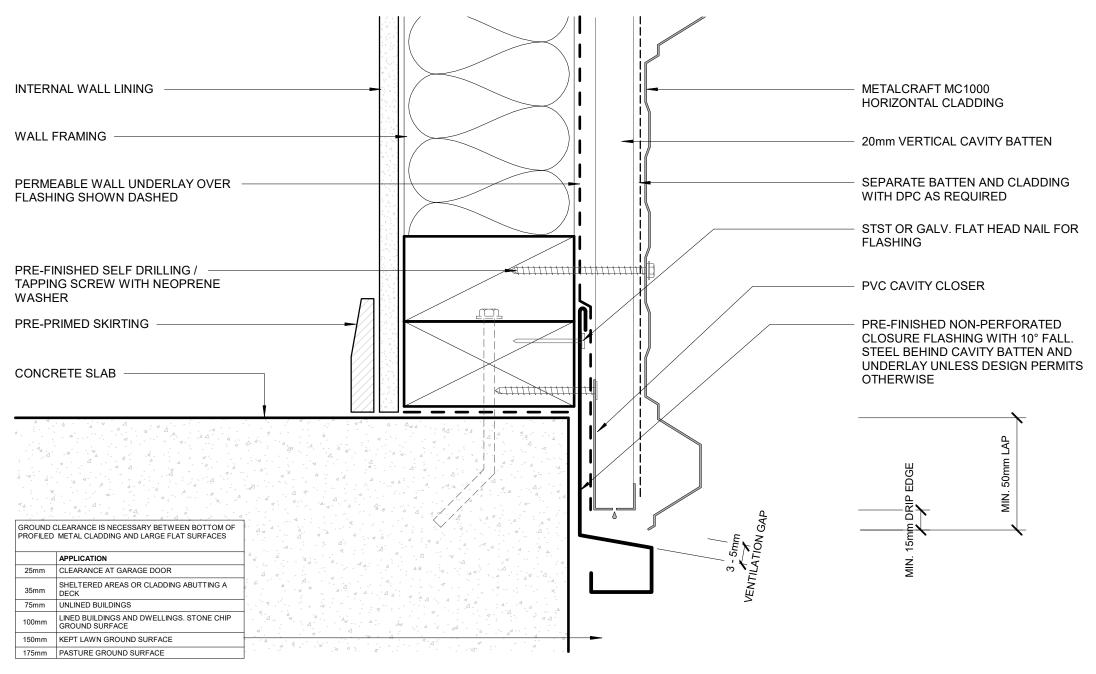




CLADDING ABUTMENT

MC 1000 Rev. 1.0 RESIDENTIAL HORIZONTAL CLADDING

Sheet C 16 / 20 Date JAN 2023 Reference RHMC1000 Scale 1:2

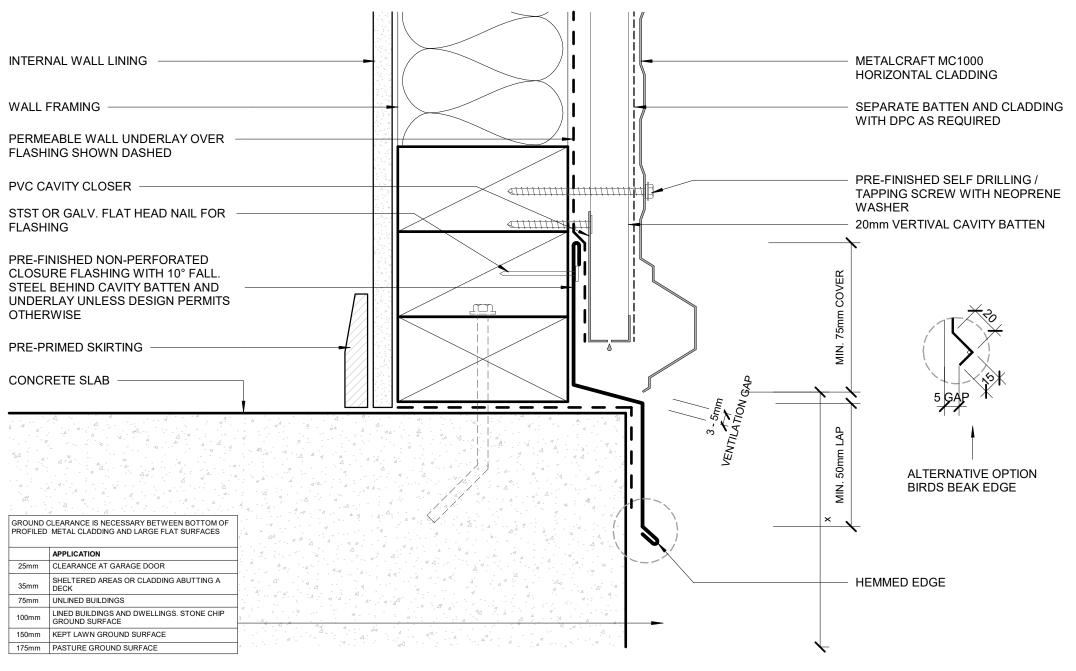




BOTTOM OF CLADDING (FLUSH)

RESIDENTIAL HORIZONTAL CLADDING MC 1000 Rev. 1.0

Sheet C 17 / 20 Date JAN 2023 Scale 1:2 Reference RHMC1000

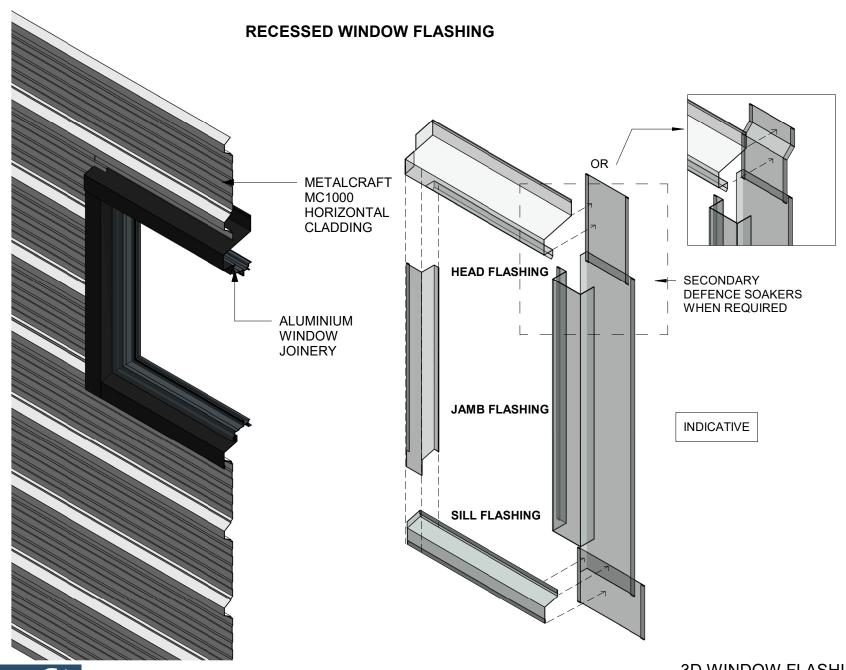




BOTTOM OF CLADDING (RECESSED)

MC 1000 Rev. 1.0 RESIDENTIAL HORIZONTAL CLADDING

Sheet C 18 / 20 Date JAN 2023 Scale 1:2 Reference RHMC1000



Reference RHMC1000

Metalcraft www.metalcraftgroup.co.nz

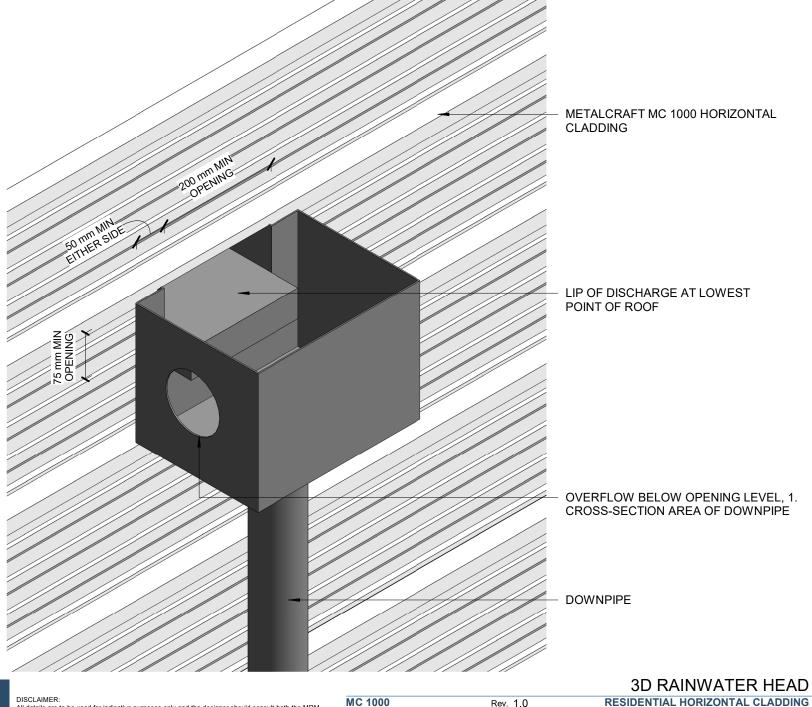
DISCLAIMER:
All details are to be used for indicative purposes only and the designer should consult both the MRM code of practice version 3.0 / 2022, E2 and all other relevant building codes
Details of the supporting mechanisms are indicative only. Compliance of the supporting mechanisms is the responsibility of the designer. Construction detail can vary for wall cladding. The underlay is detailed as a single line for simplicity and is indicative only. Building paper type and method of installation should comply with underlay manufacturers recommendations and NZBC regulations.

3D WINDOW FLASHINGS Rev. 1.0 RESIDENTIAL HORIZONTAL CLADDING

Scale

Sheet C 19 / 20

Date JAN 2023





Sheet **C** 20 / 20 Date JAN 2023 Reference RHMC1000 Scale