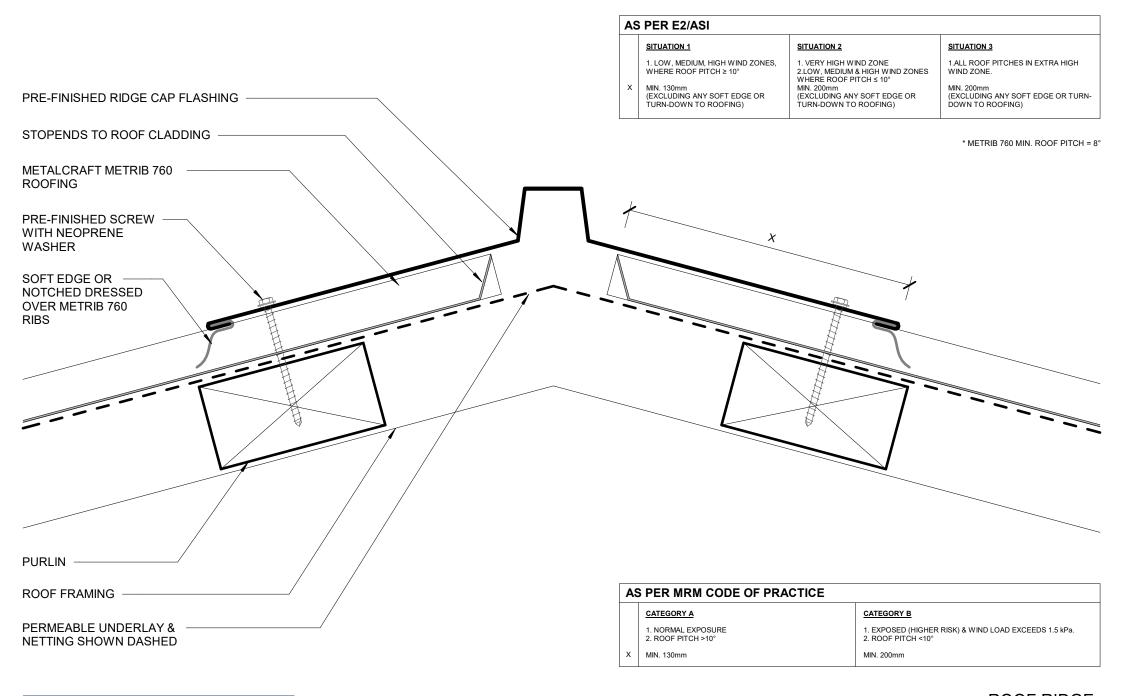
Metrib 760

RESIDENTIAL ROOFING

<u>DETAIL LIST</u>		Revision	<u>Date</u>	<u>DETAIL LIST</u>		Revision	<u>Date</u>
A 00 / 29	COVER SHEET			A 15 / 29	FLUSH EAVE WITH EXTERNAL GUTTER BRACKET	1.0	JAN 2023
A 01 / 29	ROOF RIDGE	1.0	JAN 2023	A 16 / 29	BARGE WITH PROFILED CLADDING	1.0	JAN 2023
A 02 / 29	ROOF RIDGE (ROUND)	1.0	JAN 2023	A 17 / 29	BARGE OVERHANG	1.0	JAN 2023
A 03 / 29	SAWTOOTH RIDGE	1.0	JAN 2023	A 18 / 29	PARAPET WITH TRANSVERSE APRON	1.0	JAN 2023
A 04 / 29	SAWTOOTH EAVE	1.0	JAN 2023	A 19 / 29	TRANSVERSE APRON	1.0	JAN 2023
A 05 / 29	ROOF VALLEY	1.0	JAN 2023	A 20 / 29	PARALLEL APRON	1.0	JAN 2023
A 06 / 29	ROOF VALLEY BAFFLE	1.0	JAN 2023	A 21 / 29	PIPE PENETRATION DIRECT FIXED BOUT FLASHING	G 1.0	JAN 2023
A 07 / 29	INTERNAL GUTTER	1.0	JAN 2023	A 22 / 29	PIPE PENETRATION BACK TRAY BOOT FLASHING	1.0	JAN 2023
A 08 / 29	PARALLEL HIDDEN GUTTER	1.0	JAN 2023	A 23 / 29	3D RIDGE TO BARGE JUNCTION	1.0	JAN 2023
A 09 / 29	PARALLEL HIDDEN GUTTER (2 PART FLASHING)	1.0	JAN 2023	A 24 / 29	3D DUTCH GABLE	1.0	JAN 2023
A 10 / 29	ROOF - CHANGE PITCH	1.0	JAN 2023	A 25 / 29	3D APRON	1.0	JAN 2023
A 11 / 29	MANSARD	1.0	JAN 2023	A 26 / 29	BACK TRAY PENETRATION	1.0	JAN 2023
A 12 / 29	EAVE WITH METALLINE FASCIA	1.0	JAN 2023	A 27 / 29	3D CHIMNEY PENETRATION	1.0	JAN 2023
A 13 / 29	EAVE WITH SNOW STRAP	1.0	JAN 2023	A 28 / 29	3D RIDGE/BARGE FLASHINGS	1.0	JAN 2023
A 14 / 29	FLUSH EAVE WITH INTERNAL GUTTER BRACKET	1.0	JAN 2023	A 29 / 29	3D DUTCH GABLE FLASHINGS	1.0	JAN 2023







DISCLAIMER:

All details are to be used for indicative purposes only and the designer should consult both the MRM code of practice version 3.0 / 2022, E2 and all other relevant building codes

Details of the supporting mechanisms are indicative only. Compliance of the supporting mechanisms is the responsibility of the designer. Construction detail can vary for wall cladding. The underlay is detailed as a single line for simplicity and is indicative only. Building paper type and method of installation should comply with underlay manufacturers recommendations and NZBC regulations.

Metrib 760

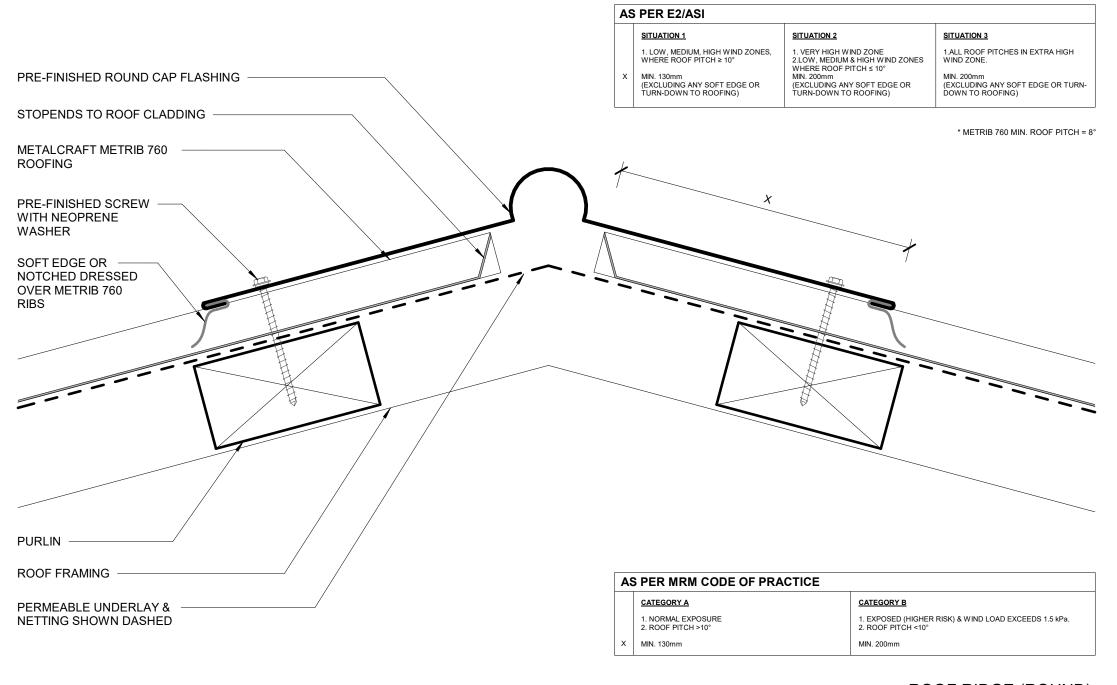
Rev. 1.0

ROOF RIDGE

RESIDENTIAL ROOFING

Date JAN 2023 Reference RRMR760

Sheet A 01 / 29 Scale 1:2





DISCLAIMER:
All details are to be used for indicative purposes only and the designer should consult both the MRM code of practice version 3.0 / 2022, E2 and all other relevant building codes

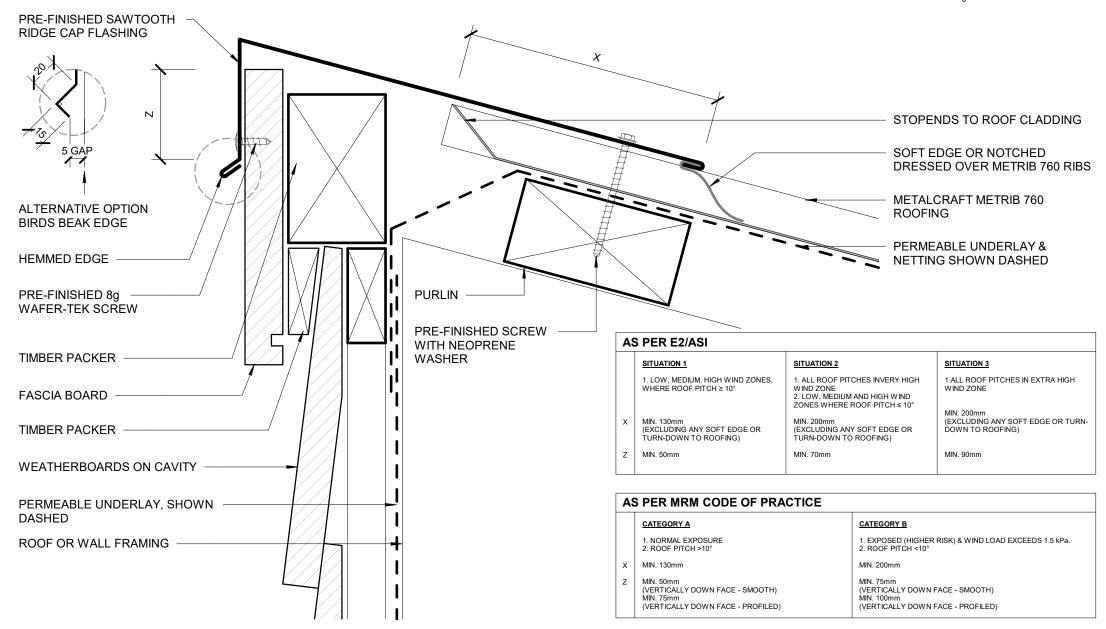
Details of the supporting mechanisms are indicative only. Compliance of the supporting mechanisms is

the responsibility of the designer. Construction detail can vary for wall cladding. The underlay is detailed as a single line for simplicity and is indicative only. Building paper type and method of installation should comply with underlay manufacturers recommendations and NZBC regulations.

ROOF RIDGE (ROUND)

Metrib 760 RESIDENTIAL ROOFING Rev. 1.0

Sheet A 02 / 29 Date JAN 2023 Scale 1:2 Reference RRMR760



DISCLAIMER:
All details are to be used for indicative purposes only and the designer should consult both the MRM code of practice version 3.0 / 2022, E2 and all other relevant building code to practice version 3.0 / 2022, E2 and all other relevant building code to appropriate mechanisms.

Details of the supporting mechanisms are indicative only. Compliance of the supporting mechanisms is the responsibility of the designer. Construction detail can vary for wall cladding. The underlay is detailed as a single line for simplicity and is indicative only. Building paper type and method of installation should comply with underlay manufacturers recommendations and NZBC regulations.

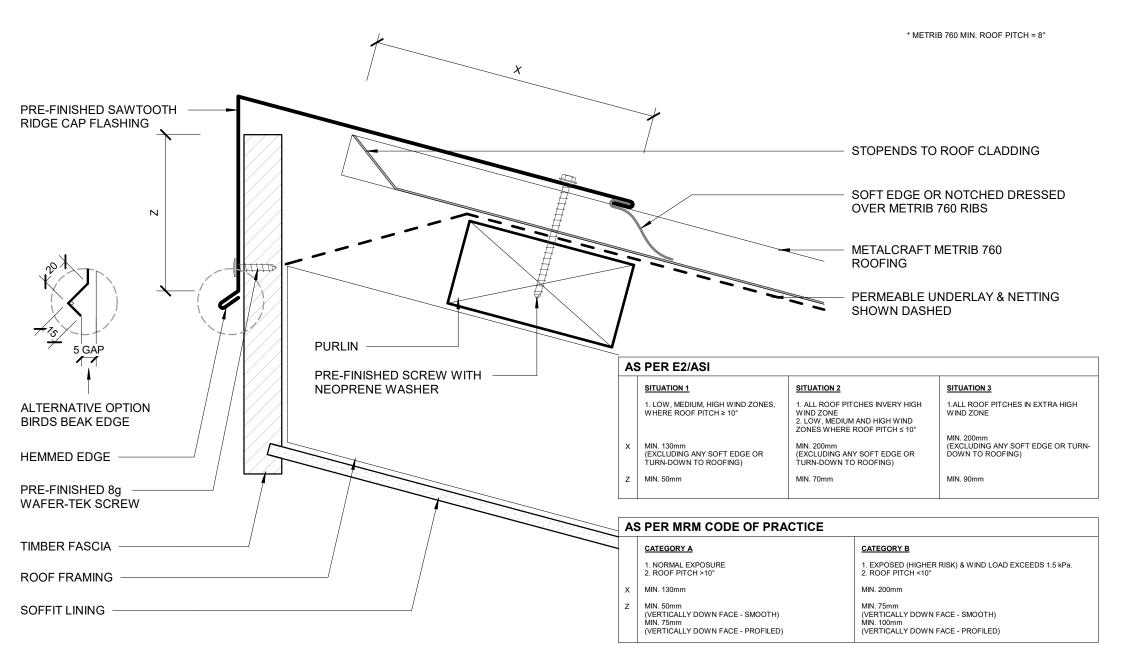
SAWTOOTH RIDGE

Metrib 760 Rev. 1.0 **RESIDENTIAL ROOFING**

Date JAN 2023 Reference RRMR760

Scale 1:2

Sheet A 03 / 29





DISCLAIMER:
All details are to be used for indicative purposes only and the designer should consult both the MRM code of practice version 3.0 / 2022, E2 and all other relevant building codes
Details of the supporting mechanisms is indicative only. Compliance of the supporting mechanisms is

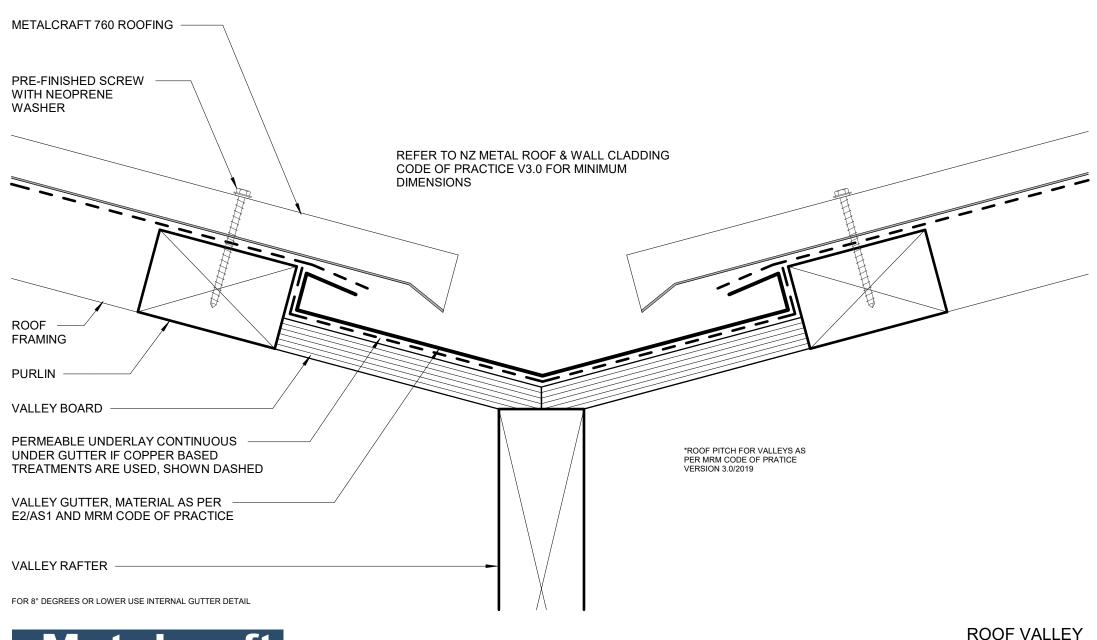
the responsibility of the designer. Construction detail can vary for wall cladding. The underlay is detailed as a single line for simplicity and is indicative only. Building paper type and method of installation should comply with underlay manufacturers recommendations and NZBC regulations.

SAWTOOTH EAVE

Metrib 760 Rev. 1.0 **RESIDENTIAL ROOFING**

Date JAN 2023 Reference RRMR760

Sheet A 04 / 29 Scale 1:2





DISCLAIMER:
All details are to be used for indicative purposes only and the designer should consult both the MRM code of practice version 3.0 / 2022, E2 and all other relevant building codes Details of the supporting mechanisms are indicative only. Compliance of the supporting mechanisms is the responsibility of the designer. Construction detail can vary for wall cladding. The underlay is detailed as a single line for simplicity and is indicative only. Building paper type and method of installation should comply with underlay manufacturers recommendations and NZBC regulations.

Metrib 760

Rev. 1.0

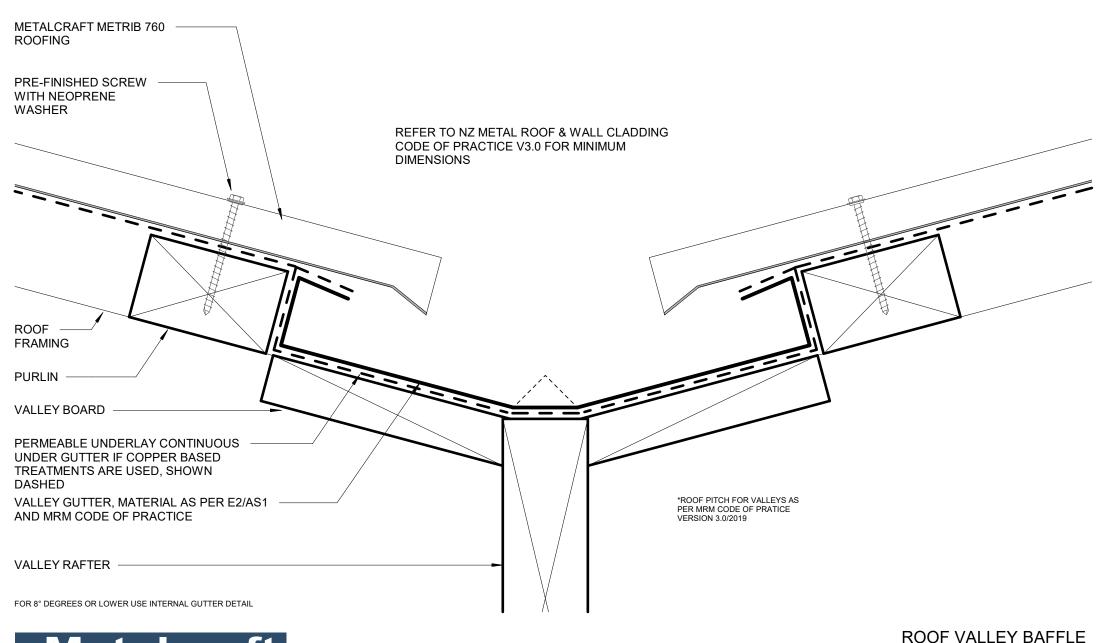
RESIDENTIAL ROOFING

Reference RRMR760

Date JAN 2023

Sheet A 05 / 29

Scale 1:2



DISCLAIMER:
All details are to be used for indicative purposes only and the designer should consult both the MRM code of practice version 3.0 / 2022, E2 and all other relevant building codes
Details of the supporting mechanisms are indicative only. Compliance of the supporting mechanisms is

the responsibility of the designer. Construction detail can vary for wall cladding. The underlay is detailed as a single line for simplicity and is indicative only. Building paper type and method of installation should comply with underlay manufacturers recommendations and NZBC regulations.

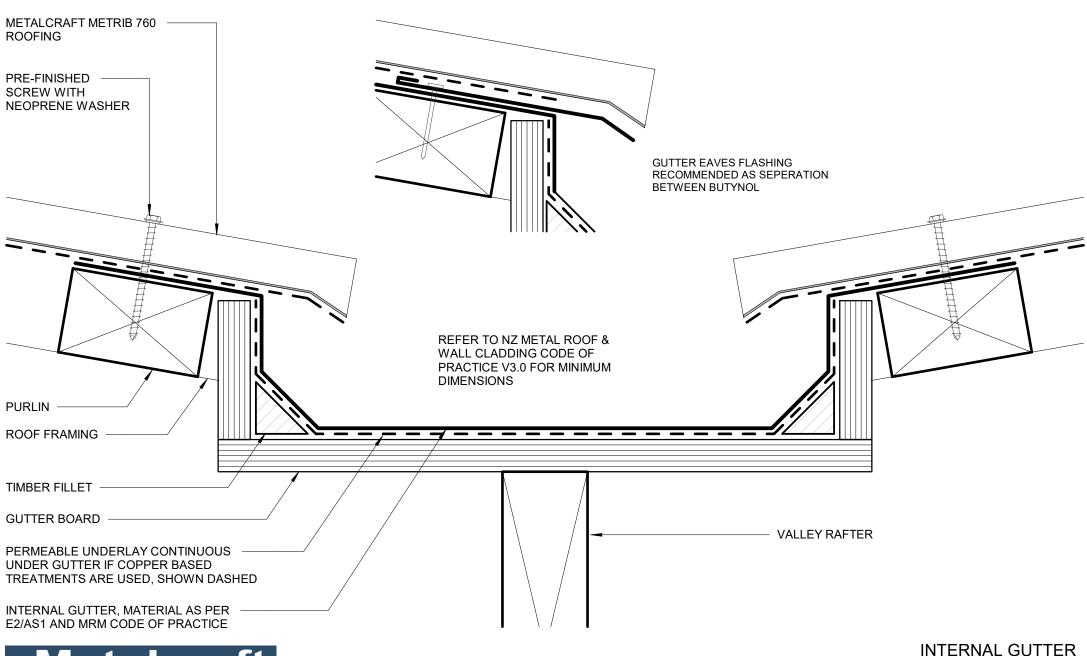
Metrib 760 Rev. 1.0

RESIDENTIAL ROOFING

Date JAN 2023 Reference RRMR760

Scale 1:2

Sheet A 06 / 29



DISCLAIMER:
All details are to be used for indicative purposes only and the designer should consult both the MRM code of practice version 3.0 / 2022, E2 and all other relevant building codes
Details of the supporting mechanisms is indicative only. Compliance of the supporting mechanisms is

the responsibility of the designer. Construction detail can vary for wall cladding. The underlay is detailed as a single line for simplicity and is indicative only. Building paper type and method of installation should comply with underlay manufacturers recommendations and NZBC regulations.

Metrib 760

Rev. 1.0

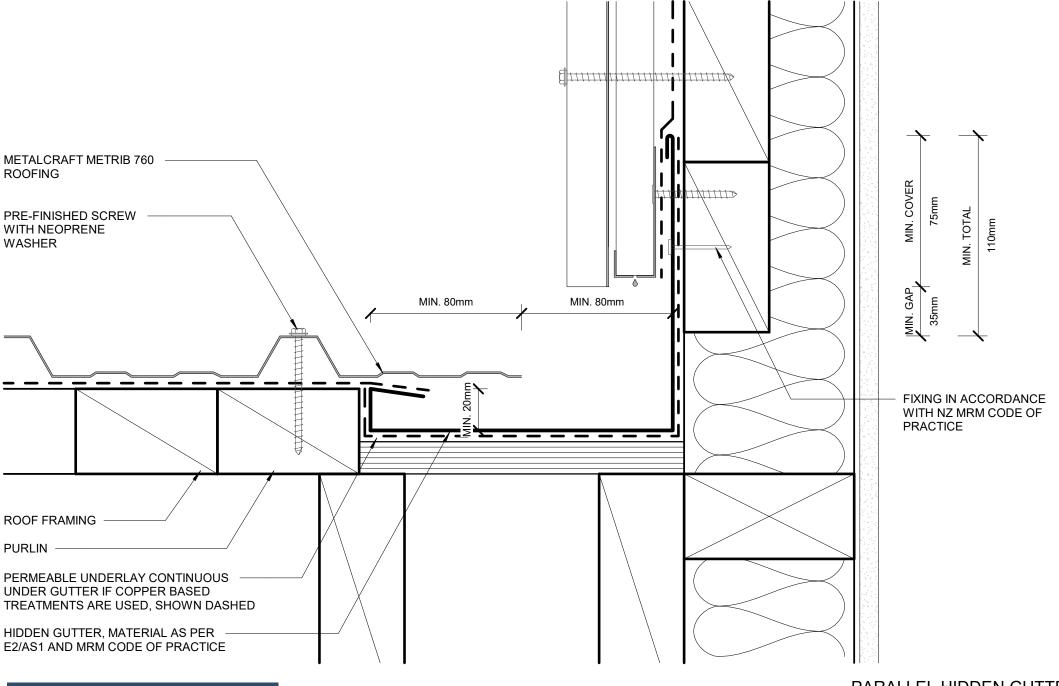
RESIDENTIAL ROOFING

Reference RRMR760

Date JAN 2023

Sheet A 07 / 29

Scale 1:2



DISCLAIMER:

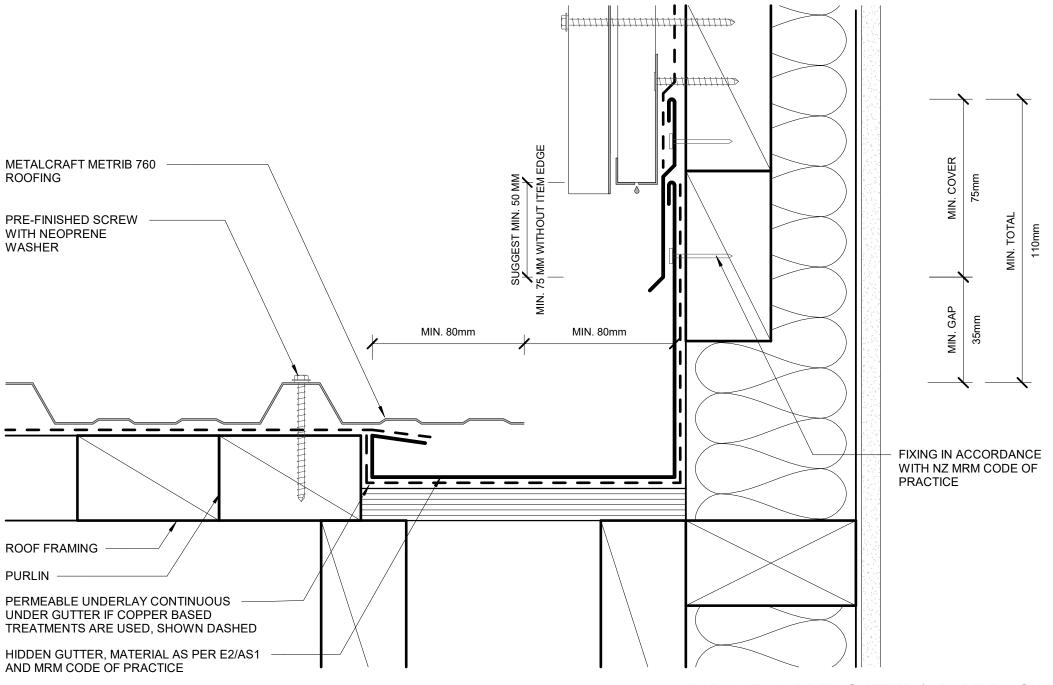
All details are to be used for indicative purposes only and the designer should consult both the MRM code of practice version 3.0 / 2022, E2 and all other relevant building codes

Details of the supporting mechanisms are indicative only. Compliance of the supporting mechanisms is the responsibility of the designer. Construction detail can vary for wall cladding. The underlay is detailed as a single line for simplicity and is indicative only. Building paper type and method of installation should comply with underlay manufacturers recommendations and NZBC regulations.

PARALLEL HIDDEN GUTTER

Metrib 760 Rev. 1.0 RESIDENTIAL ROOFING

Sheet A 08 / 29 Date JAN 2023 Reference RRMR760 Scale 1:2



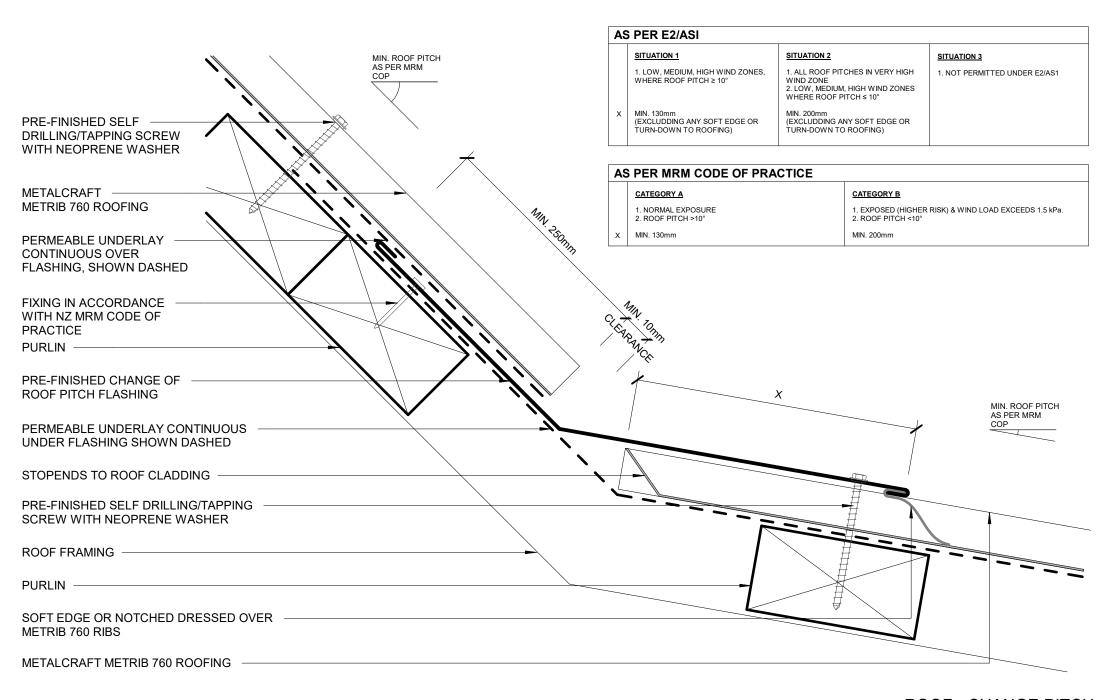
DISCLAIMER:
All details are to be used for indicative purposes only and the designer should consult both the MRM code of practice version 3.0 / 2022, E2 and all other relevant building codes
Details of the supporting mechanisms is indicative only. Compliance of the supporting mechanisms is

the responsibility of the designer. Construction detail can vary for wall cladding. The underlay is detailed as a single line for simplicity and is indicative only. Building paper type and method of installation should comply with underlay manufacturers recommendations and NZBC regulations.

PARALLEL HIDDEN GUTTER (2 PART FLASHING)

Metrib 760 Rev. 1.0 RESIDENTIAL ROOFING

Sheet A 09 / 29 Date JAN 2023 Reference RRMR760 Scale 1:2





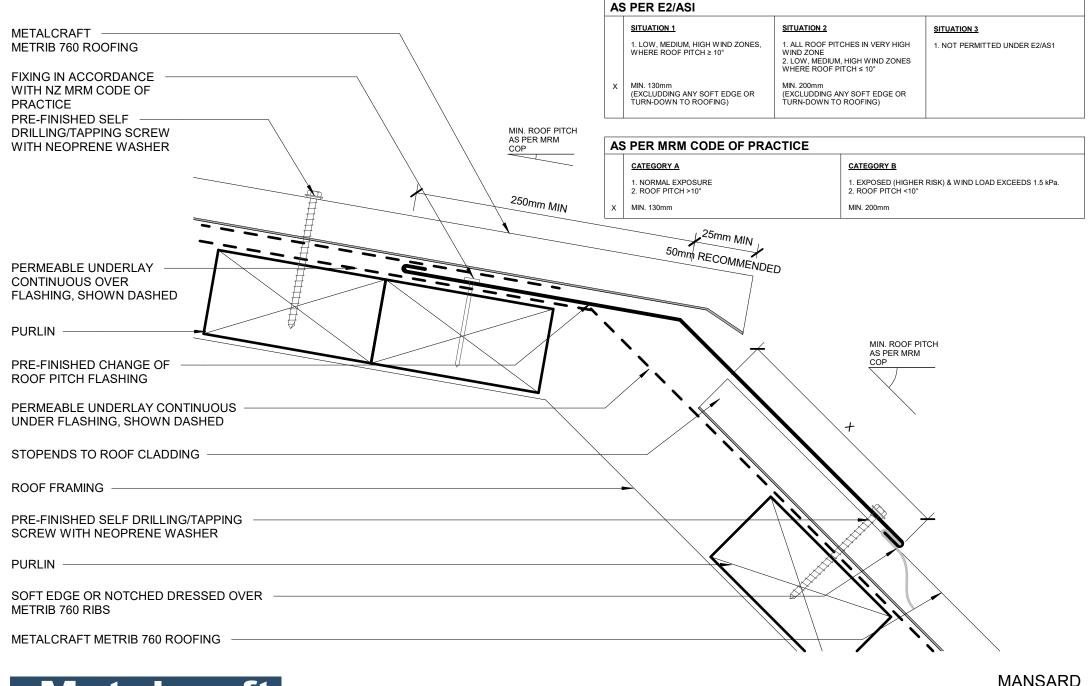
DISCLAIMER:
All details are to be used for indicative purposes only and the designer should consult both the MRM code of practice version 3.0 / 2022, E2 and all other relevant building codes
Details of the supporting mechanisms are indicative only. Compliance of the supporting mechanisms is the responsibility of the designer. Construction detail can vary for wall cladding. The underlay is detailed as a single line for simplicity and is indicative only. Building paper type and method of installation should comply with underlay manufacturers recommendations and NZBC regulations.

ROOF - CHANGE PITCH

Metrib 760 **RESIDENTIAL ROOFING** Rev. 1.0

Date JAN 2023 Scale 1:2 Reference RRMR760

Sheet A 10 / 29





DISCLAIMER:
All details are to be used for indicative purposes only and the designer should consult both the MRM code of practice version 3.0 / 2022, E2 and all other relevant building codes Details of the supporting mechanisms are indicative only. Compliance of the supporting mechanisms is the responsibility of the designer. Construction detail can vary for wall cladding. The underlay is detailed as a single line for simplicity and is indicative only. Building paper type and method of installation should comply with underlay manufacturers recommendations and NZBC regulations.

Metrib 760

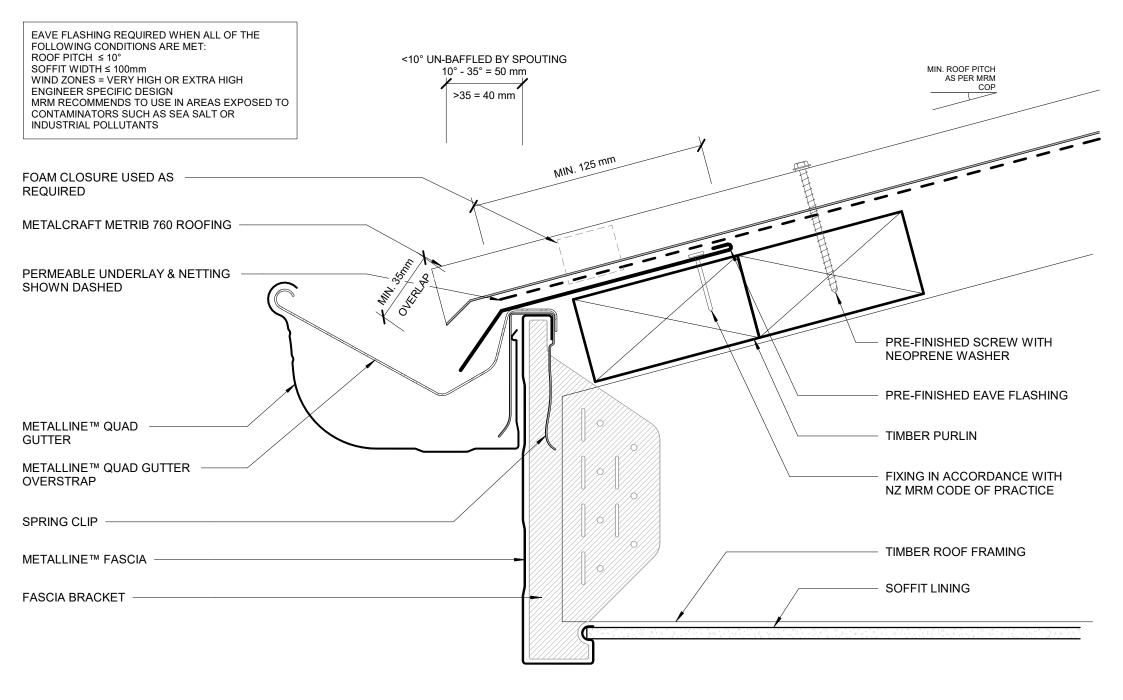
Rev. 1.0

RESIDENTIAL ROOFING

Date JAN 2023 Reference RRMR760

Scale 1:2

Sheet A 11 / 29





DISCLAIMER:
All details are to be used for indicative purposes only and the designer should consult both the MRM code of practice version 3.0 / 2022, E2 and all other relevant building codes
Details of the supporting mechanisms are indicative only. Compliance of the supporting mechanisms is the responsibility of the designer. Construction detail can vary for wall cladding. The underlay is detailed as a single line for simplicity and is indicative only. Building paper type and method of installation should comply with underlay manufacturers recommendations and NZBC regulations.

EAVE WITH METALLINE FASCIA

Metrib 760 Rev. 1.0 RESIDENTIAL ROOFING

Date JAN 2023 Reference RRMR760

Scale 1:2

Sheet A 12 / 29

EAVE FLASHING REQUIRED WHEN ALL OF THE FOLLOWING CONDITIONS ARE MET: ROOF PITCH ≤ 10° SOFFIT WIDTH ≤ 100mm MIN. ROOF PITCH WIND ZONES = VERY HIGH OR EXTRA HIGH AS PER MRM <10° UN-BAFFLED BY SPOUTING **ENGINEER SPECIFIC DESIGN** $10^{\circ} - 35^{\circ} = 50 \text{mm}$ MRM RECOMMENDS TO USE IN AREAS EXPOSED TO CONTAMINATORS SUCH AS SEA SALT OR $>35^{\circ} = 40 \text{ mm}$ INDUSTRIAL POLLUTANTS MIN. 125 mm FOAM CLOSURE USED AS REQUIRED METALCRAFT METRIB 760 ROOFING PRE-FINISHED SEALED POP O NEW YORK RIVET OR PRE-FINISHED 8g WAFER-TEK SCREW PRE-FINISHED SCREW WITH **NEOPRENE WASHER** PERMEABLE UNDERLAY SHOWN DASHED SNOW STRAP AS REQUIRED PRE-FINISHED EAVE FLASHING METALLINE™ QUAD **GUTTER** TIMBER PURLIN METALLINE™ QUAD GUTTER FIXING IN ACCORDANCE WITH INTERNAL BRACKET NZ MRM CODE OF PRACTICE PRE-FINISHED 8g WAFER-TEK TIMBER ROOF FRAMING **SCREW** SOFFIT LINING TIMBER FASCIA



DISCLAIMER:
All details are to be used for indicative purposes only and the designer should consult both the MRM code of practice version 3.0 / 2022, E2 and all other relevant building codes

Details of the supporting mechanisms are indicative only. Compliance of the supporting mechanisms is

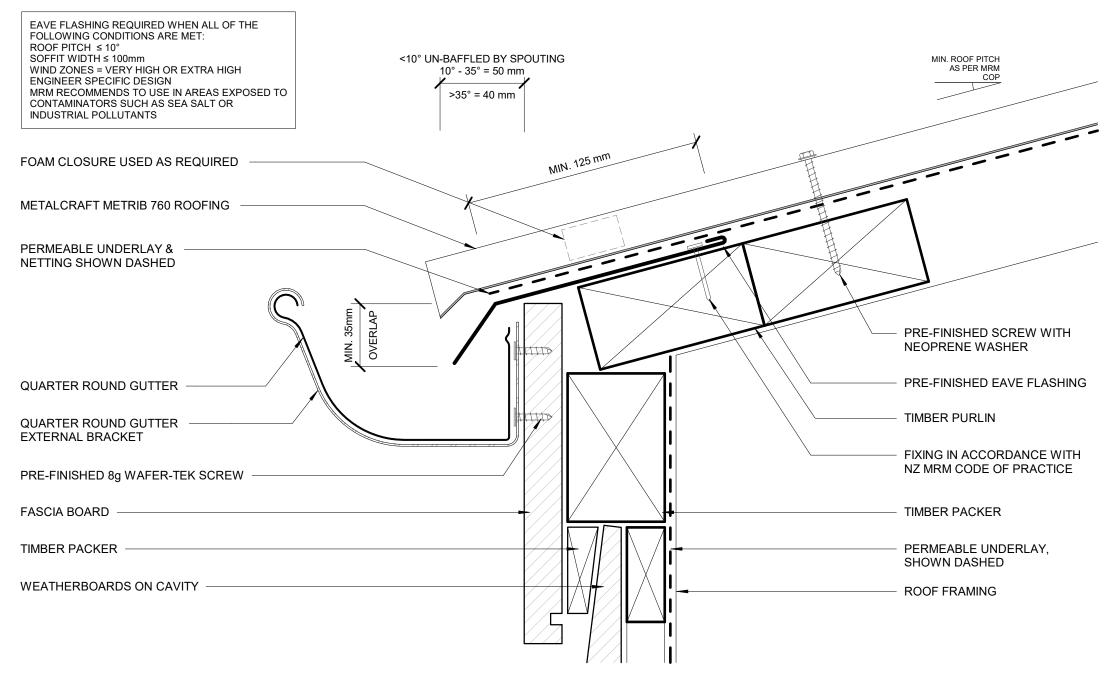
the responsibility of the designer. Construction detail can vary for wall cladding. The underlay is detailed as a single line for simplicity and is indicative only. Building paper type and method of installation should comply with underlay manufacturers recommendations and NZBC regulations.

EAVE WITH SNOW STRAP

Metrib 760 **RESIDENTIAL ROOFING** Rev. 1.0

Date JAN 2023 Scale 1:2 Reference RRMR760

Sheet A 13 / 29



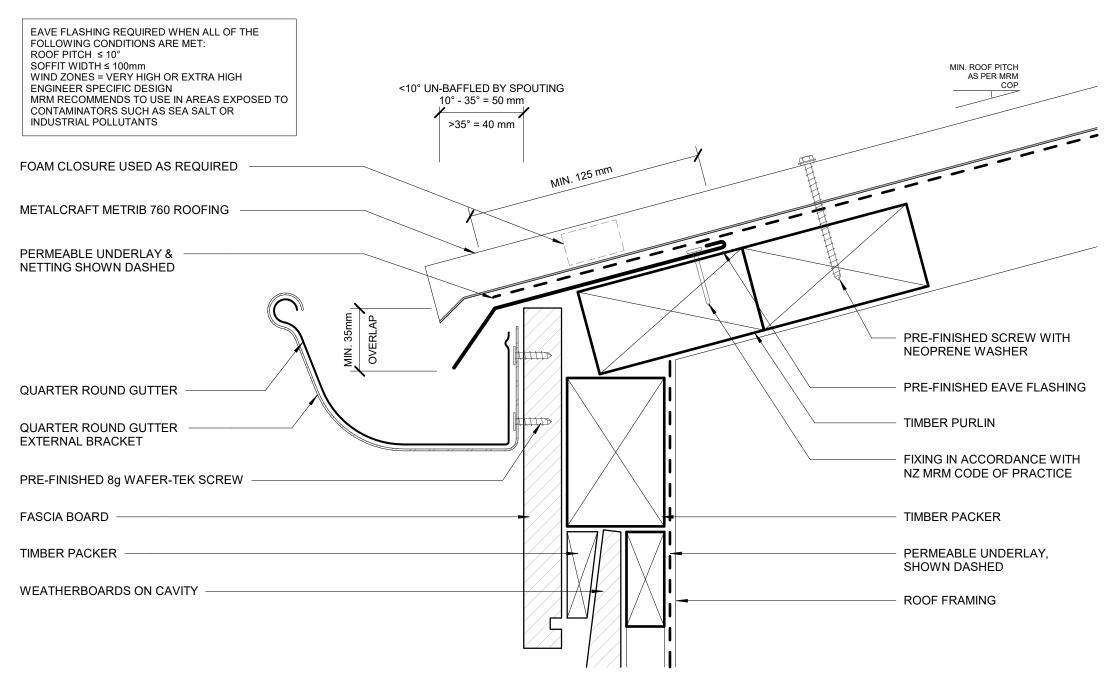


DISCLAIMER:
All details are to be used for indicative purposes only and the designer should consult both the MRM code of practice version 3.0 / 2022, E2 and all other relevant building codes
Details of the supporting mechanisms are indicative only. Compliance of the supporting mechanisms is the responsibility of the designer. Construction detail can vary for wall cladding. The underlay is detailed as a single line for simplicity and is indicative only. Building paper type and method of installation should comply with underlay manufacturers recommendations and NZBC regulations.

FLUSH EAVE WITH INTERNAL GUTTER BRACKET

Metrib 760 Rev. 1.0 RESIDENTIAL ROOFING

Sheet A 14 / 29 Date JAN 2023 Scale 1:2 Reference RRMR760



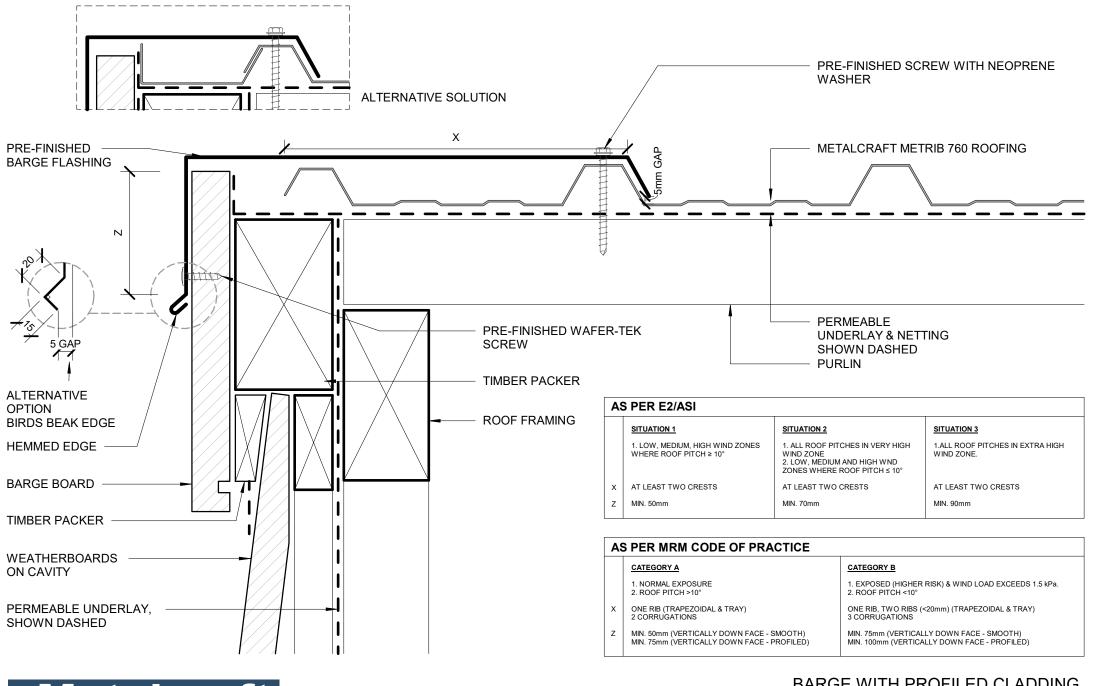


DISCLAIMER:
All details are to be used for indicative purposes only and the designer should consult both the MRM code of practice version 3.0 / 2022, E2 and all other relevant building codes
Details of the supporting mechanisms are indicative only. Compliance of the supporting mechanisms is the responsibility of the designer. Construction detail can vary for wall cladding. The underlay is detailed as a single line for simplicity and is indicative only. Building paper type and method of installation should comply with underlay manufacturers recommendations and NZBC regulations.

FLUSH EAVE WITH EXTERNAL GUTTER BRACKET

Metrib 760 Rev. 1.0 RESIDENTIAL ROOFING

Sheet A 15 / 29 Date JAN 2023 Scale 1:2 Reference RRMR760



DISCLAIMER:
All details are to be used for indicative purposes only and the designer should consult both the MRM code of practice version 3.0 / 2022, E2 and all other relevant building codes

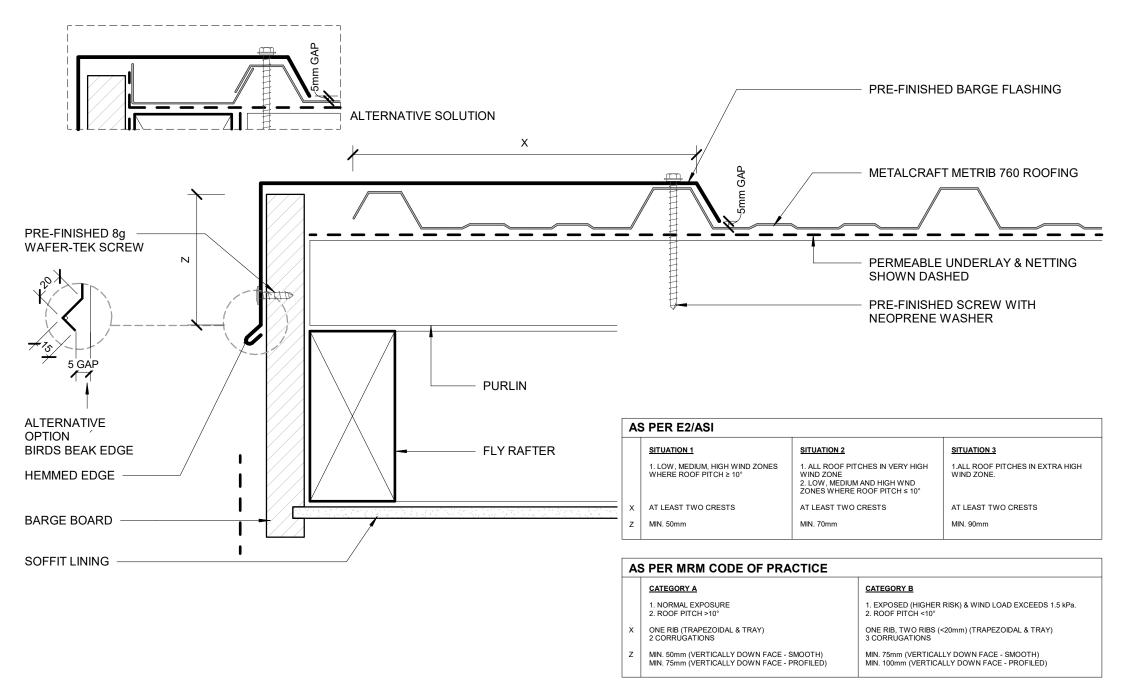
Details of the supporting mechanisms are indicative only. Compliance of the supporting mechanisms is

the responsibility of the designer. Construction detail can vary for wall cladding. The underlay is detailed as a single line for simplicity and is indicative only. Building paper type and method of installation should comply with underlay manufacturers recommendations and NZBC regulations.

BARGE WITH PROFILED CLADDING

Metrib 760 **RESIDENTIAL ROOFING** Rev. 1.0

Sheet A 16 / 29 Date JAN 2023 Scale 1:2 Reference RRMR760



DISCLAIMER:
All details are to be used for indicative purposes only and the designer should consult both the MRM code of practice version 3.0 / 2022, E2 and all other relevant building codes
Details of the supporting mechanisms is indicative only. Compliance of the supporting mechanisms is

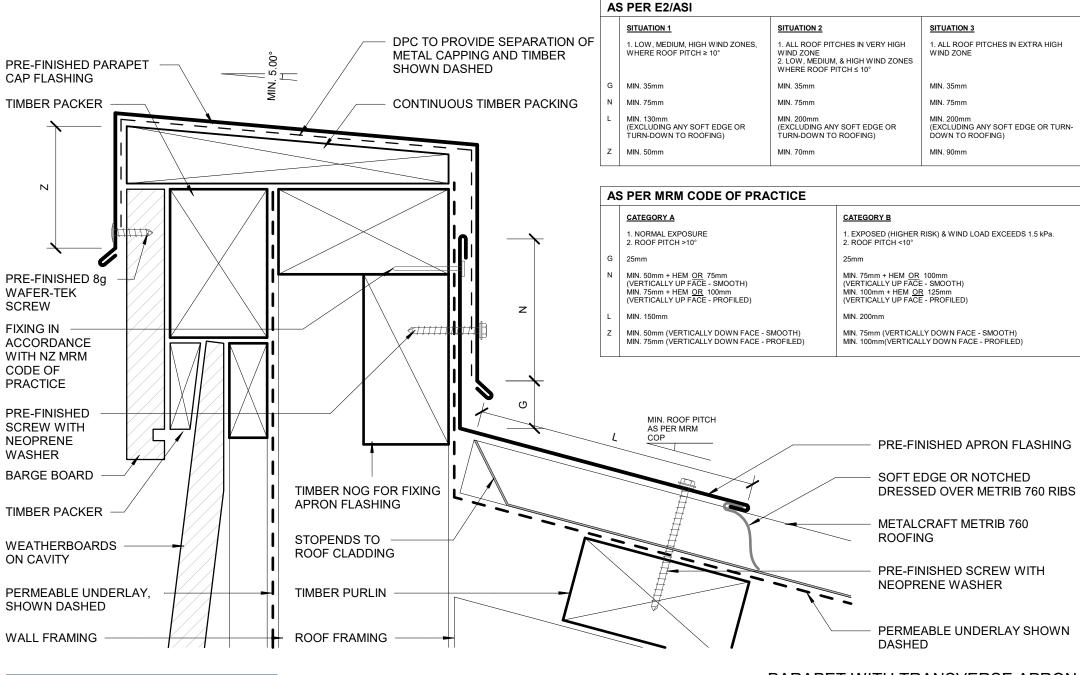
the responsibility of the designer. Construction detail can vary for wall cladding. The underlay is detailed as a single line for simplicity and is indicative only. Building paper type and method of installation should comply with underlay manufacturers recommendations and NZBC regulations.

BARGE OVERHANG

Metrib 760 Rev. 1.0 **RESIDENTIAL ROOFING**

Date JAN 2023 Reference RRMR760

Sheet A 17 / 29 Scale 1:2



DISCLAIMER:
All details are to be used for indicative purposes only and the designer should consult both the MRM code of practice version 3.0 / 2022, E2 and all other relevant building codes

Details of the supporting mechanisms are indicative only. Compliance of the supporting mechanisms is

the responsibility of the designer. Construction detail can vary for wall cladding. The underlay is detailed as a single line for simplicity and is indicative only. Building paper type and method of installation should comply with underlay manufacturers recommendations and NZBC regulations.

PARAPET WITH TRANSVERSE APRON

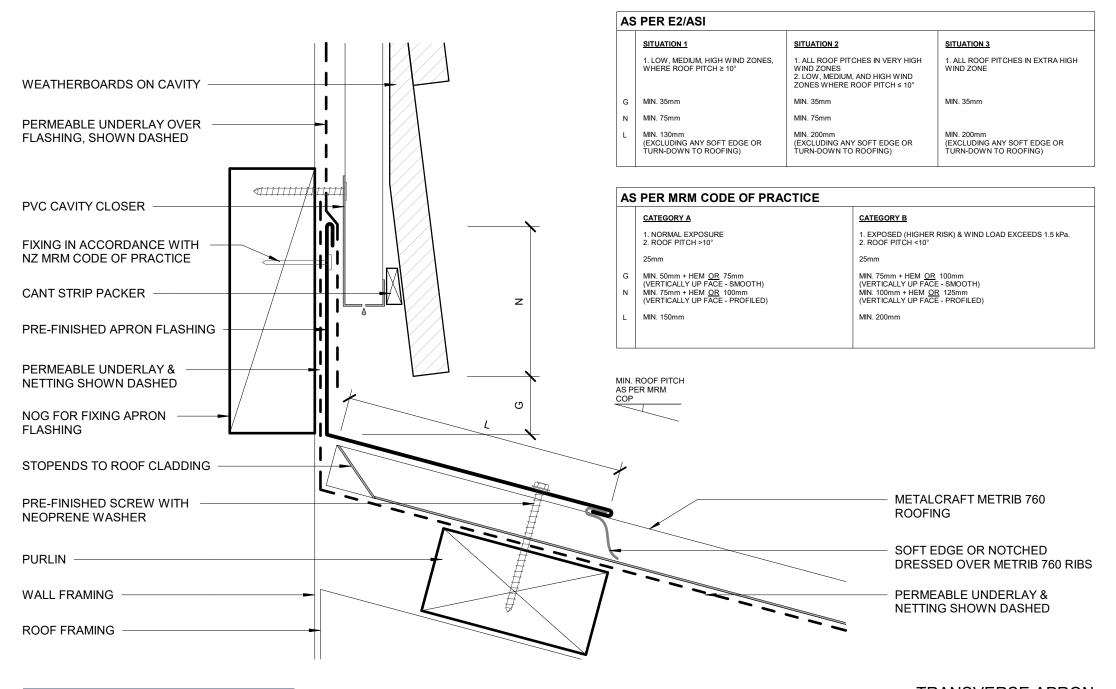
Metrib 760 Rev. 1.0 **RESIDENTIAL ROOFING**

Reference RRMR760

Date JAN 2023

Scale 1:2

Sheet A 18 / 29





All details are to be used for indicative purposes only and the designer should consult both the MRM code of practice version 3.0 / 2022, E2 and all other relevant building codes

Details of the supporting mechanisms are indicative only. Compliance of the supporting mechanisms is the responsibility of the designer. Construction detail can vary for wall cladding. The underlay is detailed as a single line for simplicity and is indicative only. Building paper type and method of installation should comply with underlay manufacturers recommendations and NZBC regulations.

TRANSVERSE APRON

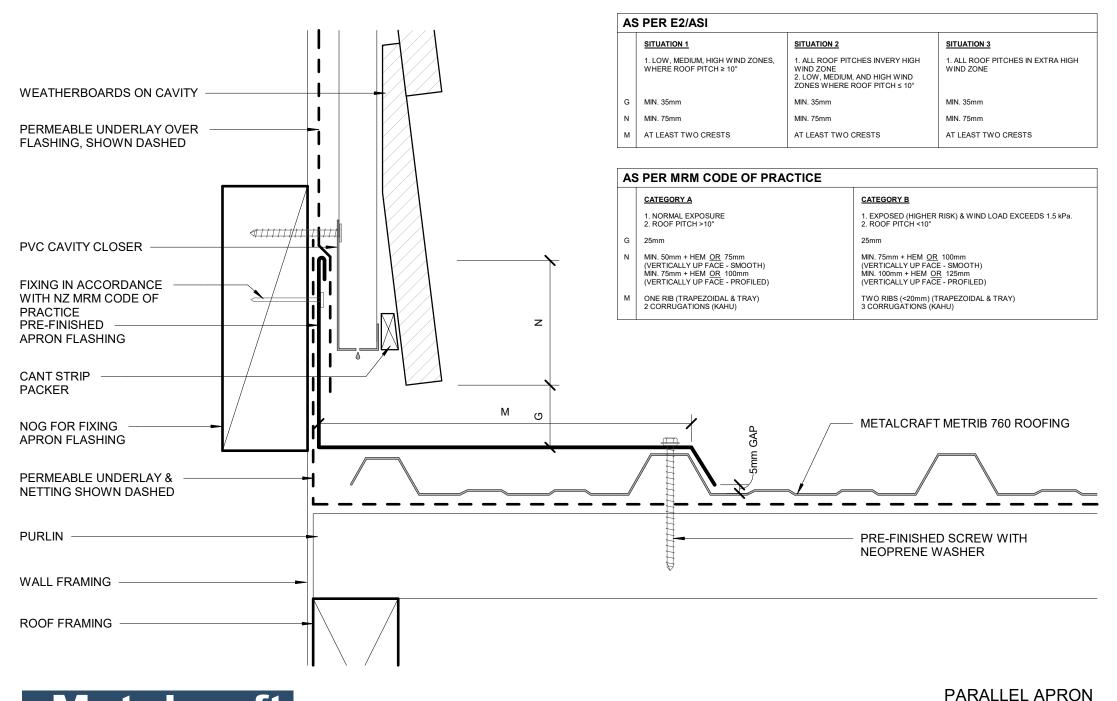
Date JAN 2023 Reference RRMR760

Rev. 1.0

Metrib 760

Sheet A 19 / 29 Scale 1:2

RESIDENTIAL ROOFING





DISCLAIMER:
All details are to be used for indicative purposes only and the designer should consult both the MRM code of practice version 3.0 / 2022, E2 and all other relevant building codes
Details of the supporting mechanisms are indicative only. Compliance of the supporting mechanisms is

the responsibility of the designer. Construction detail can vary for wall cladding. The underlay is detailed as a single line for simplicity and is indicative only. Building paper type and method of installation should comply with underlay manufacturers recommendations and NZBC regulations.

Metrib 760

Rev. 1.0

RESIDENTIAL ROOFING

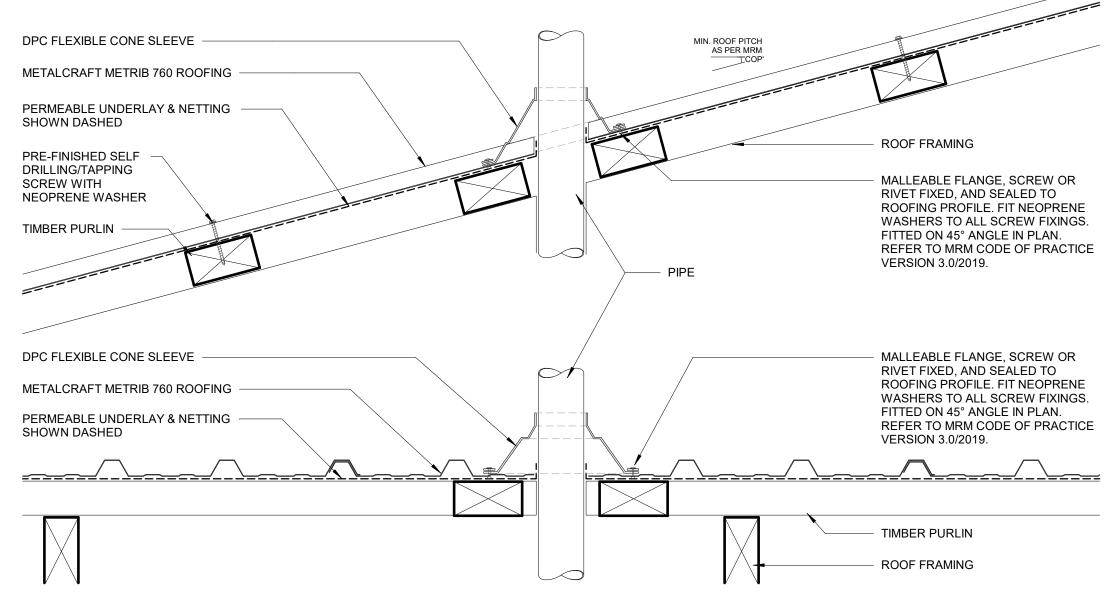
Date JAN 2023 Reference RRMR760

Scale 1:2

Sheet A 20 / 29

* MIN. 10° FOR PIPE PENETRATION. DIRECT FIX BOOT FLASHING IS APPLICABLE FOR WHEN LESS THAN 50% BLOCKAGE OCCURS. WHEN EXCEEDING 50% BLOCKAGE, REFER TO BACK TRAY BOOT FLASHING

REFER MRM CODE OF PRACTICE



Metalcraft www.metalcraftgroup.co.nz

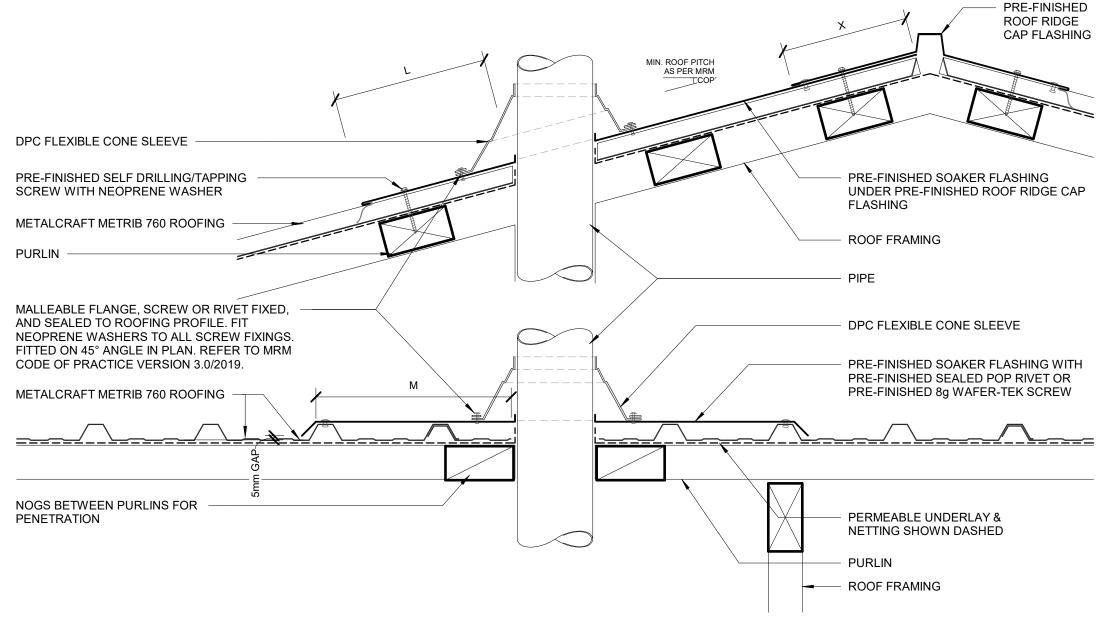
DISCLAIMER:
All details are to be used for indicative purposes only and the designer should consult both the MRM code of practice version 3.0 / 2022, E2 and all other relevant building codes

Details of the supporting mechanisms are indicative only. Compliance of the supporting mechanisms is the responsibility of the designer. Construction detail can vary for wall cladding. The underlay is detailed as a single line for simplicity and is indicative only. Building paper type and method of installation should comply with underlay manufacturers recommendations and NZBC regulations.

PIPE PENETRATION DIRECT FIXED BOUT FLASHING

Metrib 760 RESIDENTIAL ROOFING Rev. 1.0

Sheet A 21 / 29 Date JAN 2023 Scale 1:5 Reference RRMR760





DISCLAIMER:
All details are to be used for indicative purposes only and the designer should consult both the MRM code of practice version 3.0 / 2022, E2 and all other relevant building codes
Details of the supporting mechanisms are indicative only. Compliance of the supporting mechanisms is the responsibility of the designer. Construction detail can vary for wall cladding. The underlay is detailed as a single line for simplicity and is indicative only. Building paper type and method of installation should comply with underlay manufacturers recommendations and NZBC regulations.

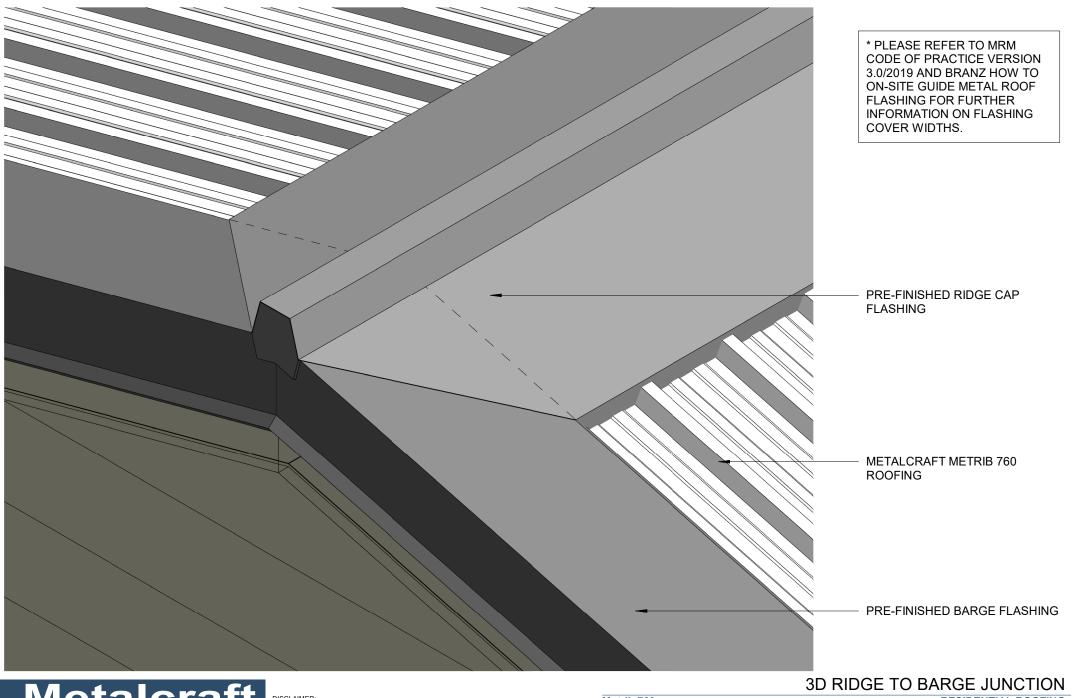
PIPE PENETRATION BACK TRAY BOOT FLASHING

Metrib 760 Rev. 1.0 RESIDENTIAL ROOFING

Date JAN 2023 Reference RRMR760

Scale 1:5

Sheet A 22 / 29

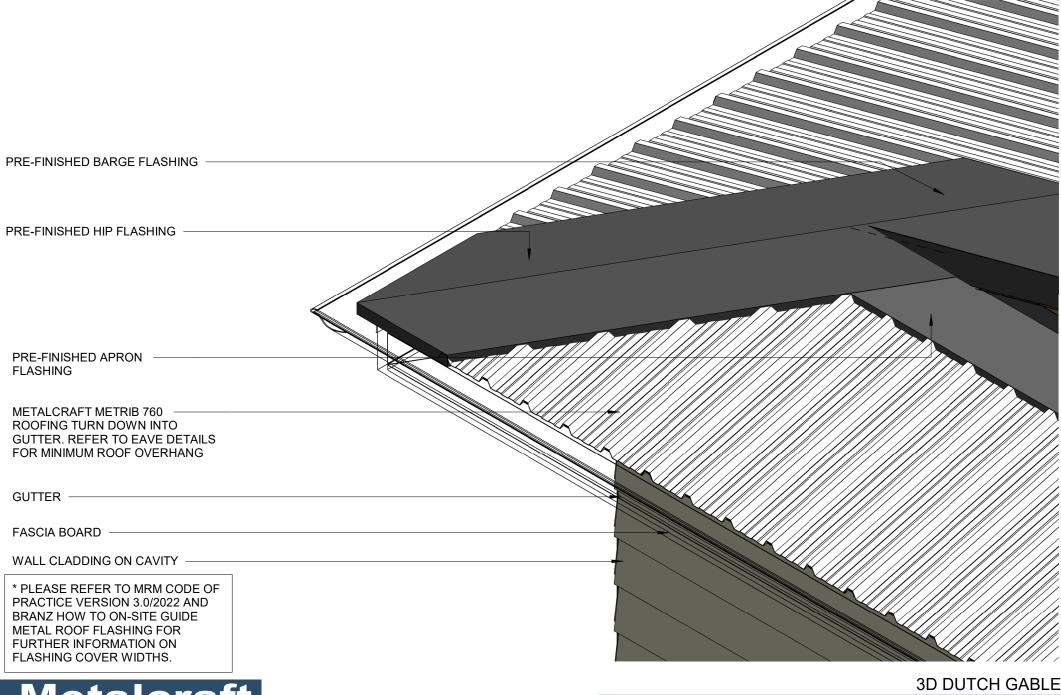


DISCLAIMER:
All details are to be used for indicative purposes only and the designer should consult both the MRM code of practice version 3.0 / 2022, E2 and all other relevant building codes Details of the supporting mechanisms are indicative only. Compliance of the supporting mechanisms is the responsibility of the designer. Construction detail can vary for wall cladding. The underlay is detailed as a single line for simplicity and is indicative only. Building paper type and method of installation should comply with underlay manufacturers recommendations and NZBC regulations.

Metrib 760 Rev. 1.0 RESIDENTIAL ROOFING

Date JAN 2023 Reference RRMR760

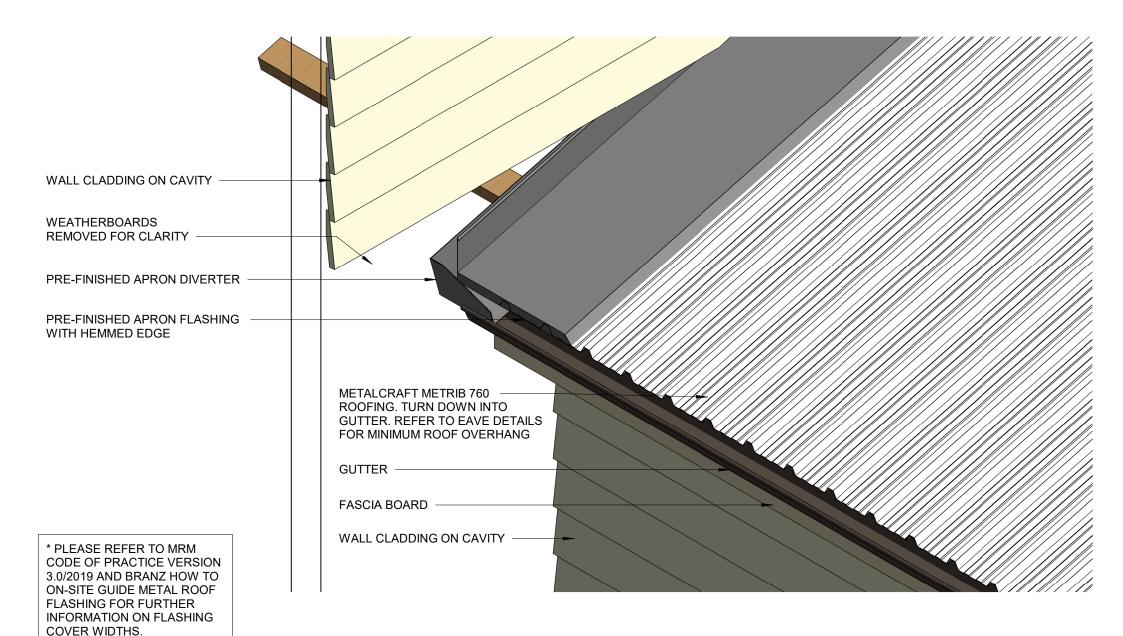
Sheet A 23 / 29



DISCLAIMER:
All details are to be used for indicative purposes only and the designer should consult both the MRM code of practice version 3.0 / 2022, E2 and all other relevant building codes
Details of the supporting mechanisms are indicative only. Compliance of the supporting mechanisms is the responsibility of the designer. Construction detail can vary for wall cladding. The underlay is detailed as a single line for simplicity and is indicative only. Building paper type and method of installation should comply with underlay manufacturers recommendations and NZBC regulations.

Metrib 760 Rev. 1.0 RESIDENTIAL ROOFING

Sheet A 24 / 29 Date JAN 2023 Reference RRMR760



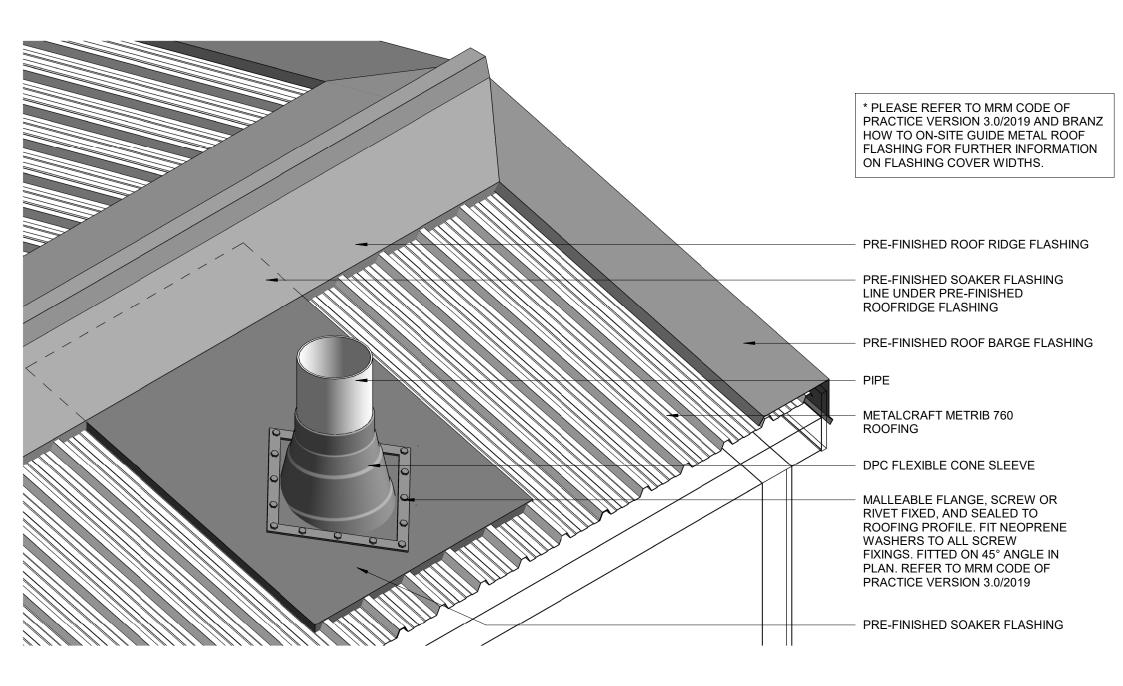
DISCLAIMER:

All details are to be used for indicative purposes only and the designer should consult both the MRM code of practice version 3.0 / 2022, E2 and all other relevant building codes

Details of the supporting mechanisms are indicative only. Compliance of the supporting mechanisms is the responsibility of the designer. Construction detail can vary for wall cladding. The underlay is detailed as a single line for simplicity and is indicative only. Building paper type and method of installation should comply with underlay manufacturers recommendations and NZBC regulations.

3D APRON Metrib 760 Rev. 1.0 RESIDENTIAL ROOFING

Sheet A 25 / 29 Date JAN 2023 Reference RRMR760





DISCLAIMER:

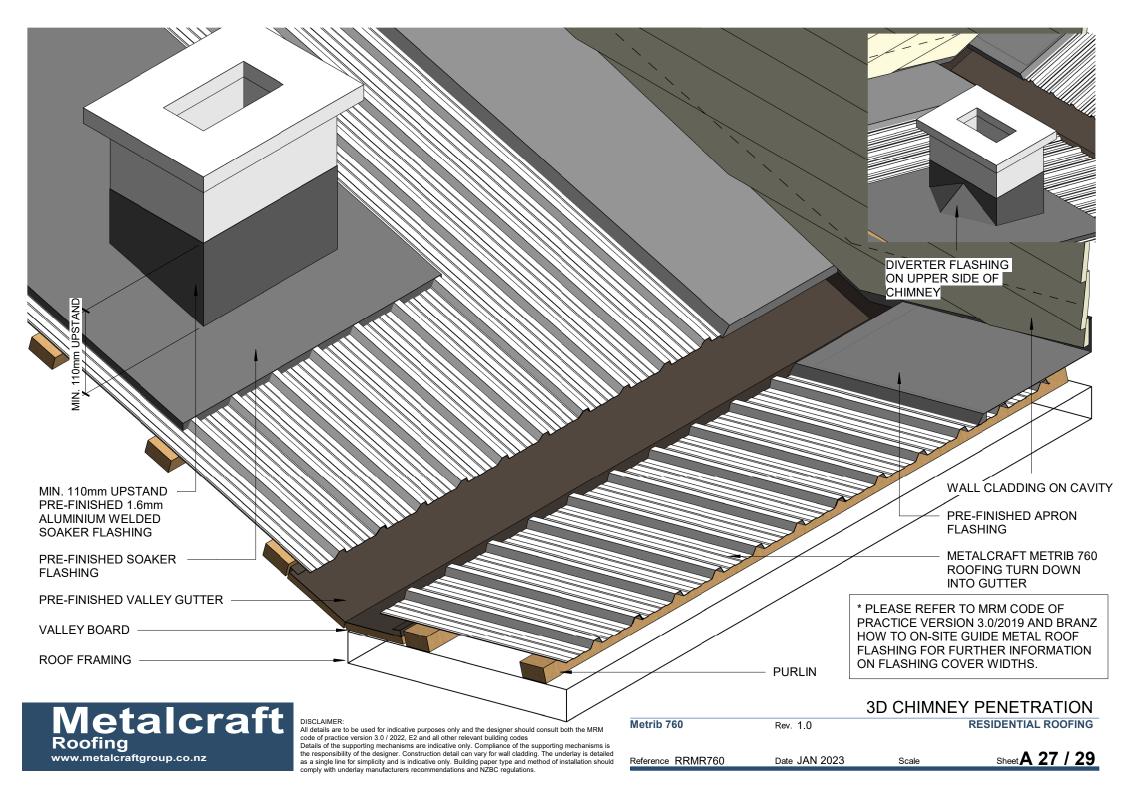
All details are to be used for indicative purposes only and the designer should consult both the MRM code of practice version 3.0 / 2022, E2 and all other relevant building codes

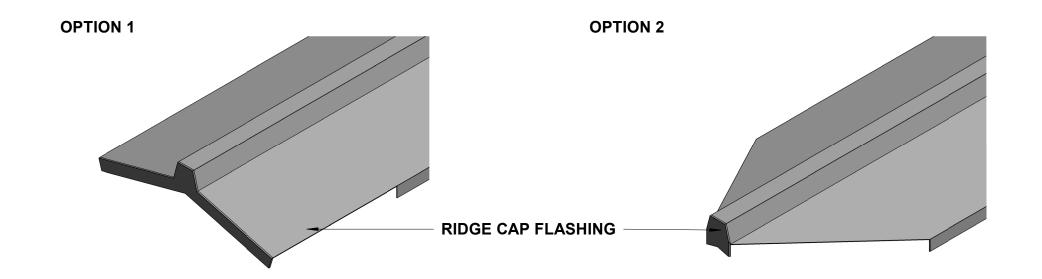
Details of the supporting mechanisms are indicative only. Compliance of the supporting mechanisms is the responsibility of the designer. Construction detail can vary for wall cladding. The underlay is detailed as a single line for simplicity and is indicative only. Building paper type and method of installation should comply with underlay manufacturers recommendations and NZBC regulations.

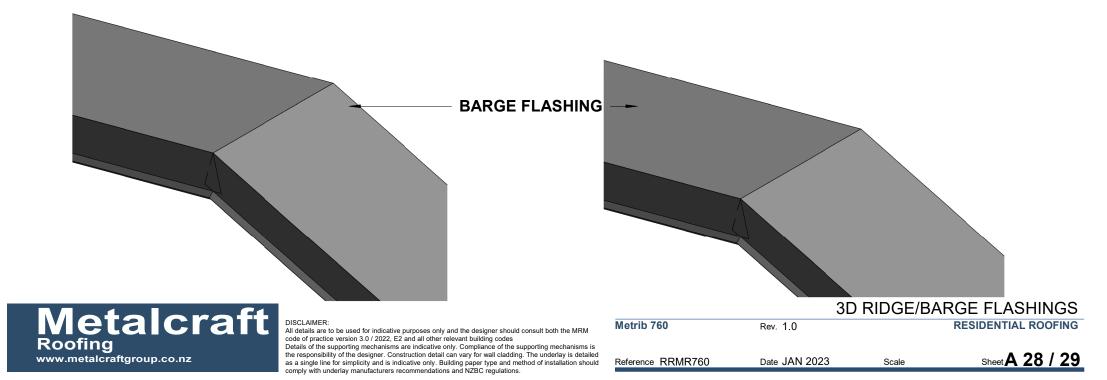
BACK TRAY PENETRATION

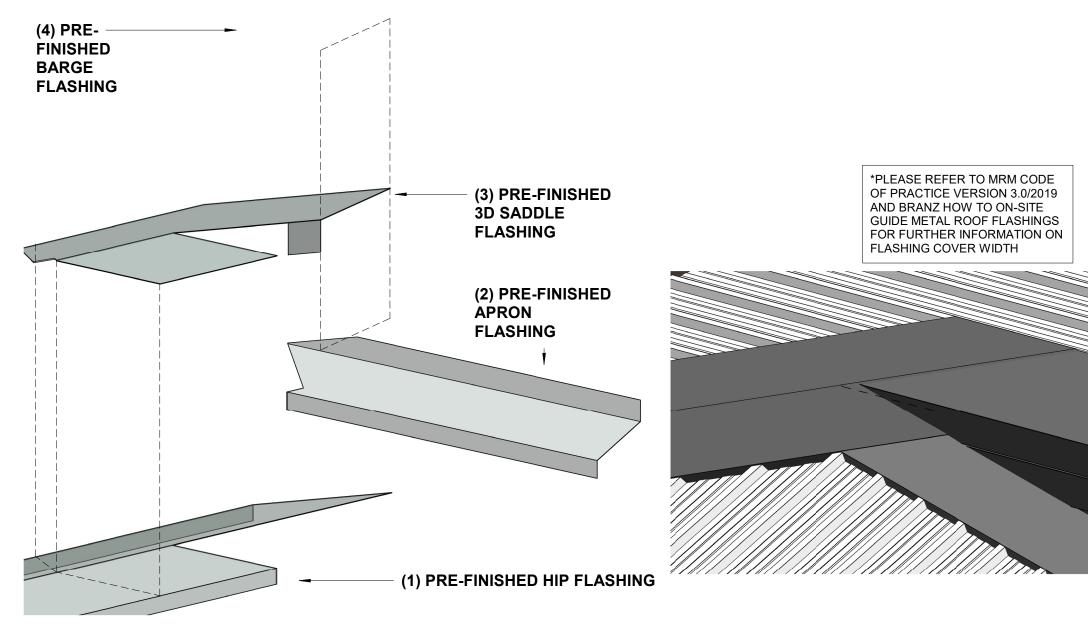
Metrib 760 Rev. 1.0 RESIDENTIAL ROOFING

Sheet A 26 / 29 Date JAN 2023 Reference RRMR760









DISCLAIMER:
All details are to be used for indicative purposes only and the designer should consult both the MRM code of practice version 3.0 / 2022, E2 and all other relevant building codes

Details of the supporting mechanisms are indicative only. Compliance of the supporting mechanisms is

the responsibility of the designer. Construction detail can vary for wall cladding. The underlay is detailed as a single line for simplicity and is indicative only. Building paper type and method of installation should comply with underlay manufacturers recommendations and NZBC regulations.

3D DUTCH GABLE FLASHINGS

Metrib 760 Rev. 1.0 RESIDENTIAL ROOFING

Sheet A 29 / 29 Date JAN 2023 Reference RRMR760