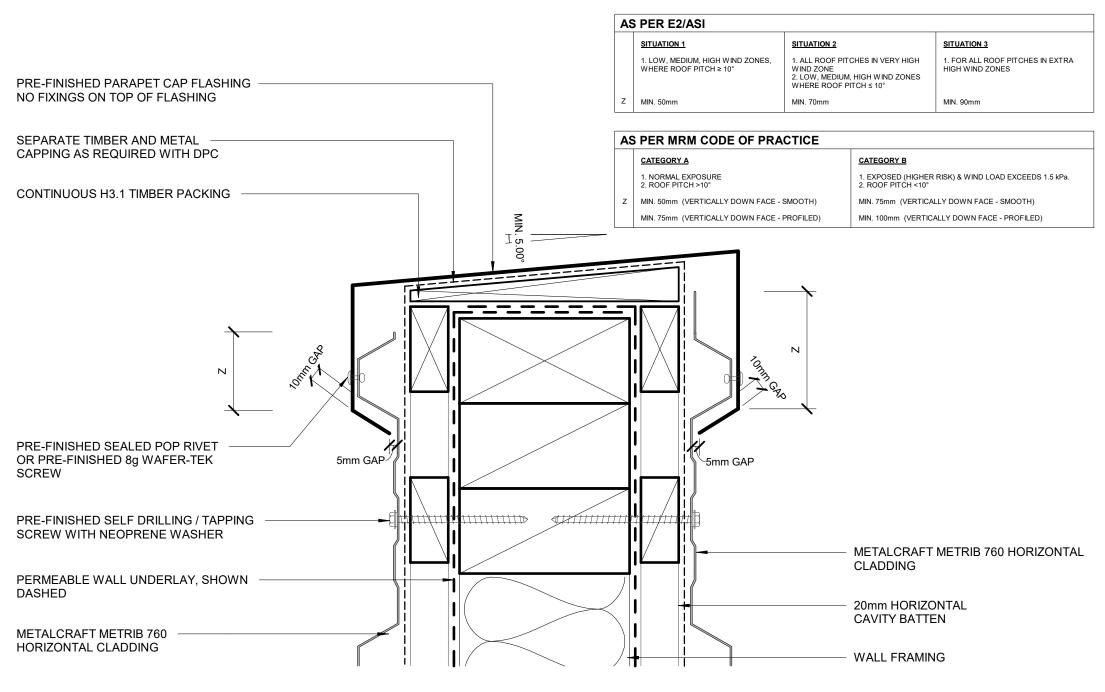
Metrib 760

RESIDENTIAL HORIZONTAL CLADDING

| DETAIL LIST | | Revision | <u>Date</u> |
|-------------|--------------------------------|----------|-------------|
| C 00 / 20 | COVER SHEET | | |
| C 01 / 20 | PARAPET AND BALUSTRADE CAPPING | 1.0 | JAN 2023 |
| C 02 / 20 | SCUPPER W/ RAINWATER HEAD | 1.0 | JAN 2023 |
| C 03 / 20 | SOFFIT | 1.0 | JAN 2023 |
| C 04 / 20 | WINDOW HEAD | 1.0 | JAN 2023 |
| C 05 / 20 | WINDOW SILL | 1.0 | JAN 2023 |
| C 06 / 20 | WINDOW JAMB | 1.0 | JAN 2023 |
| C 07 / 20 | METERBOX HEAD | 1.0 | JAN 2023 |
| C 08 / 20 | METERBOX SILL | 1.0 | JAN 2023 |
| C 09 / 20 | METERBOX JAMB | 1.0 | JAN 2023 |
| C 10 / 20 | INTERNAL CORNER 01 | 1.0 | JAN 2023 |
| C 11 / 20 | INTERNAL CORNER 02 | 1.0 | JAN 2023 |
| C 12 / 20 | EXTERNAL CORNER 01 | 1.0 | JAN 2023 |
| C 13 / 20 | EXTERNAL CORNER 02 | 1.0 | JAN 2023 |
| C 14 / 20 | SOAKER FLASHING | 1.0 | JAN 2023 |
| C 15 / 20 | CHANGE IN CLADDING | 1.0 | JAN 2023 |
| C 16 / 20 | CLADDING ABUTMENT | 1.0 | JAN 2023 |
| C 17 / 20 | BOTTOM OF CLADDING (FLUSH) | 1.0 | JAN 2023 |
| C 18 / 20 | BOTTOM OF CLADDING (RECESSED) | 1.0 | JAN 2023 |
| C 19 / 20 | 3D WINDOW FLASHINGS | 1.0 | JAN 2023 |
| C 20 / 20 | 3D RAINWATER HEAD | 1.0 | JAN 2023 |







DISCLAIMER:
All details are to be used for indicative purposes only and the designer should consult both the MRM code of practice version 3.0 / 2022, E2 and all other relevant building codes
Details of the supporting mechanisms are indicative only. Compliance of the supporting mechanisms is the responsibility of the designer. Construction detail can vary for wall cladding. The underlay is detailed as a single line for simplicity and is indicative only. Building paper type and method of installation should comply with underlay manufacturers recommendations and NZBC regulations.

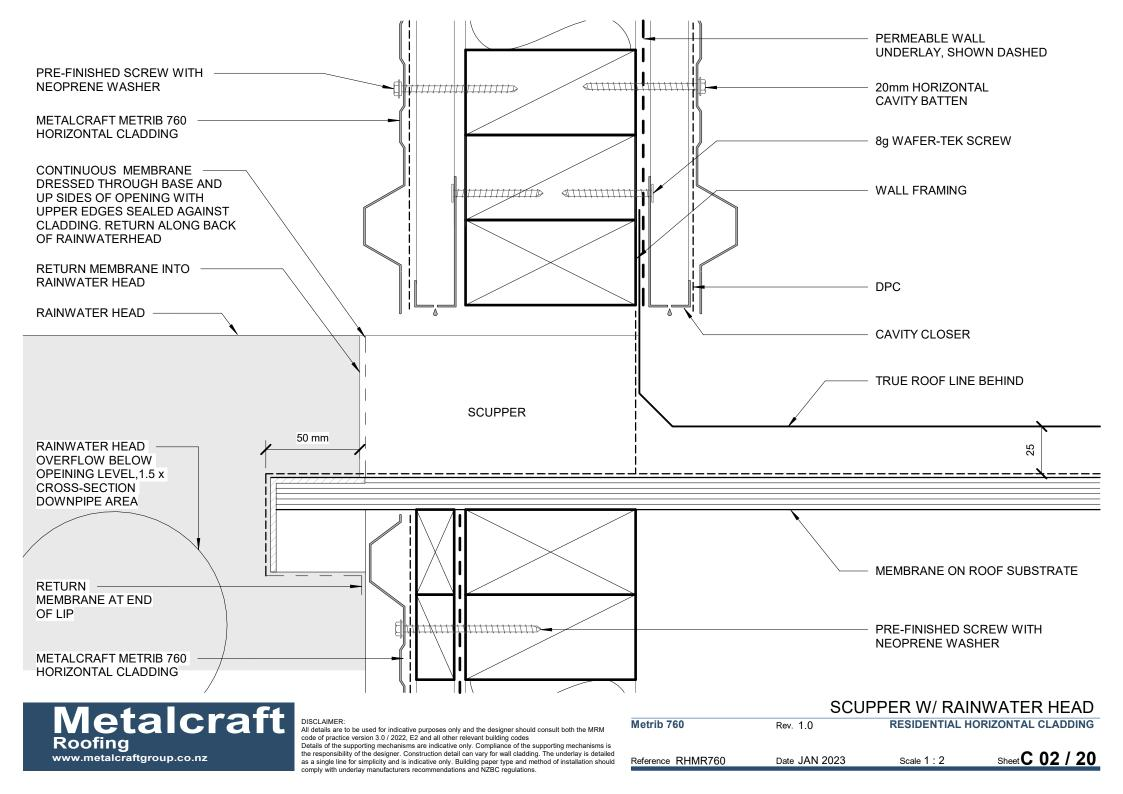
PARAPET AND BALUSTRADE CAPPING

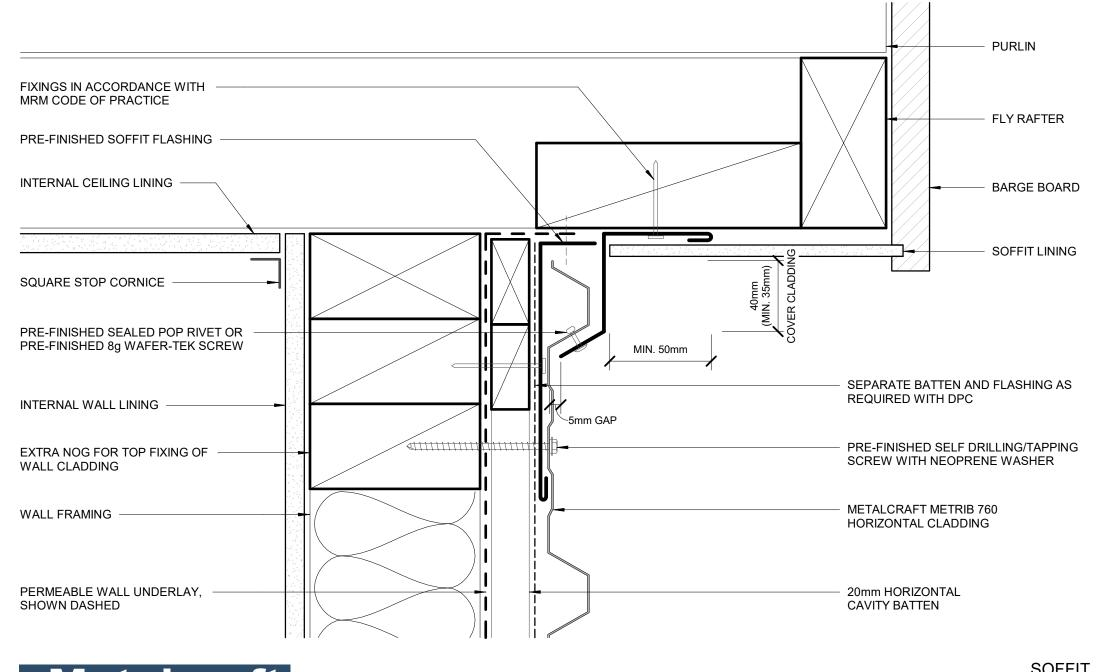
Metrib 760 Rev. 1.0 RESIDENTIAL HORIZONTAL CLADDING

Date JAN 2023 Reference RHMR760

Scale 1:2

Sheet C 01 / 20



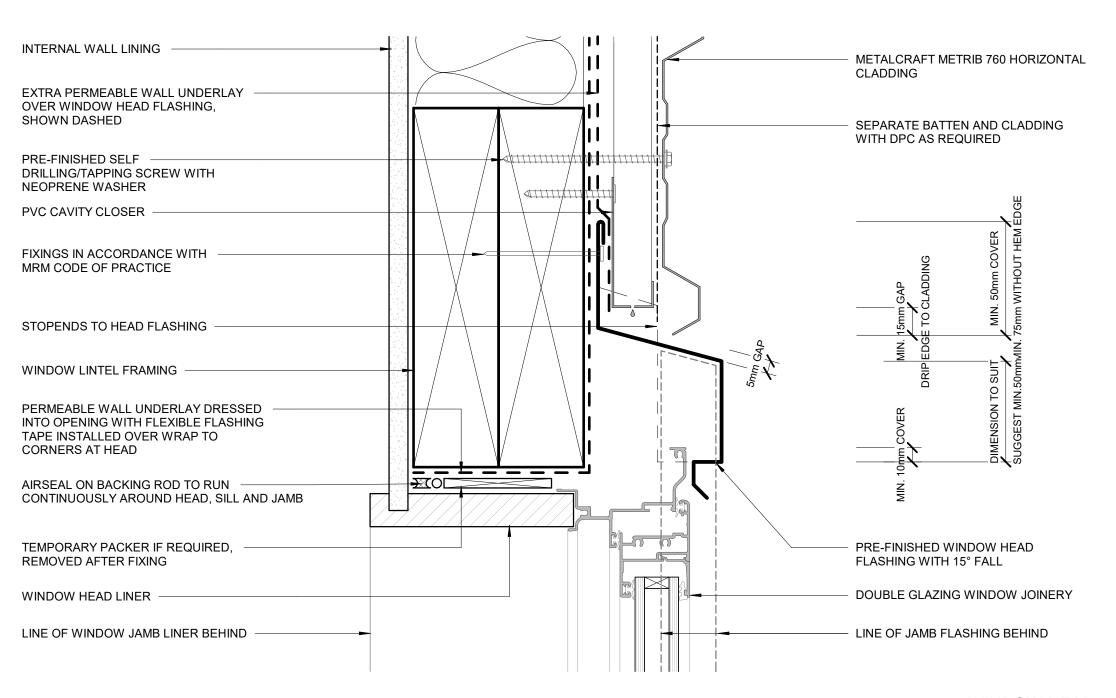




DISCLAIMER:
All details are to be used for indicative purposes only and the designer should consult both the MRM code of practice version 3.0 / 2022, E2 and all other relevant building codes
Details of the supporting mechanisms are indicative only. Compliance of the supporting mechanisms is the responsibility of the designer. Construction detail can vary for wall cladding. The underlay is detailed as a single line for simplicity and is indicative only. Building paper type and method of installation should comply with underlay manufacturers recommendations and NZBC regulations.

| | | 001111 |
|------------|----------|---------------------------------|
| Metrib 760 | Rev. 1.0 | RESIDENTIAL HORIZONTAL CLADDING |

Sheet C 03 / 20 Date JAN 2023 Scale 1:2 Reference RHMR760



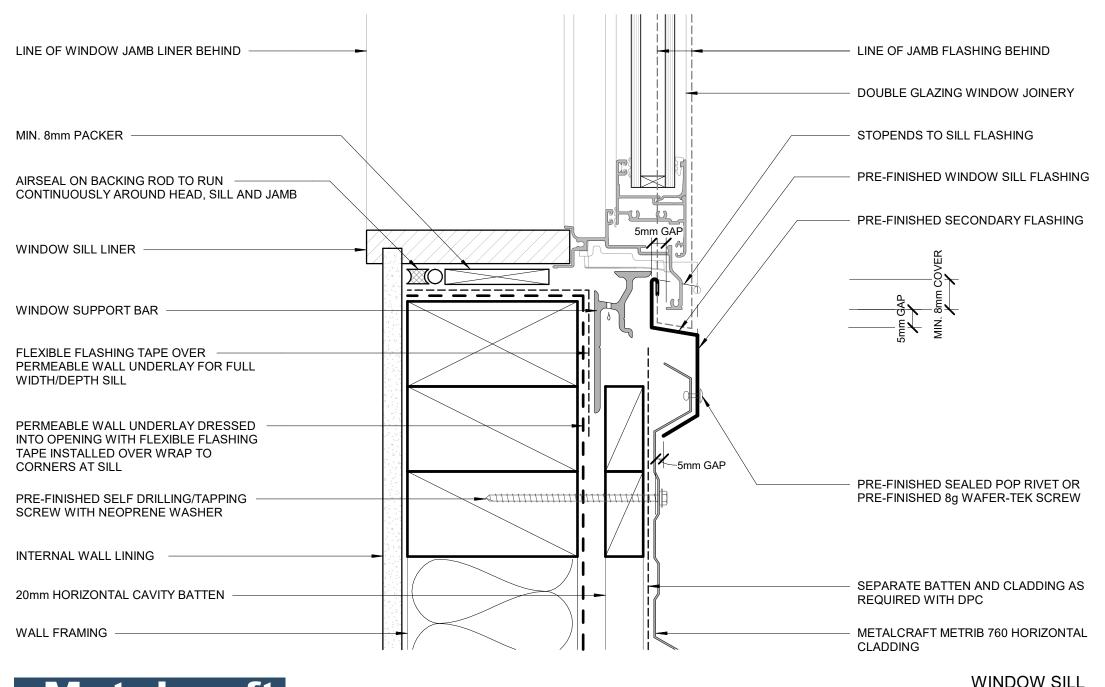


DISCLAIMER:
All details are to be used for indicative purposes only and the designer should consult both the MRM code of practice version 3.0 / 2022, E2 and all other relevant building codes

Details of the supporting mechanisms are indicative only. Compliance of the supporting mechanisms is the responsibility of the designer. Construction detail can vary for wall cladding. The underlay is detailed as a single line for simplicity and is indicative only. Building paper type and method of installation should comply with underlay manufacturers recommendations and NZBC regulations.

WINDOW HEAD RESIDENTIAL HORIZONTAL CLADDING Metrib 760 Rev. 1.0

Sheet C 04 / 20 Date JAN 2023 Scale 1:2 Reference RHMR760

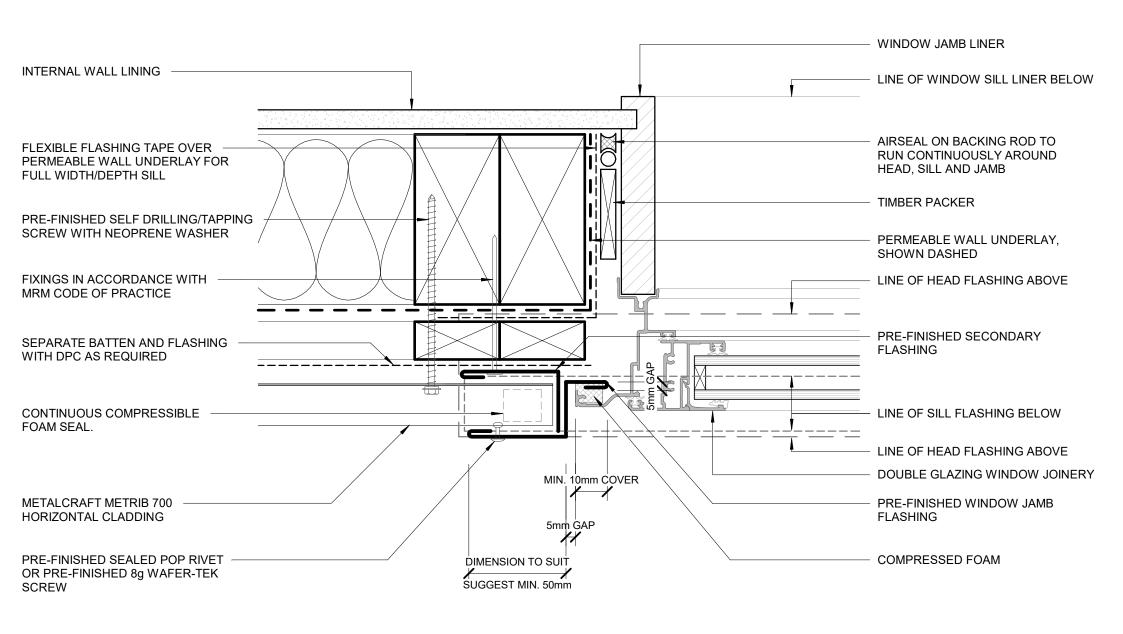




DISCLAIMER:
All details are to be used for indicative purposes only and the designer should consult both the MRM code of practice version 3.0 / 2022, E2 and all other relevant building codes Details of the supporting mechanisms are indicative only. Compliance of the supporting mechanisms is the responsibility of the designer. Construction detail can vary for wall cladding. The underlay is detailed as a single line for simplicity and is indicative only. Building paper type and method of installation should comply with underlay manufacturers recommendations and NZBC regulations.

Metrib 760 Rev. 1.0 RESIDENTIAL HORIZONTAL CLADDING

Sheet C 05 / 20 Date JAN 2023 Scale 1:2 Reference RHMR760



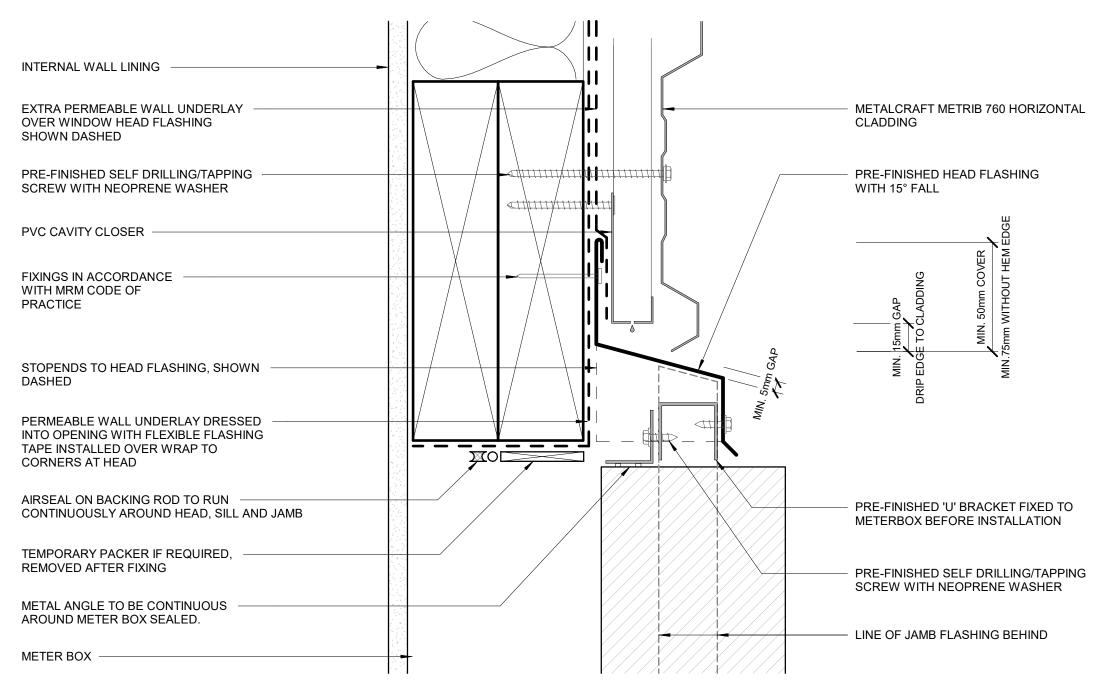


All details are to be used for indicative purposes only and the designer should consult both the MRM code of practice version 3.0 / 2022, E2 and all other relevant building codes

Details of the supporting mechanisms are indicative only. Compliance of the supporting mechanisms is the responsibility of the designer. Construction detail can vary for wall cladding. The underlay is detailed as a single line for simplicity and is indicative only. Building paper type and method of installation should comply with underlay manufacturers recommendations and NZBC regulations.

WINDOW JAMB RESIDENTIAL HORIZONTAL CLADDING Metrib 760 Rev. 1.0

Sheet C 06 / 20 Date JAN 2023 Scale 1:2 Reference RHMR760



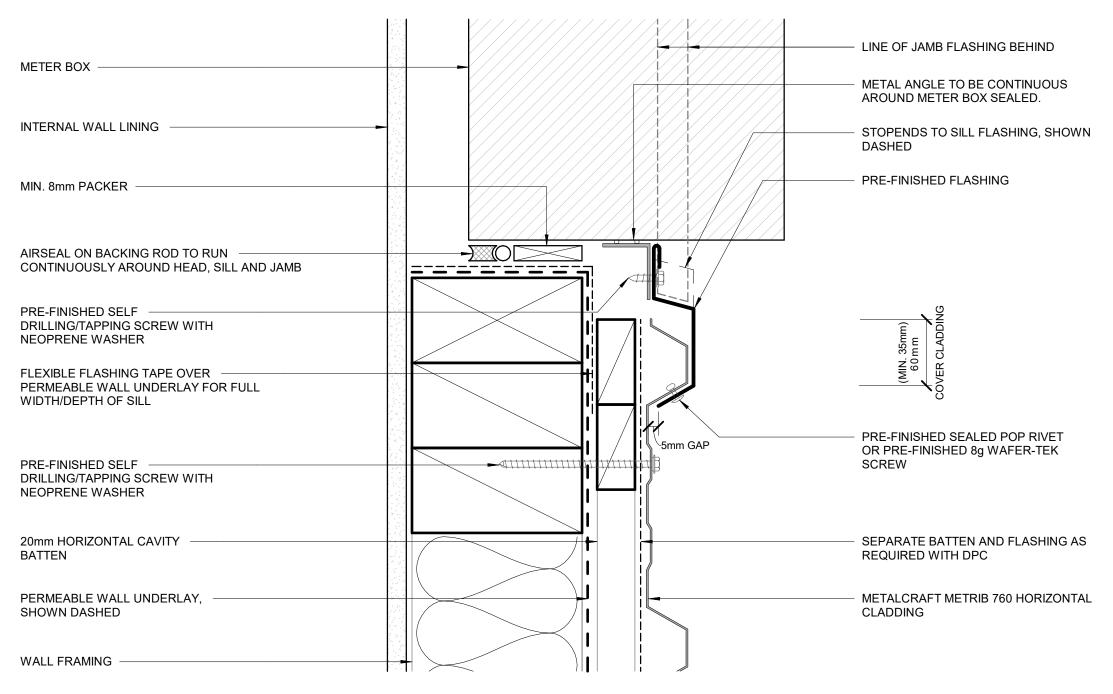


DISCLAIMER:
All details are to be used for indicative purposes only and the designer should consult both the MRM code of practice version 3.0 / 2022, E2 and all other relevant building codes Details of the supporting mechanisms are indicative only. Compliance of the supporting mechanisms is the responsibility of the designer. Construction detail can vary for wall cladding. The underlay is detailed as a single line for simplicity and is indicative only. Building paper type and method of installation should comply with underlay manufacturers recommendations and NZBC regulations.

METERBOX HEAD

Metrib 760 Rev. 1.0 RESIDENTIAL HORIZONTAL CLADDING

Sheet C 07 / 20 Date JAN 2023 Scale 1:2 Reference RHMR760



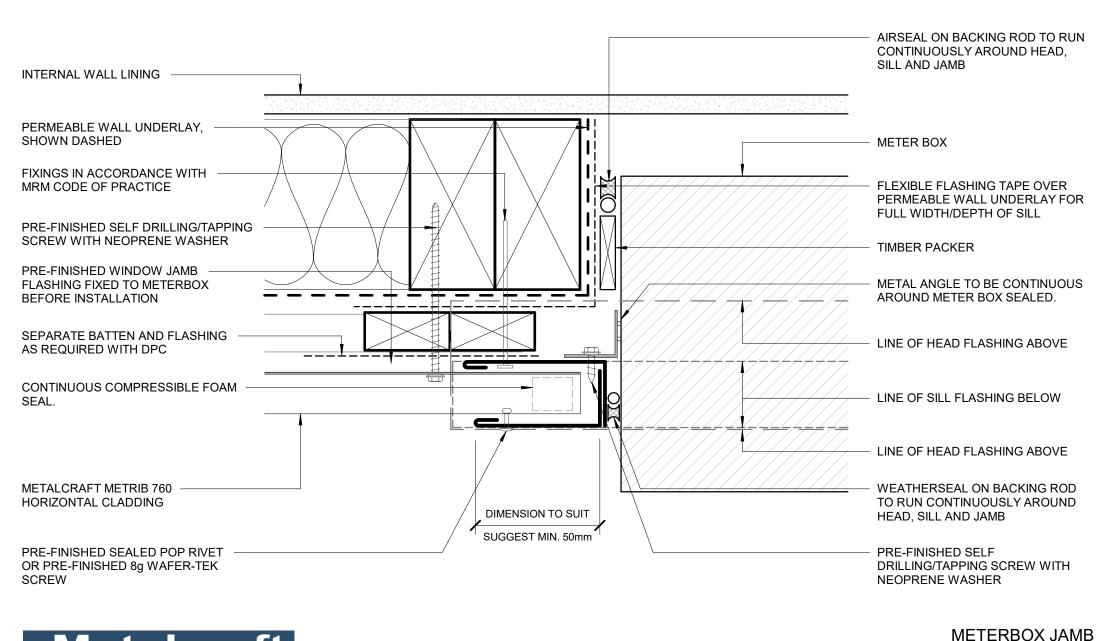


DISCLAIMER:
All details are to be used for indicative purposes only and the designer should consult both the MRM code of practice version 3.0 / 2022, E2 and all other relevant building codes
Details of the supporting mechanisms are indicative only. Compliance of the supporting mechanisms is the responsibility of the designer. Construction detail can vary for wall cladding. The underlay is detailed as a single line for simplicity and is indicative only. Building paper type and method of installation should comply with underlay manufacturers recommendations and NZBC regulations.

METERBOX SILL

Metrib 760 Rev. 1.0 RESIDENTIAL HORIZONTAL CLADDING

Sheet C 08 / 20 Date JAN 2023 Scale 1:2 Reference RHMR760





All details are to be used for indicative purposes only and the designer should consult both the MRM code of practice version 3.0 / 2022, E2 and all other relevant building codes

Details of the supporting mechanisms are indicative only. Compliance of the supporting mechanisms is the responsibility of the designer. Construction detail can vary for wall cladding. The underlay is detailed as a single line for simplicity and is indicative only. Building paper type and method of installation should comply with underlay manufacturers recommendations and NZBC regulations.

Metrib 760

Rev. 1.0

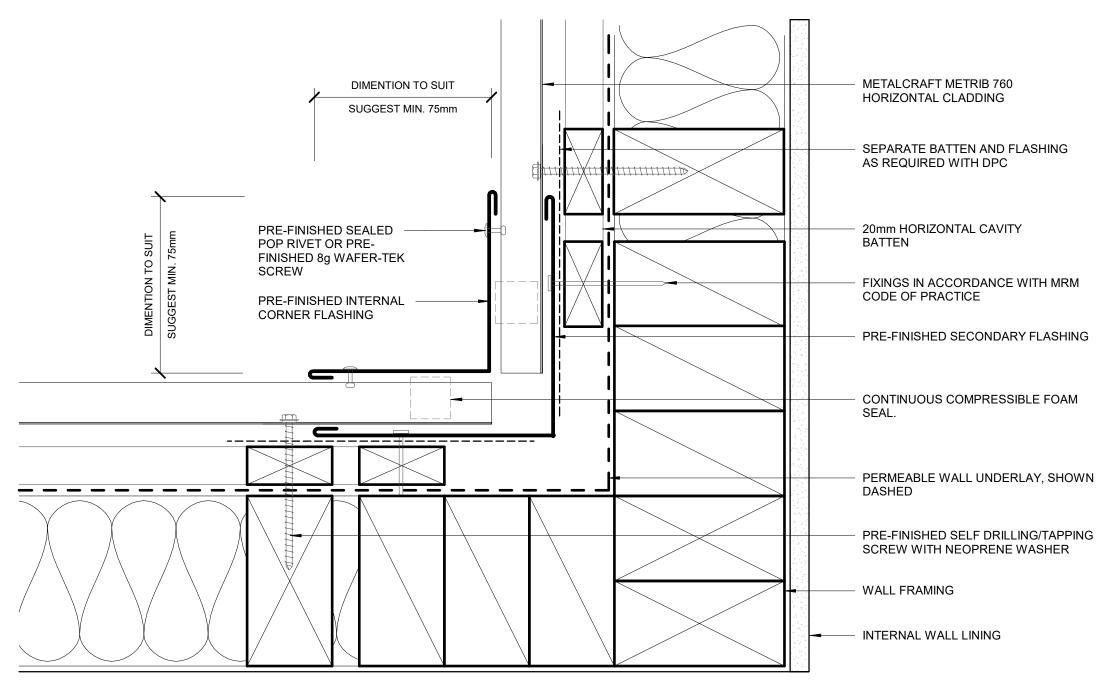
RESIDENTIAL HORIZONTAL CLADDING

Reference RHMR760

Date JAN 2023

Sheet C 09 / 20

Scale 1:2



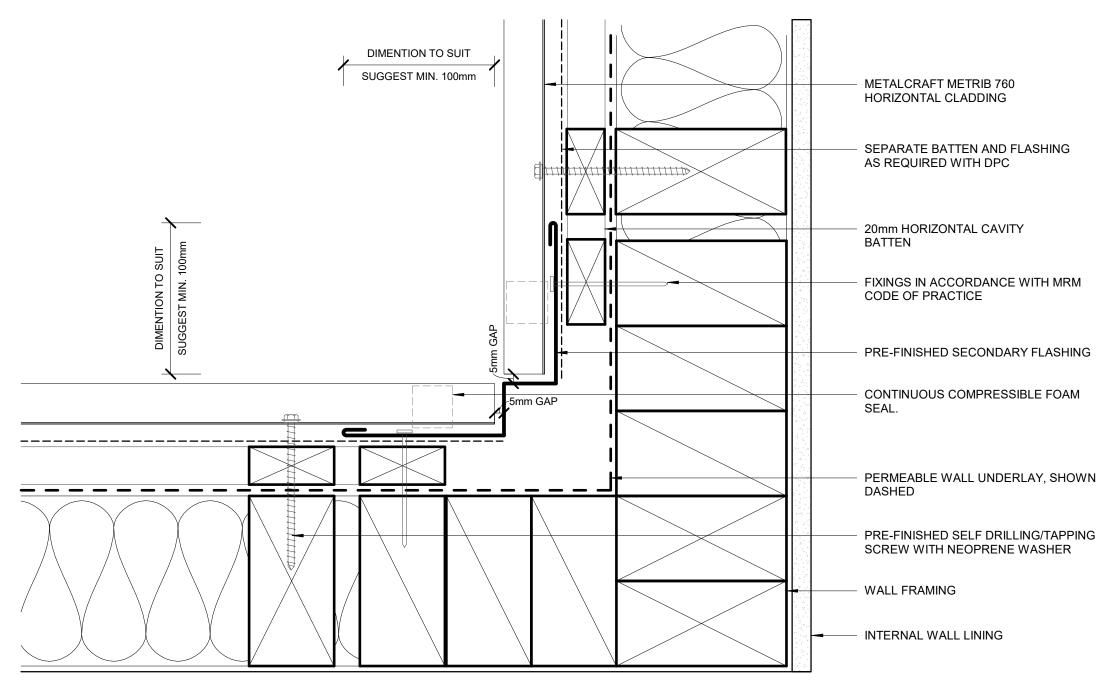


DISCLAIMER:
All details are to be used for indicative purposes only and the designer should consult both the MRM code of practice version 3.0 / 2022, E2 and all other relevant building codes
Details of the supporting mechanisms are indicative only. Compliance of the supporting mechanisms is the responsibility of the designer. Construction detail can vary for wall cladding. The underlay is detailed as a single line for simplicity and is indicative only. Building paper type and method of installation should comply with underlay manufacturers recommendations and NZBC regulations.

INTERNAL CORNER 01

Metrib 760 Rev. 1.0 RESIDENTIAL HORIZONTAL CLADDING

Sheet C 10 / 20 Date JAN 2023 Reference RHMR760 Scale 1:2





DISCLAIMER:
All details are to be used for indicative purposes only and the designer should consult both the MRM code of practice version 3.0 / 2022, E2 and all other relevant building codes

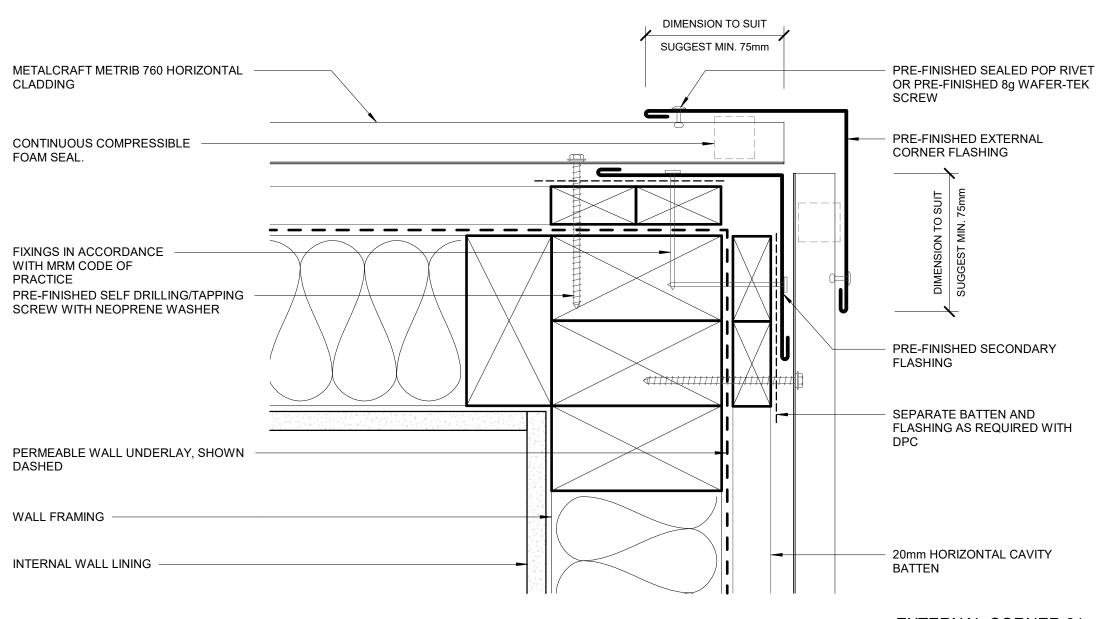
Details of the supporting mechanisms are indicative only. Compliance of the supporting mechanisms is

the responsibility of the designer. Construction detail can vary for wall cladding. The underlay is detailed as a single line for simplicity and is indicative only. Building paper type and method of installation should comply with underlay manufacturers recommendations and NZBC regulations.

INTERNAL CORNER 02

Metrib 760 Rev. 1.0 RESIDENTIAL HORIZONTAL CLADDING

Sheet C 11 / 20 Date JAN 2023 Scale 1:2 Reference RHMR760



Metalcraft www.metalcraftgroup.co.nz

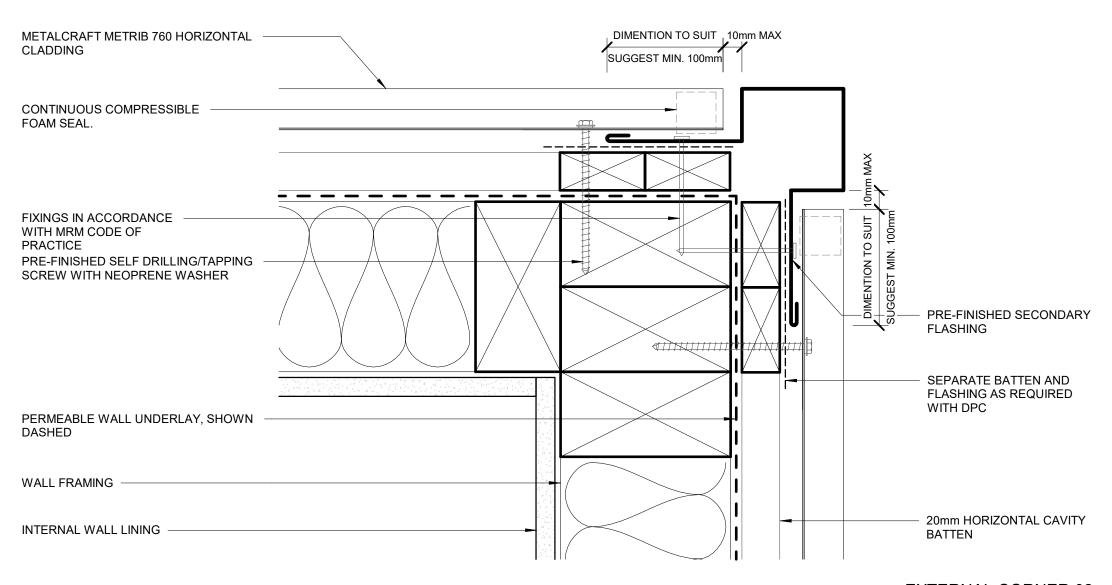
DISCLAIMER:
All details are to be used for indicative purposes only and the designer should consult both the MRM code of practice version 3.0 / 2022, E2 and all other relevant building codes

Details of the supporting mechanisms are indicative only. Compliance of the supporting mechanisms is

the responsibility of the designer. Construction detail can vary for wall cladding. The underlay is detailed as a single line for simplicity and is indicative only. Building paper type and method of installation should comply with underlay manufacturers recommendations and NZBC regulations.

EXTERNAL CORNER 01 Metrib 760 Rev. 1.0 RESIDENTIAL HORIZONTAL CLADDING

Sheet C 12 / 20 Date JAN 2023 Scale 1:2 Reference RHMR760



Metrib 760

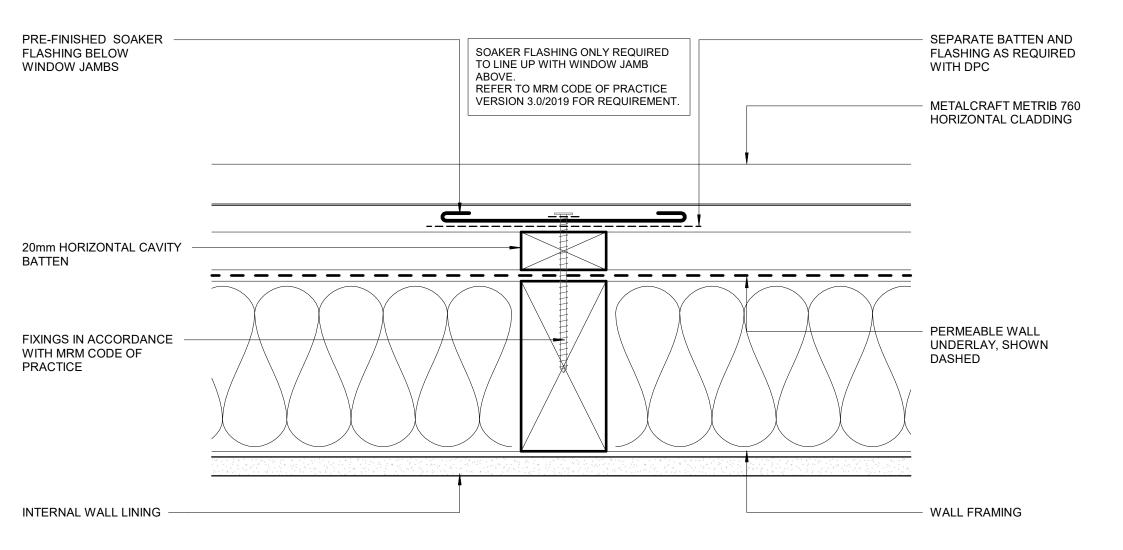
Metalcraft www.metalcraftgroup.co.nz

DISCLAIMER:
All details are to be used for indicative purposes only and the designer should consult both the MRM code of practice version 3.0 / 2022, E2 and all other relevant building codes
Details of the supporting mechanisms are indicative only. Compliance of the supporting mechanisms is the responsibility of the designer. Construction detail can vary for wall cladding. The underlay is detailed as a single line for simplicity and is indicative only. Building paper type and method of installation should comply with underlay manufacturers recommendations and NZBC regulations.

EXTERNAL CORNER 02 RESIDENTIAL HORIZONTAL CLADDING

Rev. 1.0

Sheet C 13 / 20 Date JAN 2023 Scale 1:2 Reference RHMR760



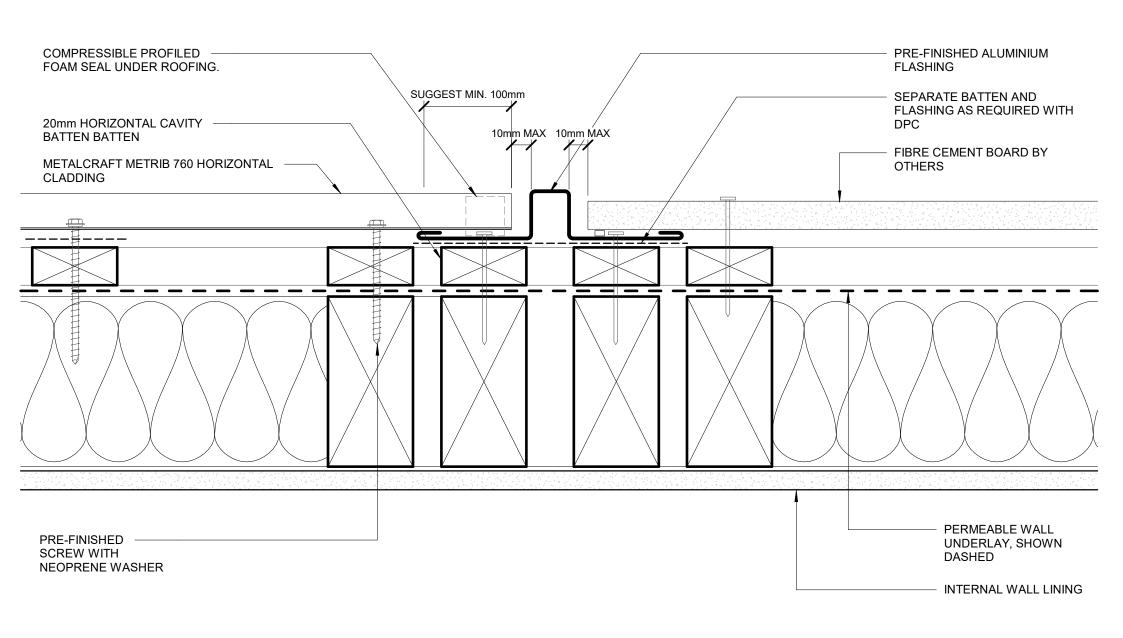


DISCLAIMER:
All details are to be used for indicative purposes only and the designer should consult both the MRM code of practice version 3.0 / 2022, E2 and all other relevant building codes
Details of the supporting mechanisms are indicative only. Compliance of the supporting mechanisms is the responsibility of the designer. Construction detail can vary for wall cladding. The underlay is detailed as a single line for simplicity and is indicative only. Building paper type and method of installation should comply with underlay manufacturers recommendations and NZBC regulations.

SOAKER FLASHING

Metrib 760 Rev. 1.0 RESIDENTIAL HORIZONTAL CLADDING

Sheet C 14 / 20 Date JAN 2023 Reference RHMR760 Scale 1:2

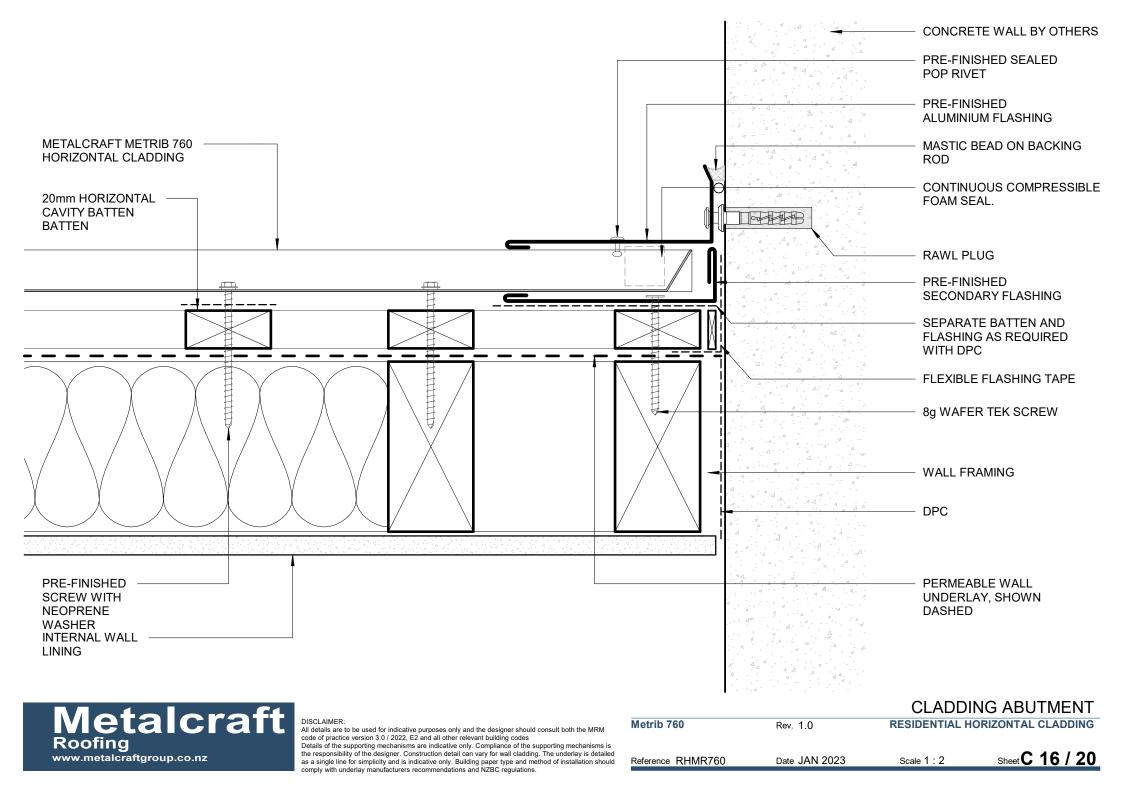


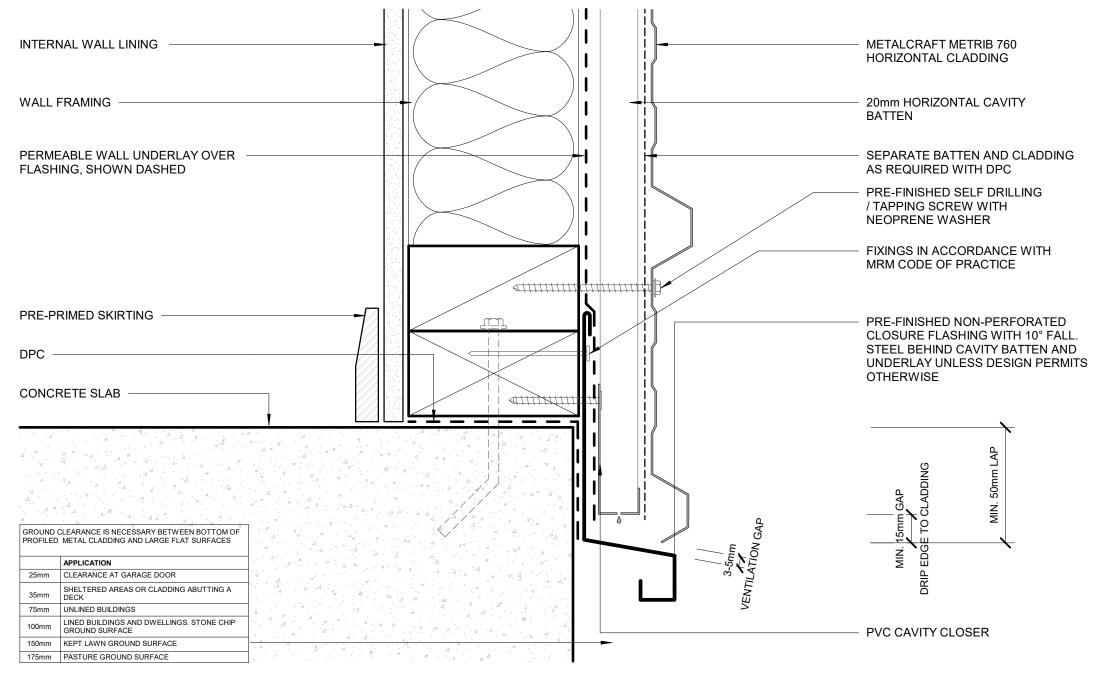


DISCLAIMER:
All details are to be used for indicative purposes only and the designer should consult both the MRM code of practice version 3.0 / 2022, E2 and all other relevant building codes
Details of the supporting mechanisms are indicative only. Compilance of the supporting mechanisms is the responsibility of the designer. Construction detail can vary for wall cladding. The underlay is detailed as a single line for simplicity and is indicative only. Building paper type and method of installation should comply with underlay manufacturers recommendations and NZBC regulations.

CHANGE IN CLADDING Metrib 760 Rev. 1.0 RESIDENTIAL HORIZONTAL CLADDING

Sheet C 15 / 20 Date JAN 2023 Reference RHMR760 Scale 1:2





Metalcraft www.metalcraftgroup.co.nz

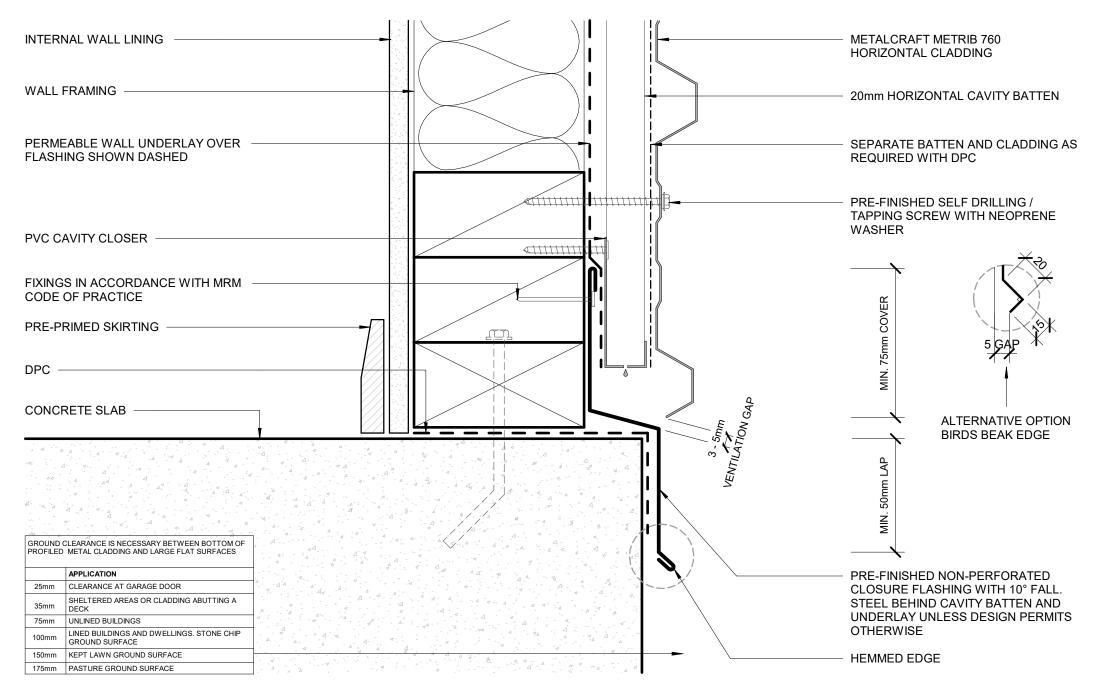
DISCLAIMER:
All details are to be used for indicative purposes only and the designer should consult both the MRM code of practice version 3.0 / 2022, E2 and all other relevant building codes
Details of the supporting mechanisms is indicative only. Compliance of the supporting mechanisms is

the responsibility of the designer. Construction detail can vary for wall cladding. The underlay is detailed as a single line for simplicity and is indicative only. Building paper type and method of installation should comply with underlay manufacturers recommendations and NZBC regulations.

BOTTOM OF CLADDING (FLUSH)

Metrib 760 Rev. 1.0 RESIDENTIAL HORIZONTAL CLADDING

Sheet C 17 / 20 Date JAN 2023 Scale 1:2 Reference RHMR760



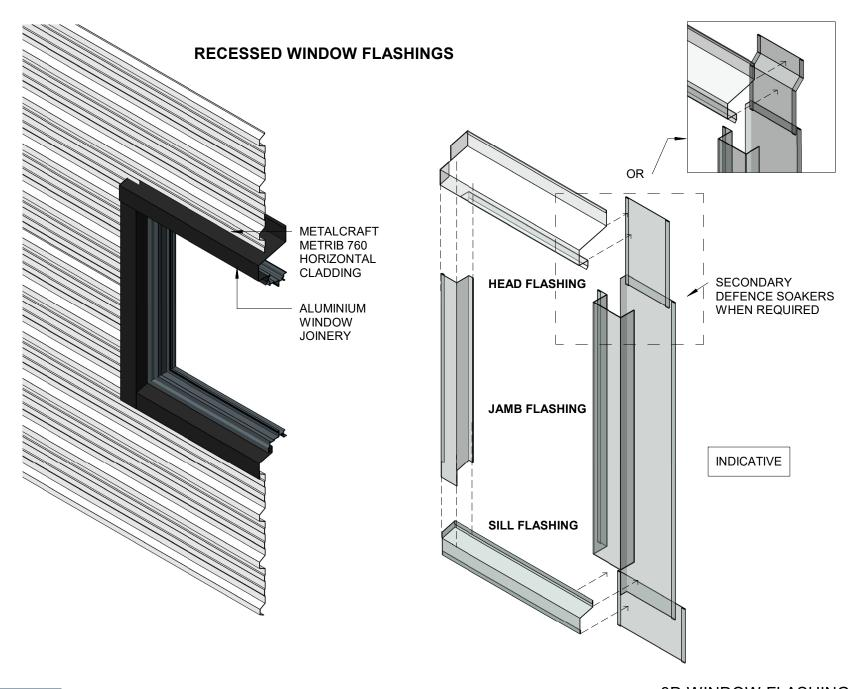


DISCLAIMER:
All details are to be used for indicative purposes only and the designer should consult both the MRM code of practice version 3.0 / 2022, E2 and all other relevant building codes
Details of the supporting mechanisms are indicative only. Compliance of the supporting mechanisms is the responsibility of the designer. Construction detail can vary for wall cladding. The underlay is detailed as a single line for simplicity and is indicative only. Building paper type and method of installation should comply with underlay manufacturers recommendations and NZBC regulations.

BOTTOM OF CLADDING (RECESSED)

Metrib 760 Rev. 1.0 RESIDENTIAL HORIZONTAL CLADDING

Sheet C 18 / 20 Date JAN 2023 Scale 1:2 Reference RHMR760



Metrib 760



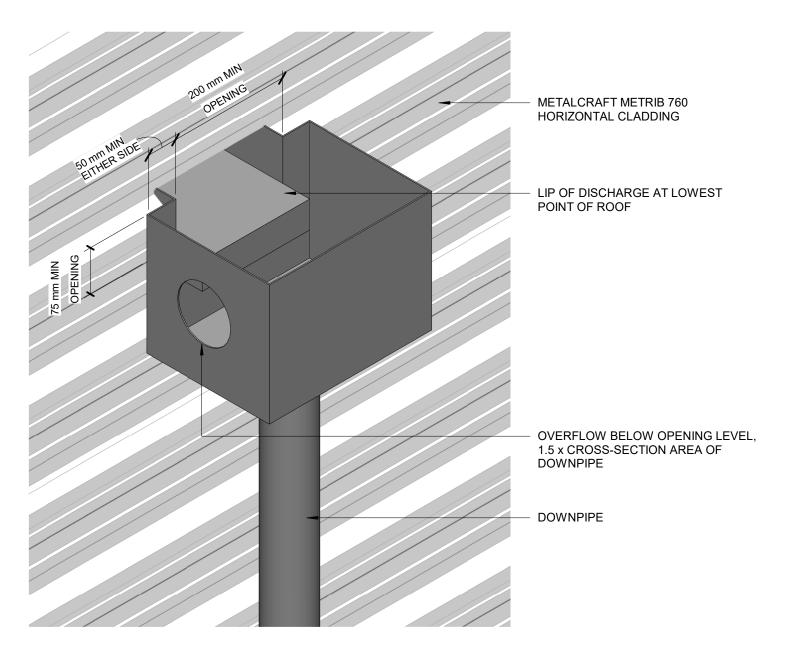
DISCLAIMER:
All details are to be used for indicative purposes only and the designer should consult both the MRM code of practice version 3.0 / 2022, E2 and all other relevant building codes
Details of the supporting mechanisms are indicative only. Compliance of the supporting mechanisms is the responsibility of the designer. Construction detail can vary for wall cladding. The underlay is detailed as a single line for simplicity and is indicative only. Building paper type and method of installation should comply with underlay manufacturers recommendations and NZBC regulations.

3D WINDOW FLASHINGS Rev. 1.0 RESIDENTIAL HORIZONTAL CLADDING

Scale

Date JAN 2023 Reference RHMR760

Sheet C 19 / 20





DISCLAIMER:
All details are to be used for indicative purposes only and the designer should consult both the MRM code of practice version 3.0 / 2022, E2 and all other relevant building codes
Details of the supporting mechanisms are indicative only. Compliance of the supporting mechanisms is the responsibility of the designer. Construction detail can vary for wall cladding. The underlay is detailed as a single line for simplicity and is indicative only. Building paper type and method of installation should comply with underlay manufacturers recommendations and NZBC regulations.

3D RAINWATER HEAD

RESIDENTIAL HORIZONTAL CLADDING Metrib 760 Rev. 1.0

Sheet **C** 20 / 20 Date JAN 2023 Reference RHMR760 Scale