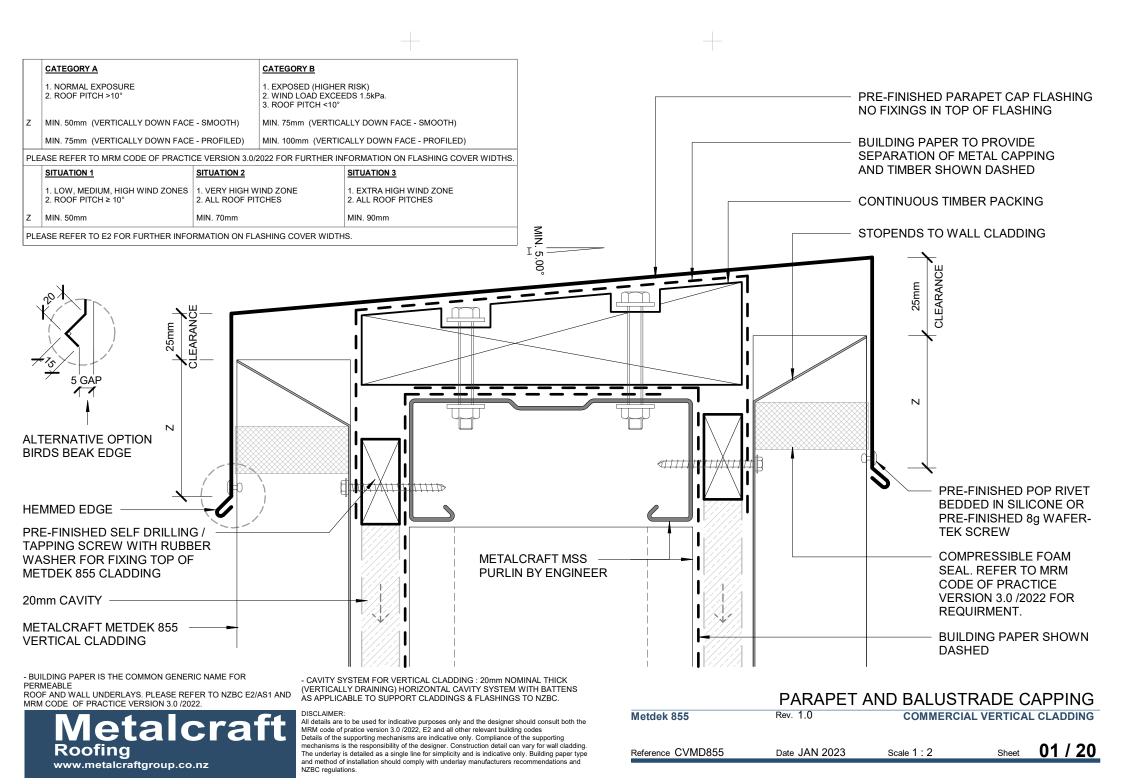
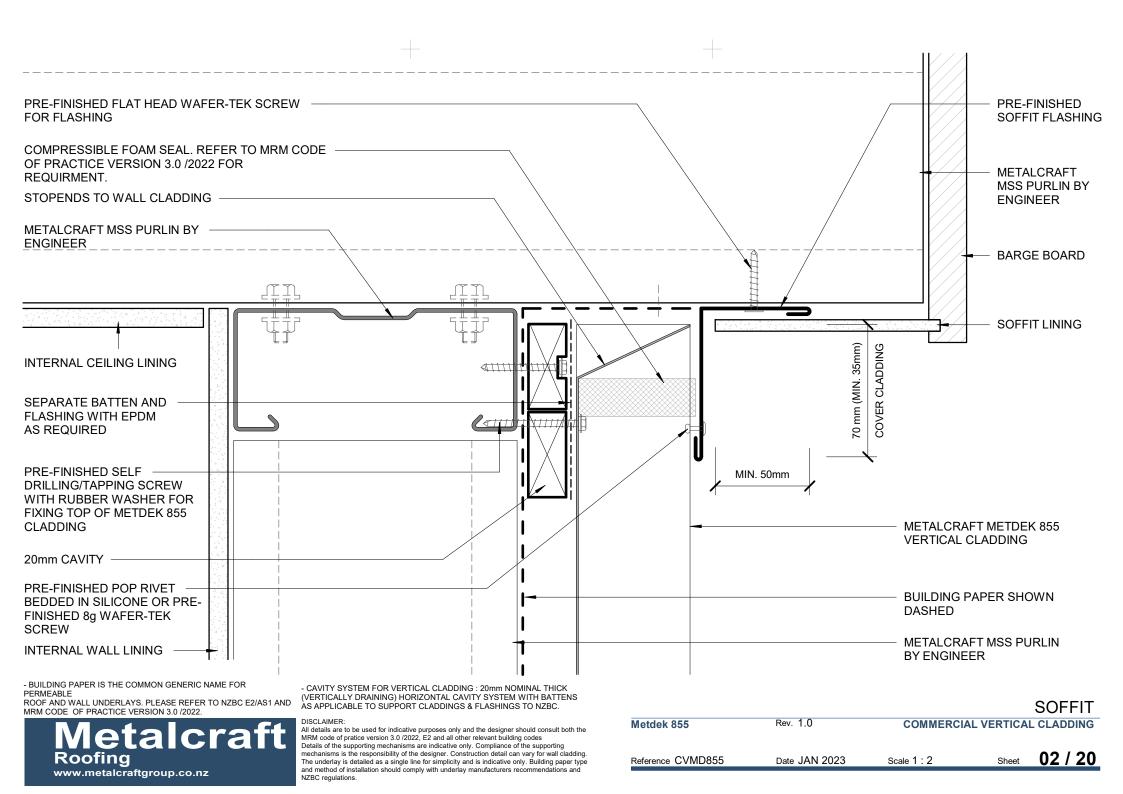
Metdek 855

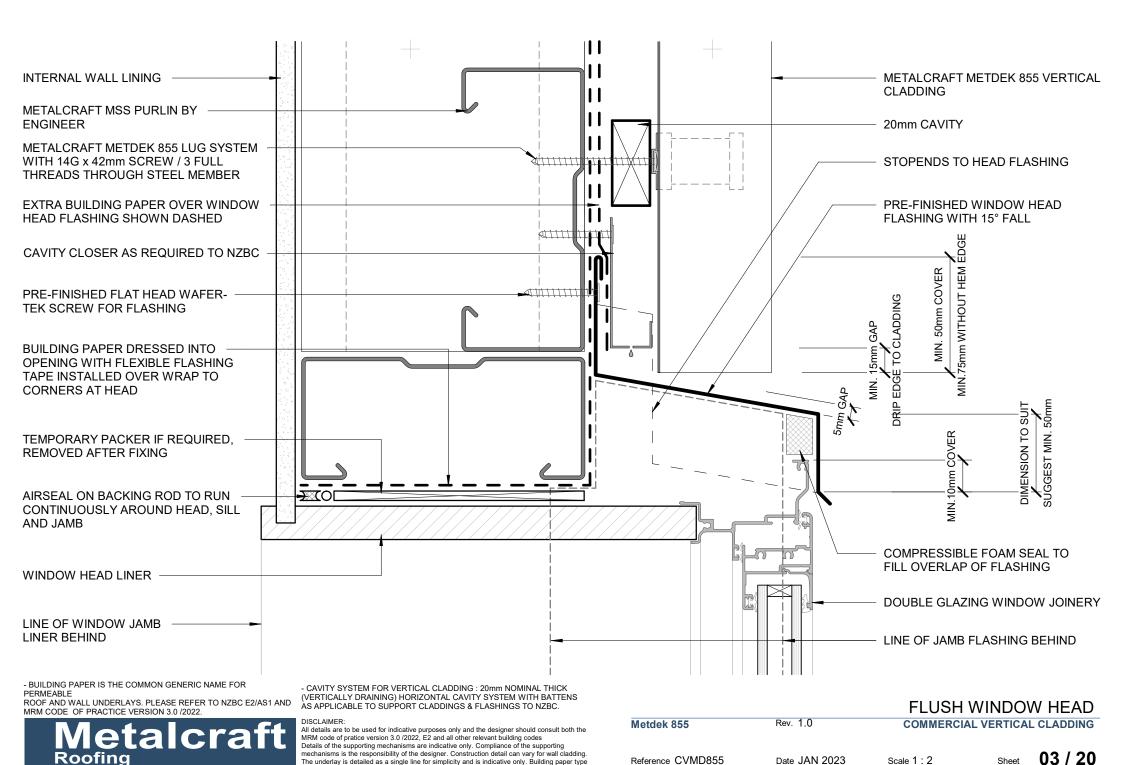
COMMERCIAL VERTICAL CLADDING

DETAIL LIST		<u>Revision</u>	<u>Date</u>
00 / 20	COVER SHEET		
01 / 20	PARAPET AND BALUSTRADE CAPPING	1.0	JAN 2023
02 / 20	SOFFIT	1.0	JAN 2023
03 / 20	FLUSH WINDOW HEAD	1.0	JAN 2023
04 / 20	FLUSH WINDOW SILL	1.0	JAN 2023
05 / 20	FLUSH WINDOW JAMB	1.0	JAN 2023
06 / 20	RECESSED WINDOW HEAD	1.0	JAN 2023
07 / 20	RECESSED WINDOW SILL	1.0	JAN 2023
08 / 20	RECESSED WINDOW JAMB	1.0	JAN 2023
09 / 20	BUTT WINDOW HEAD	1.0	JAN 2023
10 / 20	BUTT WINDOW SILL	1.0	JAN 2023
11 / 20	BUTT WINDOW JAMB	1.0	JAN 2023
12 / 20	METERBOX HEAD	1.0	JAN 2023
13 / 20	METERBOX SILL	1.0	JAN 2023
14 / 20	METERBOX JAMB	1.0	JAN 2023
15 / 20	INTERNAL CORNER	1.0	JAN 2023
16 / 20	EXTERNAL CORNER	1.0	JAN 2023
17 / 20	SOAKER FLASHING	1.0	JAN 2023
18 / 20	BOTTOM OF CLADDING (FLUSH)	1.0	JAN 2023
19 / 20	BOTTOM OF CLADDING (RECESSED)	1.0	JAN 2023
20 / 20	3D WINDOW FLASHINGS	1.0	JAN 2023





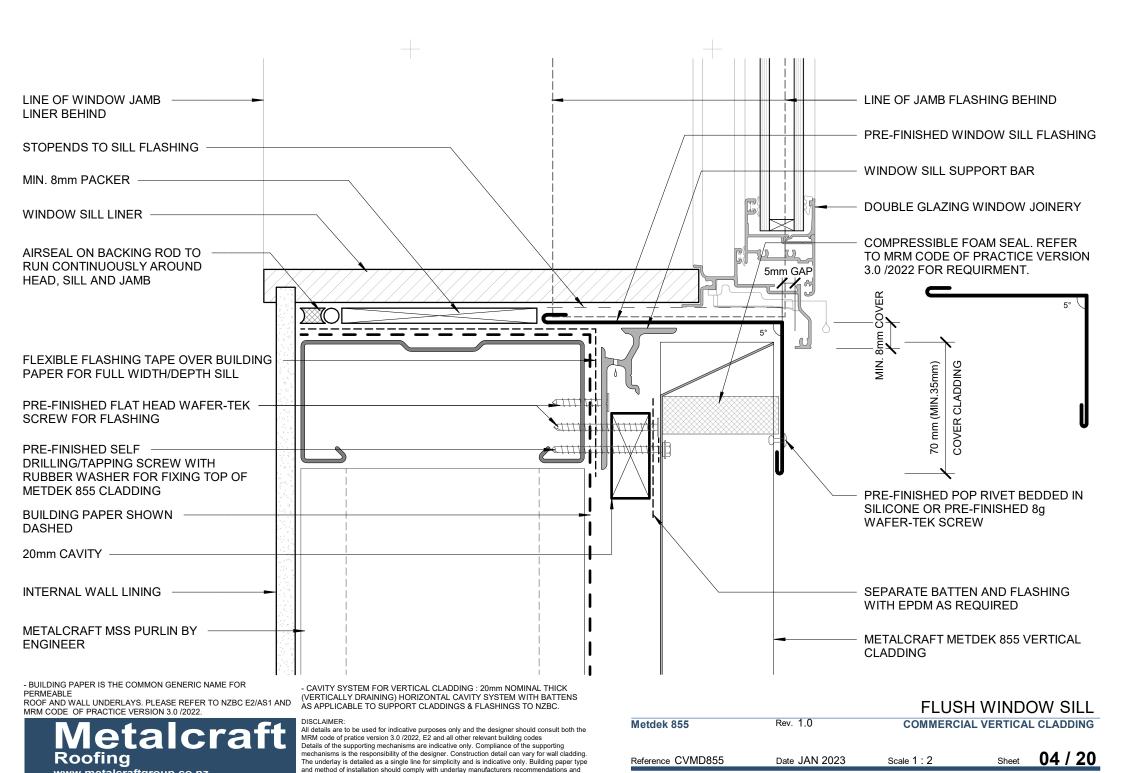




and method of installation should comply with underlay manufacturers recommendations and

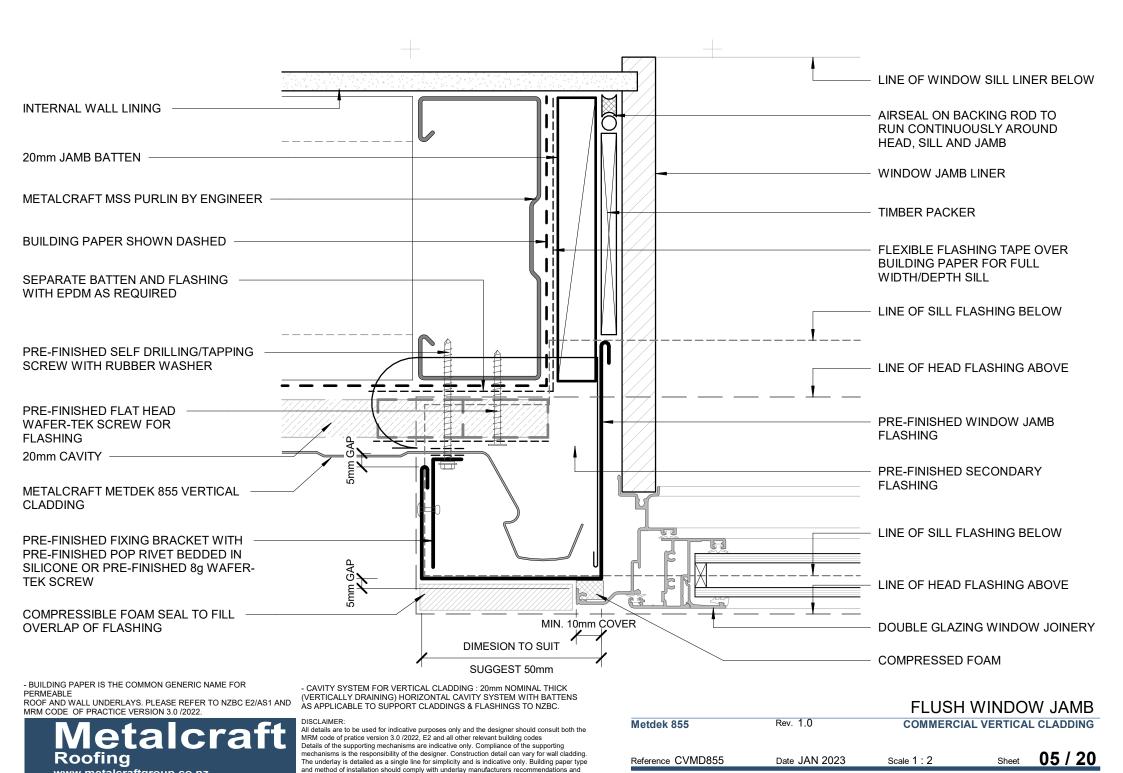
NZBC regulations.

www.metalcraftgroup.co.nz



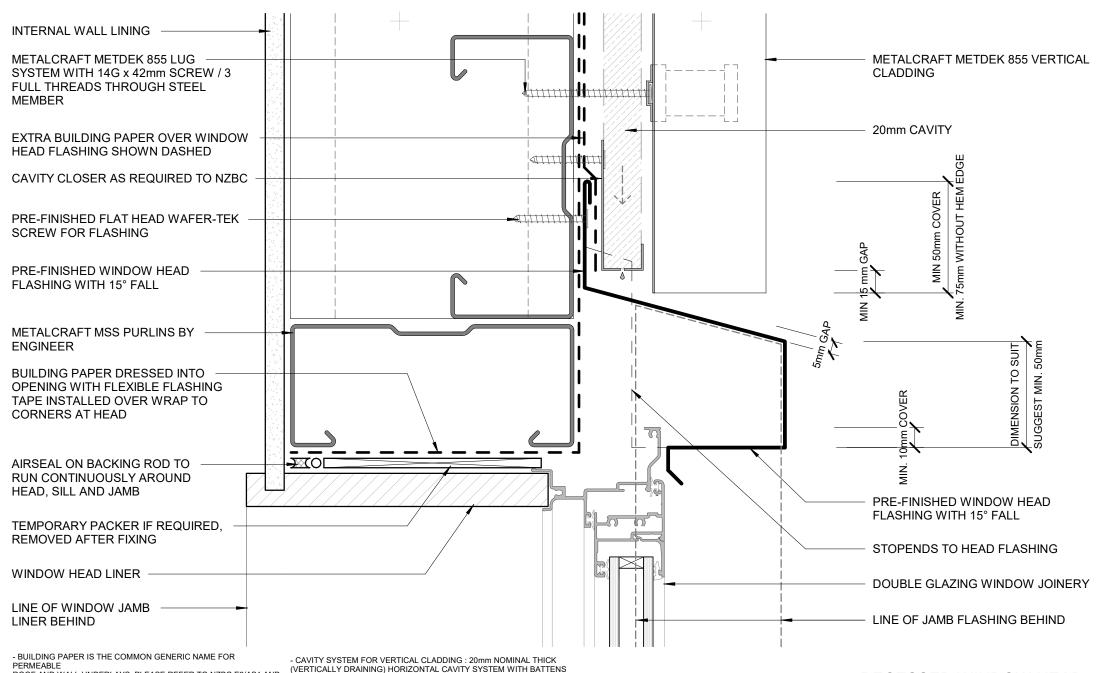
www.metalcraftgroup.co.nz

NZBC regulations.



www.metalcraftgroup.co.nz

NZBC regulations.



ROOF AND WALL UNDERLAYS. PLEASE REFER TO NZBC E2/AS1 AND MRM CODE OF PRACTICE VERSION 3.0 /2022.

www.metalcraftgroup.co.nz

(VERTICALLY DRAINING) HORIZONTAL CAVITY SYSTEM WITH BATTENS AS APPLICABLE TO SUPPORT CLADDINGS & FLASHINGS TO NZBC.

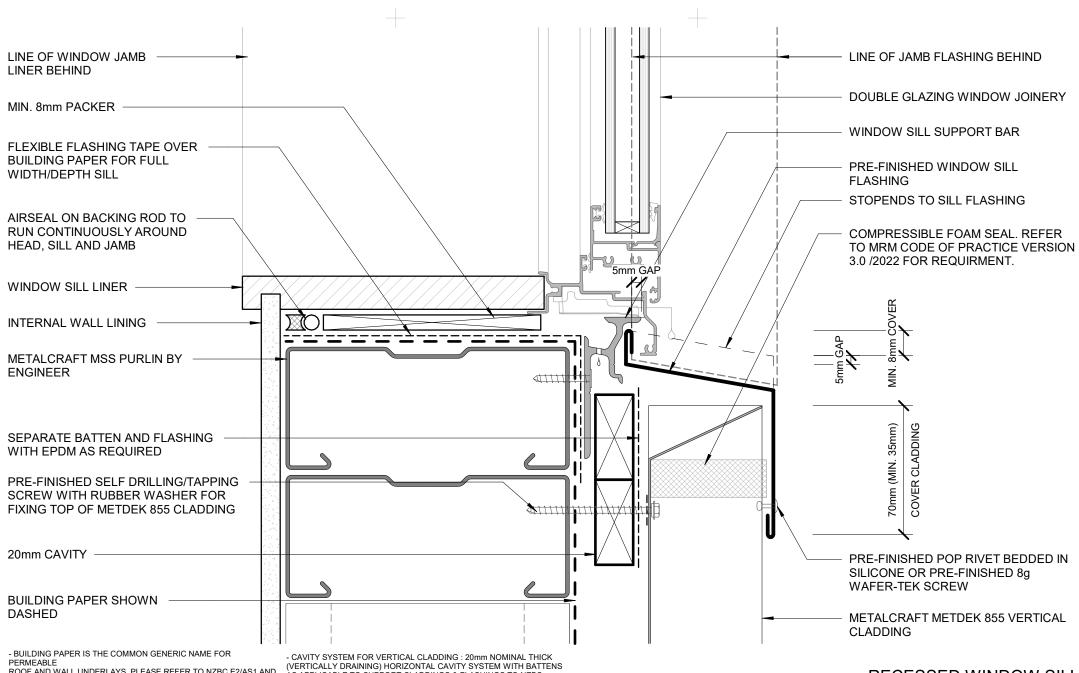
DISCLAIMER:

All details are to be used for indicative purposes only and the designer should consult both the MRM code of pratice version 3.0 /2022, E2 and all other relevant building codes Details of the supporting mechanisms are indicative only. Compliance of the supporting mechanisms is the responsibility of the designer. Construction detail can vary for wall cladding. The underlay is detailed as a single line for simplicity and is indicative only. Building paper type and method of installation should comply with underlay manufacturers recommendations and NZBC regulations.

RECESSED WINDOW HEAD

Metdek 855 Rev. 1.0 **COMMERCIAL VERTICAL CLADDING**

06 / 20 Reference CVMD855 Date JAN 2023 Scale 1:2



ROOF AND WALL UNDERLAYS. PLEASE REFER TO NZBC E2/AS1 AND MRM CODE OF PRACTICE VERSION 3.0 /2022.

www.metalcraftgroup.co.nz

(VERTICALLY DRAINING) HORIZONTAL CAVITY SYSTEM WITH BATTENS AS APPLICABLE TO SUPPORT CLADDINGS & FLASHINGS TO NZBC.

DISCLAIMER

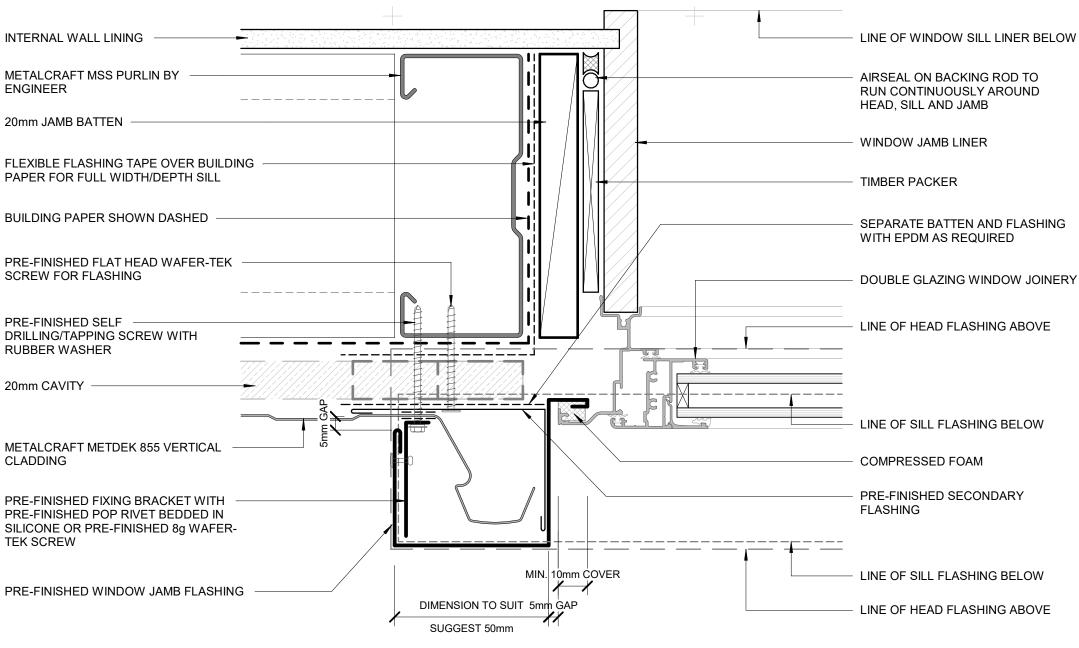
All details are to be used for indicative purposes only and the designer should consult both the MRM code of pratice version 3.0 /2022, E2 and all other relevant building codes Details of the supporting mechanisms are indicative only. Compliance of the supporting mechanisms is the responsibility of the designer. Construction detail can vary for wall cladding. The underlay is detailed as a single line for simplicity and is indicative only. Building paper type and method of installation should comply with underlay manufacturers recommendations and NZBC regulations.

RECESSED WINDOW SILL

07 / 20

Metdek 855 Rev. 1.0 **COMMERCIAL VERTICAL CLADDING**

Reference CVMD855 Date JAN 2023 Scale 1:2



ROOF AND WALL UNDERLAYS. PLEASE REFER TO NZBC E2/AS1 AND

Metalcraft
Roofing
www.metalcraftgroup.co.nz

- CAVITY SYSTEM FOR VERTICAL CLADDING : 20mm NOMINAL THICK (VERTICALLY DRAINING) HORIZONTAL CAVITY SYSTEM WITH BATTENS AS APPLICABLE TO SUPPORT CLADDINGS & FLASHINGS TO NZBC.

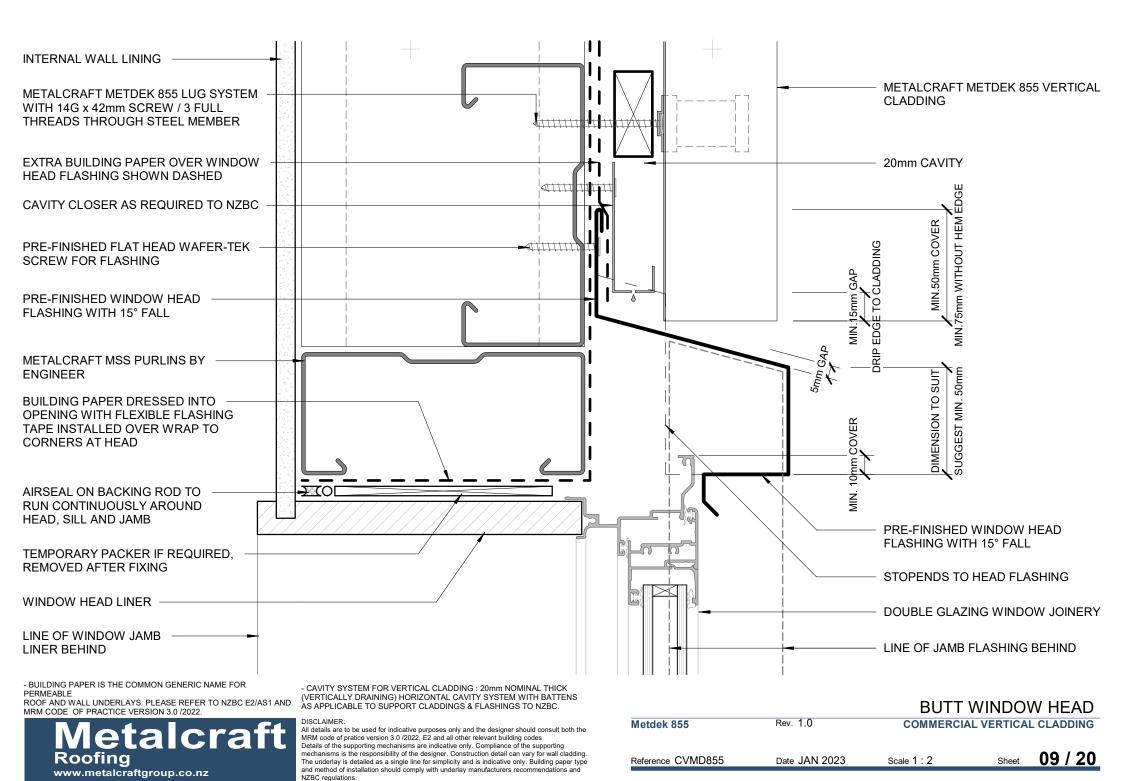
DISCLAIMER:

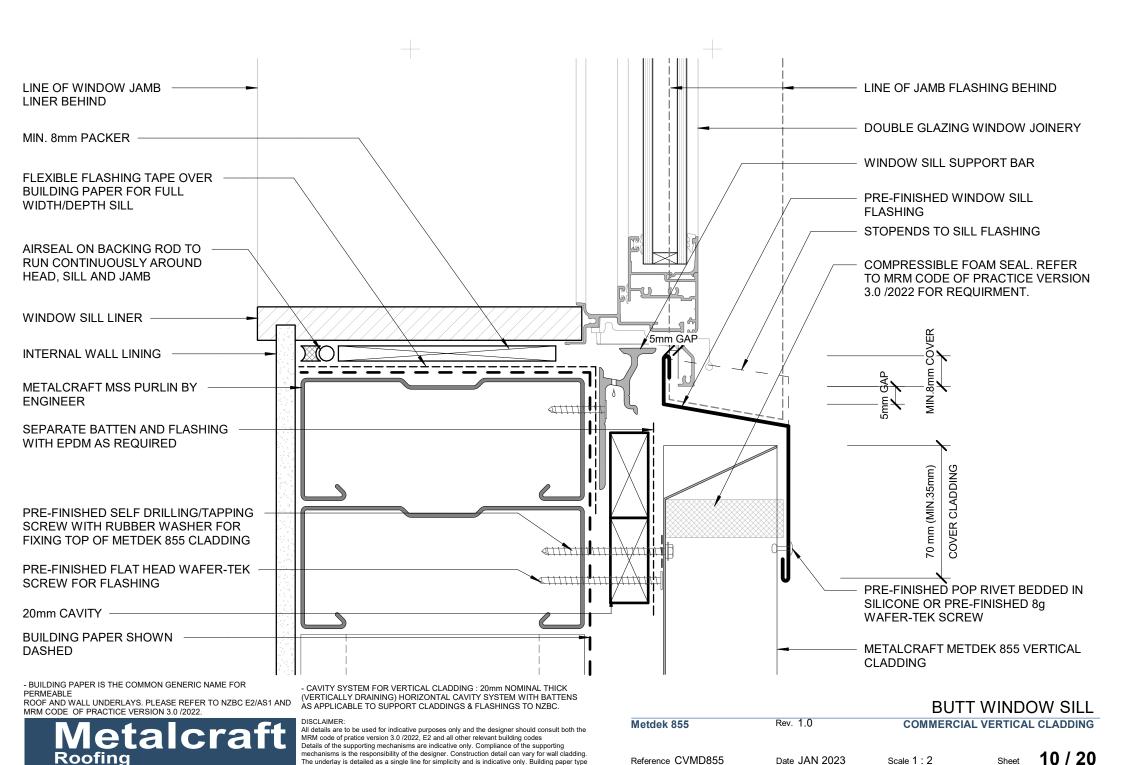
All details are to be used for indicative purposes only and the designer should consult both the MRM code of pratice version 3.0 /2022, E2 and all other relevant building codes Details of the supporting mechanisms are indicative only. Compliance of the supporting mechanisms is the responsibility of the designer. Construction detail can vary for wall cladding. The underlay is detailed as a single line for simplicity and is indicative only. Building paper type and method of installation should comply with underlay manufacturers recommendations and NZBC regulations.

RECESSED WINDOW JAMB

Metdek 855 Rev. 1.0 COMMERCIAL VERTICAL CLADDING

Reference CVMD855 Date JAN 2023 Scale 1 : 2 Sheet 08 / 20

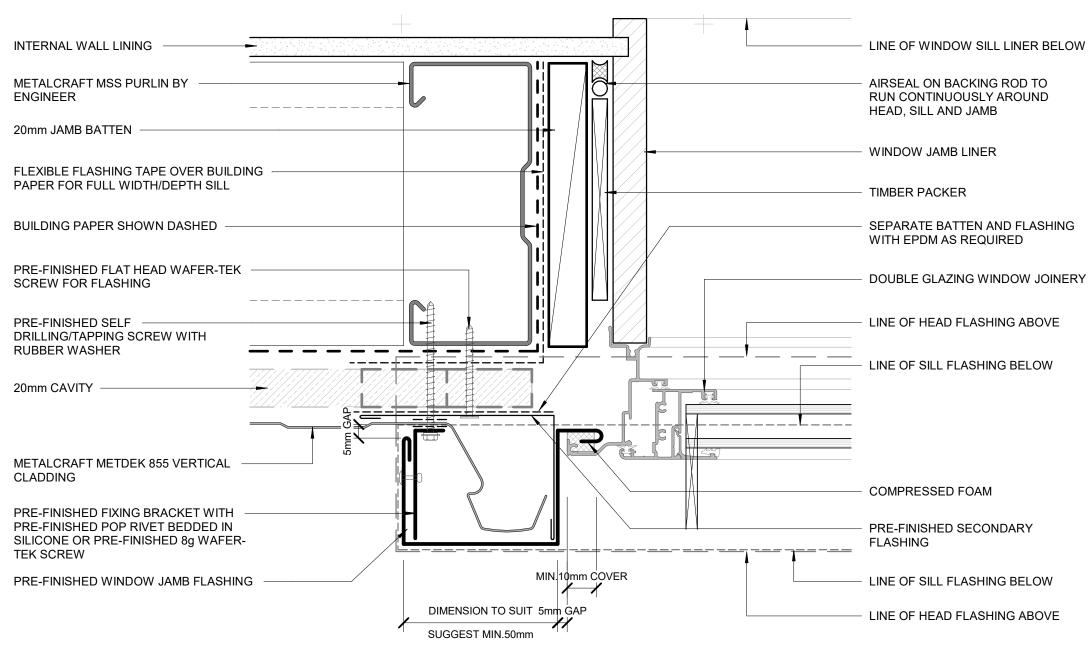




and method of installation should comply with underlay manufacturers recommendations and

NZBC regulations.

www.metalcraftgroup.co.nz



ROOF AND WALL UNDERLAYS. PLEASE REFER TO NZBC E2/AS1 AND

Metalcraft
Roofing
www.metalcraftgroup.co.nz

- CAVITY SYSTEM FOR VERTICAL CLADDING : 20mm NOMINAL THICK (VERTICALLY DRAINING) HORIZONTAL CAVITY SYSTEM WITH BATTENS AS APPLICABLE TO SUPPORT CLADDINGS & FLASHINGS TO NZBC.

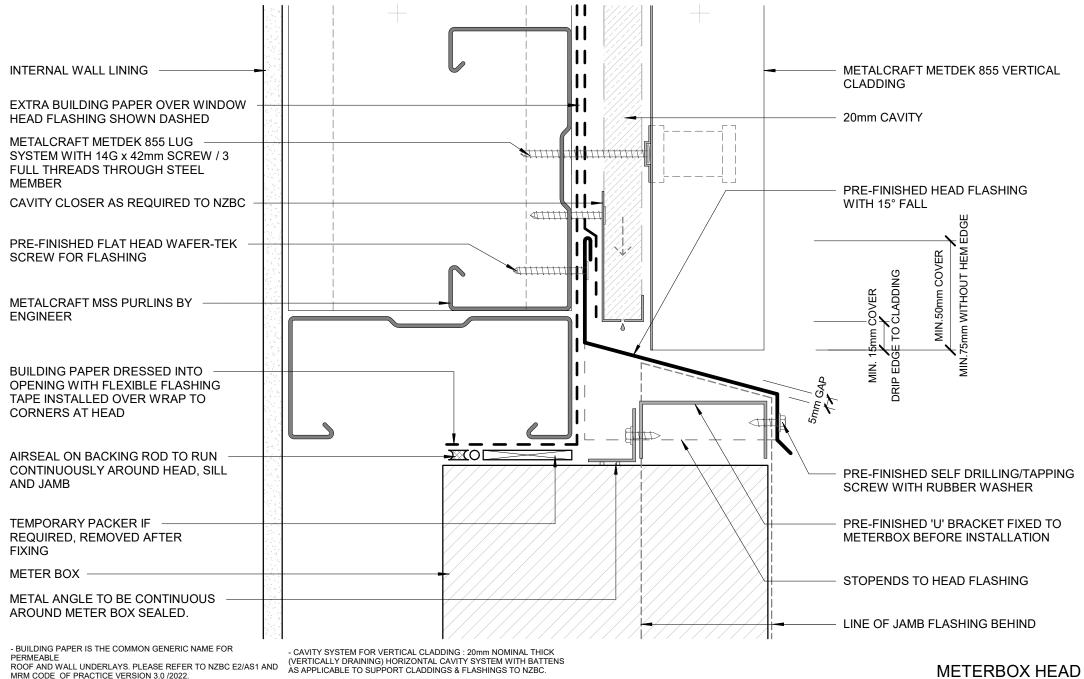
DISCLAIMER:

All details are to be used for indicative purposes only and the designer should consult both the MRM code of pratice version 3.0 /2022, E2 and all other relevant building codes Details of the supporting mechanisms are indicative only. Compliance of the supporting mechanisms is the responsibility of the designer. Construction detail can vary for wall cladding. The underlay is detailed as a single line for simplicity and is indicative only. Building paper type and method of installation should comply with underlay manufacturers recommendations and NZBC regulations.

BUTT WINDOW JAMB

Metdek 855 Rev. 1.0 COMMERCIAL VERTICAL CLADDING

Reference CVMD855 Date JAN 2023 Scale 1 : 2 Sheet 11 / 20



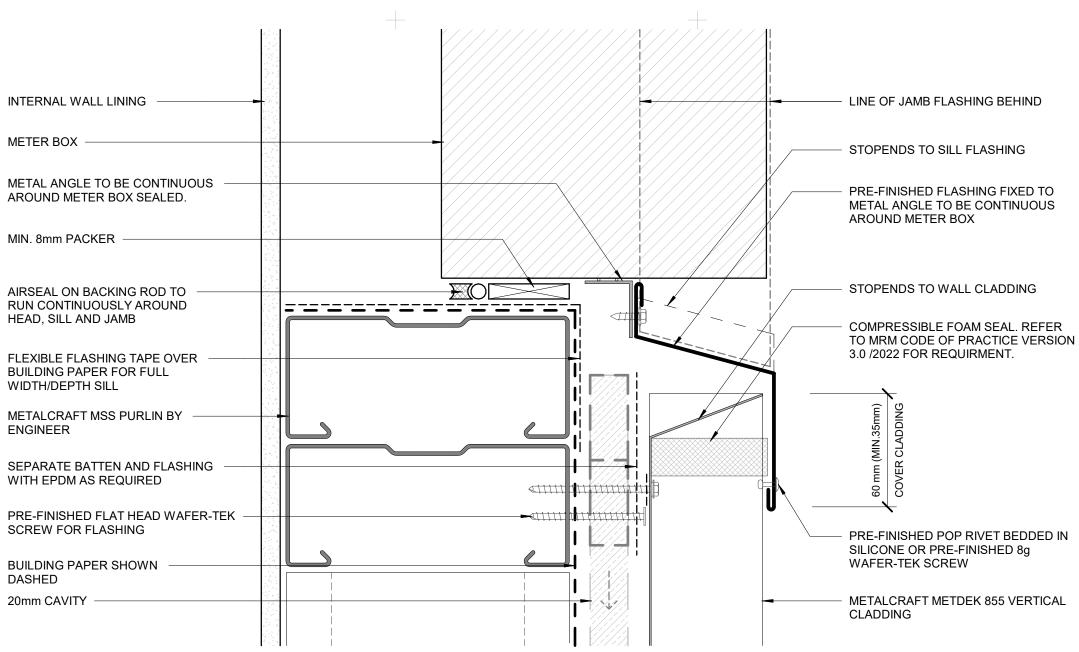
www.metalcraftgroup.co.nz

DISCLAIMER:

All details are to be used for indicative purposes only and the designer should consult both the MRM code of pratice version 3.0 /2022, E2 and all other relevant building codes Details of the supporting mechanisms are indicative only. Compliance of the supporting mechanisms is the responsibility of the designer. Construction detail can vary for wall cladding. The underlay is detailed as a single line for simplicity and is indicative only. Building paper type and method of installation should comply with underlay manufacturers recommendations and NZBC regulations.

Metdek 855 Rev. 1.0 **COMMERCIAL VERTICAL CLADDING**

12 / 20 Reference CVMD855 Date JAN 2023 Scale 1:2



ROOF AND WALL UNDERLAYS. PLEASE REFER TO NZBC E2/AS1 AND MRM CODE OF PRACTICE VERSION 3.0 /2022.

Metalcraft
Roofing
www.metalcraftgroup.co.nz

 - CAVITY SYSTEM FOR VERTICAL CLADDING: 20mm NOMINAL THICK (VERTICALLY DRAINING) HORIZONTAL CAVITY SYSTEM WITH BATTENS AS APPLICABLE TO SUPPORT CLADDINGS & FLASHINGS TO NZBC.

DISCLAIMER

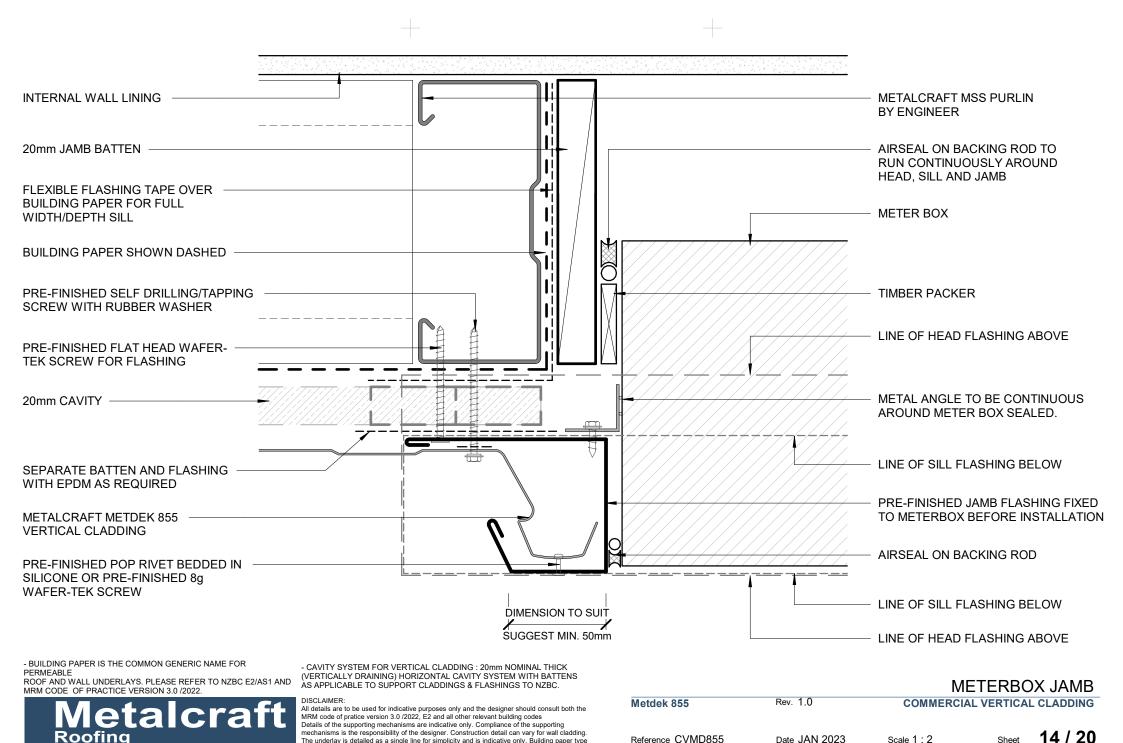
All details are to be used for indicative purposes only and the designer should consult both the MRM code of pratice version 3.0 /2022, E2 and all other relevant building codes Details of the supporting mechanisms are indicative only. Compliance of the supporting mechanisms is the responsibility of the designer. Construction detail can vary for wall cladding. The underlay is detailed as a single line for simplicity and is indicative only. Building paper type and method of installation should comply with underlay manufacturers recommendations and NZBC regulations.

METERBOX SILL
Rev. 1.0 COMMERCIAL VERTICAL CLADDING

Reference CVMD855 Date JAN 2023 Scale 1 : 2

Metdek 855

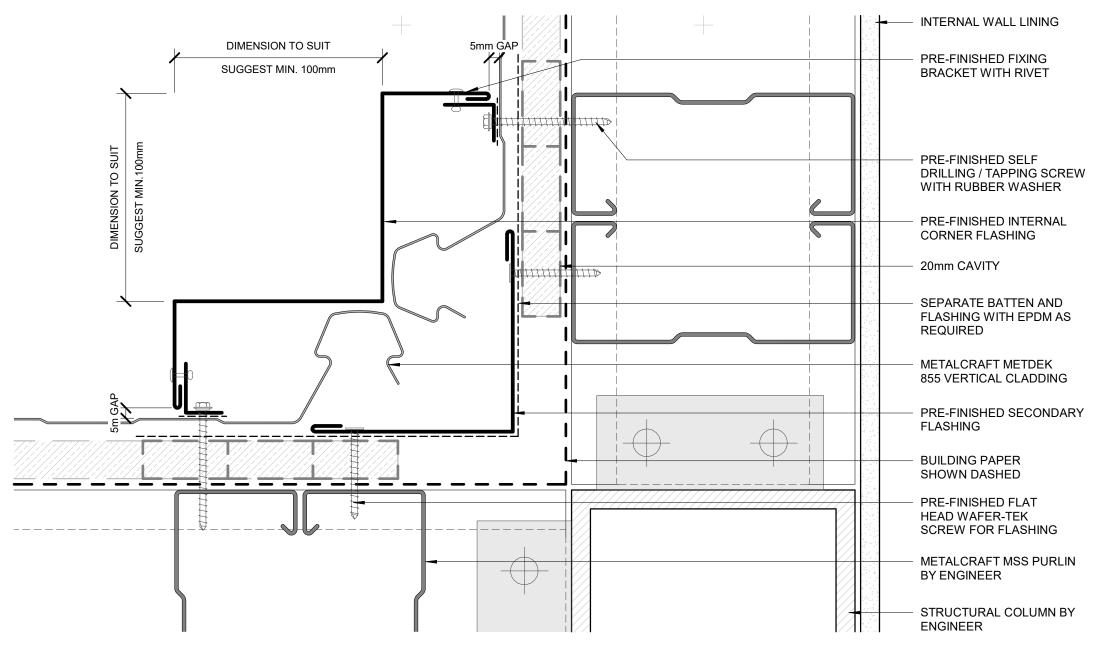
Sheet 13 / 20



The underlay is detailed as a single line for simplicity and is indicative only. Building paper type and method of installation should comply with underlay manufacturers recommendations and

NZBC regulations.

www.metalcraftgroup.co.nz



ROOF AND WALL UNDERLAYS. PLEASE REFER TO NZBC E2/AS1 AND MRM CODE OF PRACTICE VERSION 3.0 /2022.

Metalcraft
Roofing
www.metalcraftgroup.co.nz

- CAVITY SYSTEM FOR VERTICAL CLADDING : 20mm NOMINAL THICK (VERTICALLY DRAINING) HORIZONTAL CAVITY SYSTEM WITH BATTENS AS APPLICABLE TO SUPPORT CLADDINGS & FLASHINGS TO NZBC.

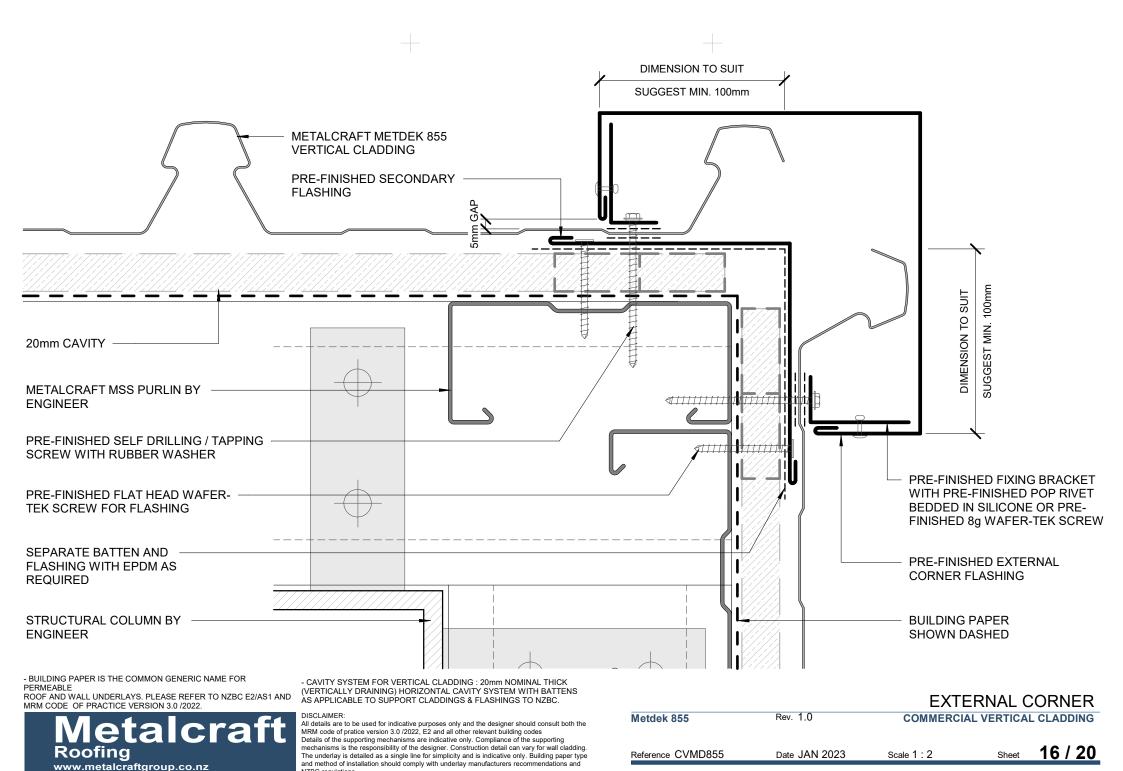
DISCLAIMER:

All details are to be used for indicative purposes only and the designer should consult both the MRM code of pratice version 3.0 /2022, E2 and all other relevant building codes Details of the supporting mechanisms are indicative only. Compliance of the supporting mechanisms is the responsibility of the designer. Construction detail can vary for wall cladding. The underlay is detailed as a single line for simplicity and is indicative only. Building paper type and method of installation should comply with underlay manufacturers recommendations and NZBC regulations.

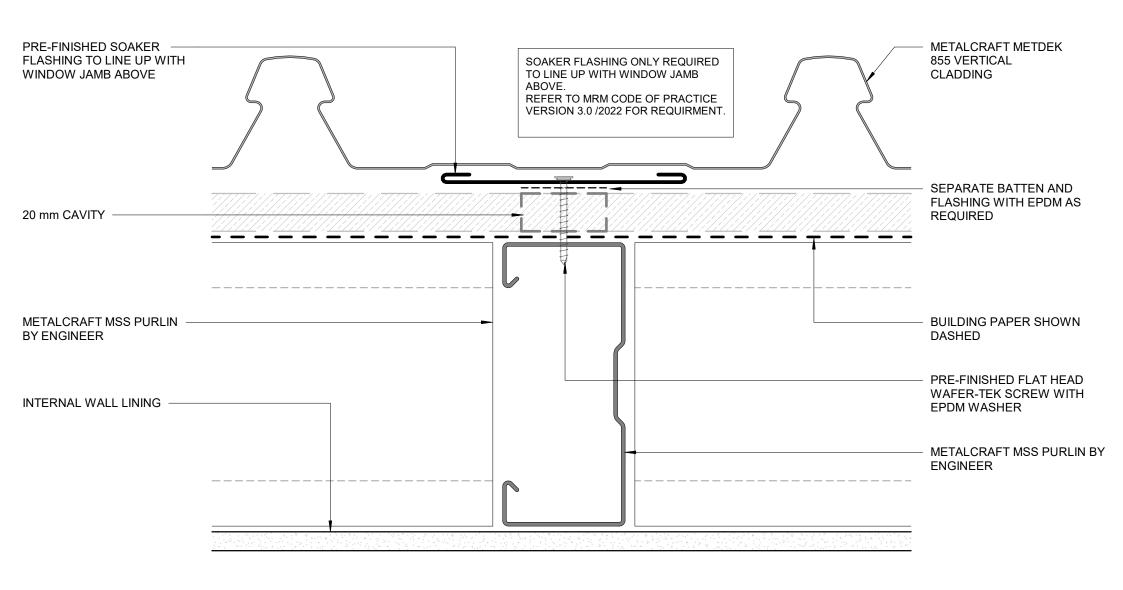
INTERNAL CORNER

Metdek 855 Rev. 1.0 COMMERCIAL VERTICAL CLADDING

Reference CVMD855 Date JAN 2023 Scale 1 : 2 Sheet 15 / 20



NZBC regulations.



ROOF AND WALL UNDERLAYS. PLEASE REFER TO NZBC E2/AS1 AND MRM CODE OF PRACTICE VERSION 3.0 /2022.

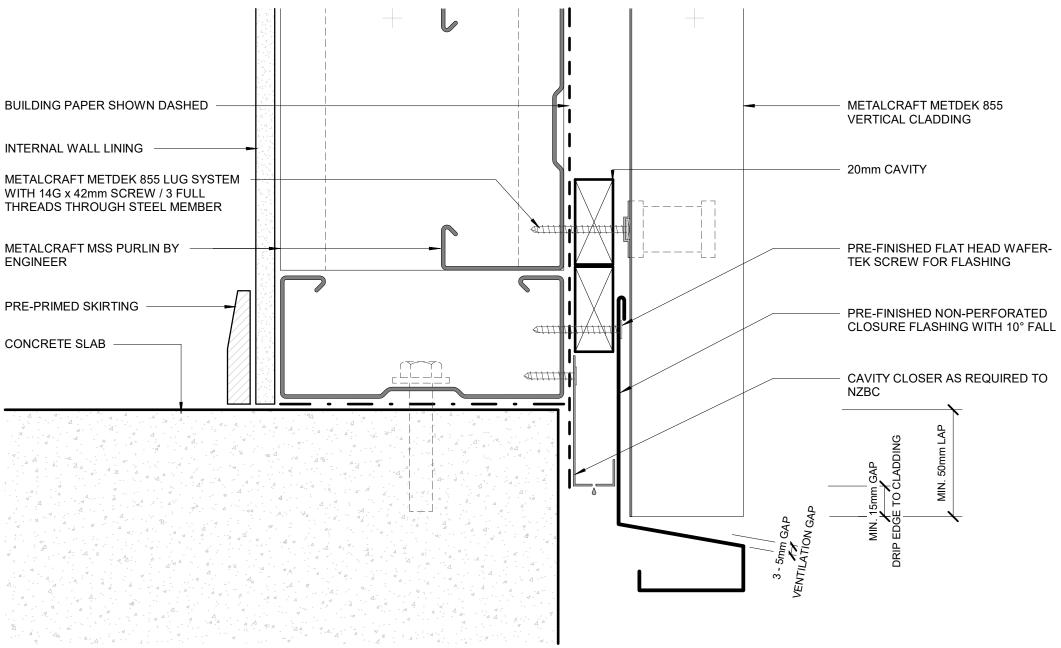


- CAVITY SYSTEM FOR VERTICAL CLADDING : 20mm NOMINAL THICK (VERTICALLY DRAINING) HORIZONTAL CAVITY SYSTEM WITH BATTENS AS APPLICABLE TO SUPPORT CLADDINGS & FLASHINGS TO NZBC.

DISCLAIMER:

All details are to be used for indicative purposes only and the designer should consult both the MRM code of pratice version 3.0 /2022, E2 and all other relevant building codes Details of the supporting mechanisms are indicative only. Compliance of the supporting mechanisms is the responsibility of the designer. Construction detail can vary for wall cladding. The underlay is detailed as a single line for simplicity and is indicative only. Building paper type and method of installation should comply with underlay manufacturers recommendations and NZBC regulations.

		SOAKER FLASHING			
Metdek 855	Rev. 1.0	COMMERCIAL VERTICAL CLADDING			
Reference CVMD855	Date JAN 2023	Scale 1 : 2	Sheet	17 / 20	



ROOF AND WALL UNDERLAYS. PLEASE REFER TO NZBC E2/AS1 AND MRM CODE OF PRACTICE VERSION 3.0 /2022.

Metalcraft
Roofing
www.metalcraftgroup.co.nz

- CAVITY SYSTEM FOR VERTICAL CLADDING : 20mm NOMINAL THICK (VERTICALLY DRAINING) HORIZONTAL CAVITY SYSTEM WITH BATTENS AS APPLICABLE TO SUPPORT CLADDINGS & FLASHINGS TO NZBC.

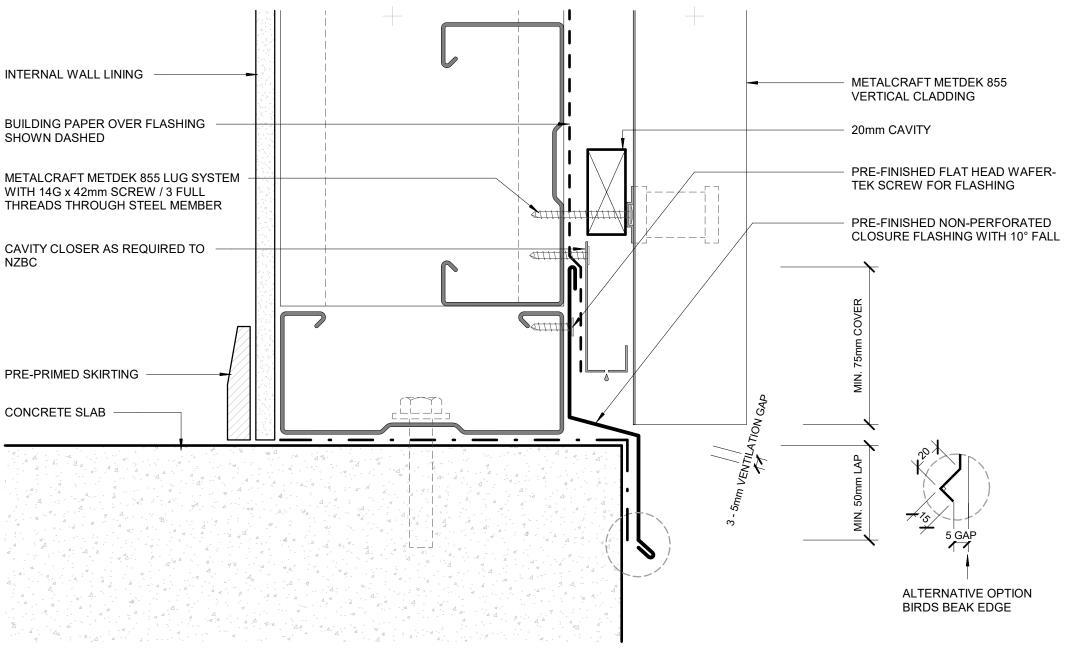
DISCLAIMER:

All details are to be used for indicative purposes only and the designer should consult both the MRM code of pratice version 3.0 /2022, E2 and all other relevant building codes Details of the supporting mechanisms are indicative only. Compliance of the supporting mechanisms is the responsibility of the designer. Construction detail can vary for wall cladding. The underlay is detailed as a single line for simplicity and is indicative only. Building paper type and method of installation should comply with underlay manufacturers recommendations and NZBC regulations.

BOTTOM OF CLADDING (FLUSH)

Metdek 855 Rev. 1.0 COMMERCIAL VERTICAL CLADDING

Reference CVMD855 Date JAN 2023 Scale 1 : 2 Sheet 18 / 20



ROOF AND WALL UNDERLAYS. PLEASE REFER TO NZBC E2/AS1 AND MRM CODE OF PRACTICE VERSION 3.0 /2022.

Metalcraft
Roofing
www.metalcraftgroup.co.nz

- CAVITY SYSTEM FOR VERTICAL CLADDING: 20mm NOMINAL THICK (VERTICALLY DRAINING) HORIZONTAL CAVITY SYSTEM WITH BATTENS AS APPLICABLE TO SUPPORT CLADDINGS & FLASHINGS TO NZBC.

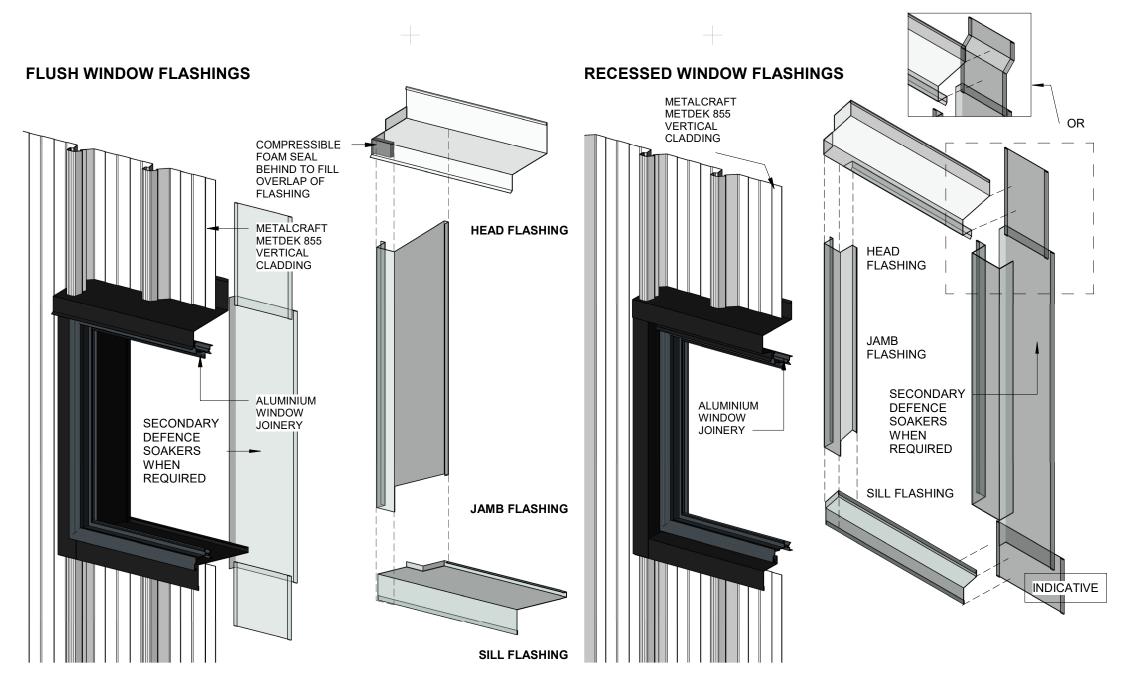
DISCLAIMER:

All details are to be used for indicative purposes only and the designer should consult both the MRM code of pratice version 3.0 /2022, E2 and all other relevant building codes Details of the supporting mechanisms are indicative only. Compliance of the supporting mechanisms is the responsibility of the designer. Construction detail can vary for wall cladding. The underlay is detailed as a single line for simplicity and is indicative only. Building paper type and method of installation should comply with underlay manufacturers recommendations and NZBC regulations.

BOTTOM OF CLADDING (RECESSED)

Metdek 855 Rev. 1.0 COMMERCIAL VERTICAL CLADDING

Reference CVMD855 Date JAN 2023 Scale 1 : 2 Sheet 19 / 20





DISCLAIMER:
All details are to be used for indicative purposes only and the designer should consult both the MRM code of pratice version 3.0 /2022, E2 and all other relevant building codes
Details of the supporting mechanisms are indicative only. Compliance of the supporting mechanisms is the responsibility of the designer. Construction detail can vary for wall cladding. The underlay is detailed as a single line for simplicity and is indicative only. Building paper type and method of installation should comply with underlay manufacturers recommendations and NZBC regulations.

3D WINDOW FLASHINGS

Metdek 855 Rev. 1.0 COMMERCIAL VERTICAL CLADDING

20 / 20 Reference CVMD855 Date JAN 2023