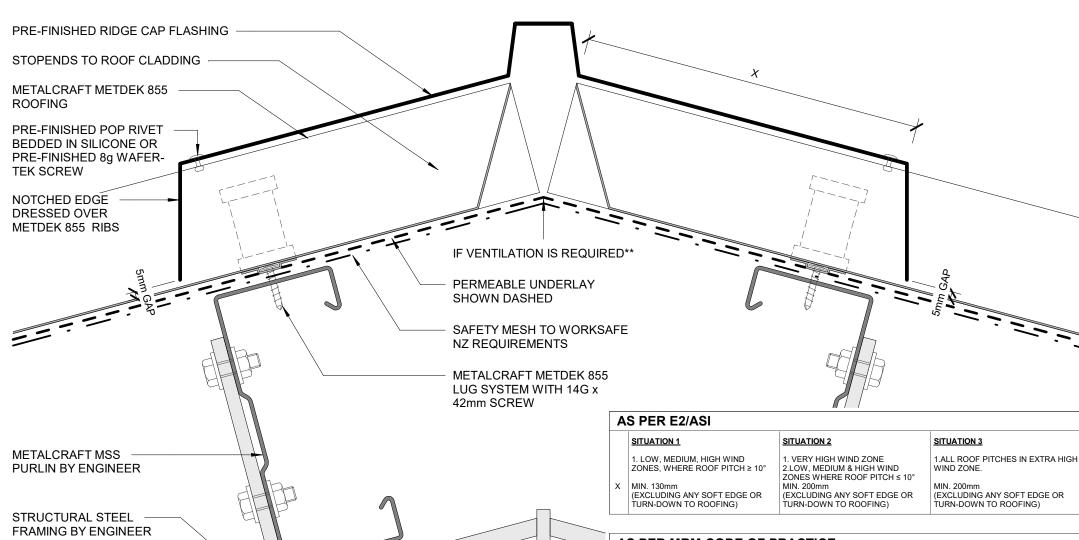
Metdek 855

COMMERCIAL ROOFING

<u>DETAIL LIST</u>		Revision	<u>Date</u>
00 / 18	COVER SHEET		
01 / 18	RIDGE WITH PROFILED APEX	1.0	JAN 2023
02 / 18	RIDGE WITH NON PROFILED APEX	1.0	JAN 2023
03 / 18	RIDGE VENT	1.0	JAN 2023
04 / 18	SAWTOOTH RIDGE	1.0	JAN 2023
05 / 18	INTERNAL GUTTER	1.0	JAN 2023
06 / 18	FLUSH EAVE WITH EXTERNAL GUTTER BRACKET	1.0	JAN 2023
07 / 18	FLUSH EAVE WITH PAN FIXED GUTTER	1.0	JAN 2023
08 / 18	BARGE WITH PROFILED CLADDING	1.0	JAN 2023
09 / 18	BARGE OVERHANG	1.0	JAN 2023
10 / 18	PARAPET WITH TRANSVERSE APRON	1.0	JAN 2023
11 / 18	TRANSVERSE APRON	1.0	JAN 2023
12 / 18	PARALLEL APRON	1.0	JAN 2023
13 / 18	PARALLEL HIDDEN GUTTER	1.0	JAN 2023
14 / 18	PARALLEL HIDDEN GUTTER (2 PART FLASHING)	1.0	JAN 2023
15 / 18	ROOF STEP	1.0	JAN 2023
16 / 18	TRANSLUCENT SHEETS - LONG SECTION	1.0	JAN 2023
17 / 18	TRANSLUCENT SHEETS - CROSS	1.0	JAN 2023
18 / 18	3D TRANSLUCENT SHEETS	1.0	JAN 2023





**E2/ASI NO LONGER PREVENTS VENTILATION OF INSULATED SPACES. REFER TECHNICAL BULLETIN: VENTILATION OF ROOF SPACES

www.metalcraftgroup.co.nz

etalcraft

* - PLEASE REFER TO MRM CODE OF PRACTICE VERSION 3.0 /2022 AS MINIMUM PITCH WILL INCREASE DEPENDING ON DEFLECTION AND RAINWATER

DISCLAIMER:

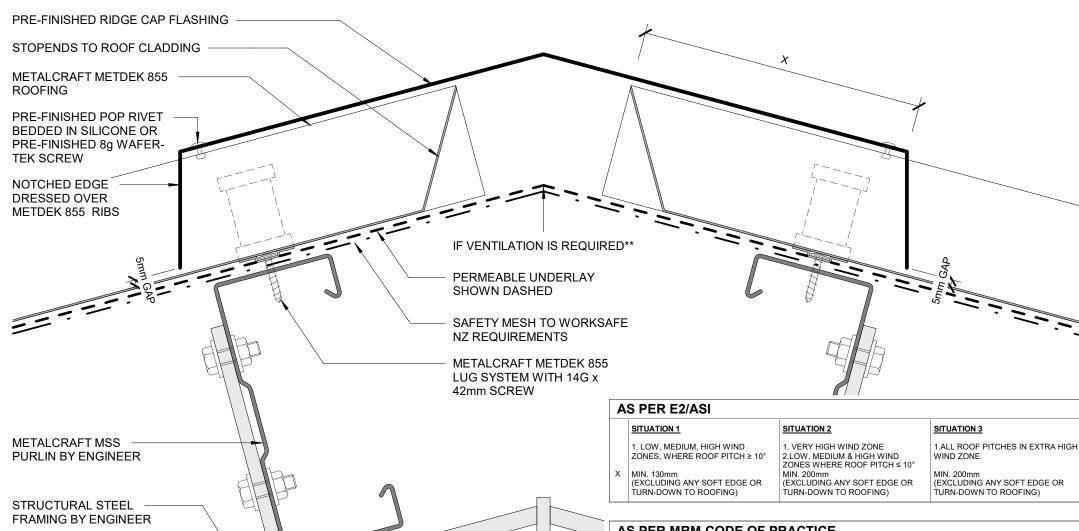
All details are to be used for indicative purposes only and the designer should consult both the MRM code of pratice version 3.0 /2022, E2 and all other relevant building codes Details of the supporting mechanisms are indicative only. Compliance of the supporting mechanisms is the responsibility of the designer. Construction detail can vary for wall cladding. The underlay is detailed as a single line for simplicity and is indicative only. Building paper type and method of installation should comply with underlay manufacturers recommendations and NZBC regulations.

AS PER MRM CODE OF PRACTICE

RIDGE WITH PROFILED APEX

Metdek 855 Rev. 1.0 COMMERCIAL ROOFING

Reference CRMD855 Date JAN 2023 Scale 1 : 2 Sheet **01 / 18**



**E2/ASI NO LONGER PREVENTS VENTILATION OF INSULATED SPACES. REFER TECHNICAL BULLETIN: VENTILATION OF ROOF SPACES

www.metalcraftgroup.co.nz

etalcraft

* - PLEASE REFER TO MRM CODE OF PRACTICE VERSION 3.0 /2022 AS MINIMUM PITCH WILL INCREASE DEPENDING ON DEFLECTION AND RAINWATER

DISCLAIMER:

All details are to be used for indicative purposes only and the designer should consult both the MRM code of pratice version 3.0 /2022, E2 and all other relevant building codes Details of the supporting mechanisms are indicative only. Compliance of the supporting mechanisms is the responsibility of the designer. Construction detail can vary for wall cladding. The underlay is detailed as a single line for simplicity and is indicative only. Building paper type and method of installation should comply with underlay manufacturers recommendations and NZBC regulations.

AS PER MRM CODE OF PRACTICE

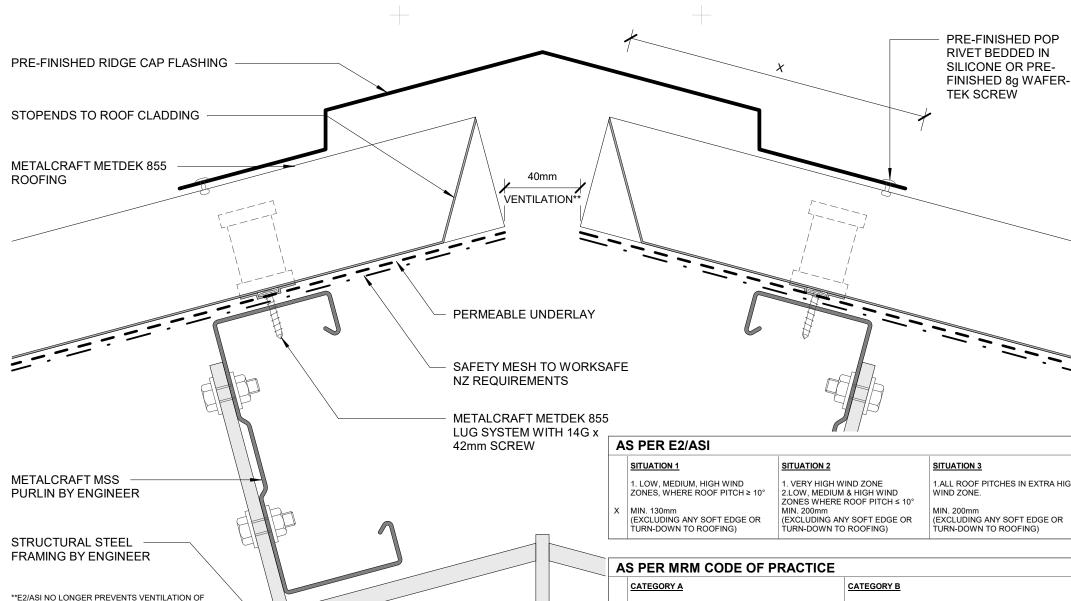
CATEGORY A CATEGORY B 1. NORMAL EXPOSURE

1. EXPOSED (HIGHER RISK) & WIND LOAD EXCEEDS 1.5 kPa. 2. ROOF PITCH <10° 2. ROOF PITCH >10°

MIN. 130mm MIN. 200mm

RIDGE WITH NON PROFILED APEX

Metdek 855 **COMMERCIAL ROOFING** Rev. 1.0



- BUILDING PAPER IS THE COMMON GENERIC NAME FOR PERMEABLE

INSULATED SPACES. REFER TECHNICAL BULLETIN:

VENTILATION OF ROOF SPACES

ROOF AND WALL UNDERLAYS. PLEASE REFER TO NZBC E2/AS1 AND MRM CODE OF PRACTICE VERSION 3.0 /2022.

www.metalcraftgroup.co.nz

* - PLEASE REFER TO MRM CODE OF PRACTICE VERSION 3.0 /2022 AS MINIMUM PITCH WILL INCREASE DEPENDING ON DEFLECTION AND RAINWATER

DISCLAIMER:

All details are to be used for indicative purposes only and the designer should consult both the MRM code of pratice version 3.0 /2022, E2 and all other relevant building codes Details of the supporting mechanisms are indicative only. Compliance of the supporting mechanisms is the responsibility of the designer. Construction detail can vary for wall cladding. The underlay is detailed as a single line for simplicity and is indicative only. Building paper type and method of installation should comply with underlay manufacturers recommendations and NZBC regulations.

1.ALL ROOF PITCHES IN EXTRA HIGH WIND ZONE.

(EXCLUDING ANY SOFT EDGE OR TURN-DOWN TO ROOFING)

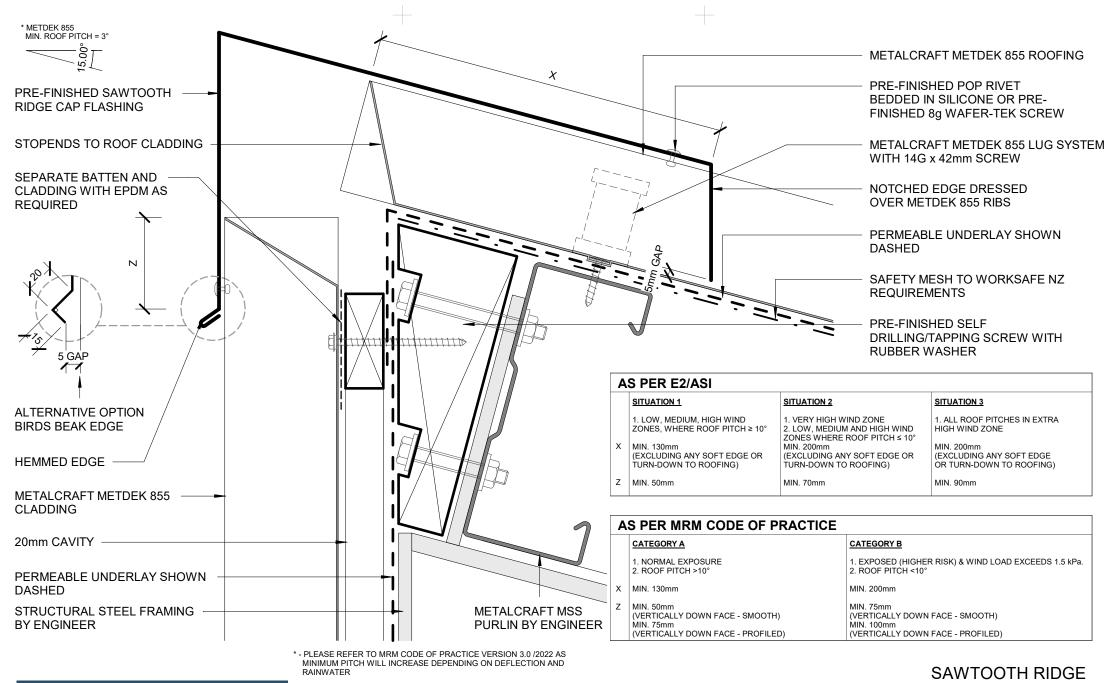
- 1. NORMAL EXPOSURE
- 2. ROOF PITCH >10°
- MIN. 130mm

- 1, EXPOSED (HIGHER RISK) & WIND LOAD EXCEEDS 1.5 kPa.
- 2. ROOF PITCH <10°

MIN. 200mm

RIDGE VENT

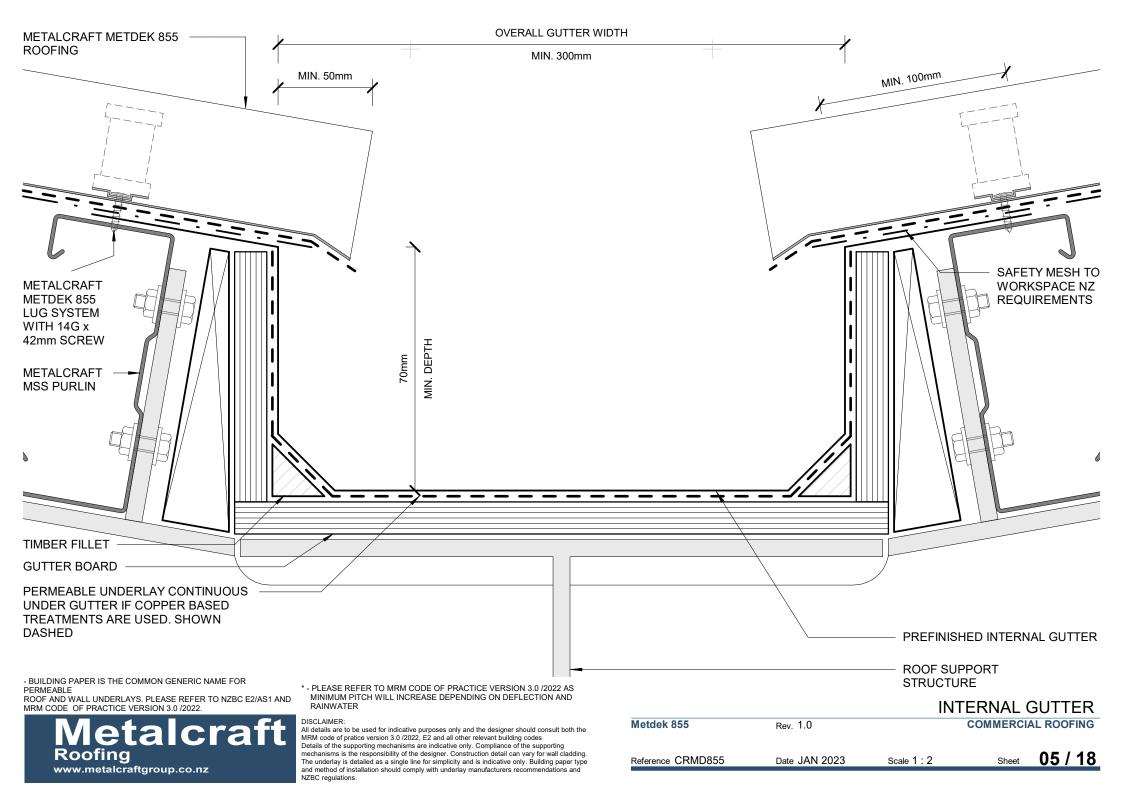
Metdek 855 Rev. 1.0 **COMMERCIAL ROOFING**

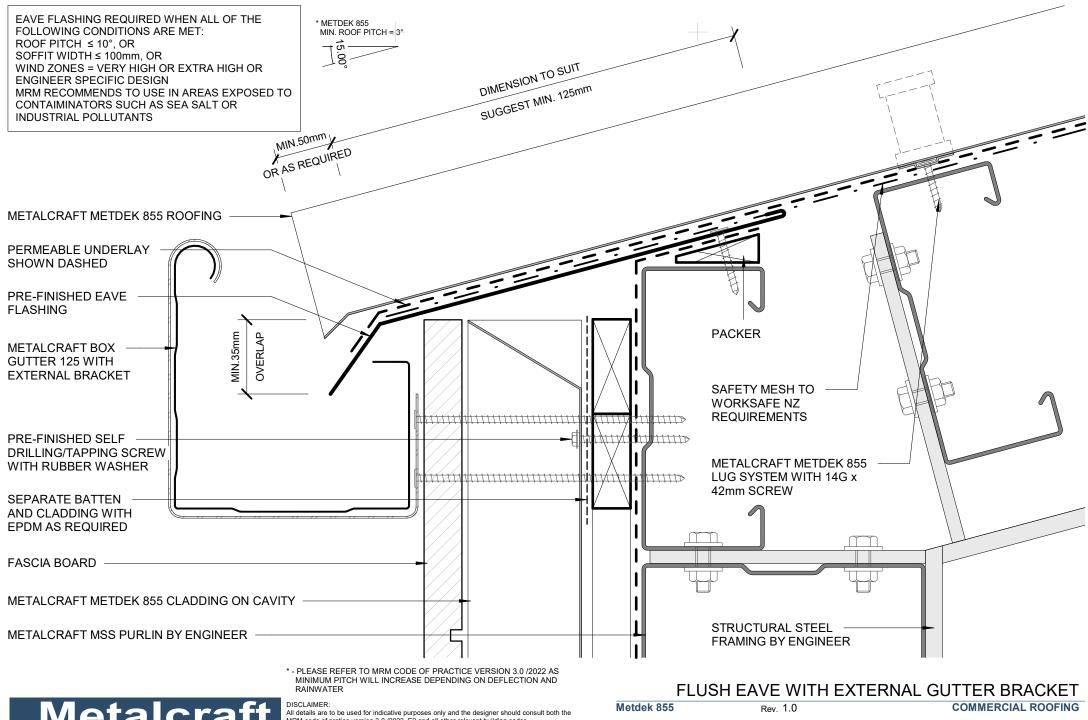


Metalcraft www.metalcraftgroup.co.nz

All details are to be used for indicative purposes only and the designer should consult both the MRM code of pratice version 3.0 (2022, E2 and all other relevant building codes Details of the supporting mechanisms are indicative only. Compliance of the supporting mechanisms is the responsibility of the designer. Construction detail can vary for wall cladding. The underlay is detailed as a single line for simplicity and is indicative only. Building paper type and method of installation should comply with underlay manufacturers recommendations and NZBC regulations.

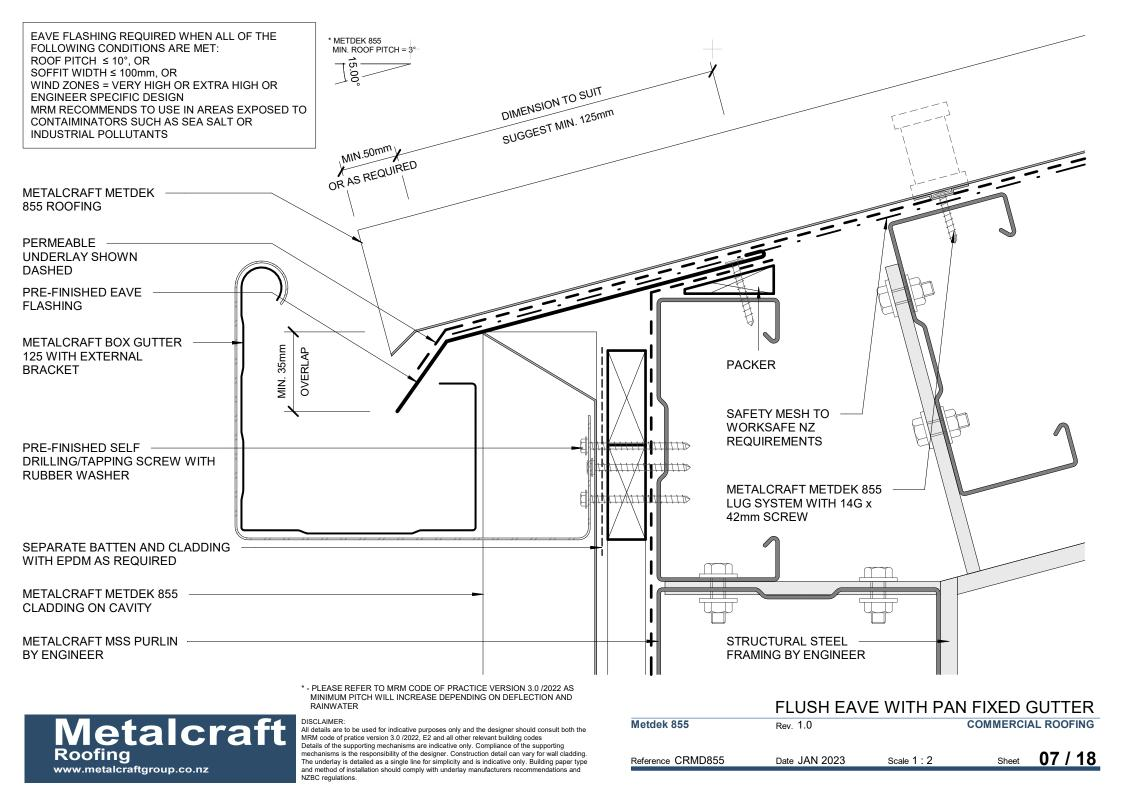
Metdek 855 **COMMERCIAL ROOFING** Rev. 1.0

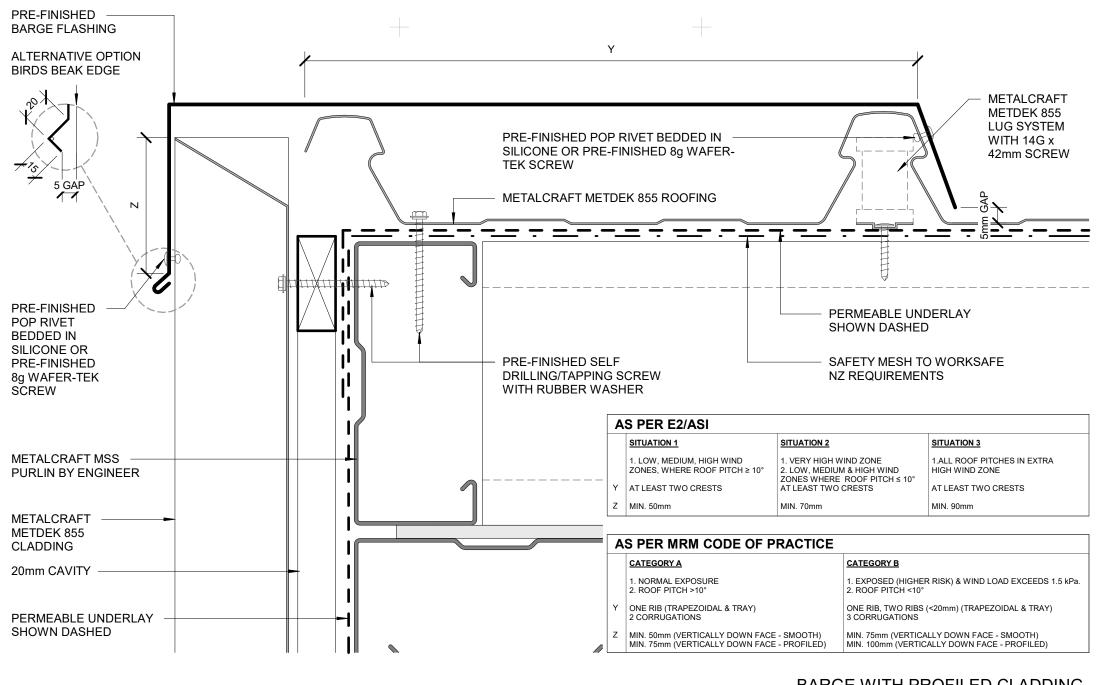




Metalcraft www.metalcraftgroup.co.nz

All details are to be used for indicative purposes only and the designer should consult both the MRM code of pratice version 3.0 (2022, E2 and all other relevant building codes Details of the supporting mechanisms are indicative only. Compliance of the supporting mechanisms is the responsibility of the designer. Construction detail can vary for wall cladding. The underlay is detailed as a single line for simplicity and is indicative only. Building paper type and method of installation should comply with underlay manufacturers recommendations and NZBC regulations.



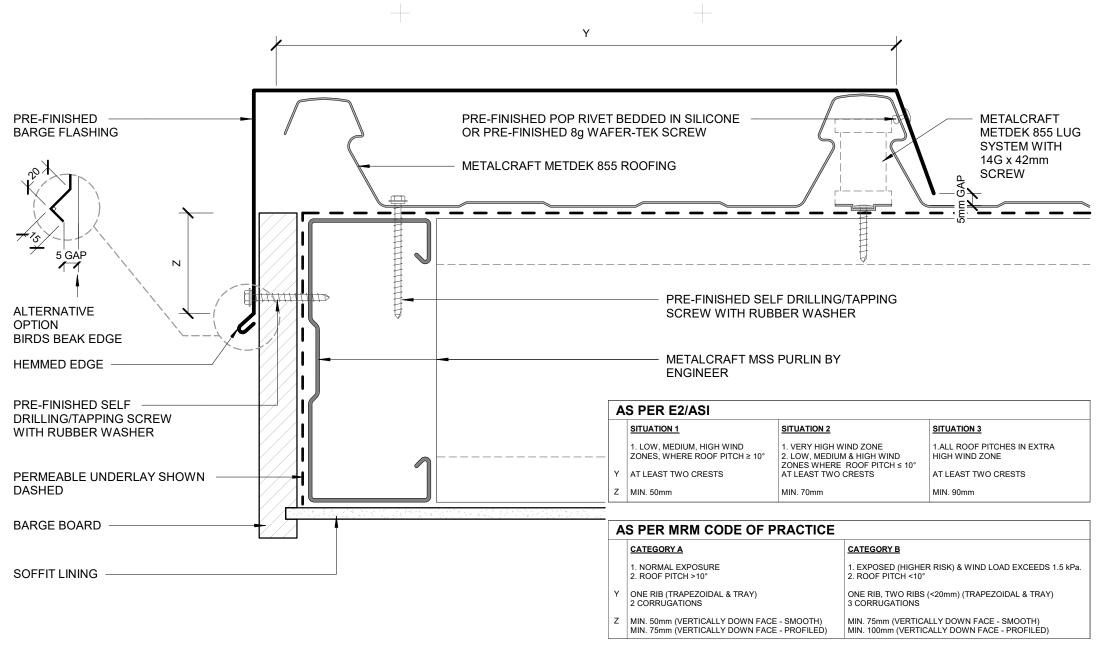


Metalcraft www.metalcraftgroup.co.nz

DISCLAIMER:
All details are to be used for indicative purposes only and the designer should consult both the MRM code of pratice version 3.0 /2022, E2 and all other relevant building codes
Details of the supporting mechanisms are indicative only. Compliance of the supporting mechanisms is the responsibility of the designer. Construction detail can vary for wall cladding. The underlay is detailed as a single line for simplicity and is indicative only. Building paper type and method of installation should comply with underlay manufacturers recommendations and NZBC regulations.

BARGE WITH PROFILED CLADDING

Metdek 855 **COMMERCIAL ROOFING** Rev. 1.0



Metalcraft Roofing www.metalcraftgroup.co.nz

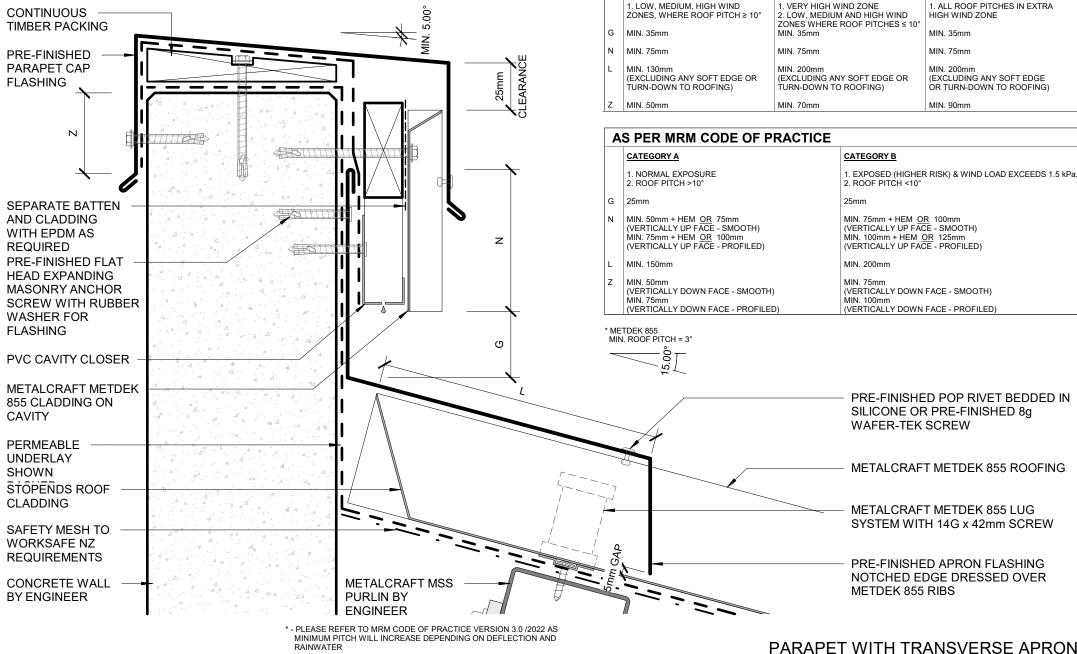
DISCLAIMER:

All details are to be used for indicative purposes only and the designer should consult both the MRM code of pratice version 3.0 /2022, E2 and all other relevant building codes Details of the supporting mechanisms are indicative only. Compliance of the supporting mechanisms is the responsibility of the designer. Construction detail can vary for wall cladding. The underlay is detailed as a single line for simplicity and is indicative only. Building paper type and method of installation should comply with underlay manufacturers recommendations and NZBC regulations.

BARGE OVERHANG

Metdek 855 Rev. 1.0 COMMERCIAL ROOFING

Reference CRMD855 Date JAN 2023 Scale 1 : 2 Sheet **09 / 18**



AS PER E2/ASI **SITUATION 1**

SITUATION 2

SITUATION 3

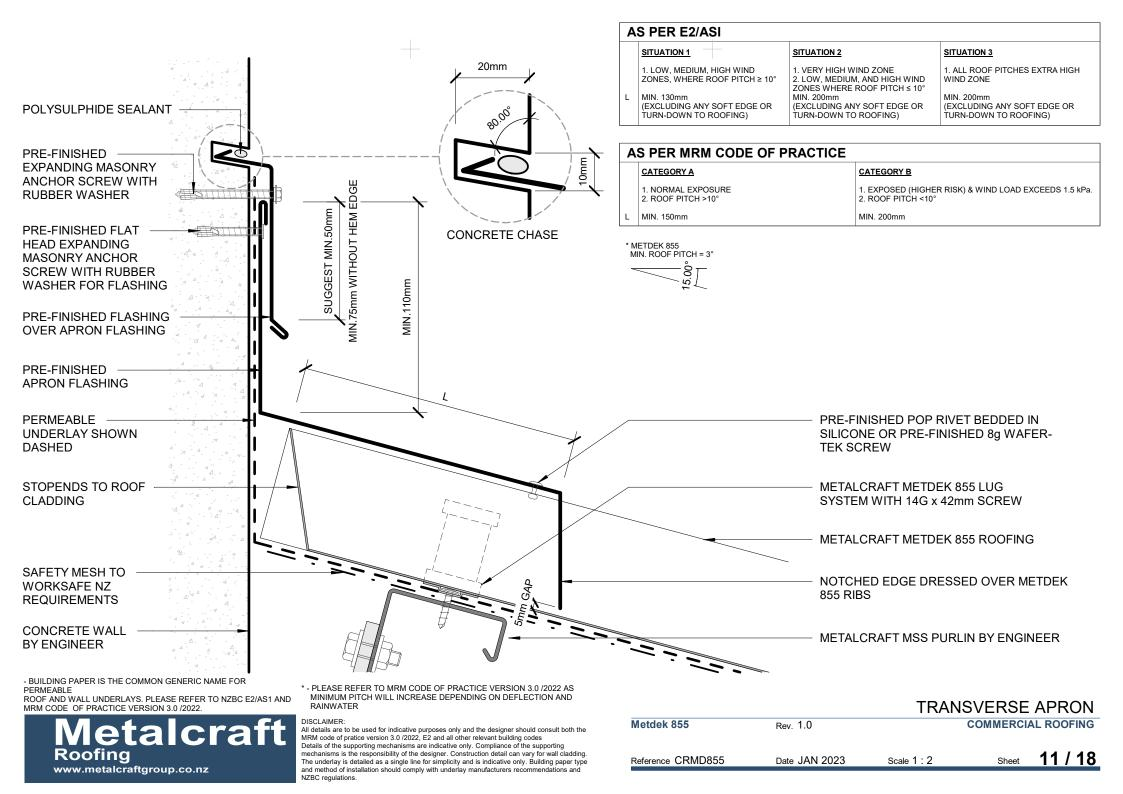
Metalcraft www.metalcraftgroup.co.nz

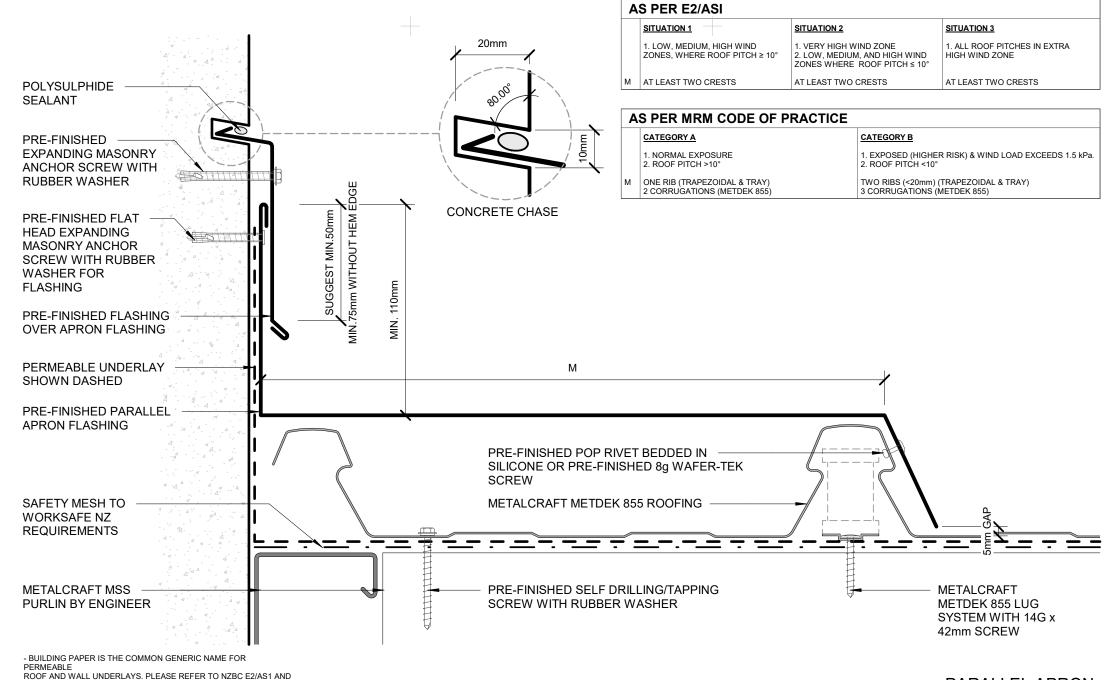
DISCLAIMER:

All details are to be used for indicative purposes only and the designer should consult both the MRM code of pratice version 3.0 /2022, E2 and all other relevant building codes Details of the supporting mechanisms are indicative only. Compliance of the supporting mechanisms is the responsibility of the designer. Construction detail can vary for wall cladding. The underlay is detailed as a single line for simplicity and is indicative only. Building paper type and method of installation should comply with underlay manufacturers recommendations and NZBC regulations.

Metdek 855 **COMMERCIAL ROOFING** Rev. 1.0

Reference CRMD855 Date JAN 2023 Scale 1:2 10 / 18





Metalcraft
Roofing

www.metalcraftgroup.co.nz

DISCLAIMER:

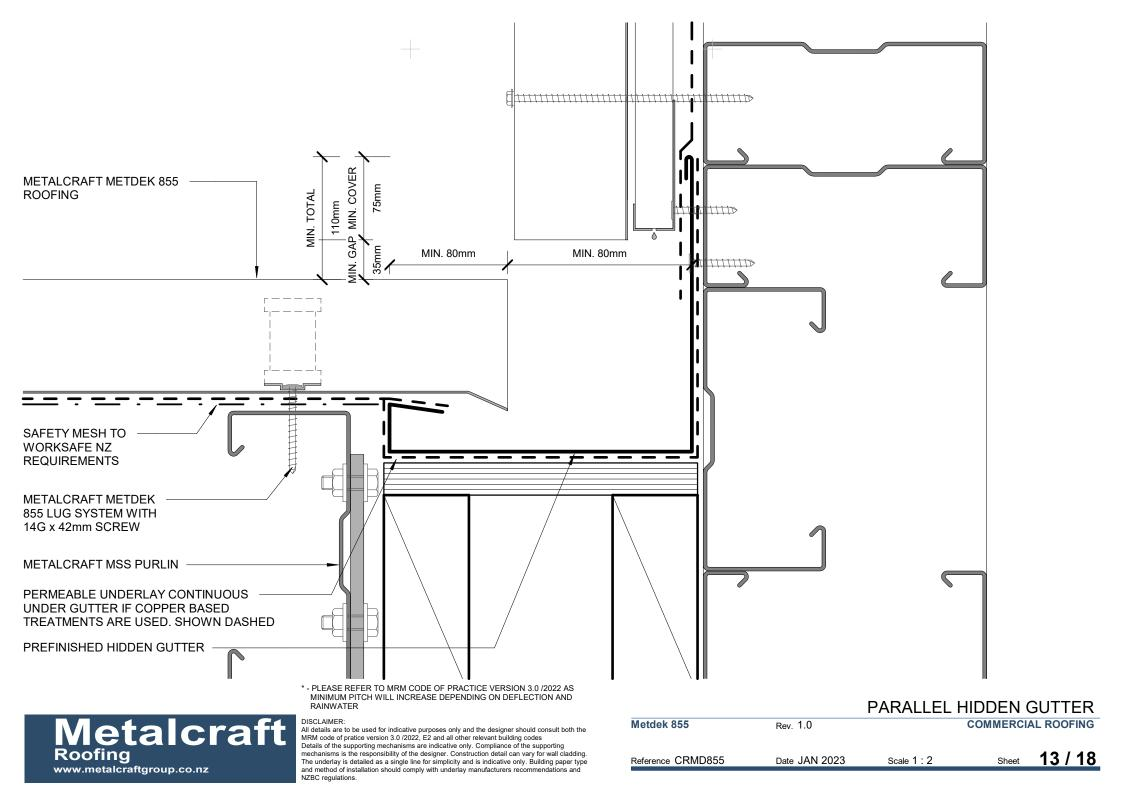
All details are to be used for indicative purposes only and the designer should consult both the MRM code of pratice version 3.0 /2022, E2 and all other relevant building codes Details of the supporting mechanisms are indicative only. Compliance of the supporting mechanisms is the responsibility of the designer. Construction detail can vary for wall cladding. The underlay is detailed as a single line for simplicity and is indicative only. Building paper type and method of installation should comply with underlay manufacturers recommendations and NZBC regulations.

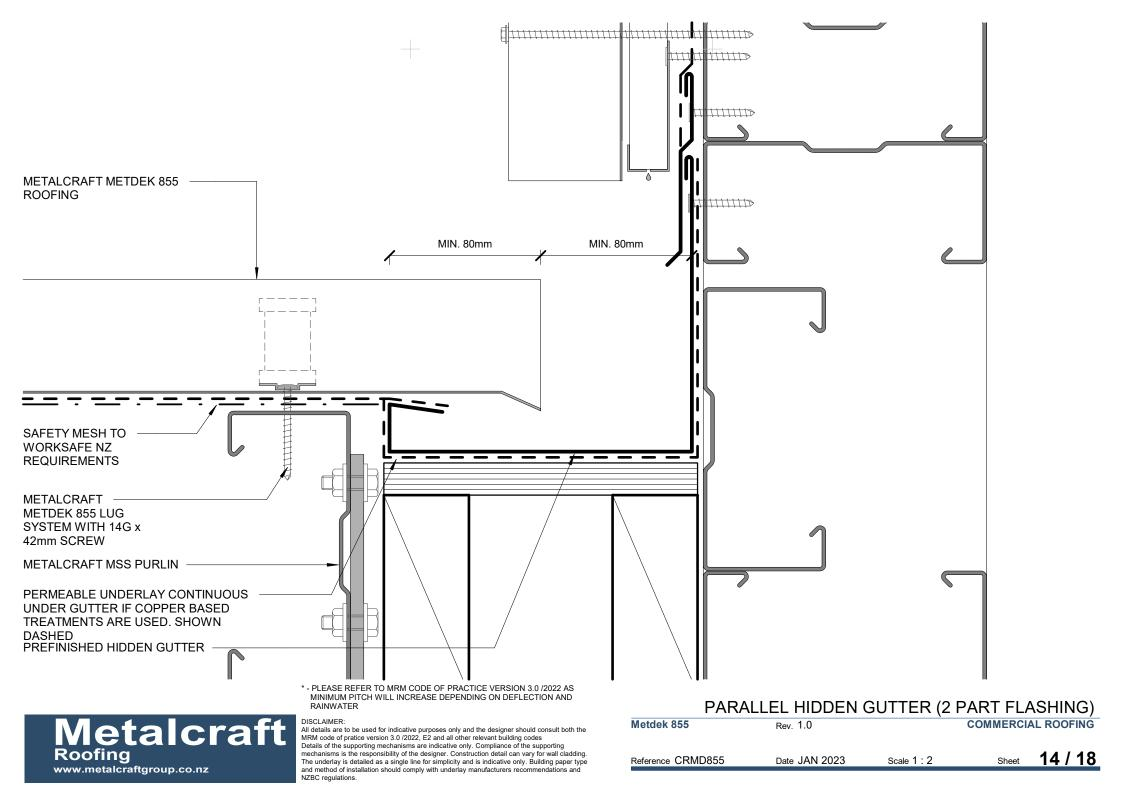
PARALLEL APRON

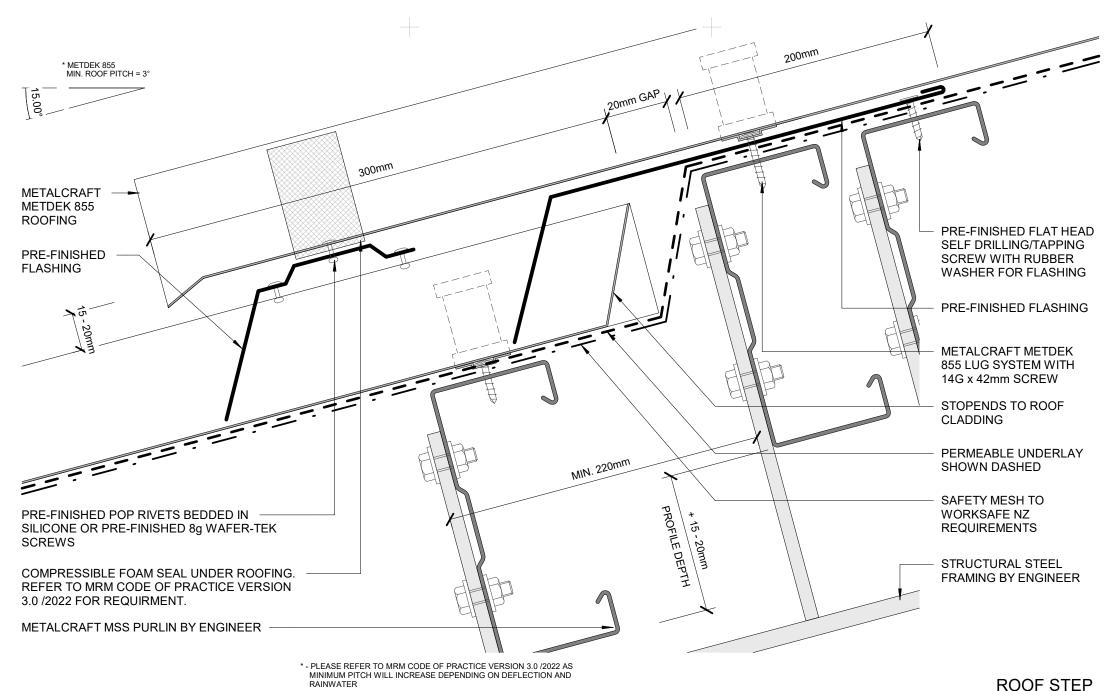
Metdek 855 Rev. 1.0 COMMERCIAL ROOFING

Reference CRMD855 Date JAN 2023 Scale 1:2 Sheet

theet 12 / 18







Metalcraft
Roofing
www.metalcraftgroup.co.nz

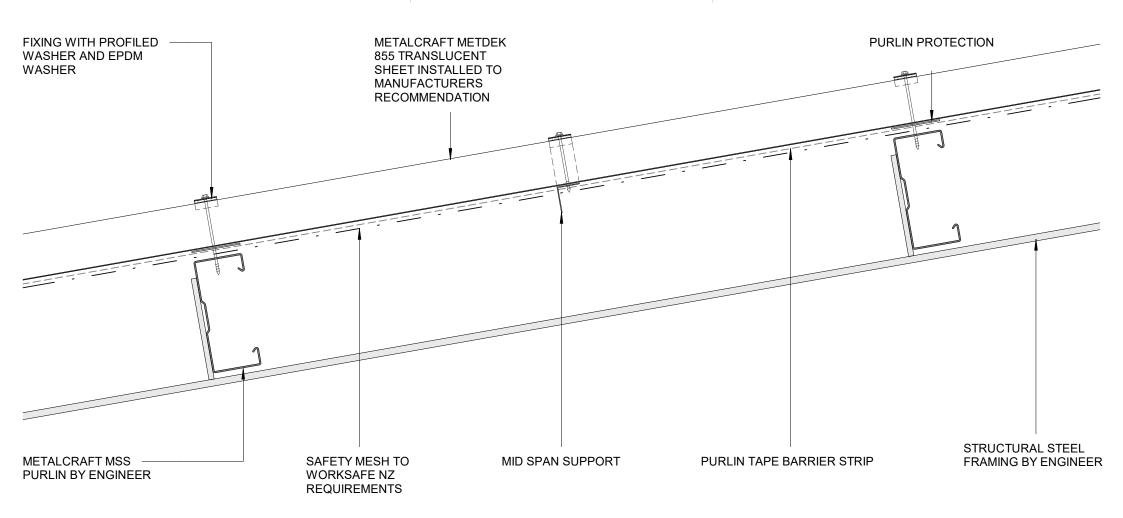
DISCLAIMER:

All details are to be used for indicative purposes only and the designer should consult both the MRM code of pratice version 3.0 /2022, E2 and all other relevant building codes Details of the supporting mechanisms are indicative only. Compliance of the supporting mechanisms is the responsibility of the designer. Construction detail can vary for wall cladding. The underlay is detailed as a single line for simplicity and is indicative only. Building paper type and method of installation should comply with underlay manufacturers recommendations and NZBC regulations.

Metdek 855 Rev. 1.0 COMMERCIAL ROOFING

Reference CRMD855 Date JAN 2023 Scale 1 : 2

Sheet 15 / 18



- BUILDING PAPER IS THE COMMON GENERIC NAME FOR PERMEABLE ROOF AND WALL UNDERLAYS. PLEASE REFER TO NZBC E2/AS1 AND MRM CODE OF PRACTICE VERSION 3.0 /2022.

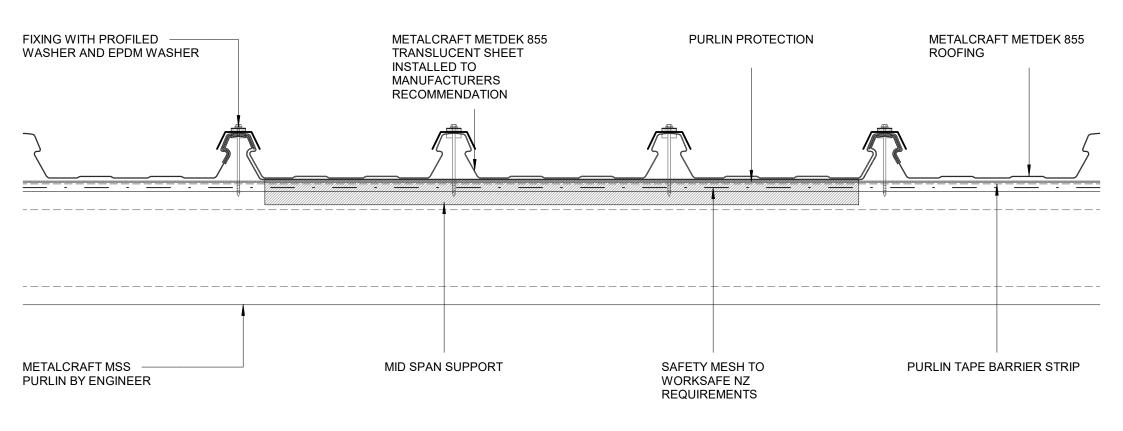


All details are to be used for indicative purposes only and the designer should consult both the MRM code of pratice version 3.0 /2022, E2 and all other relevant building codes Details of the supporting mechanisms are indicative only. Compliance of the supporting mechanisms is the responsibility of the designer. Construction detail can vary for wall cladding. The underlay is detailed as a single line for simplicity and is indicative only. Building paper type and method of installation should comply with underlay manufacturers recommendations and NZBC regulations.

TRANSLUCENT SHEETS - LONG SECTION

Metdek 855 Rev. 1.0 **COMMERCIAL ROOFING**

Sheet 16 / 18 Reference CRMD855 Date JAN 2023 Scale 1 : 5



- BUILDING PAPER IS THE COMMON GENERIC NAME FOR PERMEABLE

ROOF AND WALL UNDERLAYS. PLEASE REFER TO NZBC E2/AS1 AND MRM CODE OF PRACTICE VERSION 3.0 /2022.



* - PLEASE REFER TO MRM CODE OF PRACTICE VERSION 3.0 /2022 AS MINIMUM PITCH WILL INCREASE DEPENDING ON DEFLECTION AND RAINWATER

DISCLAIMER:

All details are to be used for indicative purposes only and the designer should consult both the MRM code of pratice version 3.0 /2022, E2 and all other relevant building codes Details of the supporting mechanisms are indicative only. Compliance of the supporting mechanisms is the responsibility of the designer. Construction detail can vary for wall cladding. The underlay is detailed as a single line for simplicity and is indicative only. Building paper type and method of installation should comply with underlay manufacturers recommendations and NZBC regulations.

TRANSLUCENT SHEETS - CROSS

Scale 1:5

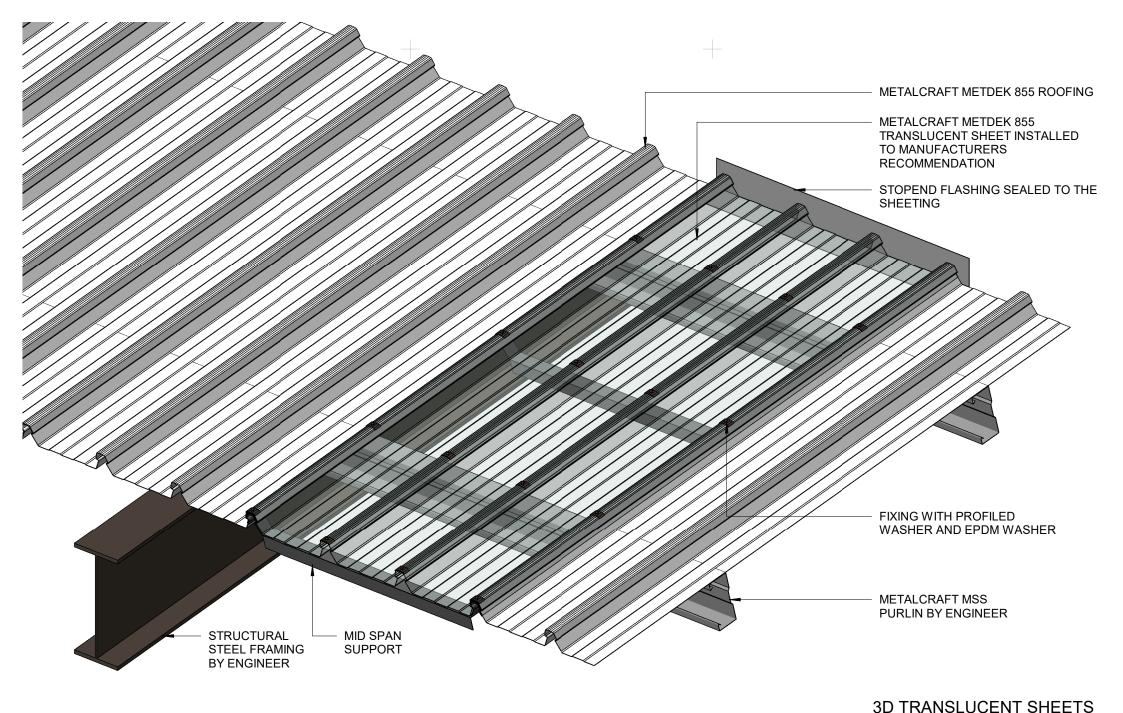
Metdek 855

COMMERCIAL ROOFING

Reference CRMD855 Date JAN 2023

Rev. 1.0

Sheet 17 / 18





DISCLAIMER:
All details are to be used for indicative purposes only and the designer should consult both the MRM code of pratice version 3.0/2022, E2 and all other relevant building codes Details of the supporting mechanisms are indicative only. Compliance of the supporting mechanisms is the responsibility of the designer. Construction detail can vary for wall cladding. The underlay is detailed as a single line for simplicity and is indicative only. Building paper type and method of installation should comply with underlay manufacturers recommendations and

Metdek 855 **COMMERCIAL ROOFING** Rev. 1.0

Sheet 18 / 18 Reference CRMD855 Date JAN 2023