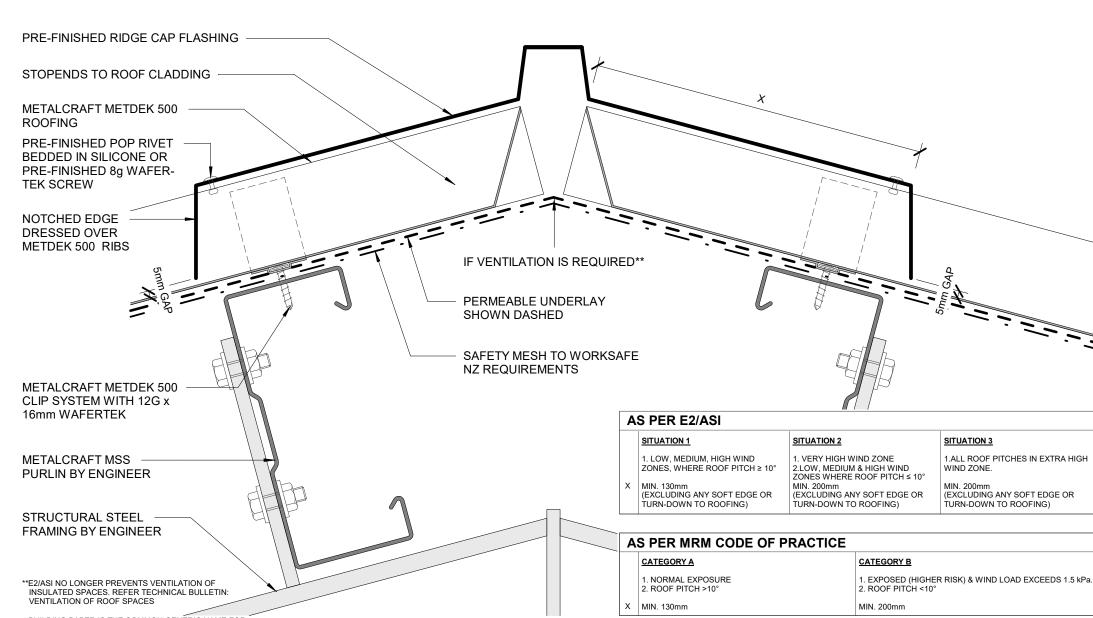
# Metdek 500

## **COMMERCIAL ROOFING**

<u>DETAIL LIST</u>		<u>Revision</u>	<u>Date</u>
00 / 18	COVER SHEET		
01 / 18	RIDGE WITH PROFILED APEX	1.0	JAN 2023
02 / 18	RIDGE WITH NON PROFILED APEX	1.0	JAN 2023
03 / 18	RIDGE VENT	1.0	JAN 2023
04 / 18	SAWTOOTH RIDGE	1.0	JAN 2023
05 / 18	INTERNAL GUTTER	1.0	JAN 2023
06 / 18	FLUSH EAVE WITH EXTERNAL GUTTER BRACKET	1.0	JAN 2023
07 / 18	FLUSH EAVE WITH PAN FIXED GUTTER	1.0	JAN 2023
08 / 18	BARGE WITH PROFILED CLADDING	1.0	JAN 2023
09 / 18	BARGE OVERHANG	1.0	JAN 2023
10 / 18	PARAPET WITH TRANSVERSE APRON	1.0	JAN 2023
11 / 18	TRANSVERSE APRON	1.0	JAN 2023
12 / 18	PARALLEL APRON	1.0	JAN 2023
13 / 18	PARALLEL HIDDEN GUTTER	1.0	JAN 2023
14 / 18	PARALLEL HIDDEN GUTTER (2 PART FLASHING)	1.0	JAN 2023
15 / 18	ROOF STEP	1.0	JAN 2023
16 / 18	TRANSLUCENT SHEETS - LONG SECTION	1.0	JAN 2023
17 / 18	TRANSLUCENT SHEETS - CROSS	1.0	JAN 2023
18 / 18	3D TRANSLUCENT SHEETS	1.0	JAN 2023





RIDGE WITH PROFILED APEX

Metdek 500 Rev. 1.0 COMMERCIAL ROOFING

Reference CRMD500 Date JAN 2023 Scale 1 : 2 Sheet **01 / 18** 

- BUILDING PAPER IS THE COMMON GENERIC NAME FOR PERMEABLE

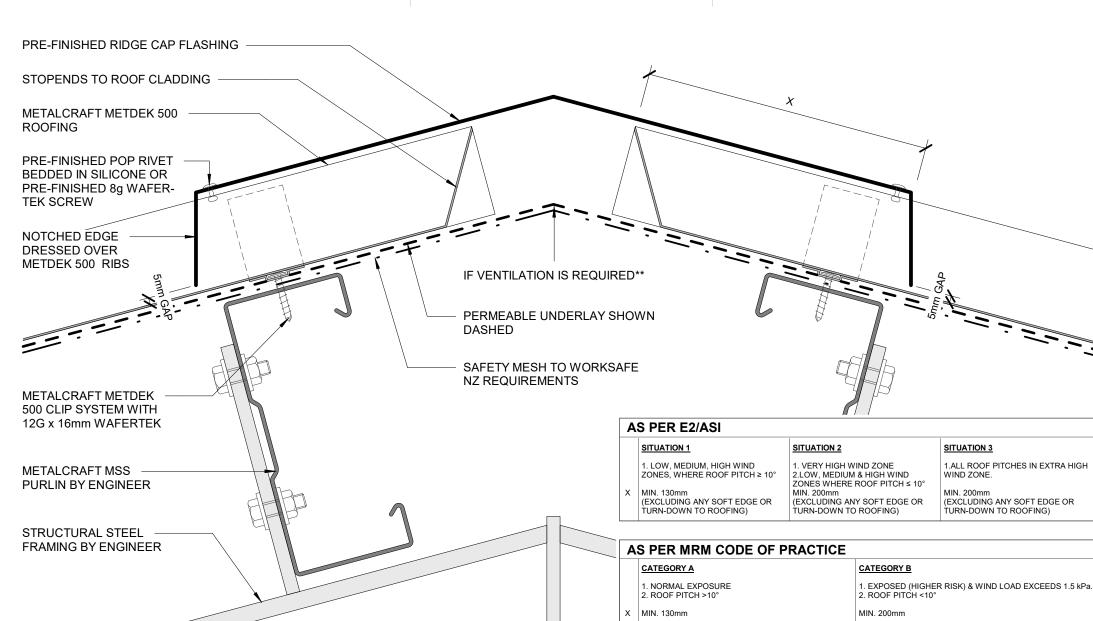
ROOF AND WALL UNDERLAYS. PLEASE REFER TO NZBC E2/AS1 AND MRM CODE OF PRACTICE VERSION 3.0 /2022.

Metalcraft
Roofing
www.metalcraftgroup.co.nz

\* - PLEASE REFER TO MRM CODE OF PRACTICE VERSION 3.0 /2022 AS MINIMUM PITCH WILL INCREASE DEPENDING ON DEFLECTION AND RAINWATER

DISCLAIMER:

All details are to be used for indicative purposes only and the designer should consult both the MRM code of pratice versions 3.0 /2022. E2 and all other relevant building codes Details of the supporting mechanisms are indicative only. Compliance of the supporting mechanisms is the responsibility of the designer. Construction detail can vary for wall cladding. The underlay is detailed as a single line for simplicity and is indicative only. Building paper type and method of installation should comply with underlay manufacturers recommendations and NZBC regulations.



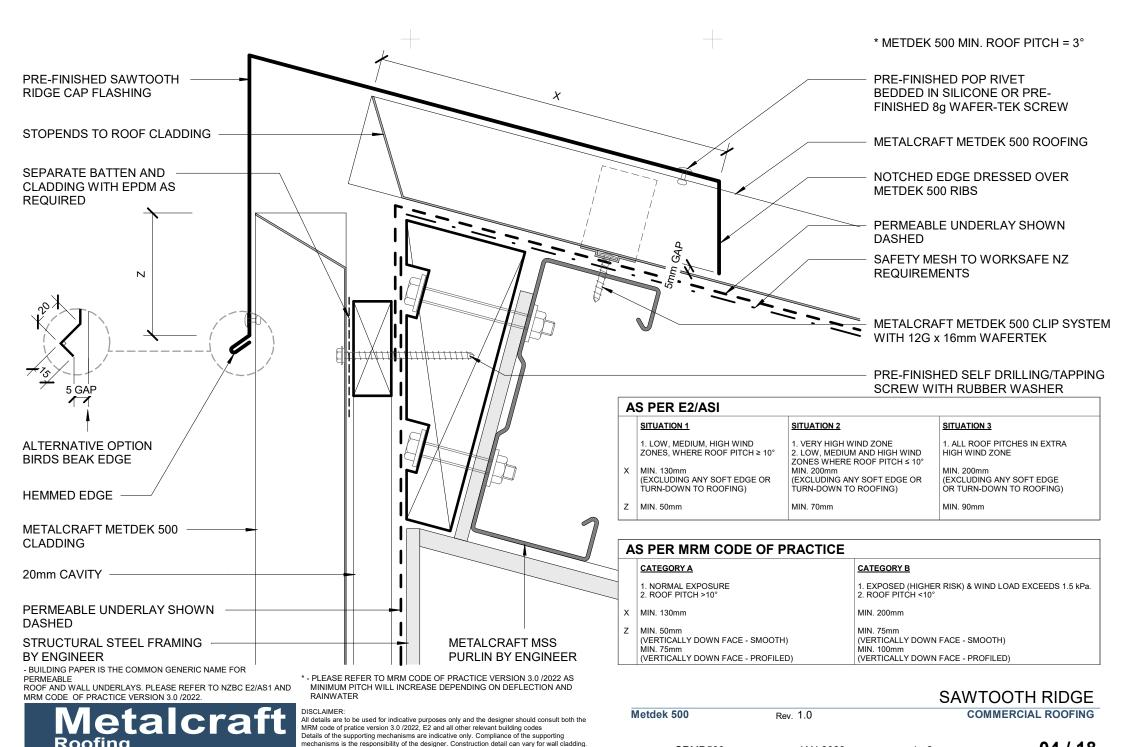
\*\*E2/ASI NO LONGER PREVENTS VENTILATION OF \* - PLEASE REFER TO MRM CODE OF PRACTICE VERSION 3.0 /2022 AS INSULATED SPACES. REFER TECHNICAL BULLETIN: MINIMUM PITCH WILL INCREASE DEPENDING ON DEFLECTION AND RAINWATER

etalcraft www.metalcraftgroup.co.nz

All details are to be used for indicative purposes only and the designer should consult both the MRM code of pratice version 3.0 /2022, E2 and all other relevant building codes Details of the supporting mechanisms are indicative only. Compliance of the supporting mechanisms is the responsibility of the designer. Construction detail can vary for wall cladding. The underlay is detailed as a single line for simplicity and is indicative only. Building paper type and method of installation should comply with underlay manufacturers recommendations and NZBC regulations.

RIDGE WITH NON PROFILED APEX

Metdek 500 **COMMERCIAL ROOFING** Rev. 1.0



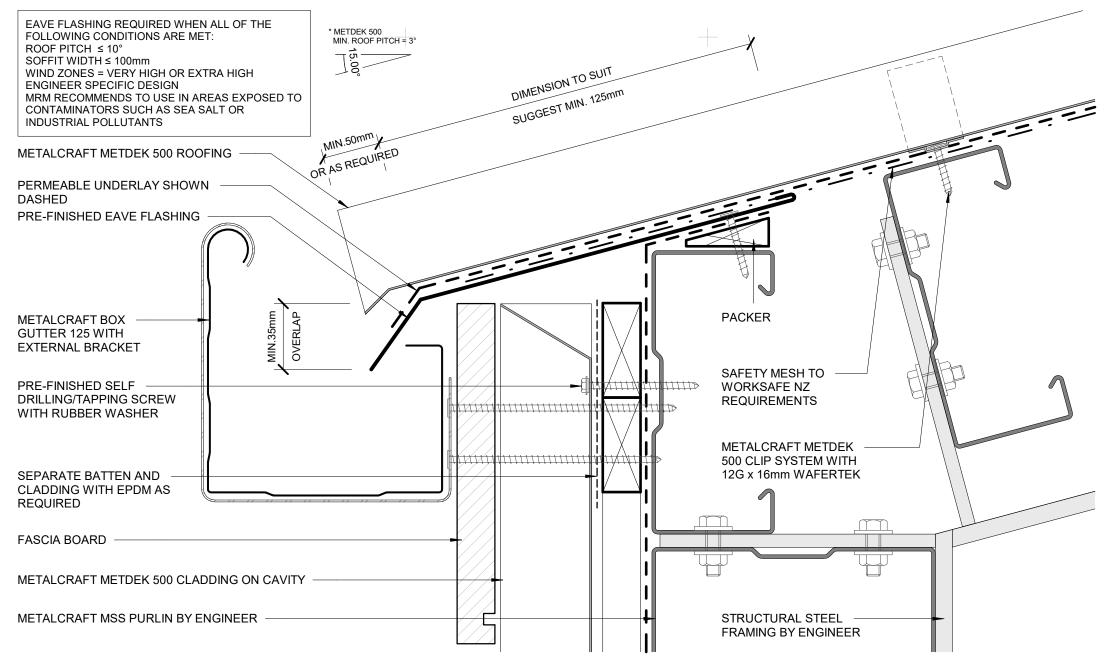
The underlay is detailed as a single line for simplicity and is indicative only. Building paper type

and method of installation should comply with underlay manufacturers recommendations and

NZBC regulations.

www.metalcraftgroup.co.nz

Reference CRMD500 Date JAN 2023 Scale 1 : 2 Sheet **04 / 18** 



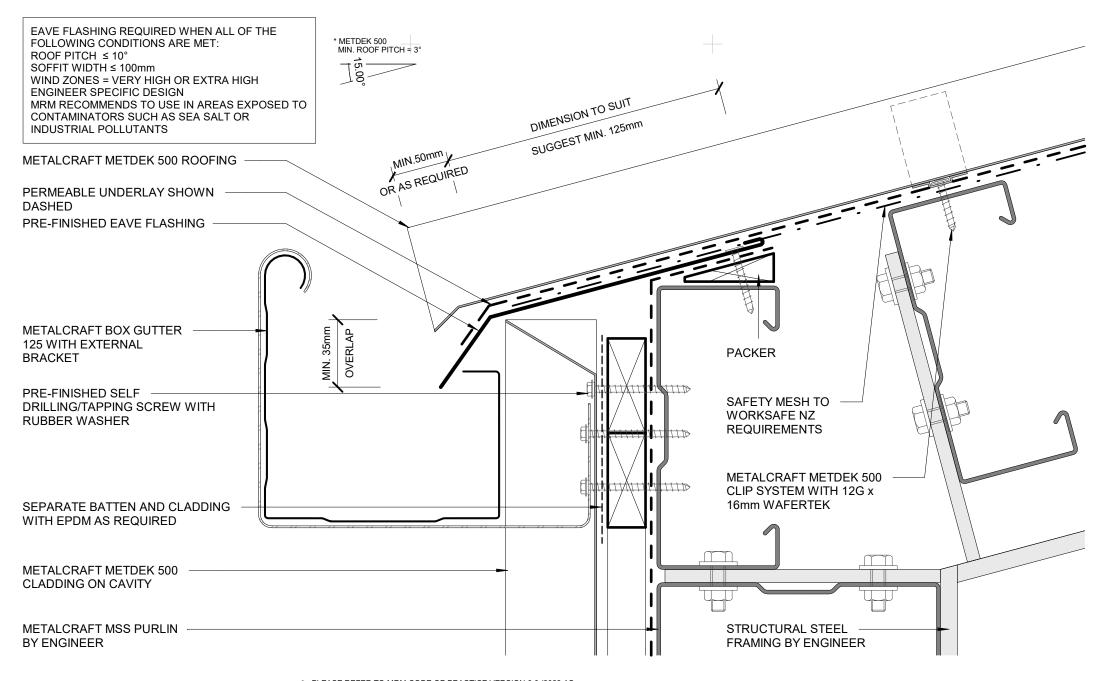
\* - PLEASE REFER TO MRM CODE OF PRACTICE VERSION 3.0 /2022 AS MINIMUM PITCH WILL INCREASE DEPENDING ON DEFLECTION AND RAINWATER

All details are to be used for indicative purposes only and the designer should consult both the MRM code of pratice version 3.0 /2022, E2 and all other relevant building codes Details of the supporting mechanisms are indicative only. Compliance of the supporting mechanisms is the responsibility of the designer. Construction detail can vary for wall cladding. The underlay is detailed as a single line for simplicity and is indicative only. Building paper type and method of installation should comply with underlay manufacturers recommendations and NZBC regulations.

## FLUSH EAVE WITH EXTERNAL GUTTER BRACKET

Metdek 500 **COMMERCIAL ROOFING** Rev. 1.0





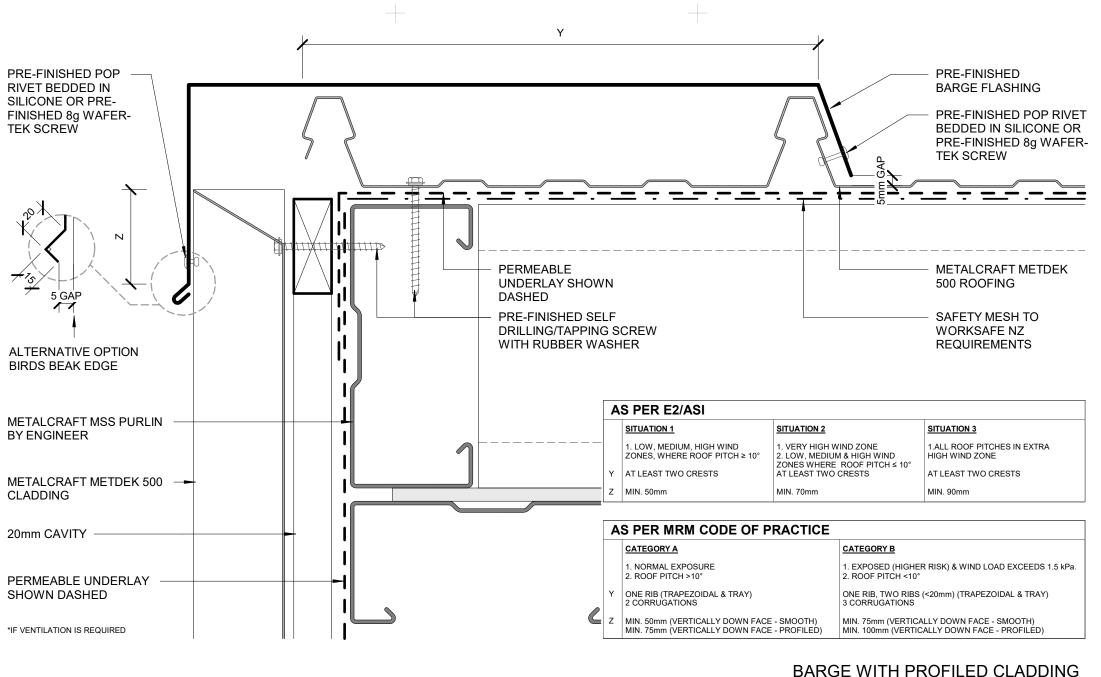
\* - PLEASE REFER TO MRM CODE OF PRACTICE VERSION 3.0 /2022 AS MINIMUM PITCH WILL INCREASE DEPENDING ON DEFLECTION AND RAINWATER

All details are to be used for indicative purposes only and the designer should consult both the MRM code of pratice version 3.0 /2022, E2 and all other relevant building codes Details of the supporting mechanisms are indicative only. Compliance of the supporting mechanisms is the responsibility of the designer. Construction detail can vary for wall cladding. The underlay is detailed as a single line for simplicity and is indicative only. Building paper type and method of installation should comply with underlay manufacturers recommendations and NZBC regulations.

## FLUSH EAVE WITH PAN FIXED GUTTER

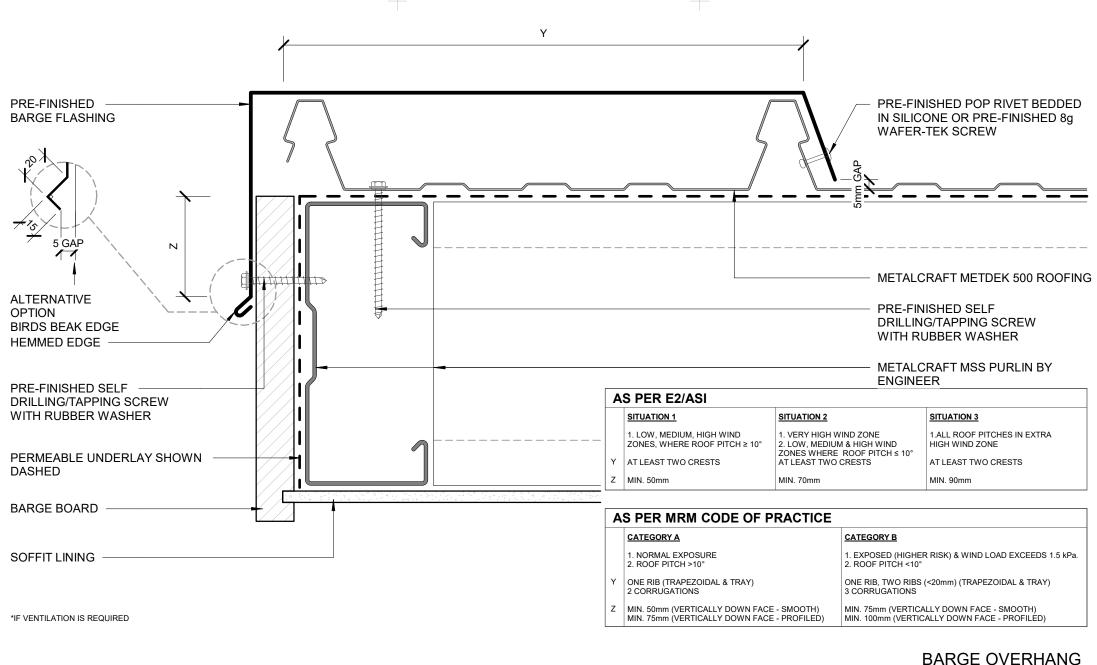
Metdek 500 Rev. 1.0 **COMMERCIAL ROOFING** 





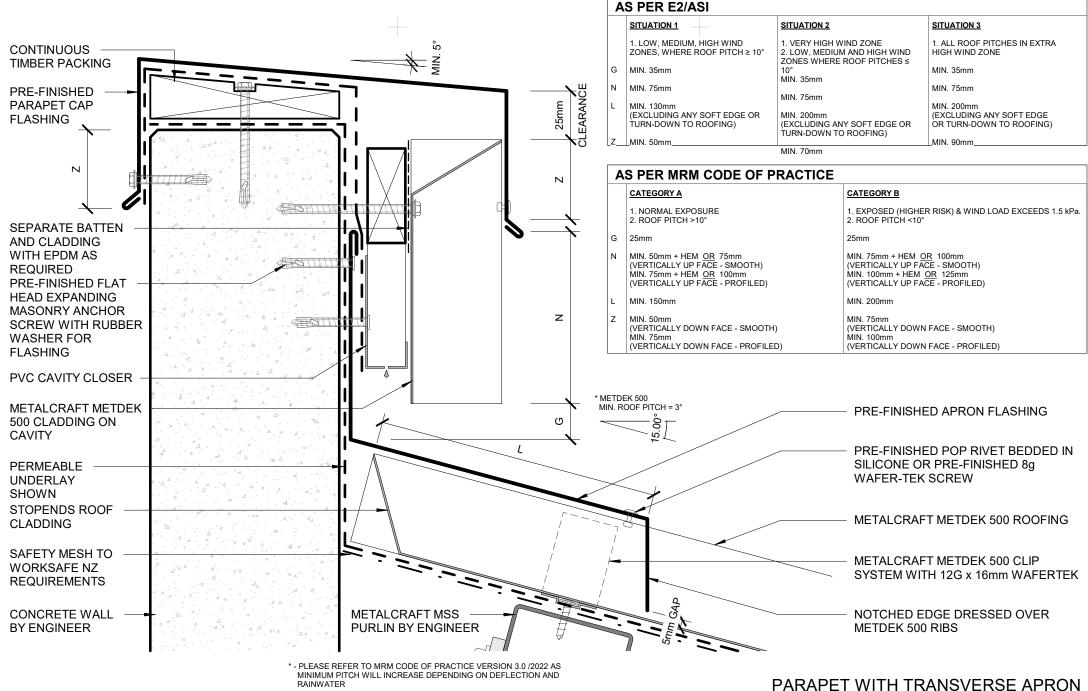
DISCLAIMER:
All details are to be used for indicative purposes only and the designer should consult both the MRM code of pratice version 3.0 /2022, E2 and all other relevant building codes
Details of the supporting mechanisms are indicative only. Compliance of the supporting mechanisms is the responsibility of the designer. Construction detail can vary for wall cladding. The underlay is detailed as a single line for simplicity and is indicative only. Building paper type and method of installation should comply with underlay manufacturers recommendations and NZBC regulations.

Metdek 500 **COMMERCIAL ROOFING** Rev. 1.0



All details are to be used for indicative purposes only and the designer should consult both the MRM code of pratice version 3.0 /2022, E2 and all other relevant building codes Details of the supporting mechanisms are indicative only. Compliance of the supporting mechanisms is the responsibility of the designer. Construction detail can vary for wall cladding. The underlay is detailed as a single line for simplicity and is indicative only. Building paper type and method of installation should comply with underlay manufacturers recommendations and NZBC regulations.

Metdek 500 **COMMERCIAL ROOFING** Rev. 1.0

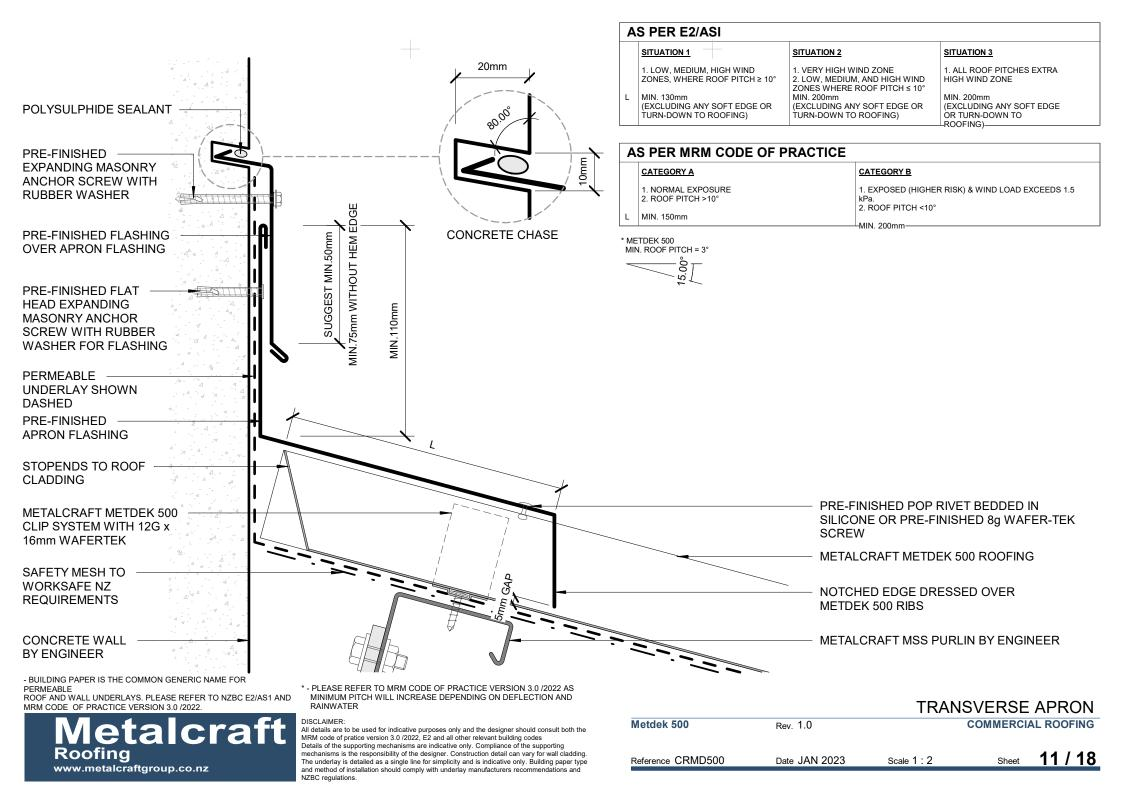


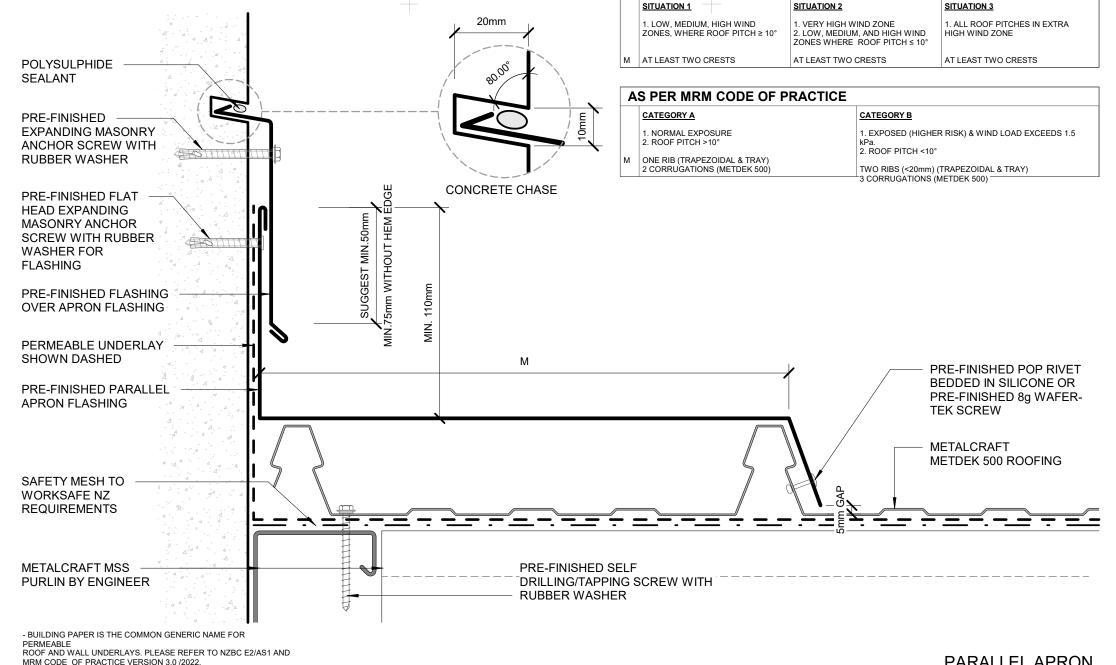
DISCLAIMER:

All details are to be used for indicative purposes only and the designer should consult both the MRM code of pratice version 3.0 /2022, E2 and all other relevant building codes Details of the supporting mechanisms are indicative only. Compliance of the supporting mechanisms is the responsibility of the designer. Construction detail can vary for wall cladding. The underlay is detailed as a single line for simplicity and is indicative only. Building paper type and method of installation should comply with underlay manufacturers recommendations and NZBC regulations

Metdek 500 **COMMERCIAL ROOFING** Rev. 1.0

Reference CRMD500 Date JAN 2023 Scale 1:2 10 / 18





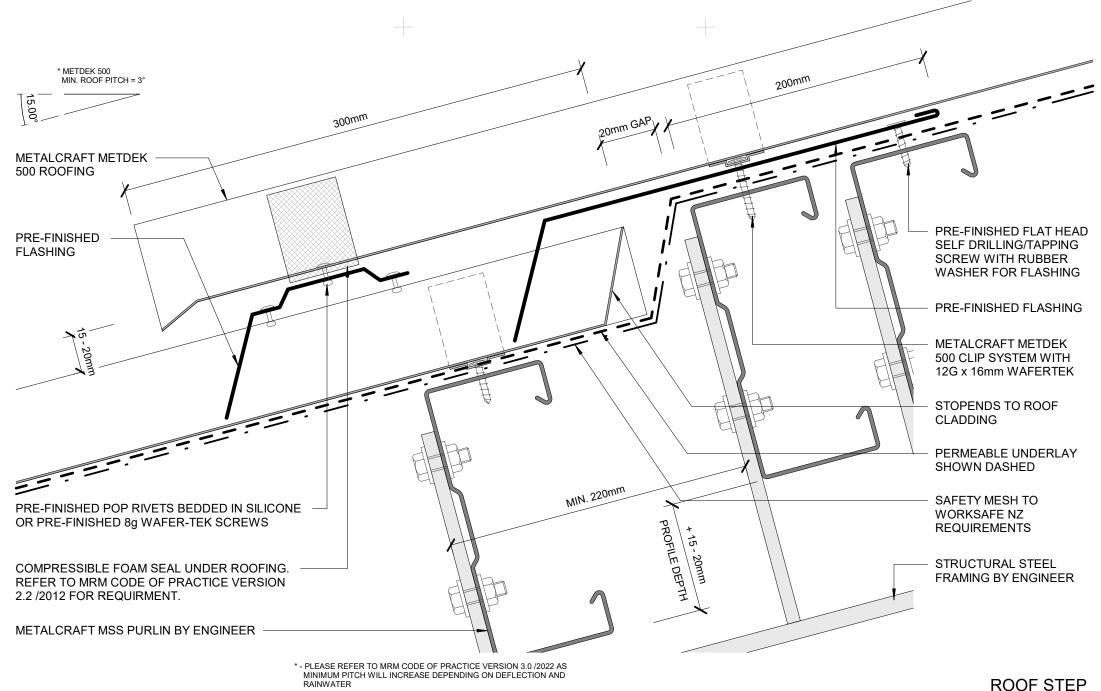
**AS PER E2/ASI** 

www.metalcraftgroup.co.nz

All details are to be used for indicative purposes only and the designer should consult both the MRM code of pratice version 3.0 /2022, E2 and all other relevant building codes Details of the supporting mechanisms are indicative only. Compliance of the supporting mechanisms is the responsibility of the designer. Construction detail can vary for wall cladding. The underlay is detailed as a single line for simplicity and is indicative only. Building paper type and method of installation should comply with underlay manufacturers recommendations and NZBC regulations.

PARALLEL APRON

Metdek 500 **COMMERCIAL ROOFING** Rev. 1.0



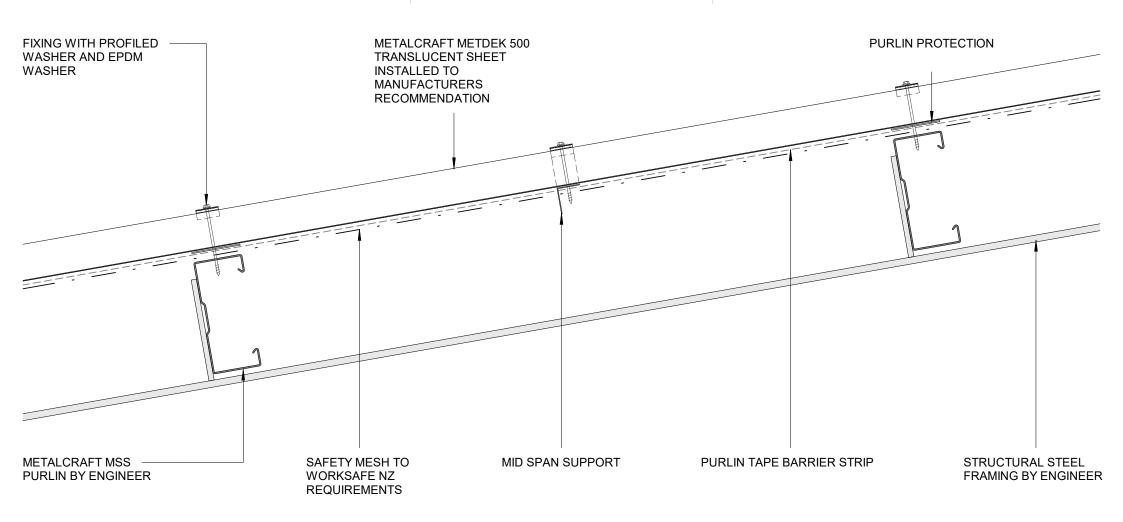
All details are to be used for indicative purposes only and the designer should consult both the MRM code of pratice version 3.0 (2022, E2 and all other relevant building codes Details of the supporting mechanisms are indicative only. Compliance of the supporting mechanisms is the responsibility of the designer. Construction detail can vary for wall cladding. The underlay is detailed as a single line for simplicity and is indicative only. Building paper type and method of installation should comply with underlay manufacturers recommendations and NZBC regulations.

Metdek 500 Rev. 1.0 **COMMERCIAL ROOFING** 15 / 18

Scale 1:2

Date JAN 2023

Reference CRMD500



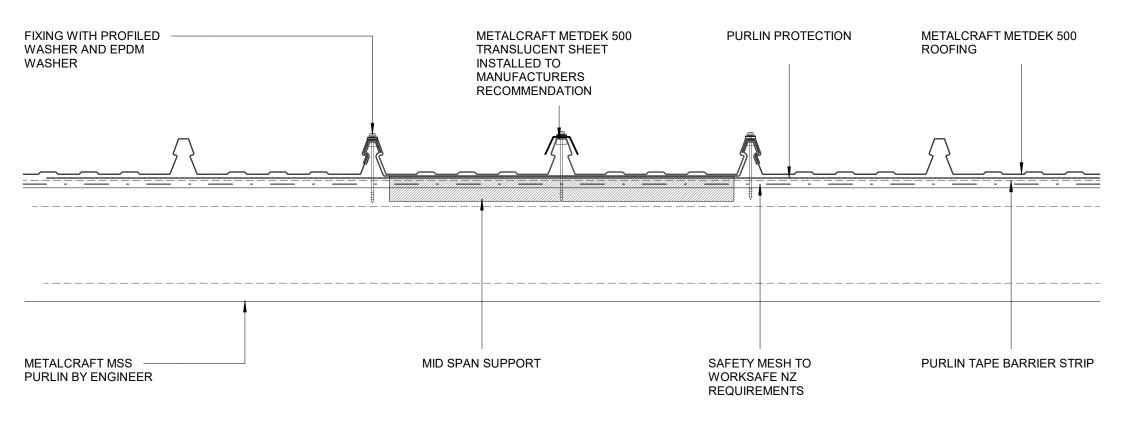
- BUILDING PAPER IS THE COMMON GENERIC NAME FOR PERMEABLE ROOF AND WALL UNDERLAYS. PLEASE REFER TO NZBC E2/AS1 AND MRM CODE OF PRACTICE VERSION 3.0 /2022.



All details are to be used for indicative purposes only and the designer should consult both the MRM code of pratice version 3.0 /2022, E2 and all other relevant building codes Details of the supporting mechanisms are indicative only. Compliance of the supporting mechanisms is the responsibility of the designer. Construction detail can vary for wall cladding. The underlay is detailed as a single line for simplicity and is indicative only. Building paper type and method of installation should comply with underlay manufacturers recommendations and NZBC regulations.

## TRANSLUCENT SHEETS - LONG SECTION

Metdek 500 Rev. 1.0 **COMMERCIAL ROOFING** 



- BUILDING PAPER IS THE COMMON GENERIC NAME FOR PERMEABLE

ROOF AND WALL UNDERLAYS. PLEASE REFER TO NZBC E2/AS1 AND MRM CODE OF PRACTICE VERSION 3.0 /2022.



\* - PLEASE REFER TO MRM CODE OF PRACTICE VERSION 3.0 /2022 AS MINIMUM PITCH WILL INCREASE DEPENDING ON DEFLECTION AND RAINWATER

### DISCLAIMER:

All details are to be used for indicative purposes only and the designer should consult both the MRM code of pratice version 3.0 /2022, E2 and all other relevant building codes Details of the supporting mechanisms are indicative only. Compliance of the supporting mechanisms is the responsibility of the designer. Construction detail can vary for wall cladding. The underlay is detailed as a single line for simplicity and is indicative only. Building paper type and method of installation should comply with underlay manufacturers recommendations and NZBC regulations.

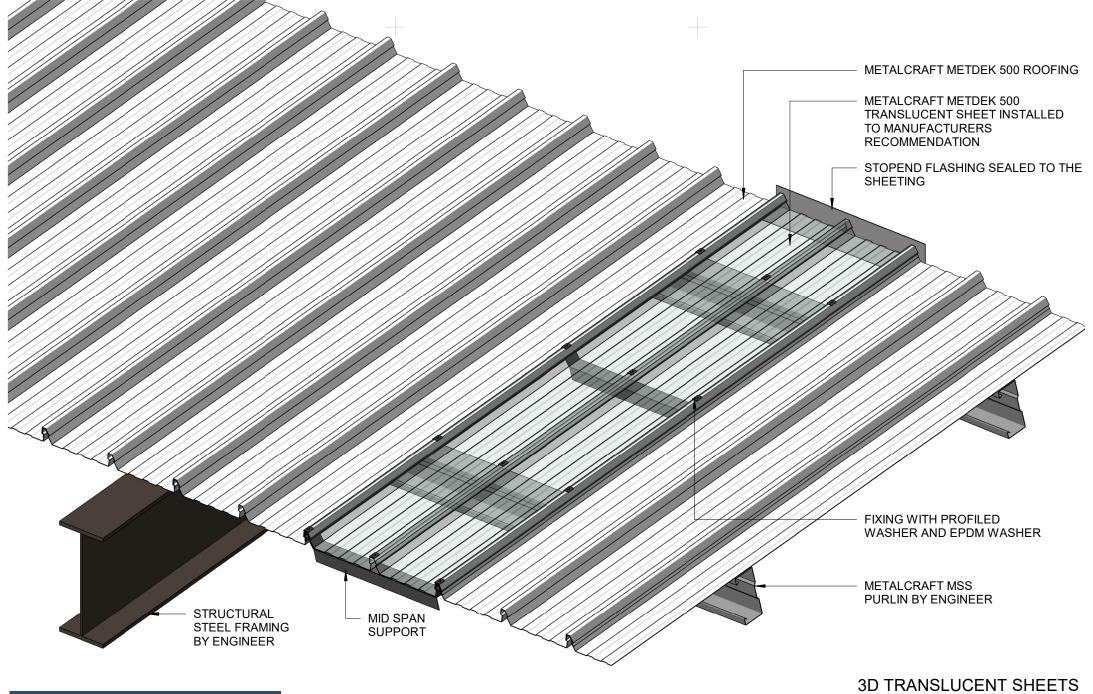
TRANSLUCENT SHEETS - CROSS

Metdek 500 Rev. 1.0

COMMERCIAL ROOFING

Reference CRMD500 Date JAN 2023 Scale 1:5

Sheet 17 / 18



Metalcraft www.metalcraftgroup.co.nz NZBC regulations.

DISCLAIMER:
All details are to be used for indicative purposes only and the designer should consult both the MRM code of pratice version 3.0/2022, E2 and all other relevant building codes Details of the supporting mechanisms are indicative only. Compliance of the supporting mechanisms is the responsibility of the designer. Construction detail can vary for wall cladding. The underlay is detailed as a single line for simplicity and is indicative only. Building paper type and method of installation should comply with underlay manufacturers recommendations and

Metdek 500 Rev. 1.0 **COMMERCIAL ROOFING** 

Sheet 18 / 18 Reference CRMD500 Date JAN 2023