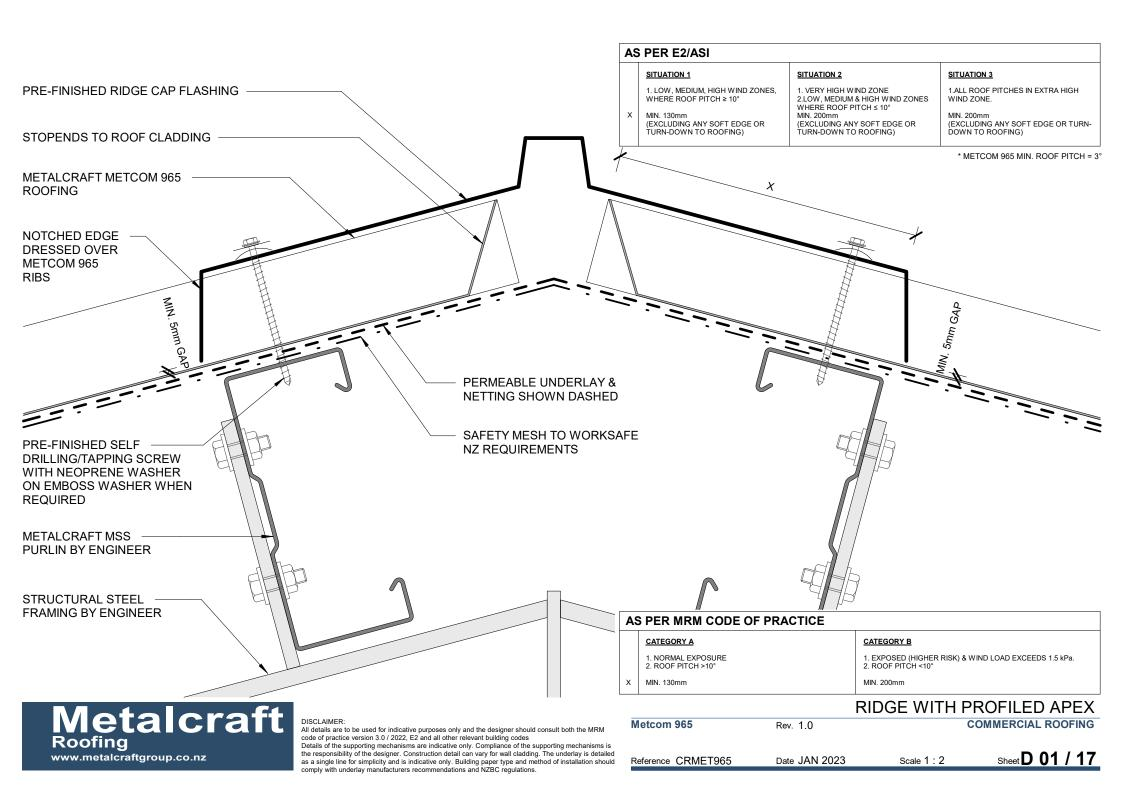
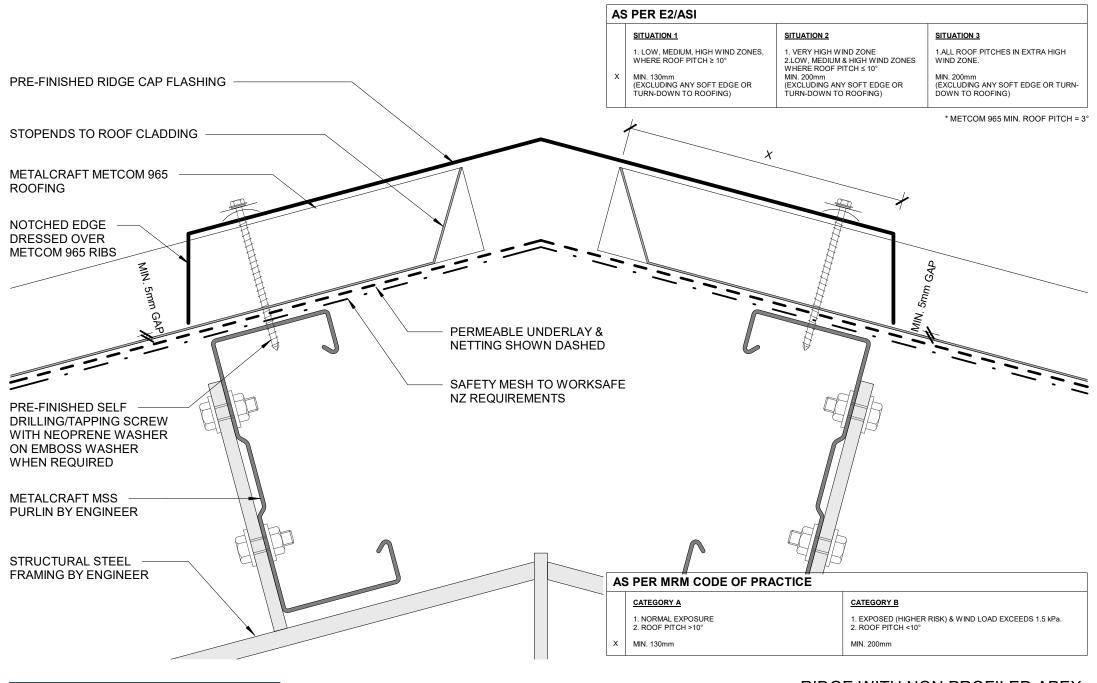
Metcom 965

COMMERCIAL ROOFING

DETAIL LIST		Revision	<u>Date</u>
D 00	COVER SHEET		
D 01 / 17	RIDGE WITH PROFILED APEX	1.0	JAN 2023
D 02 / 17	RIDGE WITH NON PROFILED APEX	1.0	JAN 2023
D 03 / 17	SAWTOOTH RIDGE	1.0	JAN 2023
D 04 / 17	INTERNAL GUTTER	1.0	JAN 2023
D 05 / 17	FLUSH EAVE WITH PAN FIXED GUTTER	1.0	JAN 2023
D 06 / 17	FLUSH EAVE WITH EXTERNAL GUTTER BRACKET	1.0	JAN 2023
D 07 / 17	BARGE WITH PROFILED CLADDING	1.0	JAN 2023
D 08 / 17	BARGE OVERHANG	1.0	JAN 2023
D 09 / 17	PARAPET WITH TRANSVERSE APRON	1.0	JAN 2023
D 10 / 17	TRANSVERSE APRON	1.0	JAN 2023
D 11 / 17	PARALLEL APRON	1.0	JAN 2023
D 12 / 17	PARALLEL HIDDEN GUTTER	1.0	JAN 2023
D 13 / 17	PARALLEL HIDDEN GUTTER (2 PART FLASHING)	1.0	JAN 2023
D 14 / 17	ROOF STEP	1.0	JAN 2023
D 15 / 17	TRANSLUCENT SHEETS - LONG SECTION	1.0	JAN 2023
D 16 / 17	TRANSLUCENT SHEETS - CROSS	1.0	JAN 2023
D 17 / 17	3D TRANSLUCENT SHEETS	1.0	JAN 2023







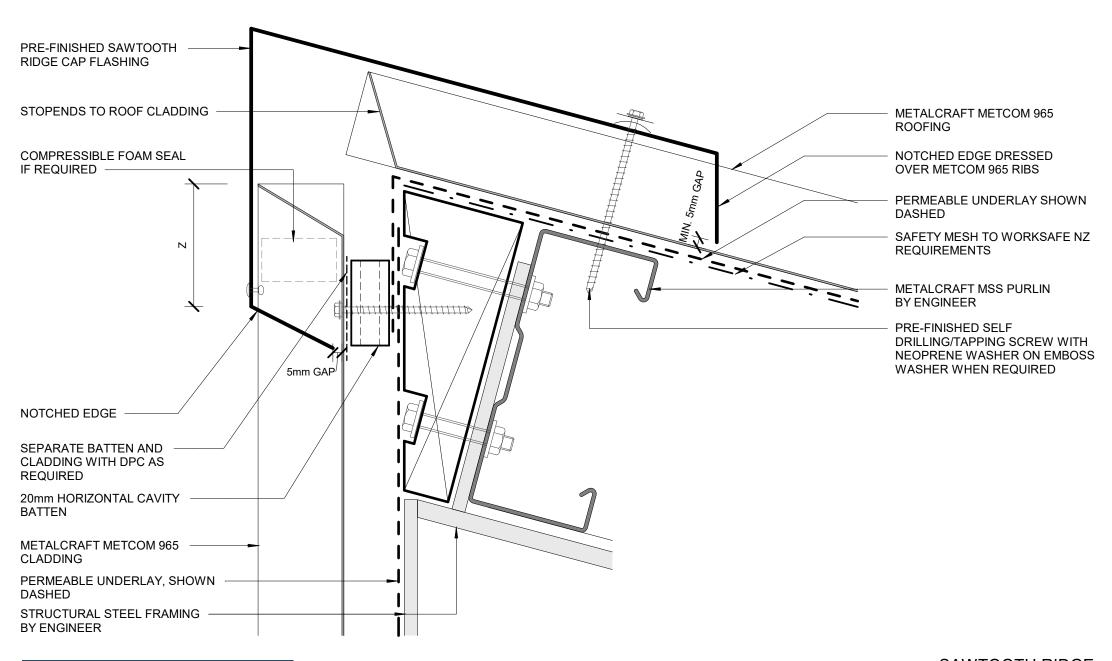
DISCLAIMER:
All details are to be used for indicative purposes only and the designer should consult both the MRM code of practice version 3.0 / 2022, E2 and all other relevant building codes
Details of the supporting mechanisms is indicative only. Compliance of the supporting mechanisms is

the responsibility of the designer. Construction detail can vary for wall cladding. The underlay is detailed as a single line for simplicity and is indicative only. Building paper type and method of installation should comply with underlay manufacturers recommendations and NZBC regulations.

RIDGE WITH NON PROFILED APEX

Metcom 965 **COMMERCIAL ROOFING** Rev. 1.0

Sheet **D** 02 / 17 Date JAN 2023 Scale 1:2 Reference CRMET965





DISCLAIMER:
All details are to be used for indicative purposes only and the designer should consult both the MRM code of practice version 3.0 / 2022, E2 and all other relevant building codes

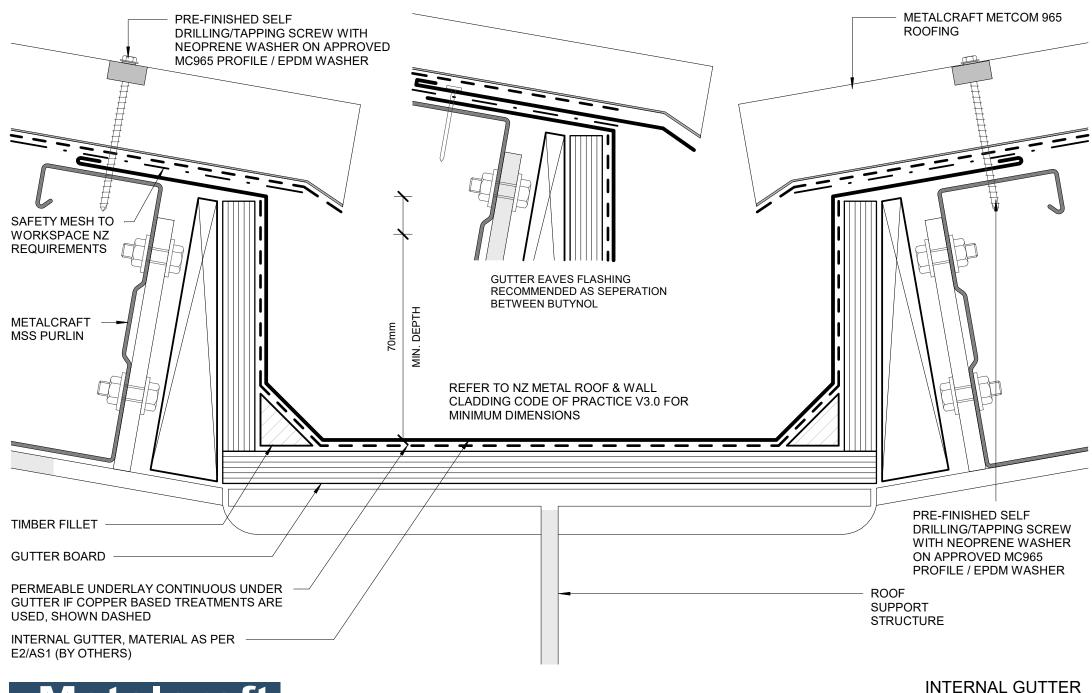
Details of the supporting mechanisms are indicative only. Compliance of the supporting mechanisms is the responsibility of the designer. Construction detail can vary for wall cladding. The underlay is detailed as a single line for simplicity and is indicative only. Building paper type and method of installation should comply with underlay manufacturers recommendations and NZBC regulations.

SAWTOOTH RIDGE Metcom 965 **COMMERCIAL ROOFING**

Date JAN 2023 Reference CRMET965

Rev. 1.0

Sheet **D** 03 / 17 Scale 1:2

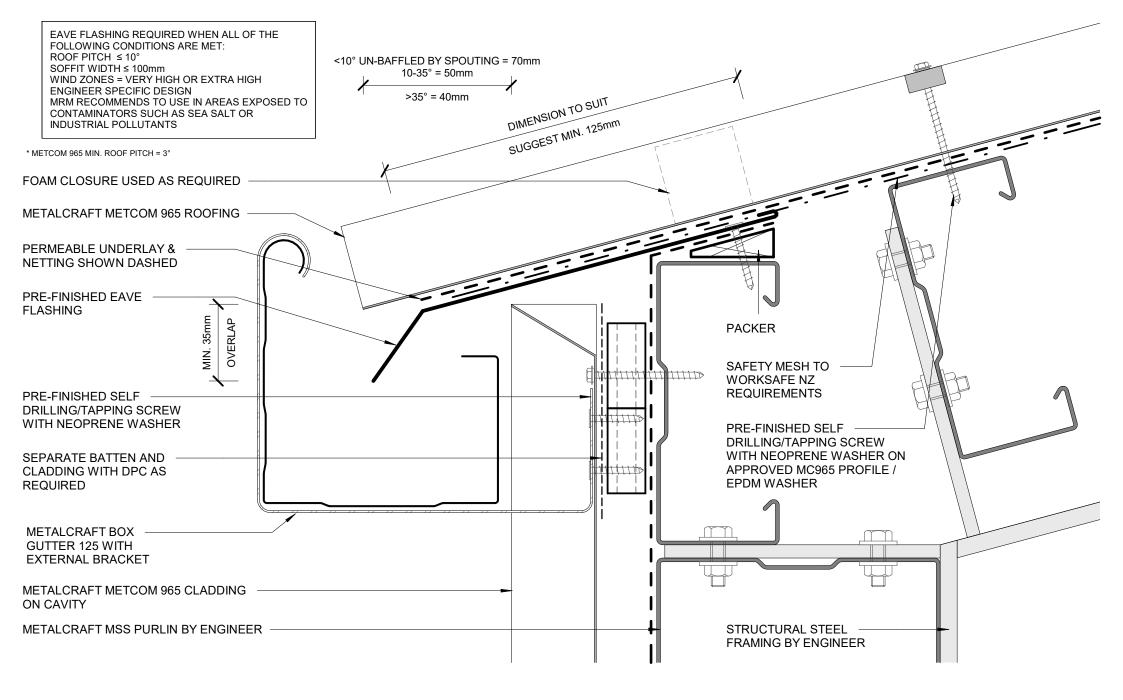


DISCLAIMER:
All details are to be used for indicative purposes only and the designer should consult both the MRM code of practice version 3.0 / 2022, E2 and all other relevant building codes
Details of the supporting mechanisms are indicative only. Compliance of the supporting mechanisms is the responsibility of the designer. Construction detail can vary for wall cladding. The underlay is detailed as a single line for simplicity and is indicative only. Building paper type and method of installation should comply with underlay manufacturers recommendations and NZBC regulations.

Metcom 965 Rev. 1.0 **COMMERCIAL ROOFING**

Reference CRMET965

Date JAN 2023 Scale 1:2 Sheet **D** 04 / 17





All details are to be used for indicative purposes only and the designer should consult both the MRM code of practice version 3.0 / 2022, E2 and all other relevant building codes

Details of the supporting mechanisms are indicative only. Compliance of the supporting mechanisms is

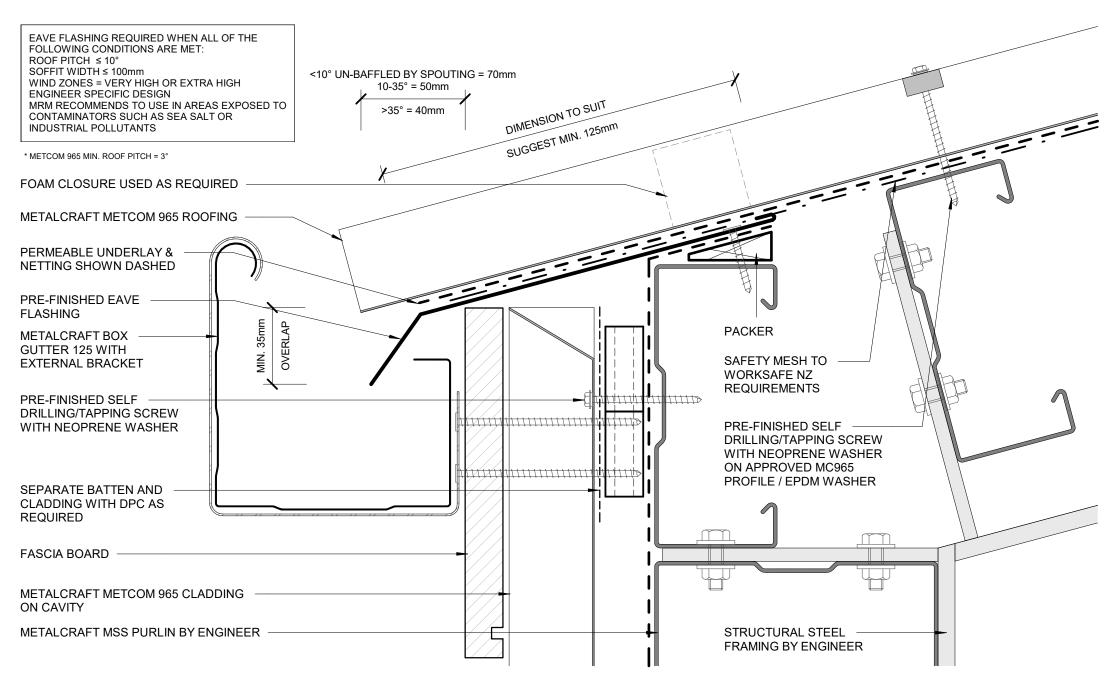
the responsibility of the designer. Construction detail can vary for wall cladding. The underlay is detailed as a single line for simplicity and is indicative only. Building paper type and method of installation should comply with underlay manufacturers recommendations and NZBC regulations.

FLUSH EAVE WITH PAN FIXED GUTTER

Metcom 965 Rev. 1.0 **COMMERCIAL ROOFING**

Date JAN 2023 Reference CRMET965

Sheet **D** 05 / 17 Scale 1:2





All details are to be used for indicative purposes only and the designer should consult both the MRM code of practice version 3.0 / 2022, E2 and all other relevant building codes

Details of the supporting mechanisms are indicative only. Compliance of the supporting mechanisms is

the responsibility of the designer. Construction detail can vary for wall cladding. The underlay is detailed as a single line for simplicity and is indicative only. Building paper type and method of installation should comply with underlay manufacturers recommendations and NZBC regulations.

FLUSH EAVE WITH EXTERNAL GUTTER BRACKET

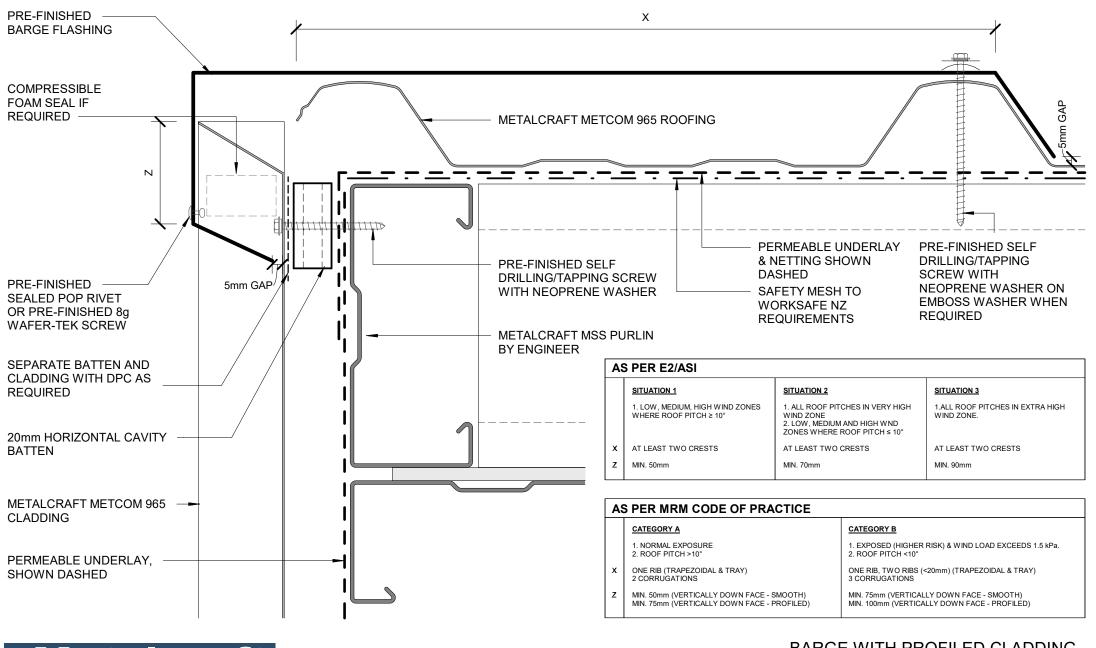
Metcom 965 Rev. 1.0 **COMMERCIAL ROOFING**

Reference CRMET965

Date JAN 2023

Sheet **D** 06 / 17

Scale 1:2



DISCLAIMER:
All details are to be used for indicative purposes only and the designer should consult both the MRM code of practice version 3.0 / 2022, E2 and all other relevant building codes

Details of the supporting mechanisms are indicative only. Compliance of the supporting mechanisms is the responsibility of the designer. Construction detail can vary for wall cladding. The underlay is detailed as a single line for simplicity and is indicative only. Building paper type and method of installation should comply with underlay manufacturers recommendations and NZBC regulations.

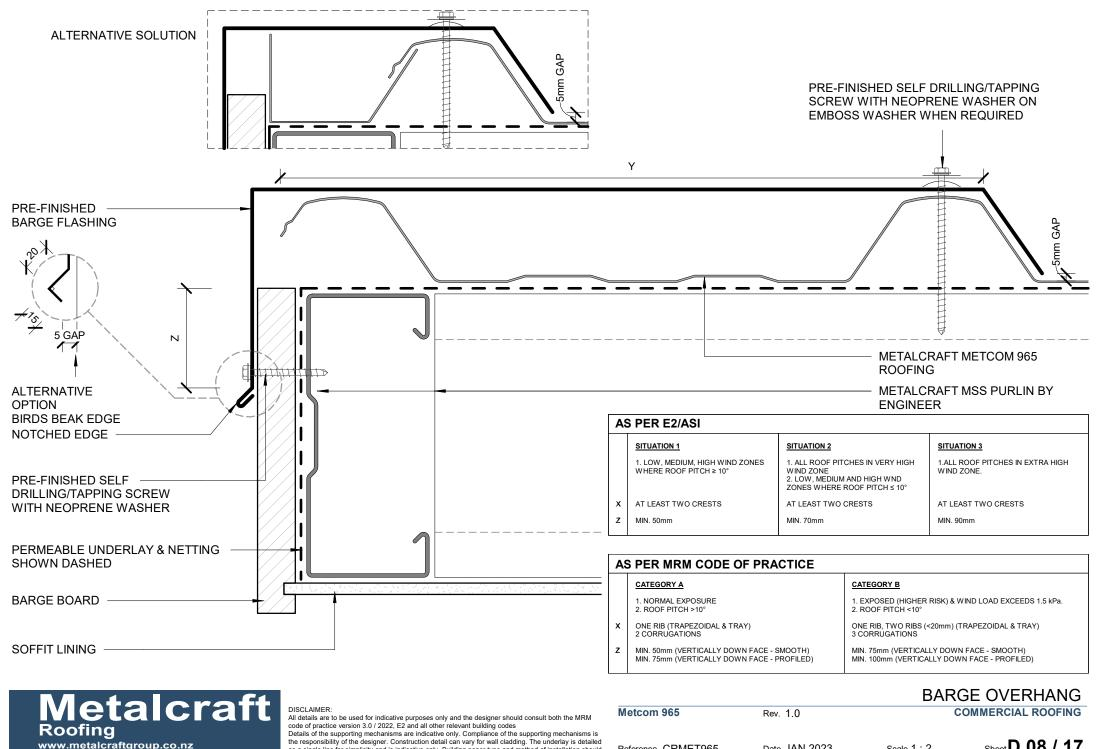
BARGE WITH PROFILED CLADDING

Metcom 965 Rev. 1.0 **COMMERCIAL ROOFING**

Date JAN 2023 Reference CRMET965

Scale 1:2

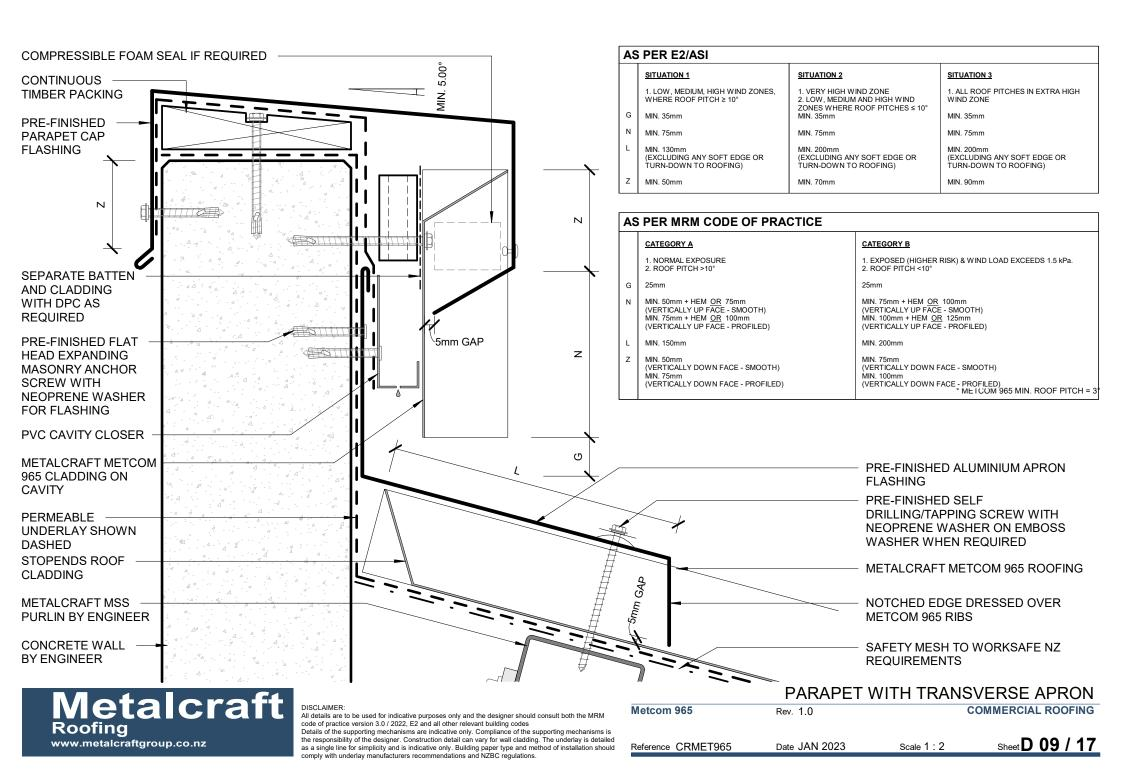
Sheet **D** 07 / 17

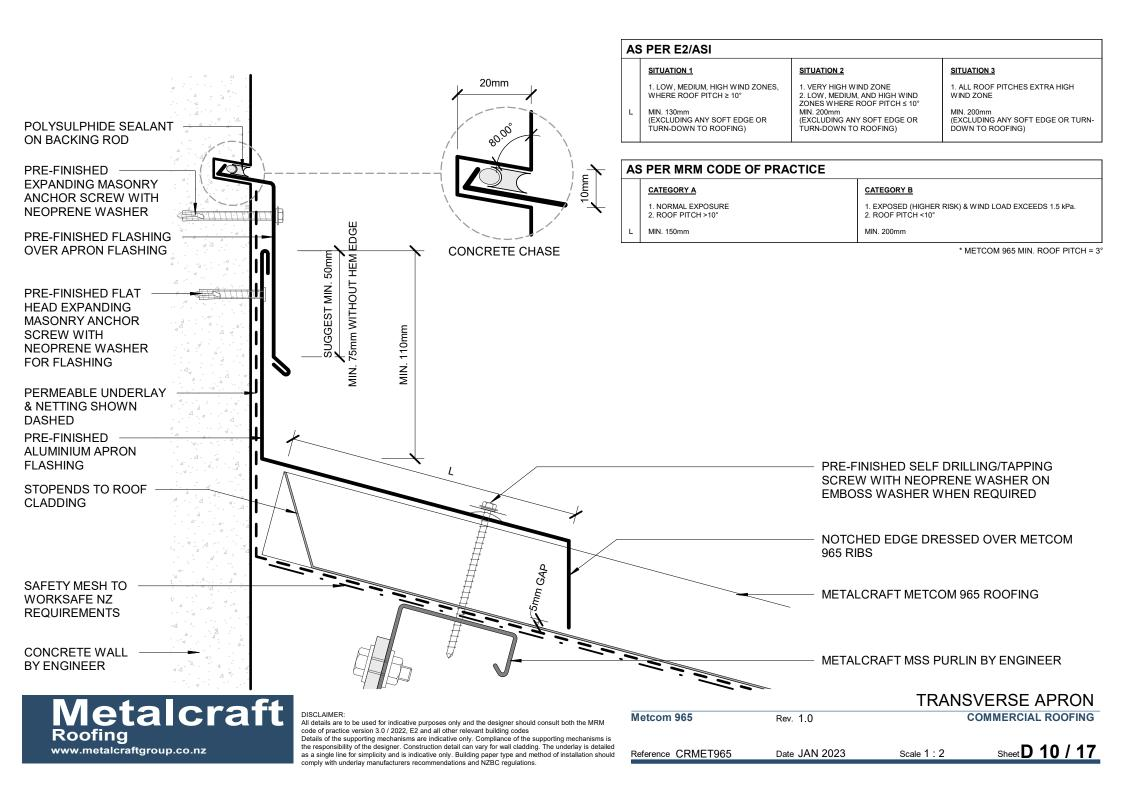


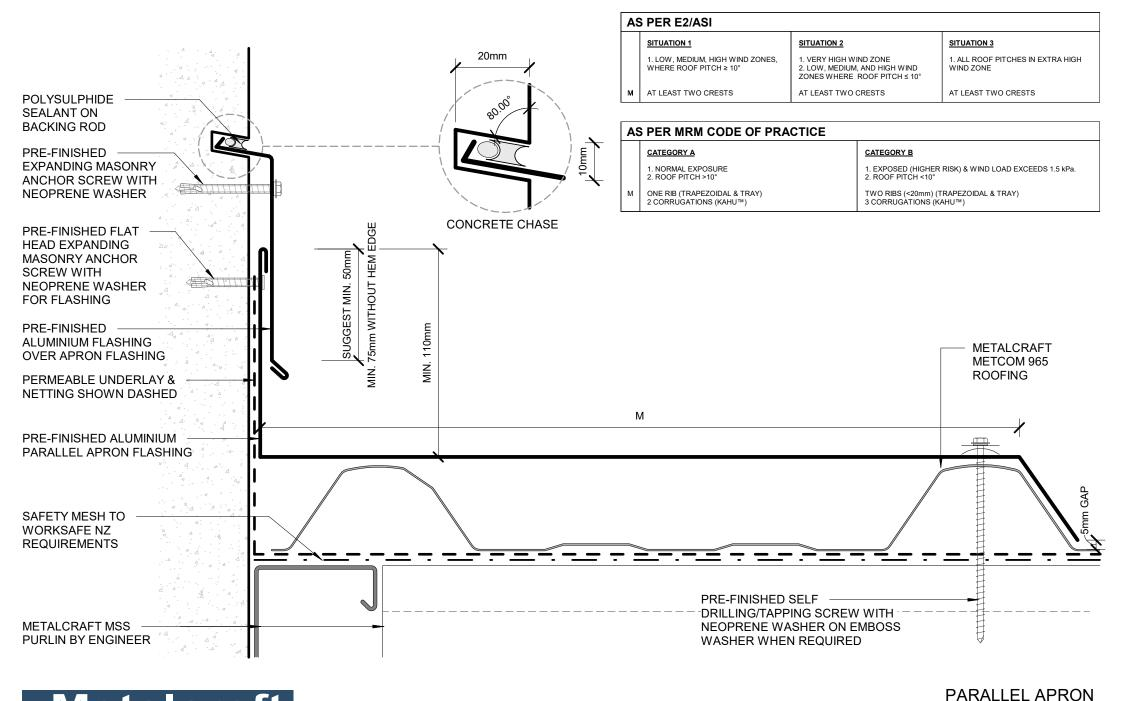
as a single line for simplicity and is indicative only. Building paper type and method of installation should

comply with underlay manufacturers recommendations and NZBC regulations.

Sheet **D** 08 / 17 Date JAN 2023 Scale 1:2 Reference CRMET965









All details are to be used for indicative purposes only and the designer should consult both the MRM code of practice version 3.0 / 2022, E2 and all other relevant building codes

Details of the supporting mechanisms are indicative only. Compliance of the supporting mechanisms is the responsibility of the designer. Construction detail can vary for wall cladding. The underlay is detailed as a single line for simplicity and is indicative only. Building paper type and method of installation should comply with underlay manufacturers recommendations and NZBC regulations.

Metcom 965

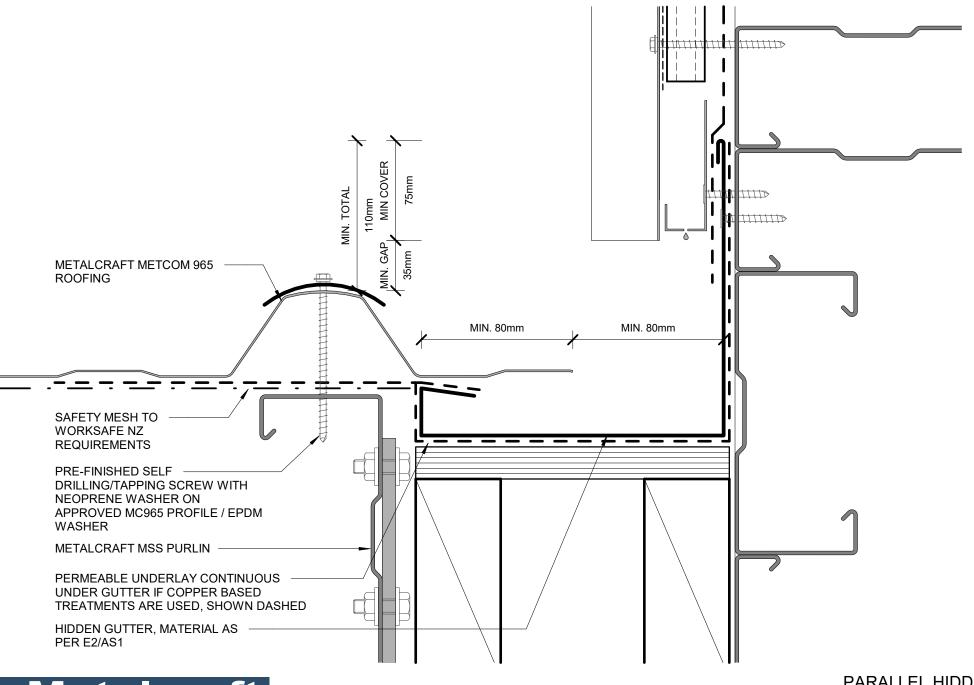
Rev. 1.0

COMMERCIAL ROOFING

Date JAN 2023 Reference CRMET965

Sheet **D** 11 / 17

Scale 1:2



DISCLAIMER:
All details are to be used for indicative purposes only and the designer should consult both the MRM code of practice version 3.0 / 2022, E2 and all other relevant building codes
Details of the supporting mechanisms are indicative only. Compliance of the supporting mechanisms is the responsibility of the designer. Construction detail can vary for wall cladding. The underlay is detailed as a single line for simplicity and is indicative only. Building paper type and method of installation should comply with underlay manufacturers recommendations and NZBC regulations.

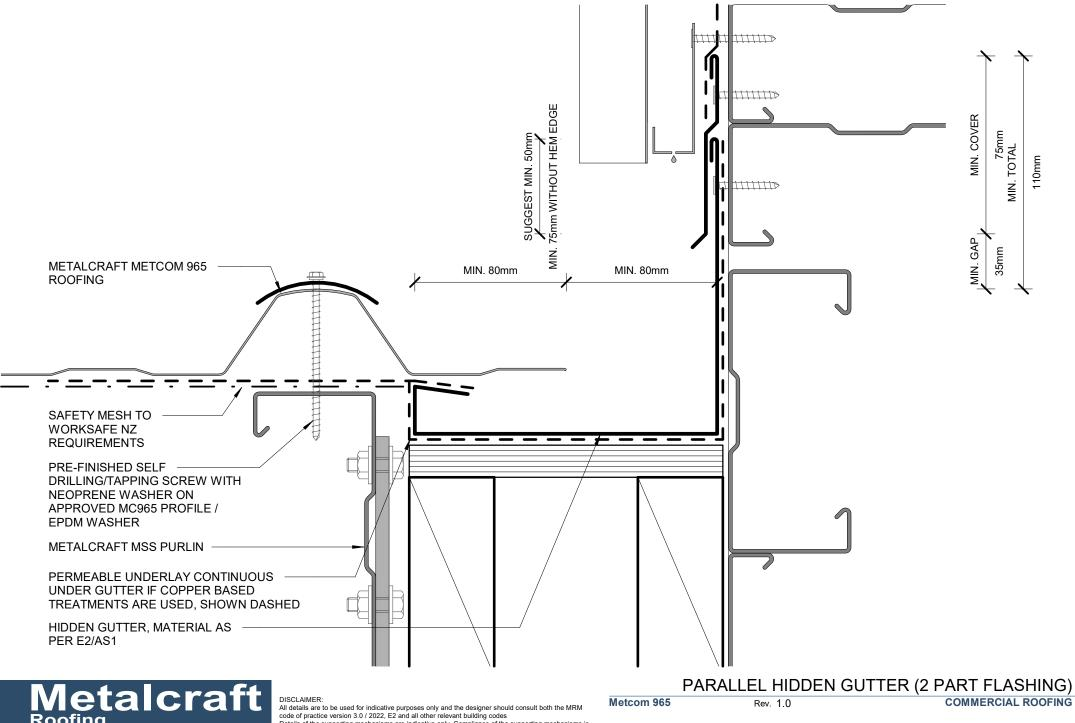
PARALLEL HIDDEN GUTTER

Metcom 965 Rev. 1.0 **COMMERCIAL ROOFING**

Reference CRMET965

Date JAN 2023

Sheet **D** 12 / 17 Scale 1:2

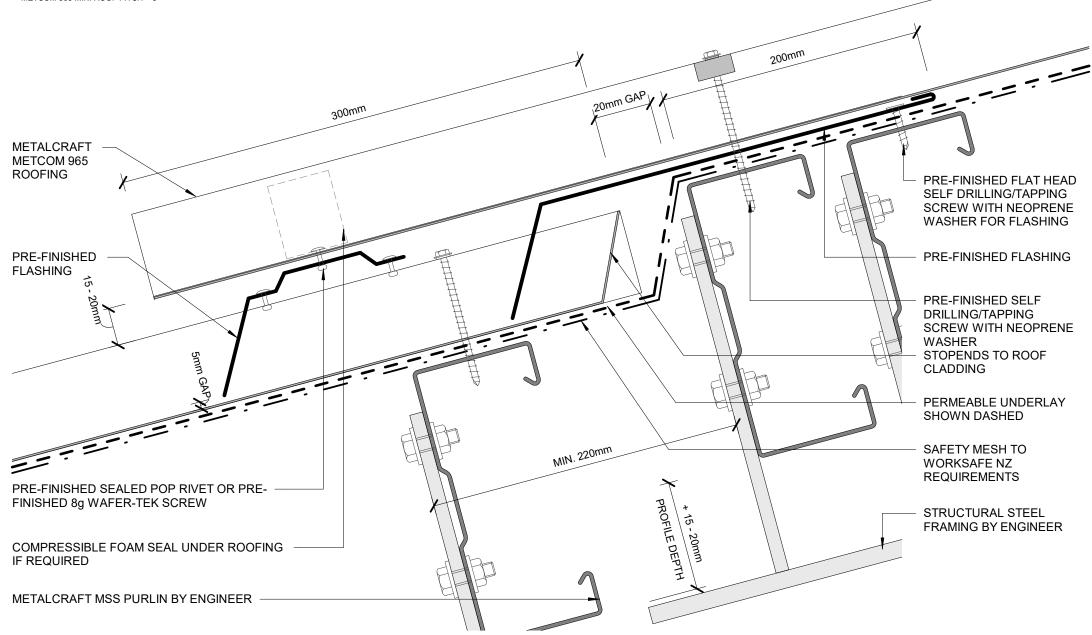


Details of the supporting mechanisms are indicative only. Compliance of the supporting mechanisms is the responsibility of the designer. Construction detail can vary for wall cladding. The underlay is detailed as a single line for simplicity and is indicative only. Building paper type and method of installation should comply with underlay manufacturers recommendations and NZBC regulations.

Reference CRMET965

Date JAN 2023

Sheet **D** 13 / 17 Scale 1:2





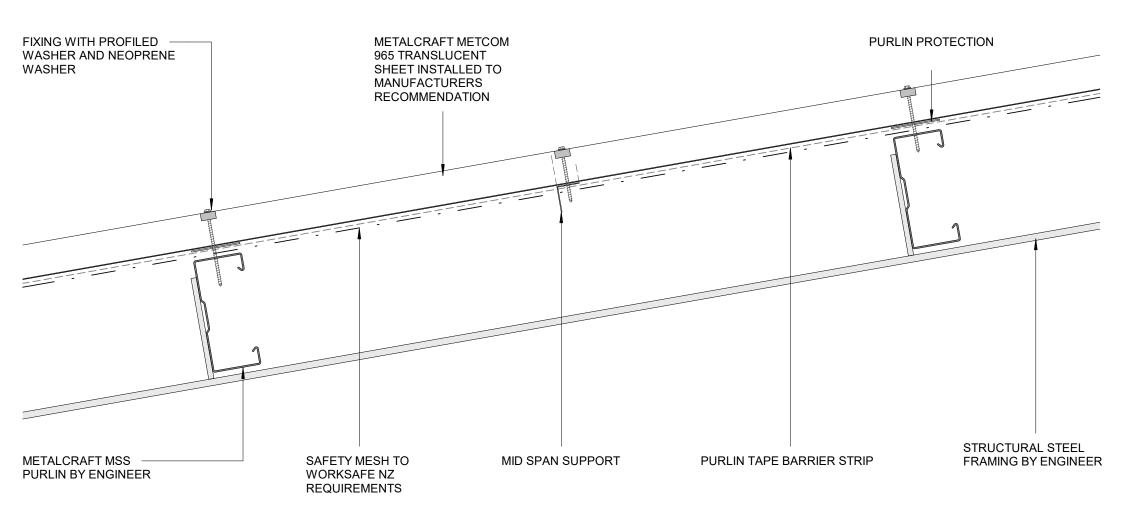
DISCLAIMER:
All details are to be used for indicative purposes only and the designer should consult both the MRM code of practice version 3.0 / 2022, E2 and all other relevant building codes
Details of the supporting mechanisms are indicative only. Compliance of the supporting mechanisms is the responsibility of the designer. Construction detail can vary for wall cladding. The underlay is detailed as a single line for simplicity and is indicative only. Building paper type and method of installation should comply with underlay manufacturers recommendations and NZBC regulations.

Metcom 965 Rev. 1.0

COMMERCIAL ROOFING

Sheet **D 14 / 17** Date JAN 2023 Reference CRMET965 Scale 1:2

ROOF STEP



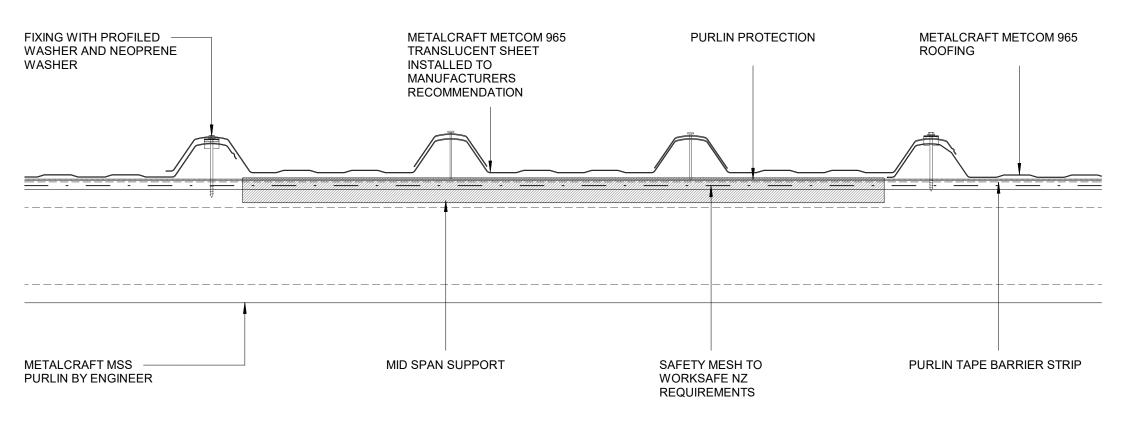


DISCLAIMER:
All details are to be used for indicative purposes only and the designer should consult both the MRM code of practice version 3.0 / 2022, E2 and all other relevant building codes
Details of the supporting mechanisms are indicative only. Compliance of the supporting mechanisms is the responsibility of the designer. Construction detail can vary for wall cladding. The underlay is detailed as a single line for simplicity and is indicative only. Building paper type and method of installation should comply with underlay manufacturers recommendations and NZBC regulations.

TRANSLUCENT SHEETS - LONG SECTION

Metcom 965 Rev. 1.0 **COMMERCIAL ROOFING**

Sheet **D** 15 / 17 Date JAN 2023 Reference CRMET965 Scale 1:5





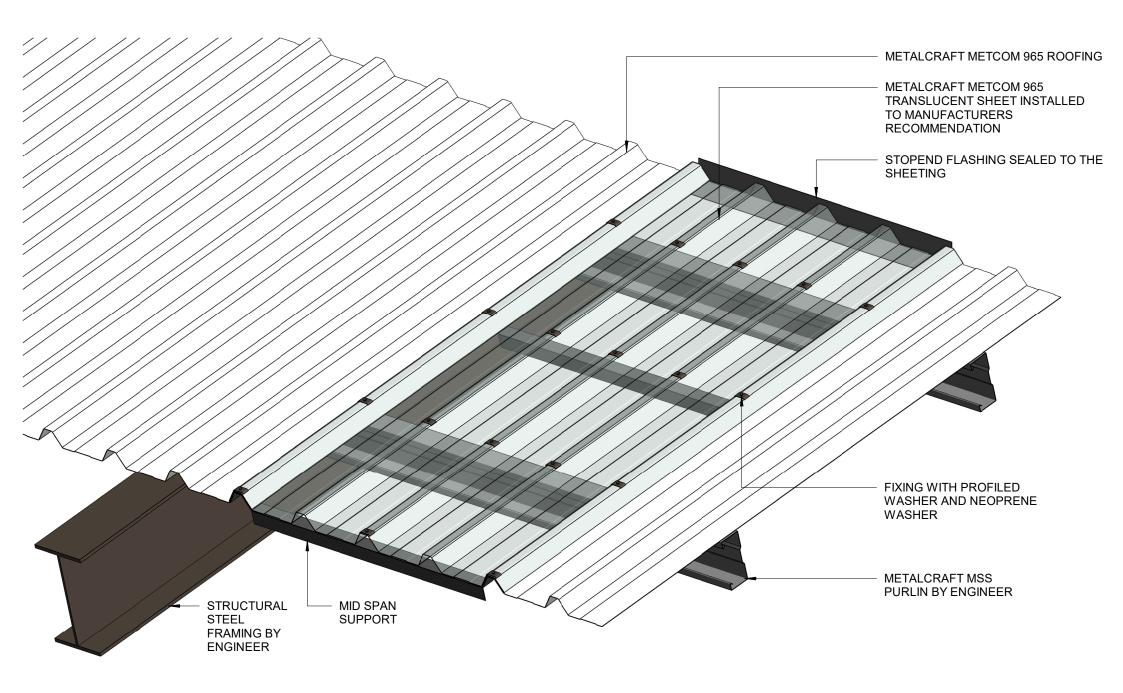
DISCLAIMER:
All details are to be used for indicative purposes only and the designer should consult both the MRM code of practice version 3.0 / 2022, E2 and all other relevant building codes
Details of the supporting mechanisms are indicative only. Compliance of the supporting mechanisms is the responsibility of the designer. Construction detail can vary for wall cladding. The underlay is detailed as a single line for simplicity and is indicative only. Building paper type and method of installation should comply with underlay manufacturers recommendations and NZBC regulations.

TRANSLUCENT SHEETS - CROSS

Metcom 965 Rev. 1.0

COMMERCIAL ROOFING

Sheet **D** 16 / 17 Date JAN 2023 Reference CRMET965 Scale 1:5





DISCLAIMER:
All details are to be used for indicative purposes only and the designer should consult both the MRM code of practice version 3.0 / 2022, E2 and all other relevant building codes
Details of the supporting mechanisms are indicative only. Compliance of the supporting mechanisms is the responsibility of the designer. Construction detail can vary for wall cladding. The underlay is detailed as a single line for simplicity and is indicative only. Building paper type and method of installation should comply with underlay manufacturers recommendations and NZBC regulations.

3D TRANSLUCENT SHEETS

Metcom 965 **COMMERCIAL ROOFING** Rev. 1.0

Sheet **D** 17 / 17 Date JAN 2023 Reference CRMET965 Scale