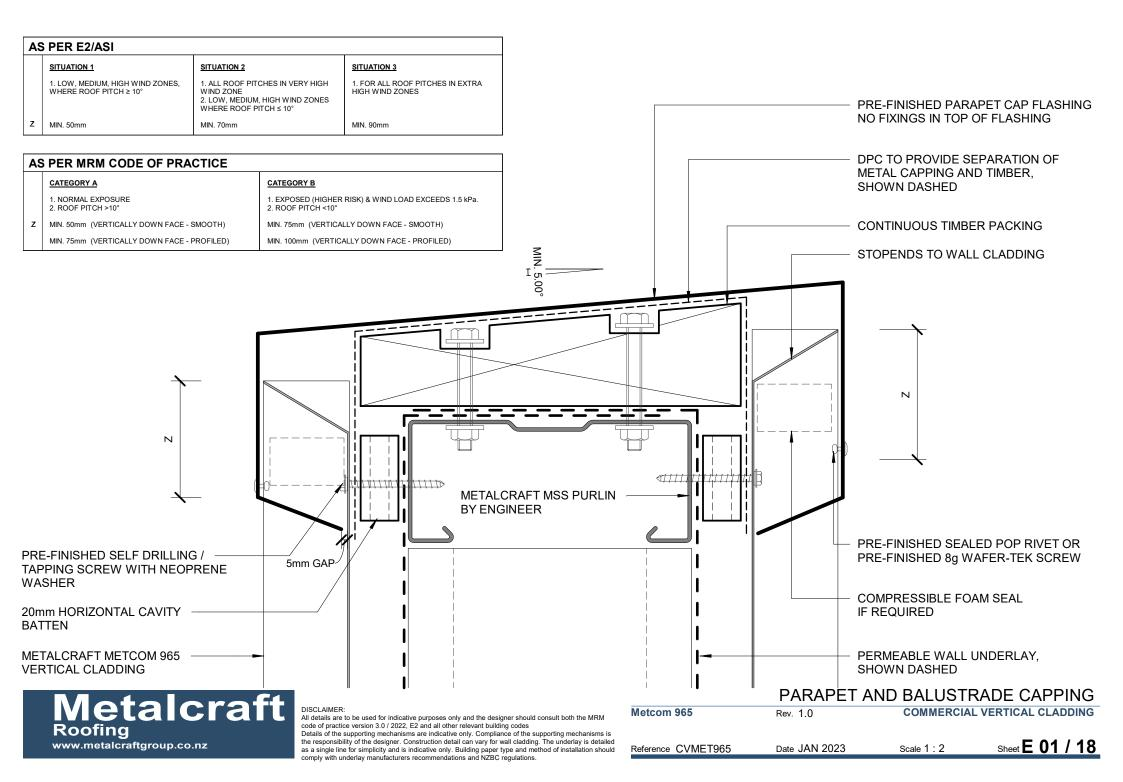
## Metcom 965

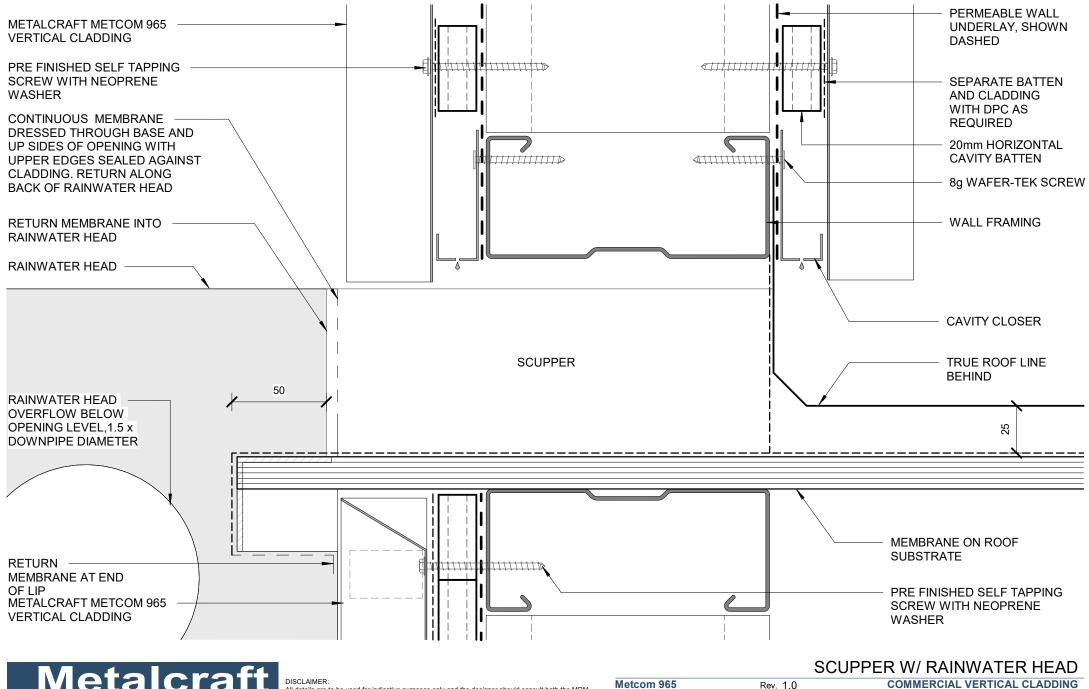
## **COMMERCIAL VERTICAL CLADDING**

DETAIL LIST		<u>Revision</u>	Date
E 00 / 18	COVER SHEET		
E 01 / 18	PARAPET AND BALUSTRADE CAPPING	1.0	JAN 2023
E 02 / 18	SCUPPER W/ RAINWATER HEAD	1.0	JAN 2023
E 03 / 18	SOFFIT	1.0	JAN 2023
E 04 / 18	WINDOW HEAD	1.0	JAN 2023
E 05 / 18	WINDOW SILL	1.0	JAN 2023
E 06 / 18	WINDOW JAMB	1.0	JAN 2023
E 07 / 18	METERBOX HEAD	1.0	JAN 2023
E 08 / 18	METERBOX SILL	1.0	JAN 2023
E 09 / 18	METERBOX JAMB	1.0	JAN 2023
E 10 / 18	INTERNAL CORNER	1.0	JAN 2023
E 11 / 18	EXTERNAL CORNER	1.0	JAN 2023
E 12 / 18	SOAKER FLASHING	1.0	JAN 2023
E 13 / 18	CHANGE IN CLADDING	1.0	JAN 2023
E 14 / 18	CLADDING ABUTMENT	1.0	JAN 2023
E 15 / 18	BOTTOM OF CLADDING (FLUSH)	1.0	JAN 2023
E 16 / 18	BOTTOM OF CLADDING (RECESSED)	1.0	JAN 2023
E 17 / 18	3D WINDOW FLASHINGS	1.0	JAN 2023
E 18 / 18	3D RAINWATER HEAD	1.0	JAN 2023

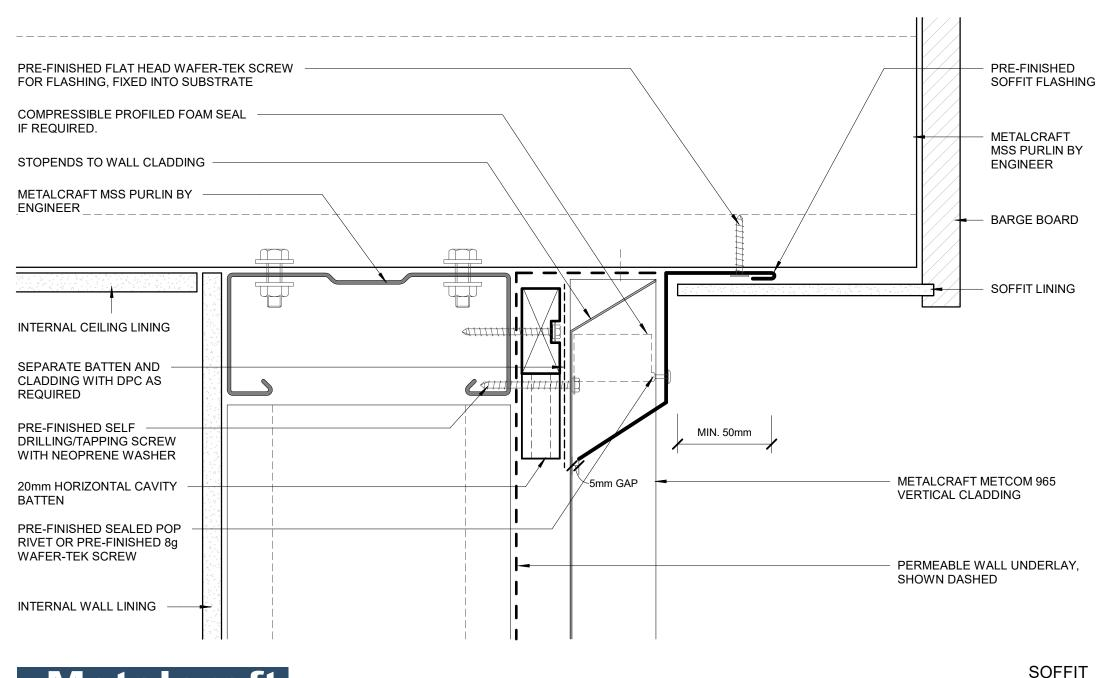


## **CVMET965**





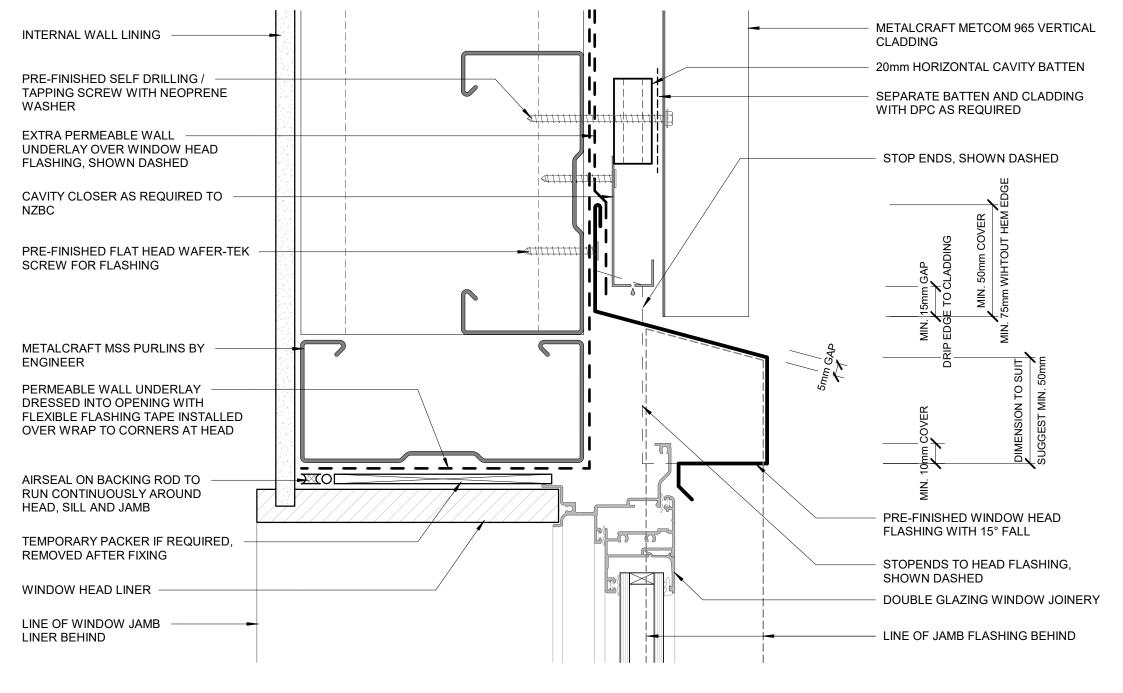
Metcom 965	Rev. 1.0	COMMERCIAL V	ERTICAL CLADDING
Reference CVMET965	Date JAN 2023	Scale 1 : 2	Sheet <b>E 02 / 18</b>





comply with underlay manufacturers recommendations and NZBC regulations.

Metcom 965	Rev. 1.0	COMMERCIAL VE	RTICAL CLADDING
Reference CVMET965	Date JAN 2023	Scale 1 : 2	Sheet E 03 / 18



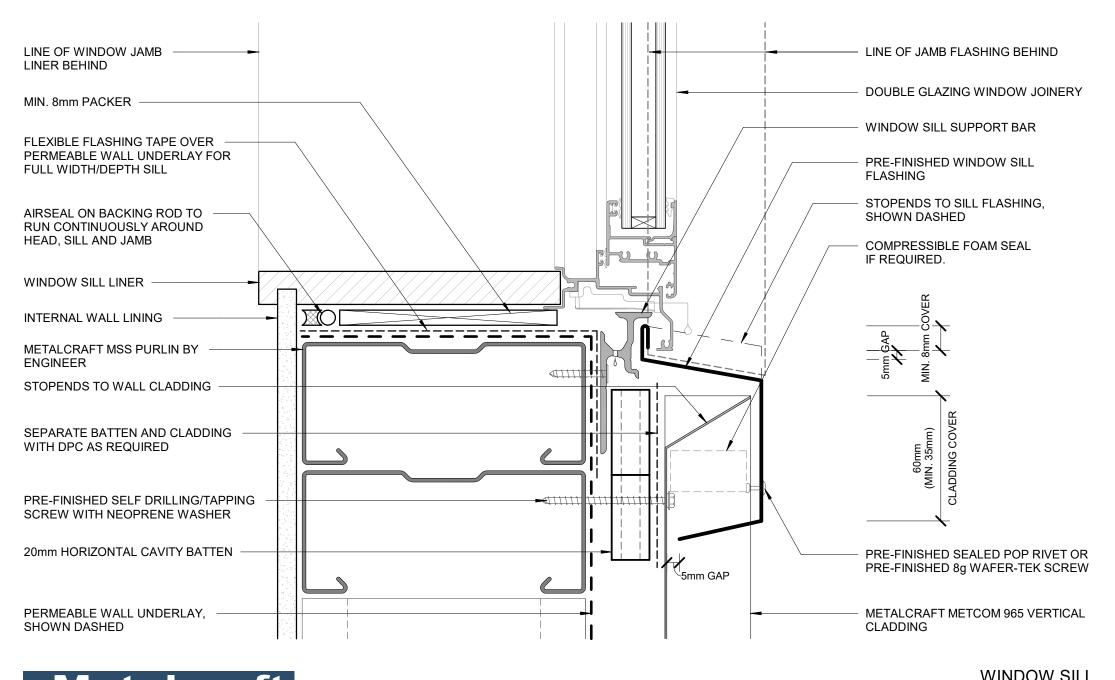


DISCLAIMER: All details are to be used for indicative purposes only and the designer should consult both the MRM code of practice version 3.0 / 2022, E2 and all other relevant building codes

Details of the supporting mechanisms are indicative only. Compliance of the supporting mechanisms is the responsibility of the designer. Construction detail can vary for wall cladding. The underlay is detailed as a single line for simplicity and is indicative only. Building paper type and method of installation should comply with underlay manufacturers recommendations and NZBC regulations.

Metcom 965	Rev. 1.0	COMMERCIAL V	ERTICAL CLADDING
Reference CVMET965	Date JAN 2023	Scale 1 : 2	Sheet E 04 / 18

WINDOW HEAD

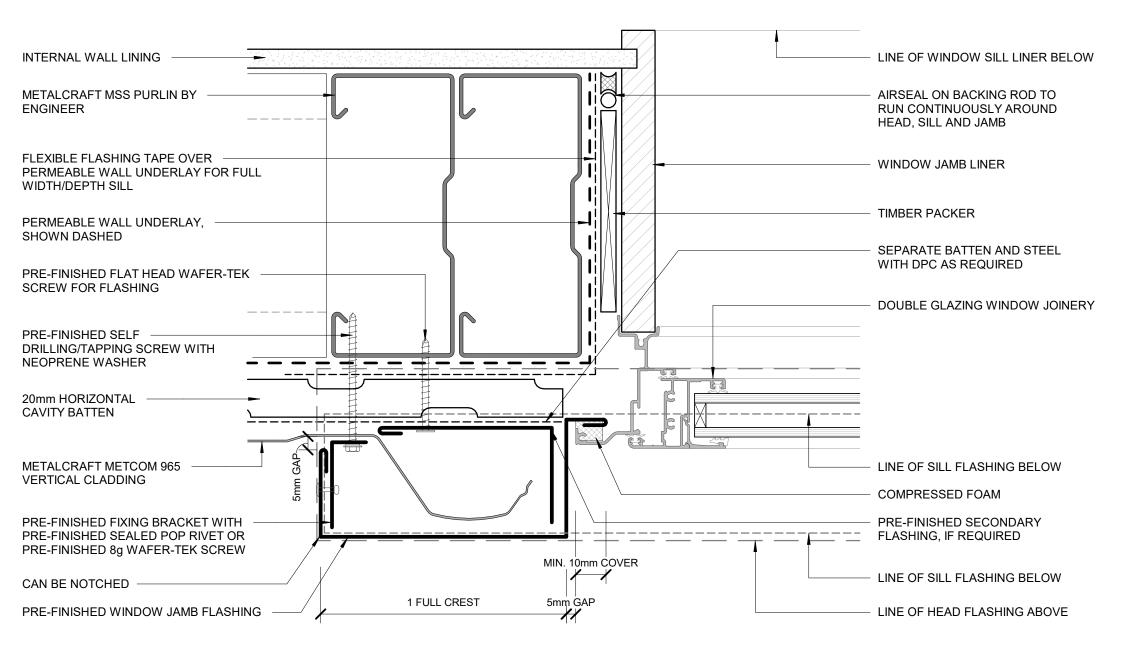




DISCLAIMER: All details are to be used for indicative purposes only and the designer should consult both the MRM code of practice version 3.0 / 2022, E2 and all other relevant building codes Details of the supporting mechanisms are indicative only. Compliance of the supporting mechanisms is

Details of the supporting mechanisms are indicative only. Compliance of the supporting mechanisms is the responsibility of the designer. Construction detail can vary for wall cladding. The underlay is detailed as a single line for simplicity and is indicative only. Building paper type and method of installation should comply with underlay manufacturers recommendations and NZBC regulations.

Metcom 965	Rev. 1.0	COMMERCIAL VI	ERTICAL CLADDING
Reference CVMET965	Date JAN 2023	Scale 1 : 2	Sheet E 05 / 18

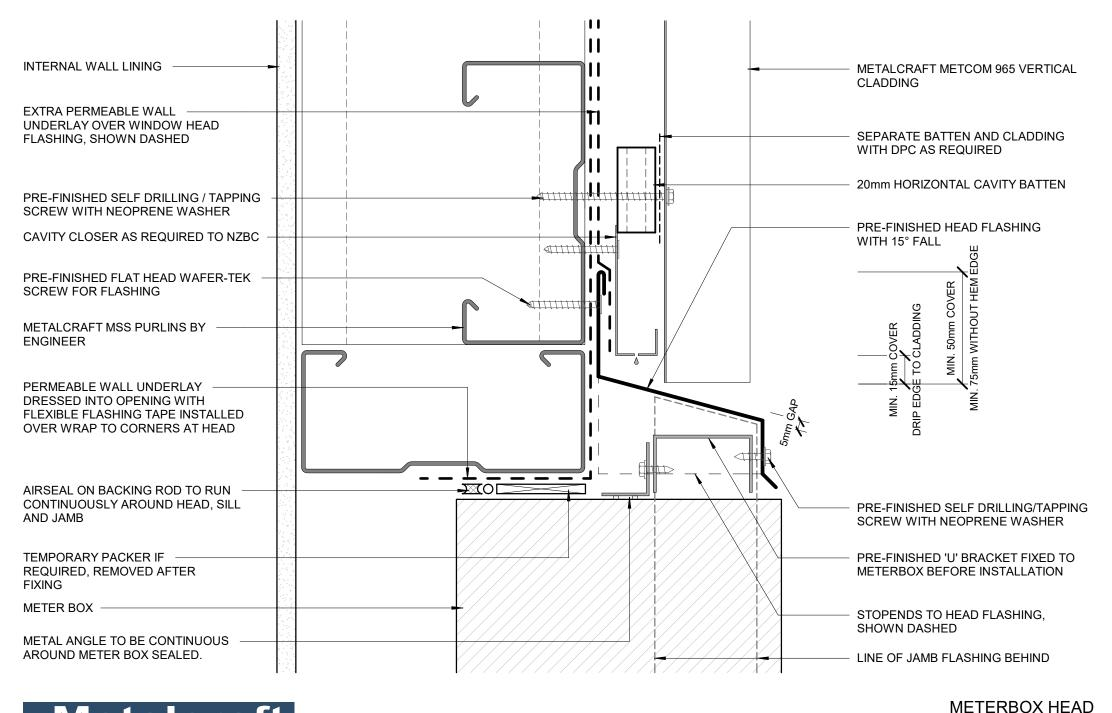




comply with underlay manufacturers recommendations and NZBC regulations.

Metcom 965	Rev. 1.0	COMMERCIAL V	ERTICAL CLADDING
Reference CVMET965	Date JAN 2023	Scale 1 : 2	Sheet <b>E 06 / 18</b>

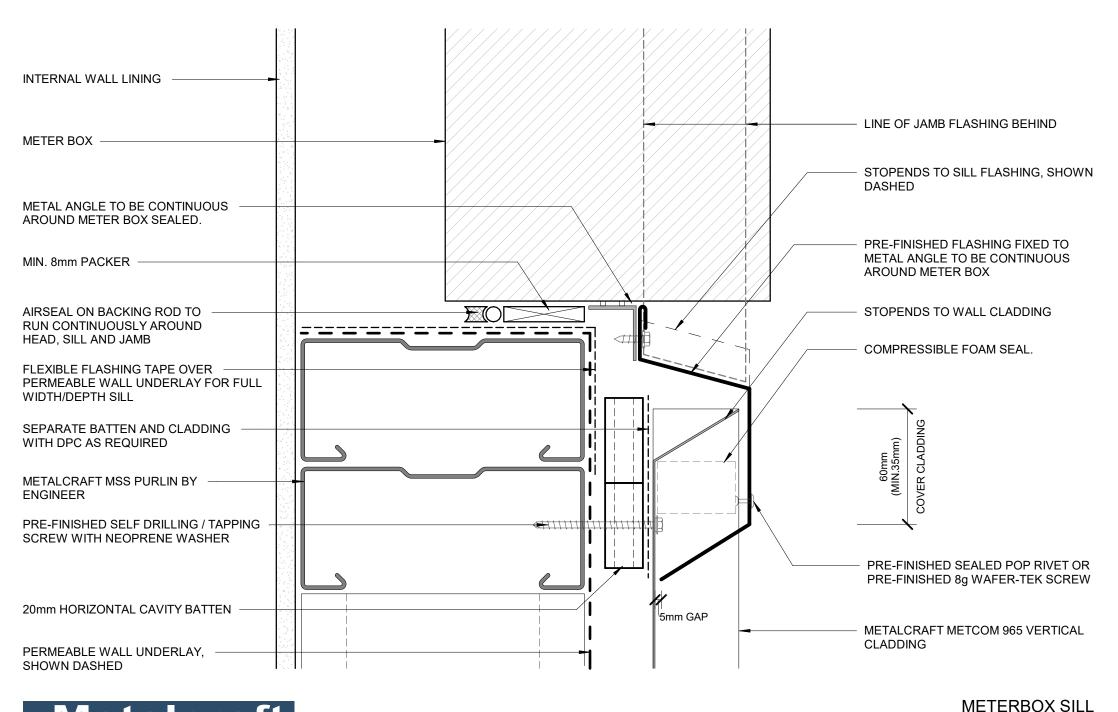
WINDOW JAMB





comply with underlay manufacturers recommendations and NZBC regulations.

Metcom 965	Rev. 1.0	COMMERCIA	L VERTICAL CLADDING
Reference CVMET965	Date JAN 2023	Scale 1 : 2	Sheet <b>E 07 / 18</b>

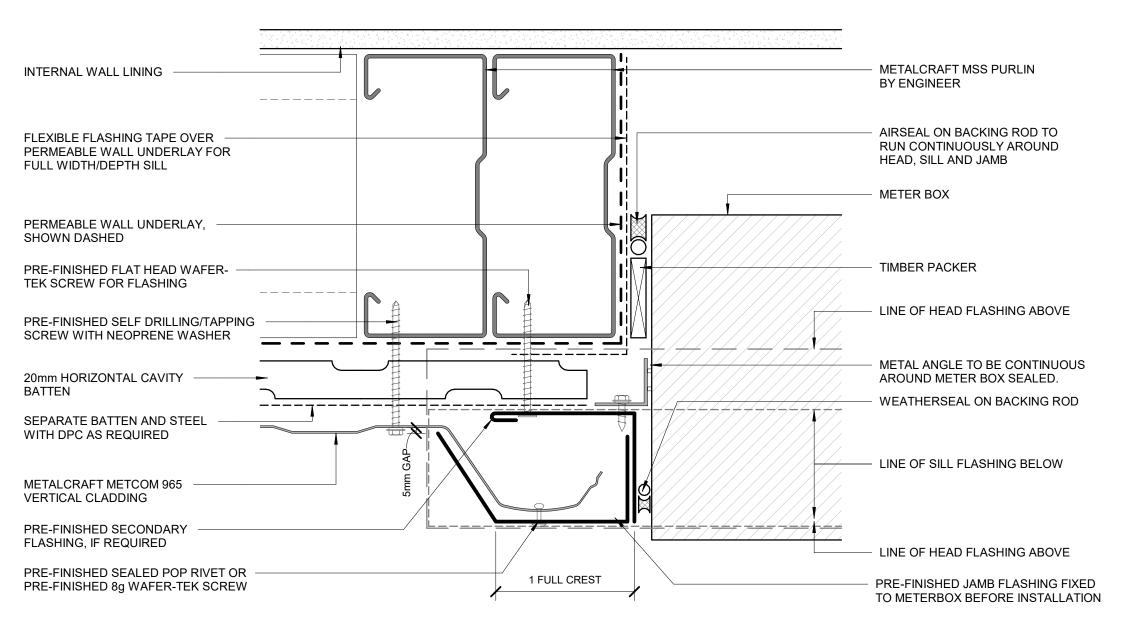




DISCLAIMER: All details are to be used for indicative purposes only and the designer should consult both the MRM code of practice version 3.0 / 2022, E2 and all other relevant building codes Details of the supporting mechanisms are indicative only. Compliance of the supporting mechanisms is

Decision of the Supporting interchanging the interchange of the supporting interchanging the supporting interchanging the interchange of the supporting interchanging the supporting interchanging the support of the su

Metcom 965	Rev. 1.0	COMMERCIA	L VERTICAL CLADDING
Reference CVMET965	Date JAN 2023	Scale 1 : 2	Sheet <b>E 08 / 18</b>

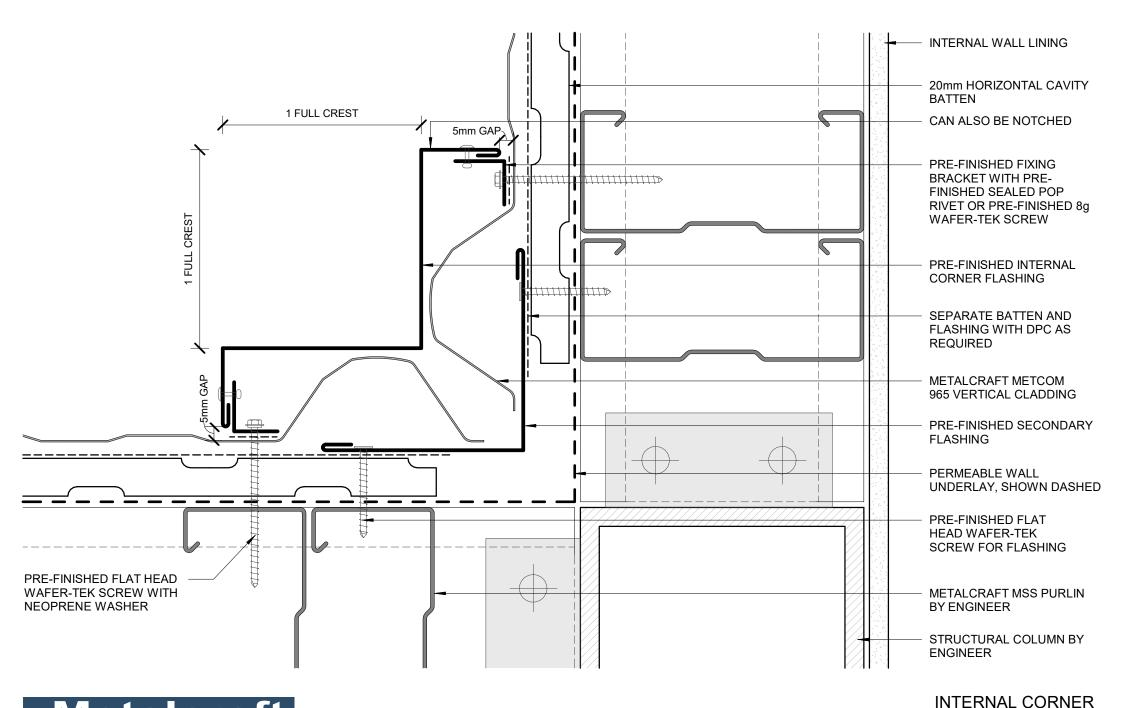




comply with underlay manufacturers recommendations and NZBC regulations.

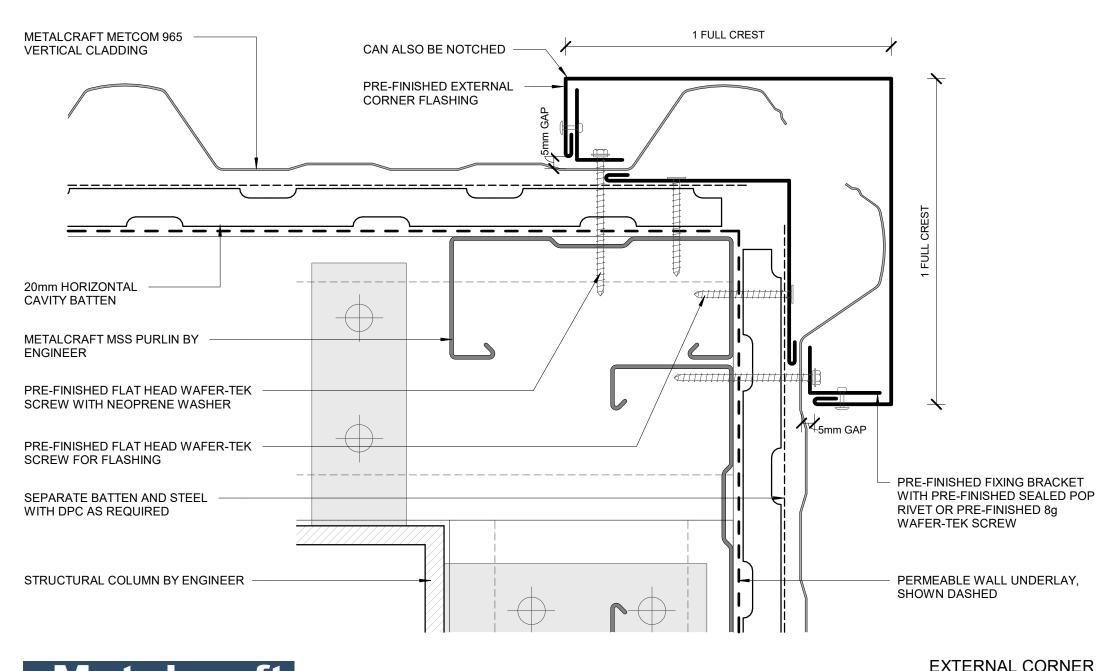
Metcom 965	Rev. 1.0	COMMERCIA	L VERTICAL CLADDING
Reference CVMET965	Date JAN 2023	Scale 1 : 2	Sheet <b>E 09 / 18</b>

METERBOX JAMB





Metcom 965	Rev. 1.0	COMMERCIAL VE	RTICAL CLADDING
Reference CVMET965	Date JAN 2023	Scale 1 : 2	Sheet E 10 / 18

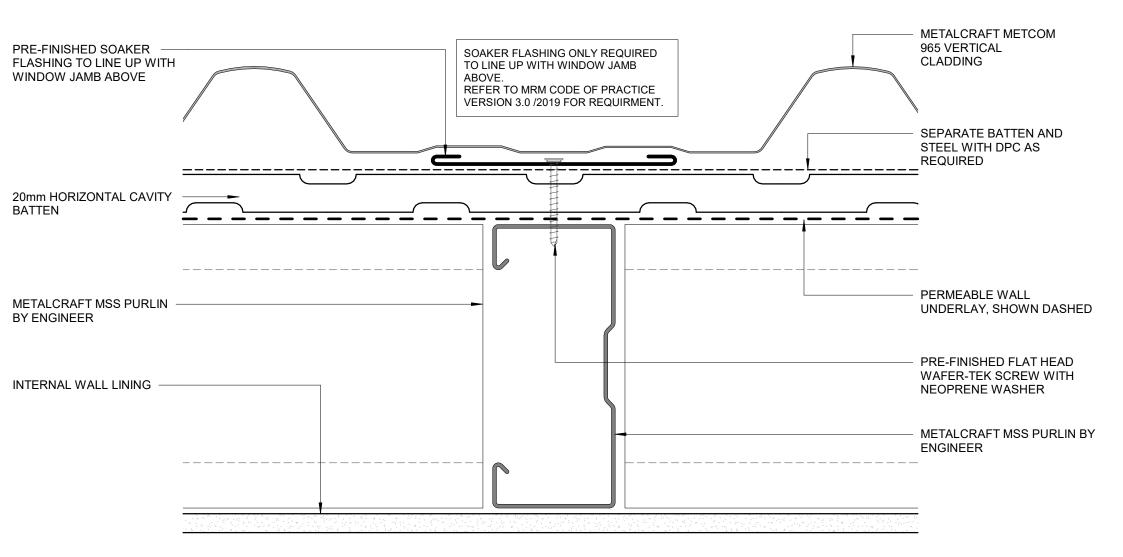




DISCLAIMER: All details are to be used for indicative purposes only and the designer should consult both the MRM code of practice version 3.0 / 2022, E2 and all other relevant building codes Details of the supporting mechanisms are indicative only. Compliance of the supporting mechanisms is detailed to the support of th

Because of the depoting mechanisms the method the time, complanted or had septencing indicationalistic to the responsibility of the designer. Construction detail can vary for wall cladding. The underlay is detailed as a single line for simplicity and is indicative only. Building paper type and method of installation should comply with underlay manufacturers recommendations and NZBC regulations.

		_/	
Metcom 965	Rev. 1.0	COMMERCIA	L VERTICAL CLADDING
Reference CVMET965	Date JAN 2023	Scale 1 : 2	Sheet <b>E 11 / 18</b>



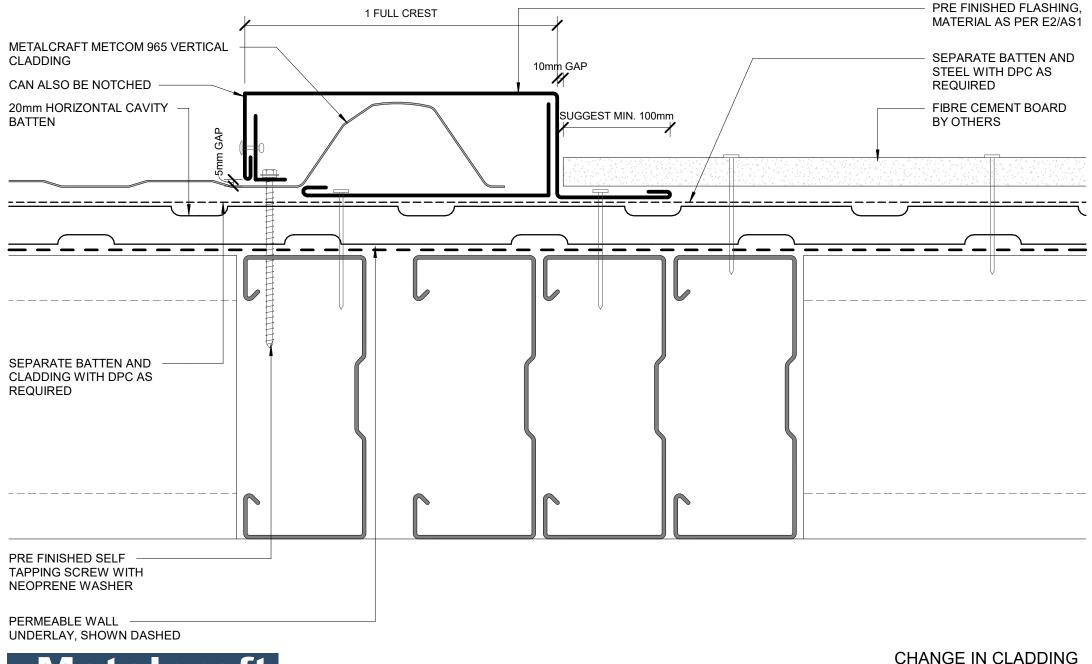


DISCLAIMER: All details are to be used for indicative purposes only and the designer should consult both the MRM code of practice version 3.0 / 2022, E2 and all other relevant building codes Details of the supporting mechanisms are indicative only. Compliance of the supporting mechanisms is the responsibility of the designer. Construction detail can vary for wall cladding. The underlay is detailed

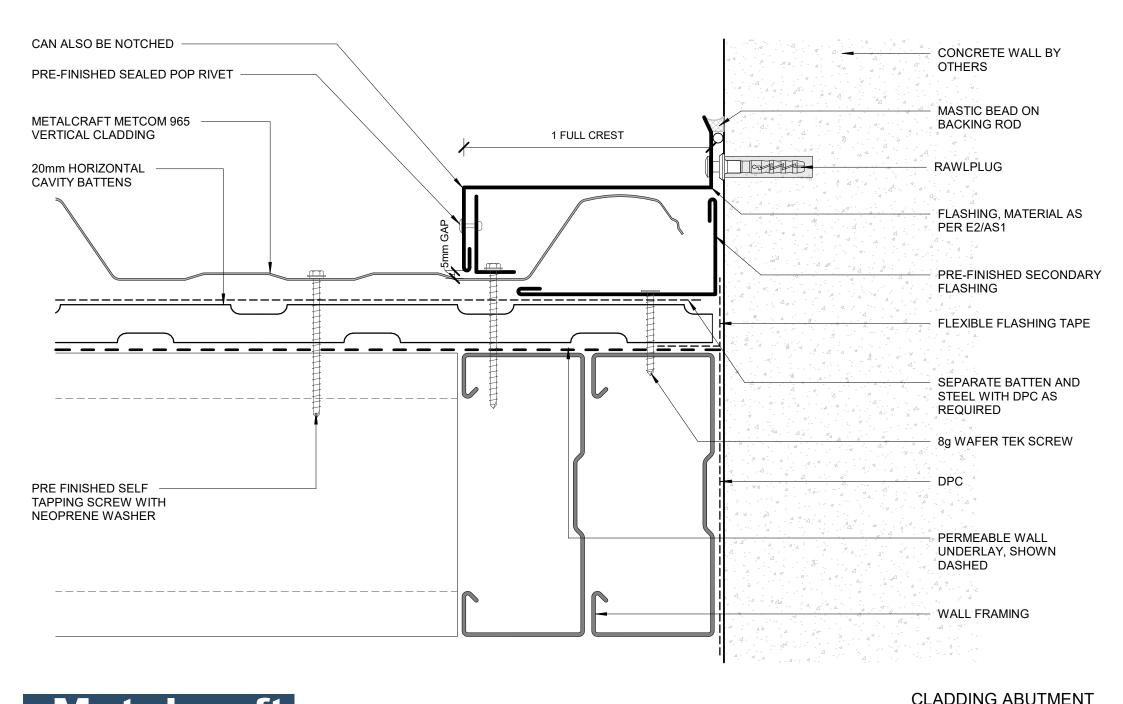
the responsibility of the designer. Construction detail can vary for wall cladding. The underlay is detailed
as a single line for simplicity and is indicative only. Building paper type and method of installation should
comply with underlay manufacturers recommendations and NZBC regulations.

Metcom 965	Rev. 1.0	COMMERCIAL VERTICAL CLADDING	
Reference CVMET965	Date JAN 2023	Scale 1 : 2	Sheet E 12 / 18

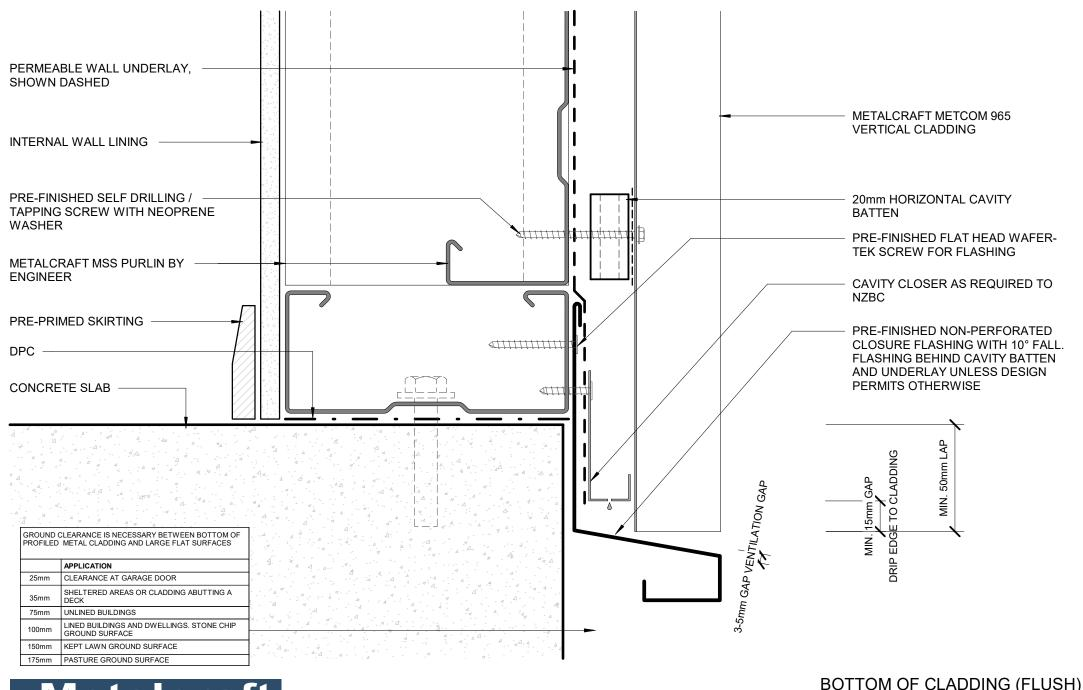
SOAKER FLASHING



Metcom 965	Rev. 1.0	COMMERCIAL VERTICAL CLADDING	
Reference CVMET965	Date JAN 2023	Scale 1 : 2	Sheet <b>E 13 / 18</b>



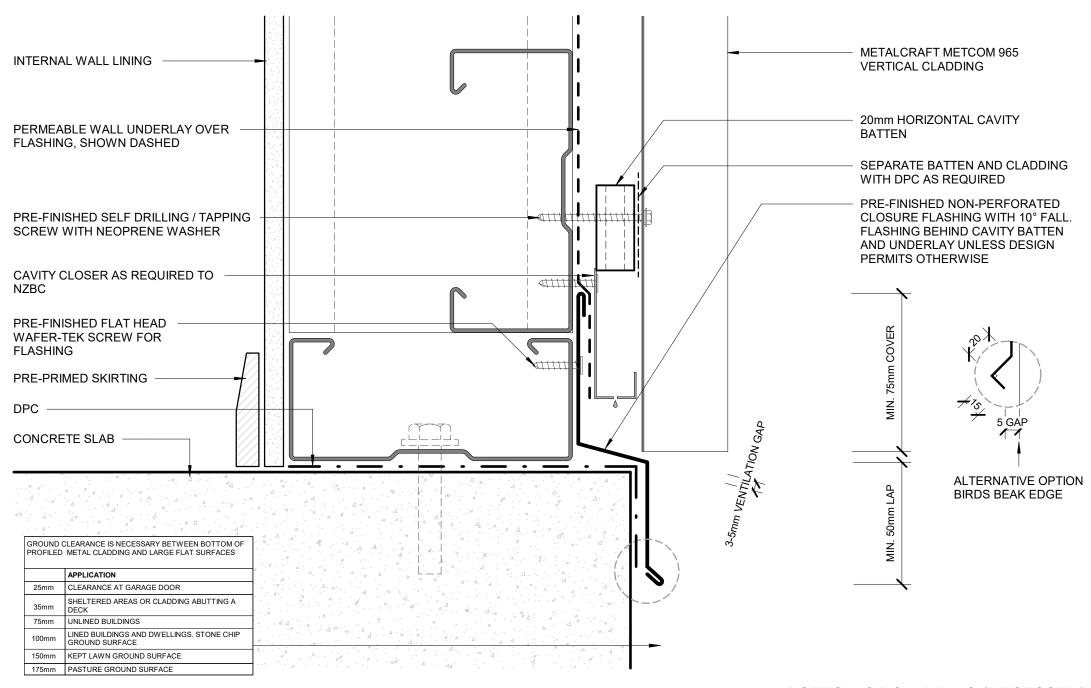
Metcom 965	Rev. 1.0	COMMERCIAL VERTICAL CLADDING	
Reference CVMET965	Date JAN 2023	Scale 1 : 2	Sheet <b>E 14 / 18</b>



DISCLAIMER: All details are to be used for indicative purposes only and the designer should consult both the MRM code of practice version 3.0 / 2022, E2 and all other relevant building codes

Details of the supporting mechanisms are indicative only. Compliance of the supporting mechanisms is the responsibility of the designer. Construction detail can vary for wall cladding. The underlay is detailed as a single line for simplicity and is indicative only. Building paper type and method of installation should comply with underlay manufacturers recommendations and NZBC regulations.

Metcom 965	Rev. 1.0	COMMERCIA	L VERTICAL CLADDING
Reference CVMET965	Date JAN 2023	Scale 1 : 2	Sheet <b>E 15 / 18</b>



Metcom 965

Reference CVMET965

Metalcraft Roofing www.metalcraftgroup.co.nz

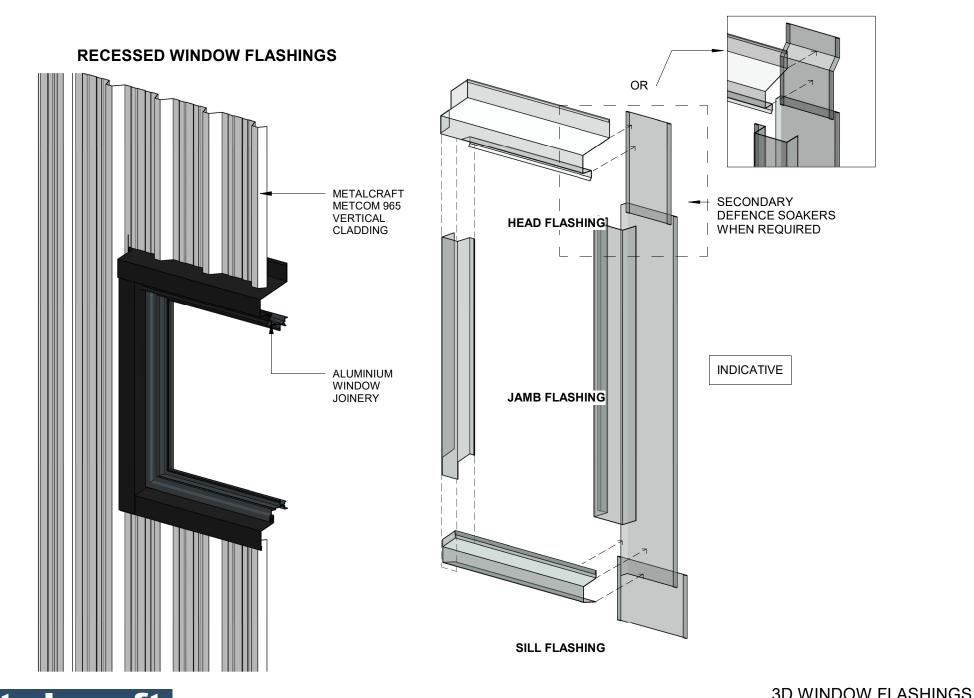
DISCLAIMER: All details are to be used for indicative purposes only and the designer should consult both the MRM code of practice version 3.0 / 2022, E2 and all other relevant building codes Details of the supporting mechanisms are indicative only. Compliance of the supporting mechanisms is the responsibility of the designer. Construction detail can vary for wall cladding. The underlay is detailed as a single line for simplicity and is indicative only. Building paper type and method of installation should comply with underlay manufacturers recommendations and NZBC regulations.

BOTTC	M OF CLADDING (RECESSED)
Rev. 1.0	COMMERCIAL VERTICAL CLADDING

Scale 1:2

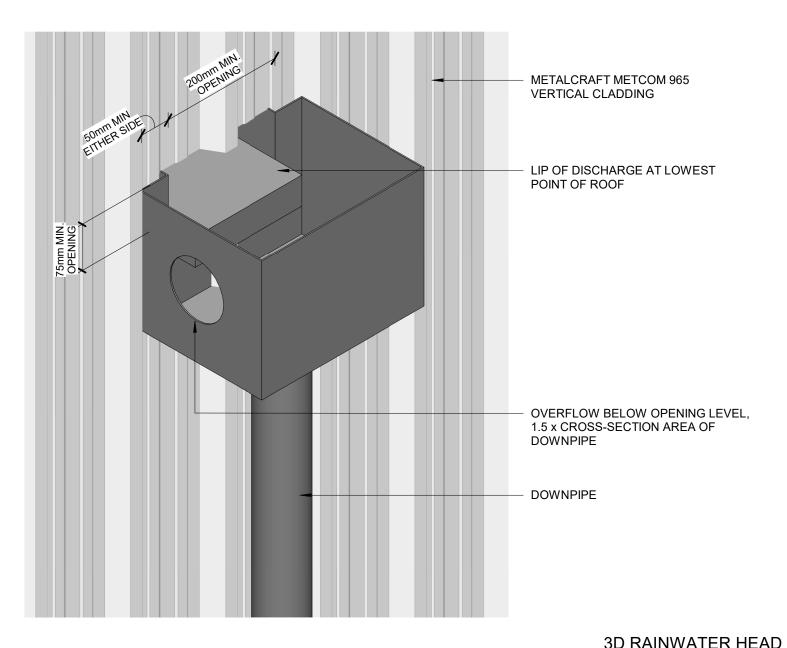
Date JAN 2023

Sheet E 16 / 18





Metcom 965	Rev. 1.0	COMMERCIAL VERTICAL CLADDING	
Reference CVMET965	Date JAN 2023	Scale	Sheet E 17 / 18





		•=	
Metcom 965	Rev. 1.0	COMMERC	IAL VERTICAL CLADDING
Reference CVMET965	Date JAN 2023	Scale	Sheet <b>E 18 / 18</b>