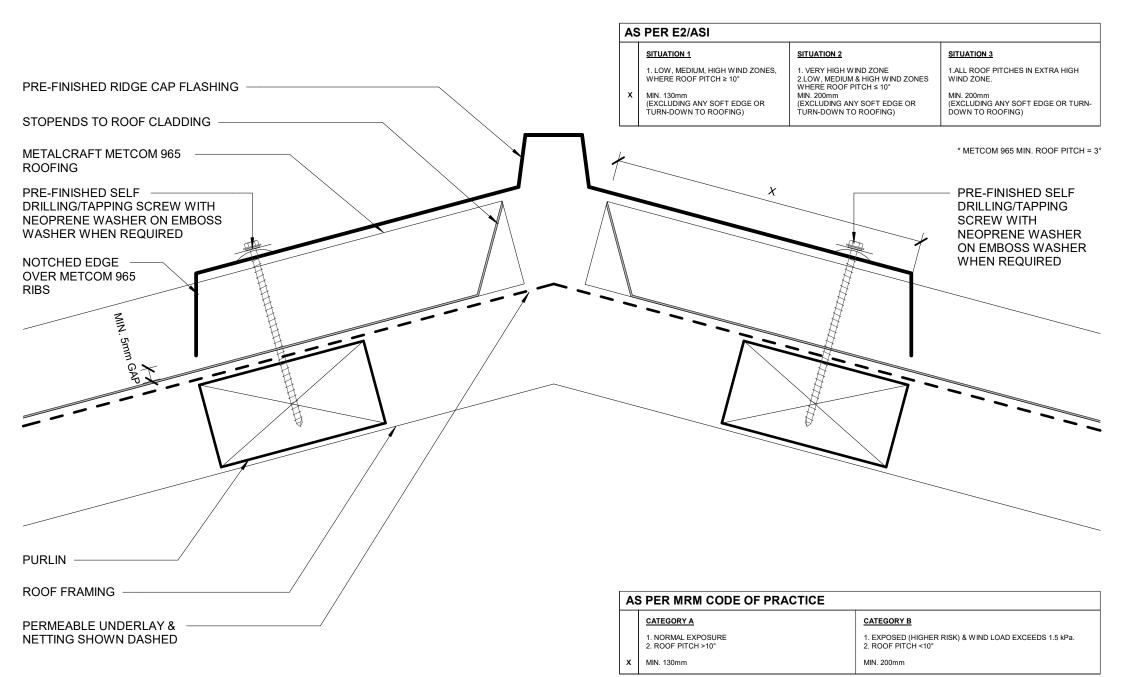
Metcom 965

RESIDENTIAL ROOFING

DETAIL LIST		<u>Revision</u>	Date	DETAIL LIST		Revision	<u>Date</u>
A 00 / 29	COVER SHEET			A 15 / 29	FLUSH EAVE WITH EXTERNAL GUTTER BRACKET	1.0	JAN 2023
A 01 / 29	ROOF RIDGE	1.0	JAN 2023	A 16 / 29	BARGE WITH PROFILED CLADDING	1.0	JAN 2023
A 02 / 29	ROOF RIDGE (ROUND)	1.0	JAN 2023	A 17 / 29	BARGE OVERHANG	1.0	JAN 2023
A 03 / 29	SAWTOOTH RIDGE	1.0	JAN 2023	A 18 / 29	PARAPET WITH TRANSVERSE APRON	1.0	JAN 2023
A 04 / 29	SAWTOOTH EAVE	1.0	JAN 2023	A 19 / 29	TRANSVERSE APRON	1.0	JAN 2023
A 05 / 29	ROOF VALLEY	1.0	JAN 2023	A 20 / 29	PARALLEL APRON	1.0	JAN 2023
A 06 / 29	ROOF VALLEY BAFFLE	1.0	JAN 2023	A 21 / 29	PIPE PENETRATION DIRECT FIXED BOOT FLASHIN	G 1.0	JAN 2023
A 07 / 29	INTERNAL GUTTER	1.0	JAN 2023	A 22 / 29	PIPE PENETRATION BACK TRAY BOOT FLASHING	1.0	JAN 2023
A 08 / 29	PARALLEL HIDDEN GUTTER	1.0	JAN 2023	A 23 / 29	3D RIDGE BARGE JUNCTION	1.0	JAN 2023
A 09 / 29	PARALLEL HIDDEN GUTTER (2 PART FLASHING)	1.0	JAN 2023	A 24 / 29	3D DUTCH GABLE	1.0	JAN 2023
A 10 / 29	ROOF - CHANGE PITCH	1.0	JAN 2023	A 25 / 29	3D APRON	1.0	JAN 2023
A 11 / 29	MANSARD	1.0	JAN 2023	A 26 / 29	3D BACK TRAY FLASHING	1.0	JAN 2023
A 12 / 29	EAVE WITH METALLINE FASCIA	1.0	JAN 2023	A 27 / 29	3D CHIMNEY PENETRATION	1.0	JAN 2023
A 13 / 29	EAVE WITH SNOW STRAP	1.0	JAN 2023	A 28 / 29	3D RIDGE/BARGE FLASHINGS	1.0	JAN 2023
A 14 / 29	FLUSH EAVE WITH INTERNAL GUTTER BRACKET	1.0	JAN 2023	A 29 / 29	3D DUTCH GABLE FLASHINGS	1.0	JAN 2023



RRMET965



Netalcraft Roofing

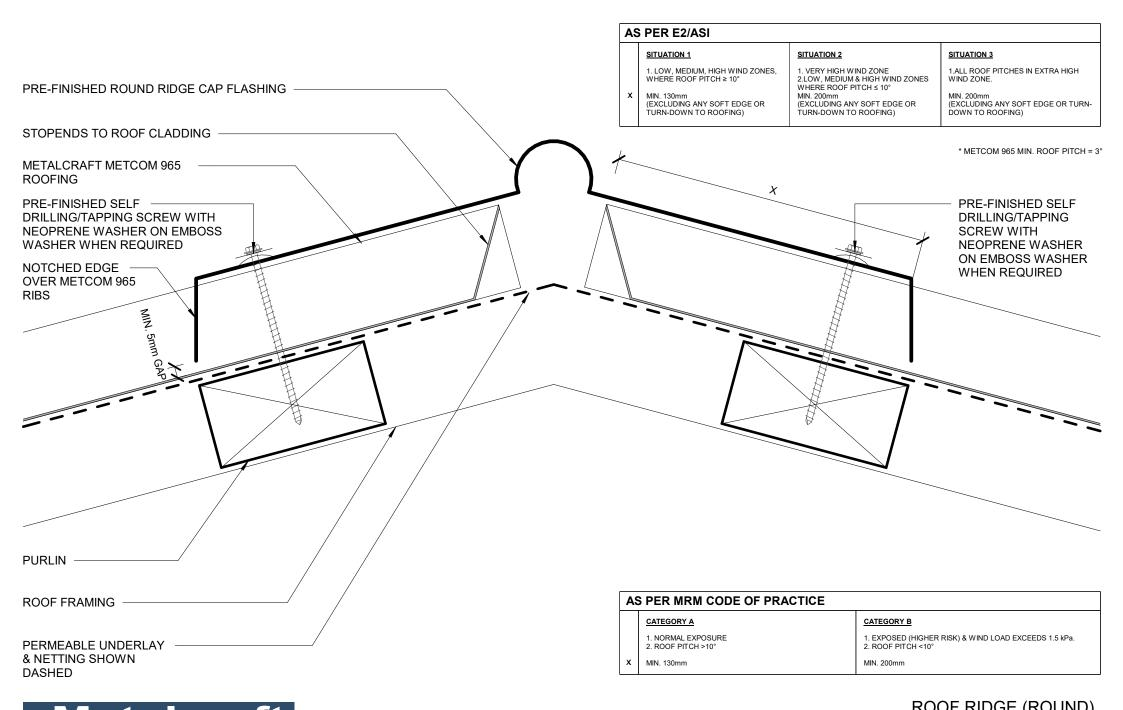
www.metalcraftgroup.co.nz

DISCLAIMER: All details are to be used for indicative purposes only and the designer should consult both the MRM code of practice version 3.0 / 2022, E2 and all other relevant building codes Details of the supporting mechanisms are indicative only. Compliance of the supporting mechanisms is

the responsibility of the designer. Construction detail can vary for wall cladding. The underlay is detailed as a single line for simplicity and is indicative only. Building paper type and method of installation should comply with underlay manufacturers recommendations and NZBC regulations.

Metcom 965	Rev. 1.0		RESIDENTAIL ROOFING
Reference RRME	T965 Date JAN 2023	Scale 1 : 2	Sheet A 01 / 29

ROOF RIDGE



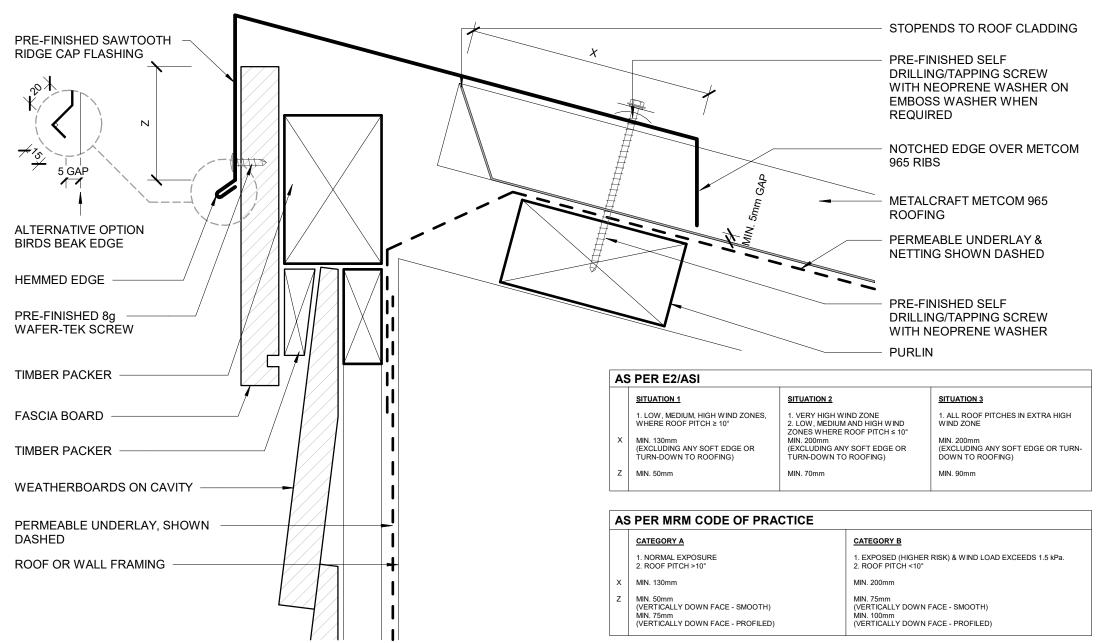


DISCLAIMER: All details are to be used for indicative purposes only and the designer should consult both the MRM code of practice version 3.0 / 2022, E2 and all other relevant building codes Details of the supporting mechanisms are indicative only. Compliance of the supporting mechanisms is

Details of the supporting mechanisms are indicative only. Compliance of the supporting mechanisms is the responsibility of the designer. Construction detail can vary for wall cladding. The underlay is detailed as a single line for simplicity and is indicative only. Building paper type and method of installation should comply with underlay manufacturers recommendations and NZBC regulations.

		1.001 1	
Metcom 965	Rev. 1.0		RESIDENTAIL ROOFING
Reference RRMET965	Date JAN 2023	Scale 1 : 2	Sheet A 02 / 29

SAWTOOTH RIDGE

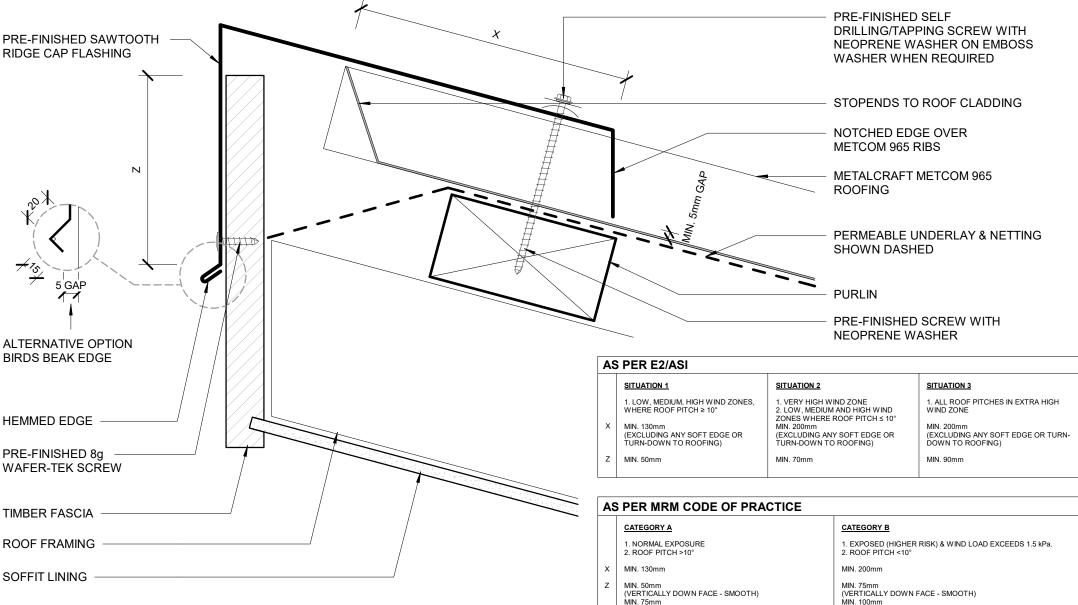


Metalcraft Roofing www.metalcraftgroup.co.nz

DISCLAIMER: All details are to be used for indicative purposes only and the designer should consult both the MRM code of practice version 3.0 / 2022, E2 and all other relevant building codes Details of the supporting mechanisms are indicative only. Compliance of the supporting mechanisms is the resonance indicative construction detail con your for undi leaded to The underday is detailed

the responsibility of the designer. Construction detail can vary for wall cladding. The underlay is detailed as a single line for simplicity and is indicative only. Building paper type and method of installation should comply with underlay manufacturers recommendations and NZBC regulations.

Metcom 965	Rev. 1.0		RESIDENTAIL ROOFING
Reference RRMET965	Date JAN 2023	Scale 1 : 2	Sheet A 03 / 29



MIN. 100mm (VERTICALLY DOWN FACE - PROFILED)

SAWTOOTH EAVE

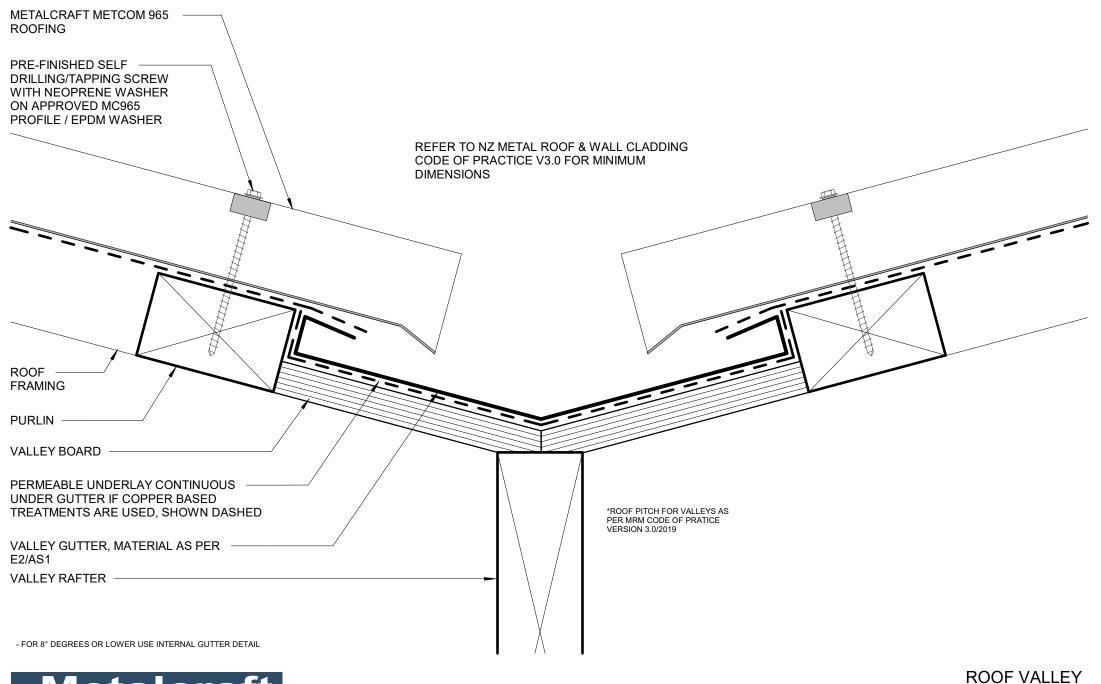


DISCLAIMER: All details are to be used for indicative purposes only and the designer should consult both the MRM code of practice version 3.0 / 2022, E2 and all other relevant building codes Details of the supporting mechanisms are indicative only. Compliance of the supporting mechanisms is

Details of the supporting mechanisms are indicative only. Compliance of the supporting mechanisms is the responsibility of the designer. Construction detail can vary for wall cladding. The underlay is detailed as a single line for simplicity and is indicative only. Building paper type and method of installation should comply with underlay manufacturers recommendations and NZBC regulations.

Metcom 965	Rev. 1.0		RESIDENTAIL ROOFING
Reference RRMET965	Date JAN 2023	Scale 1 : 2	Sheet A 04 / 29

(VERTICALLY DOWN FACE - PROFILED)

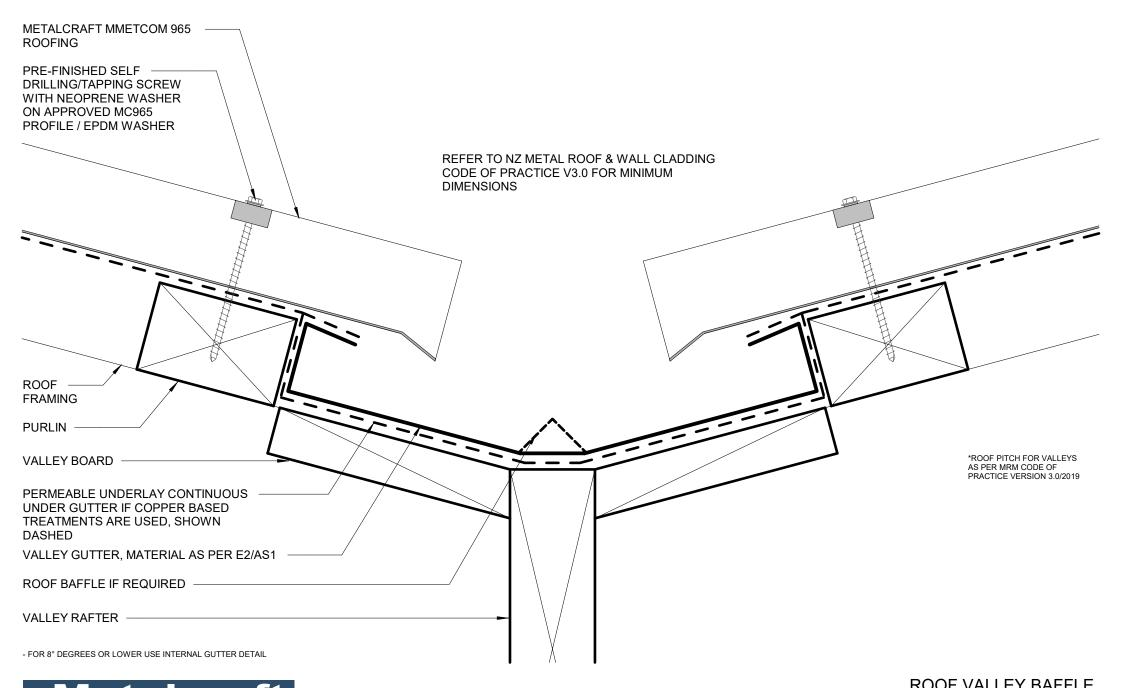




DISCLAIMER: All details are to be used for indicative purposes only and the designer should consult both the MRM code of practice version 3.0 / 2022, E2 and all other relevant building codes Details of the supporting mechanisms are indicative only. Compliance of the supporting mechanisms is the responsibility of the designer. Construction detail can vary for wall cladding. The underlay is detailed as a single line for simplicity and is indicative only. Building paper type and method of installation should

comply with underlay manufacturers recommendations and NZBC regulations.

Metcom 965	Rev. 1.0		RESIDENTAIL ROOFING
Reference RRMET965	Date JAN 2023	Scale 1 : 2	Sheet A 05 / 29

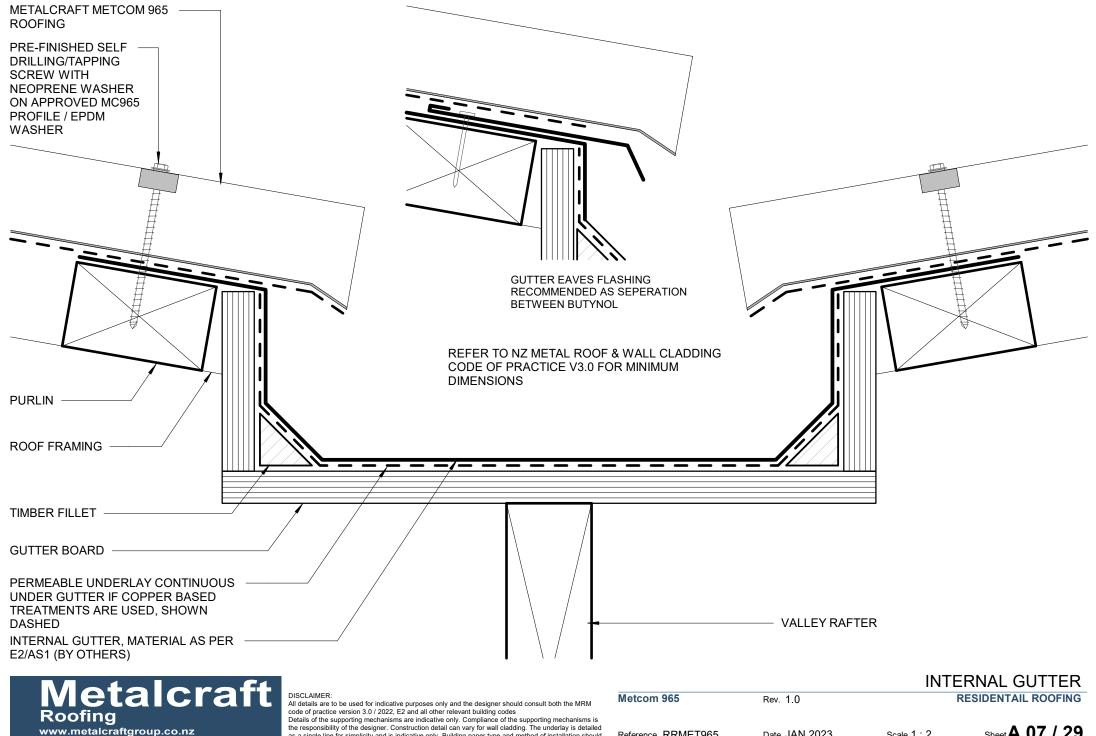




DISCLAIMER: All details are to be used for indicative purposes only and the designer should consult both the MRM code of practice version 3.0 / 2022, E2 and all other relevant building codes Details of the supporting mechanisms are indicative only. Compliance of the supporting mechanisms is detailed to the supporting mechanisms are indicative only. the responsibility of the designer. Construction detail can vary for wall cladding. The underlay is detailed as a single line for simplicity and is indicative only. Building paper type and method of installation should

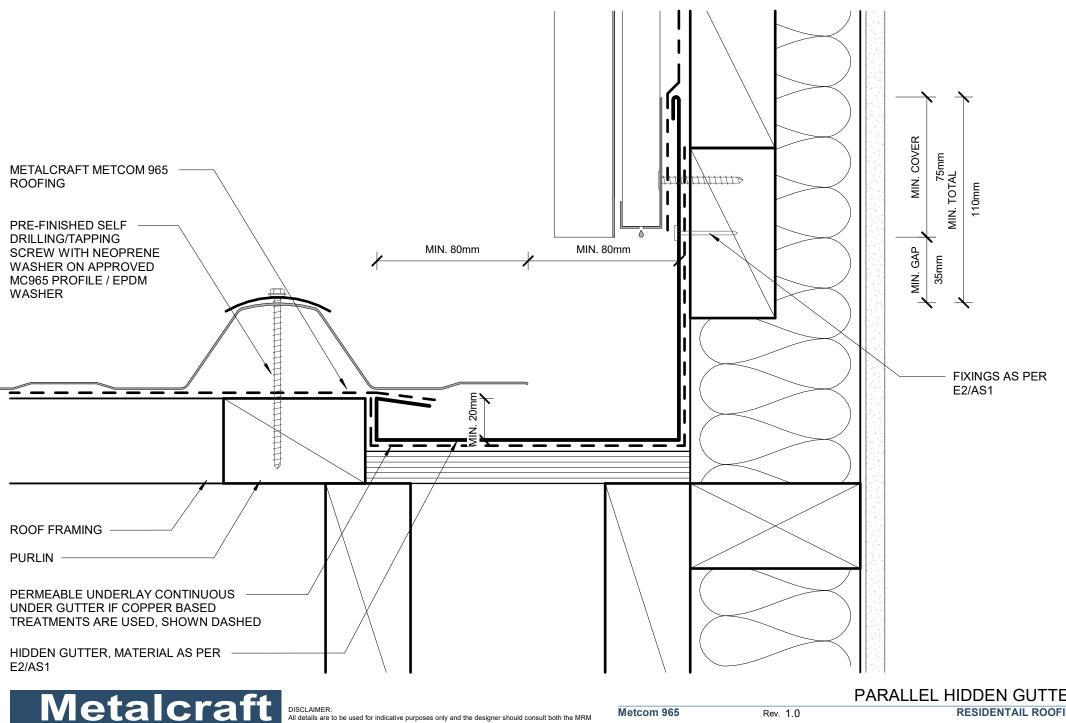
comply with underlay manufacturers recommendations and NZBC regulations.

		1.001	
Metcom 965	Rev. 1.0		RESIDENTAIL ROOFING
Reference RRMET965	Date JAN 2023	Scale 1 : 2	Sheet A 06 / 29



as a single line for simplicity and is indicative only. Building paper type and method of installation should comply with underlay manufacturers recommendations and NZBC regulations.

Reference RRMET965	Date JAN 2023	Scale 1:2	Sheet A 07 / 29



Reference RRMET965

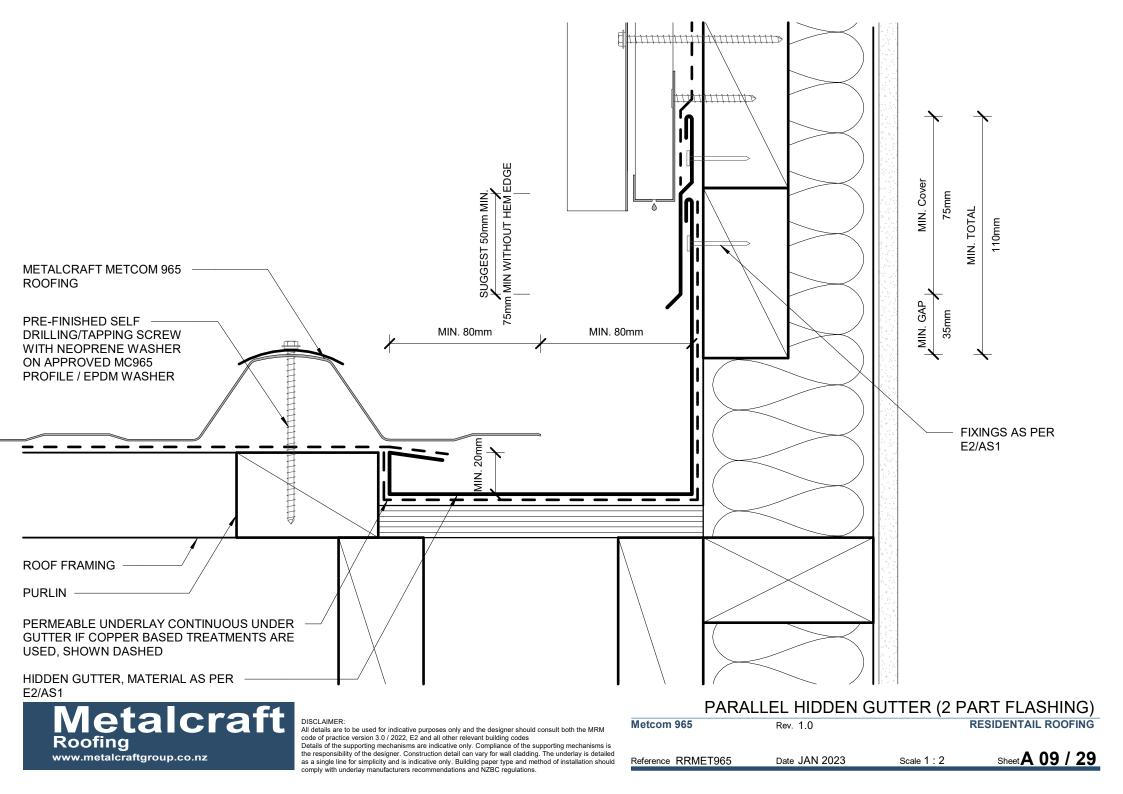
DISCLAIMER: All details are to be used for indicative purposes only and the designer should consult both the MRM code of practice version 3.01 / 2022, E2 and all other relevant building codes Details of the supporting mechanisms are indicative only. Compliance of the supporting mechanisms is the responsibility of the designer. Construction detail can vary for wall cladding. The underlay is detailed as a single line for simplicity and is indicative only. Building paper type and method of installation should comply with underlay manufacturers recommendations and NZBC regulations.

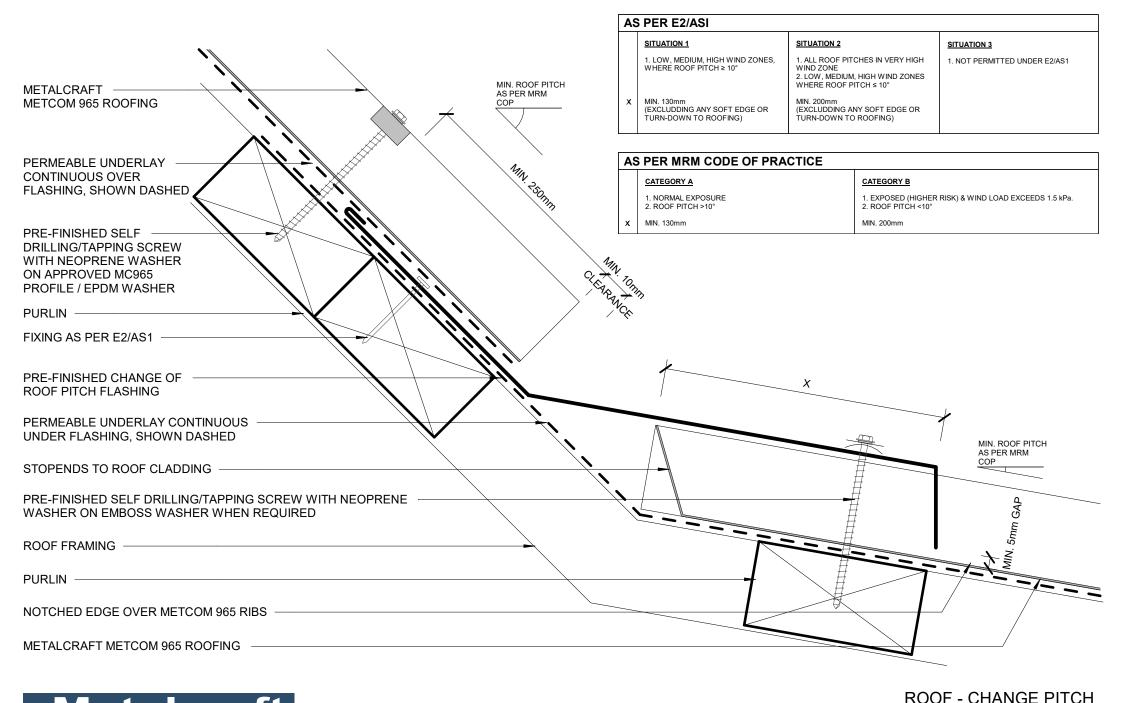
Roofing

www.metalcraftgroup.co.nz

F	ARALLEL HIDDEN GUTTER
	RESIDENTAIL ROOFING

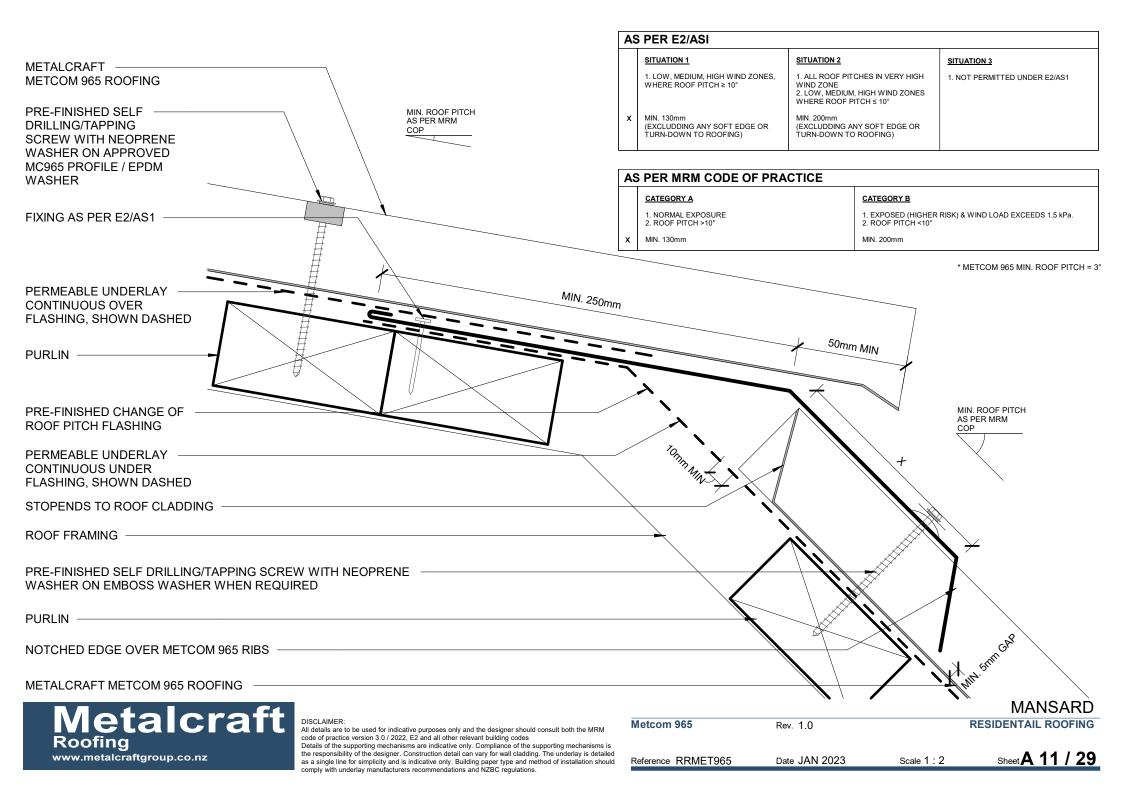
Date JAN 2023	Scale 1 : 2	Sheet A 08 / 29

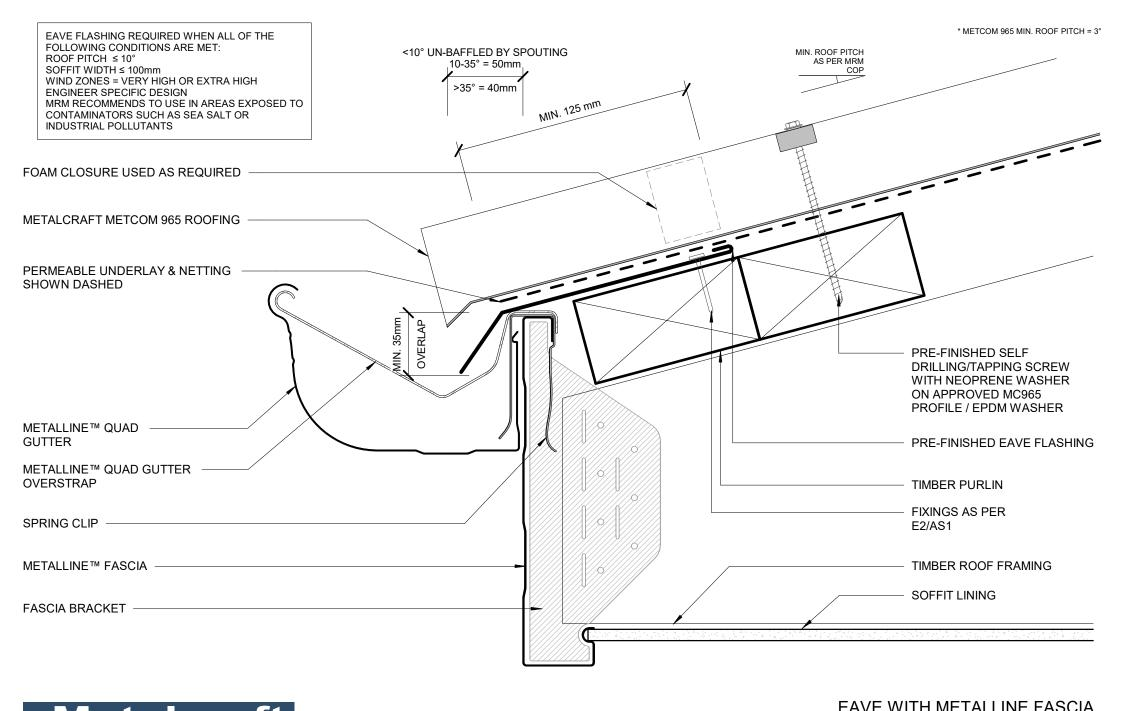






Metcom 965	Rev. 1.0		RESIDENTAIL ROOFING
Reference RRMET965	Date JAN 2023	Scale 1 : 2	Sheet A 10 / 29



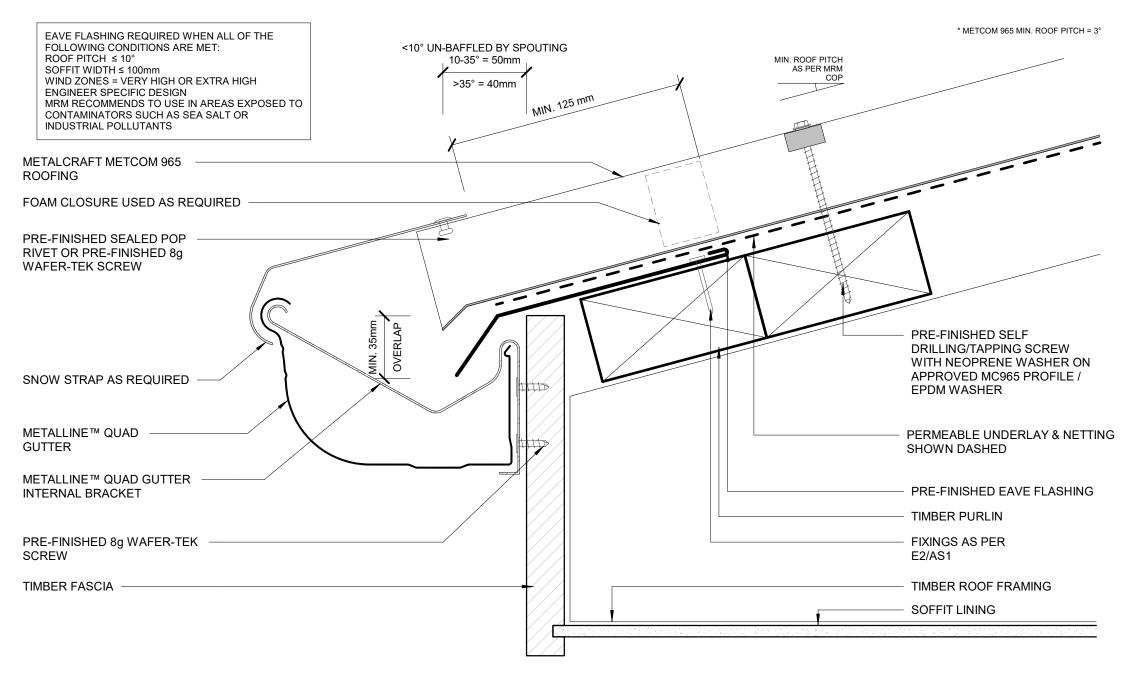




DISCLAIMER: All details are to be used for indicative purposes only and the designer should consult both the MRM code of practice version 3.0 / 2022, E2 and all other relevant building codes Details of the supporting mechanisms are indicative only. Compliance of the supporting mechanisms is

Decaise of the supporting inectianisms are influence on the supporting the characteristic of the supporting the characteristic of the support of the support

Metcom 965 Rev. 1.0			RESIDENTAIL ROOFING
Reference RRMET965 Date JA	N 2023	Scale 1 : 2	Sheet A 12 / 29



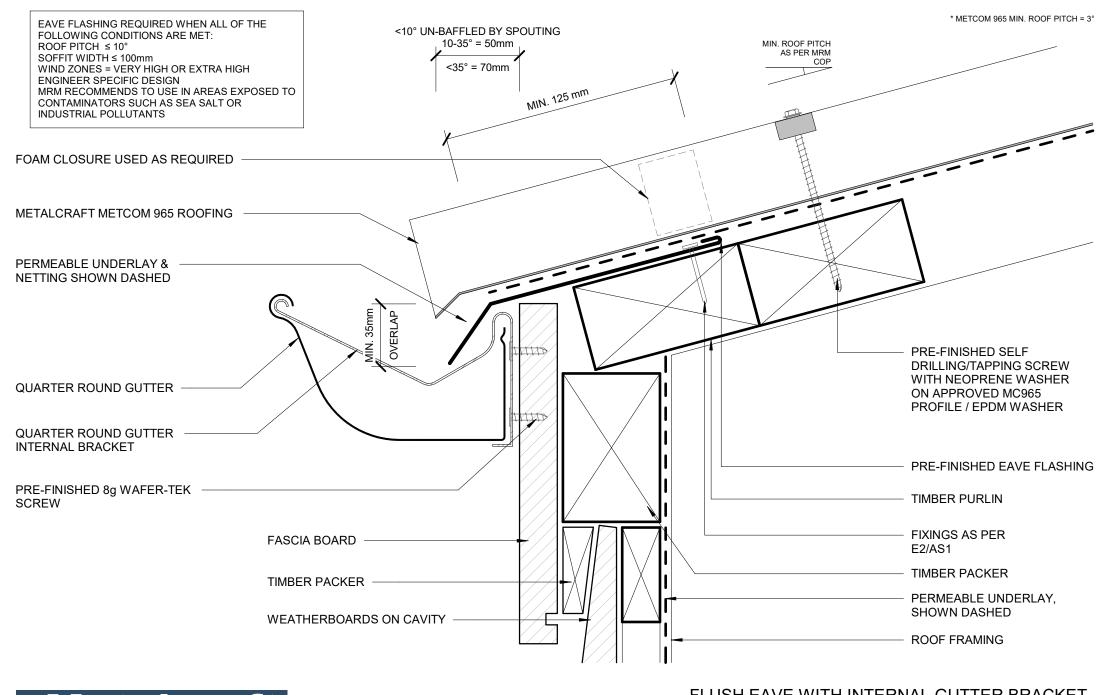


DISCLAIMER: All details are to be used for indicative purposes only and the designer should consult both the MRM code of practice version 3.0 / 2022, E2 and all other relevant building codes Details of the supporting mechanisms are indicative only. Compliance of the supporting mechanisms is the responsibility of the designer. Construction detail can vary for wall cladding. The underlay is detailed as a single line for simplicity and is indicative only. Building paper type and method of installation should

comply with underlay manufacturers recommendations and NZBC regulations.

Metcom 965	Rev. 1.0		RESIDENTAIL ROOFING
Reference RRMET965	Date JAN 2023	Scale 1 : 2	Sheet A 13 / 29

EAVE WITH SNOW STRAP

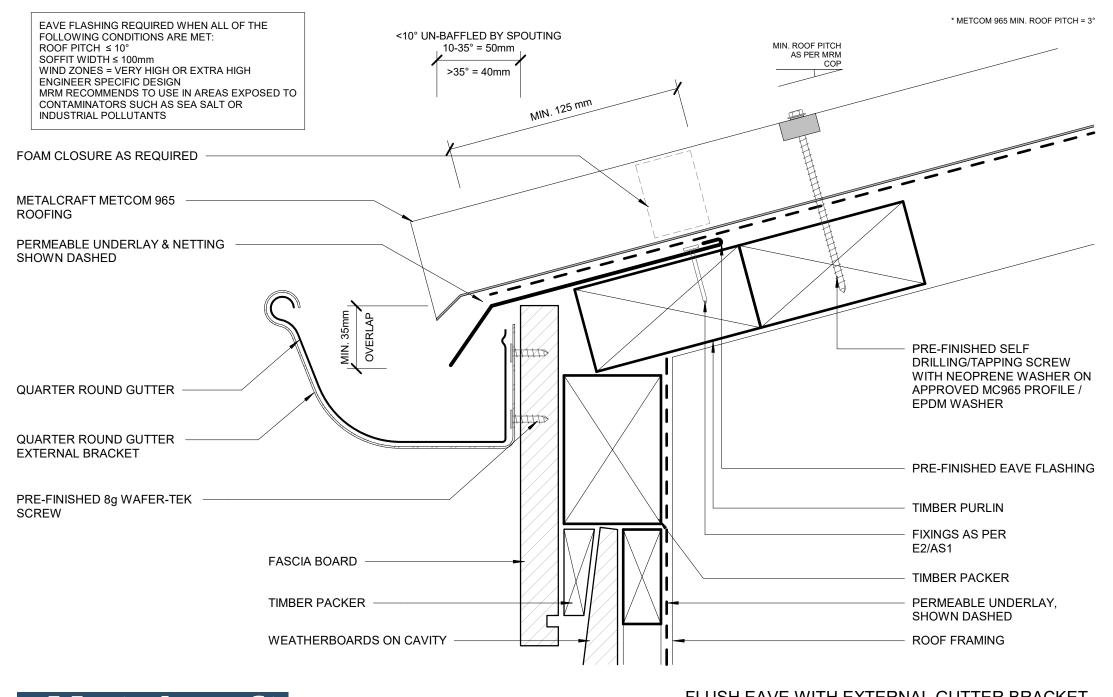




DISCLAIMER: All details are to be used for indicative purposes only and the designer should consult both the MRM code of practice version 3.0 / 2022, E2 and all other relevant building codes Details of the supporting mechanisms are indicative only. Compliance of the supporting mechanisms is the responsibility of the designer. Construction detail can vary for wall cladding. The underlay is detailed as a single line for simplicity and is indicative only. Building paper type and method of installation should

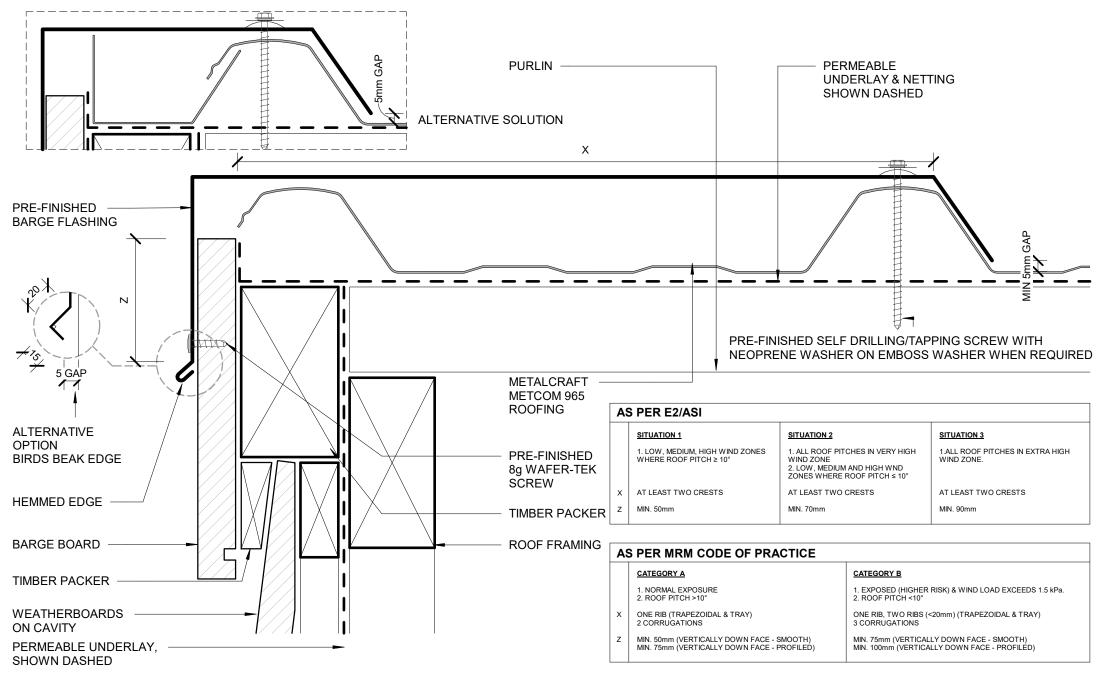
comply with underlay manufacturers recommendations and NZBC regulations.

Metcom 965	Rev. 1.0		RESIDENTAIL ROOFING
Reference RRMI	ET965 Date JAN 2023	Scale 1 : 2	Sheet A 14 / 29





FLUSH EAVE WITH EXTERNAL GUTTER BRACKET			
Metcom 965	Rev. 1.0	l	RESIDENTAIL ROOFING
Reference RRMET965	Date JAN 2023	Scale 1 : 2	Sheet A 15 / 29



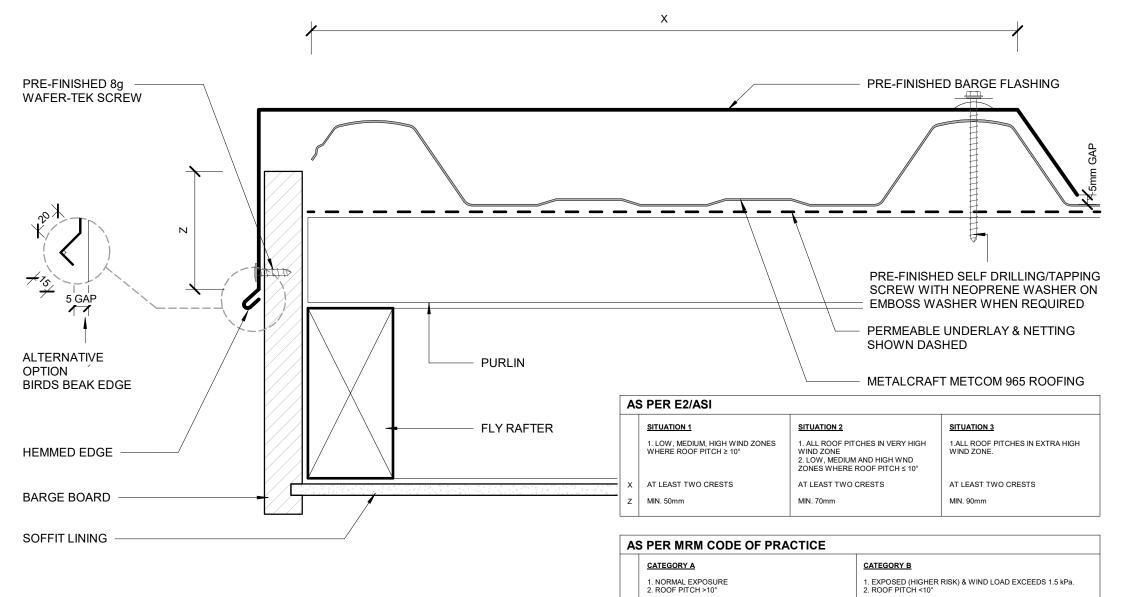


DISCLAIMER: All details are to be used for indicative purposes only and the designer should consult both the MRM code of practice version 3.0 / 2022, E2 and all other relevant building codes Details of the supporting mechanisms are indicative only. Compliance of the supporting mechanisms is

Details of the supporting mechanisms are indicative only. Compliance of the supporting mechanisms is the responsibility of the designer. Construction detail can vary for wall cladding. The underlay is detailed as a single line for simplicity and is indicative only. Building paper type and method of installation should comply with underlay manufacturers recommendations and NZBC regulations.

BARGE WITH PROFILED CLADDING

Metcom 965	Rev. 1.0		RESIDENTAIL ROOFING
Reference RRMET965	Date JAN 2023	Scale 1 : 2	Sheet A 16 / 29



Х

Ζ

ONE RIB (TRAPEZOIDAL & TRAY)

MIN. 50mm (VERTICALLY DOWN FACE - SMOOTH)

MIN. 75mm (VERTICALLY DOWN FACE - PROFILED)

2 CORRUGATIONS

BARGE OVERHANG

ONE RIB, TWO RIBS (<20mm) (TRAPEZOIDAL & TRAY)

MIN. 75mm (VERTICALLY DOWN FACE - SMOOTH)

MIN. 100mm (VERTICALLY DOWN FACE - PROFILED)

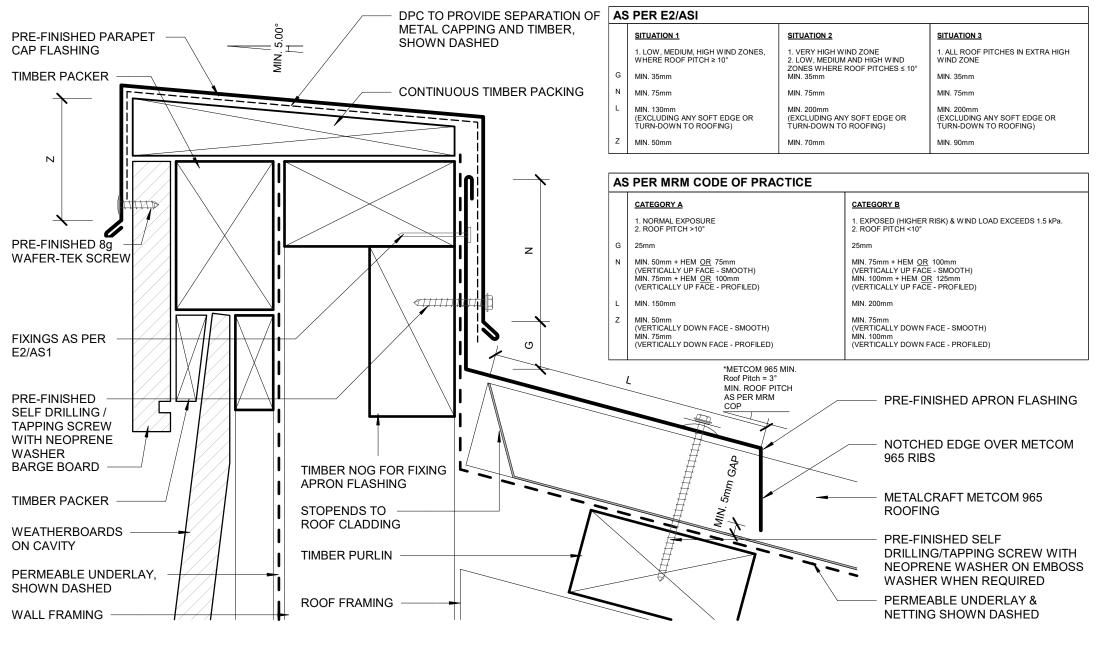


DISCLAIMER: All details are to be used for indicative purposes only and the designer should consult both the MRM code of practice version 3.0 / 2022, E2 and all other relevant building codes

Details of the supporting mechanisms are indicative only. Compliance of the supporting mechanisms is the responsibility of the designer. Construction detail can vary for wall cladding. The underlay is detailed as a single line for simplicity and is indicative only. Building paper type and method of installation should comply with underlay manufacturers recommendations and NZBC regulations.

Metcom 965	Rev. 1.0		RESIDENTAIL ROOFING
Reference RRMET965	Date JAN 2023	Scale 1 : 2	Sheet A 17 / 29

3 CORRUGATIONS



Metcom 965

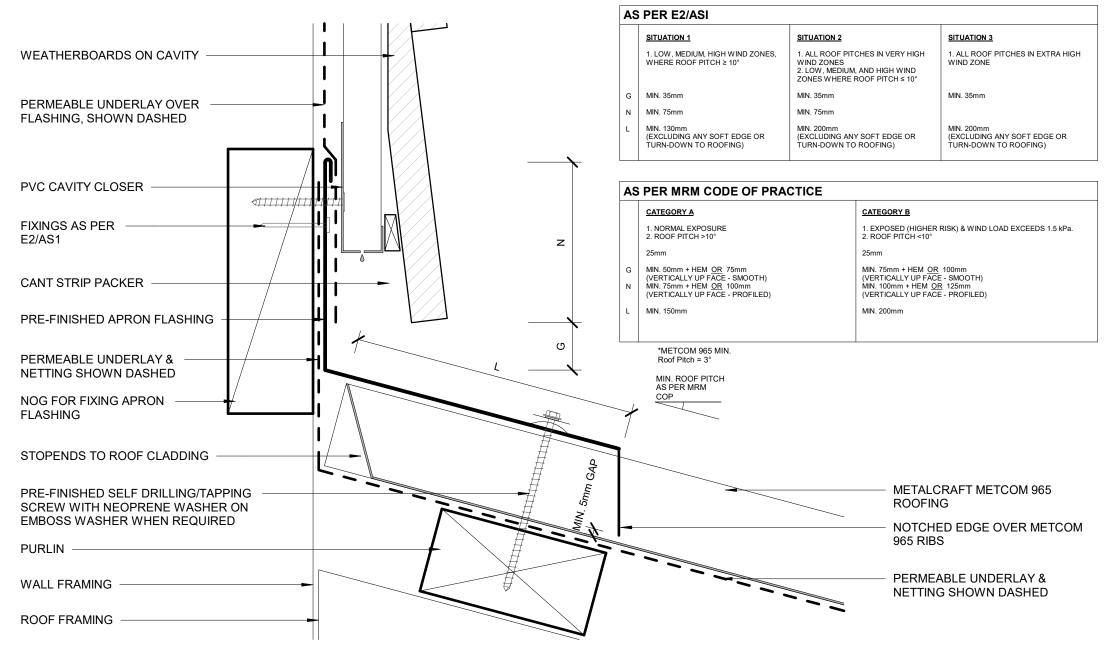


DISCLAIMER: All details are to be used for indicative purposes only and the designer should consult both the MRM code of practice version 3.0 / 2022, E2 and all other relevant building codes Details of the supporting mechanisms are indicative only. Compliance of the supporting mechanisms is the responsibility of the designer. Construction detail can vary for wall cladding. The underlay is detailed as a single line for simplicity and is indicative only. Building paper type and method of installation should

comply with underlay manufacturers recommendations and NZBC regulations.

PARAPET WITH TRANSVERSE APRON Rev. 1.0 RESIDENTAIL ROOFING

Reference RRMET965	Date JAN 2023	Scale 1 : 2	Sheet A 18 / 29



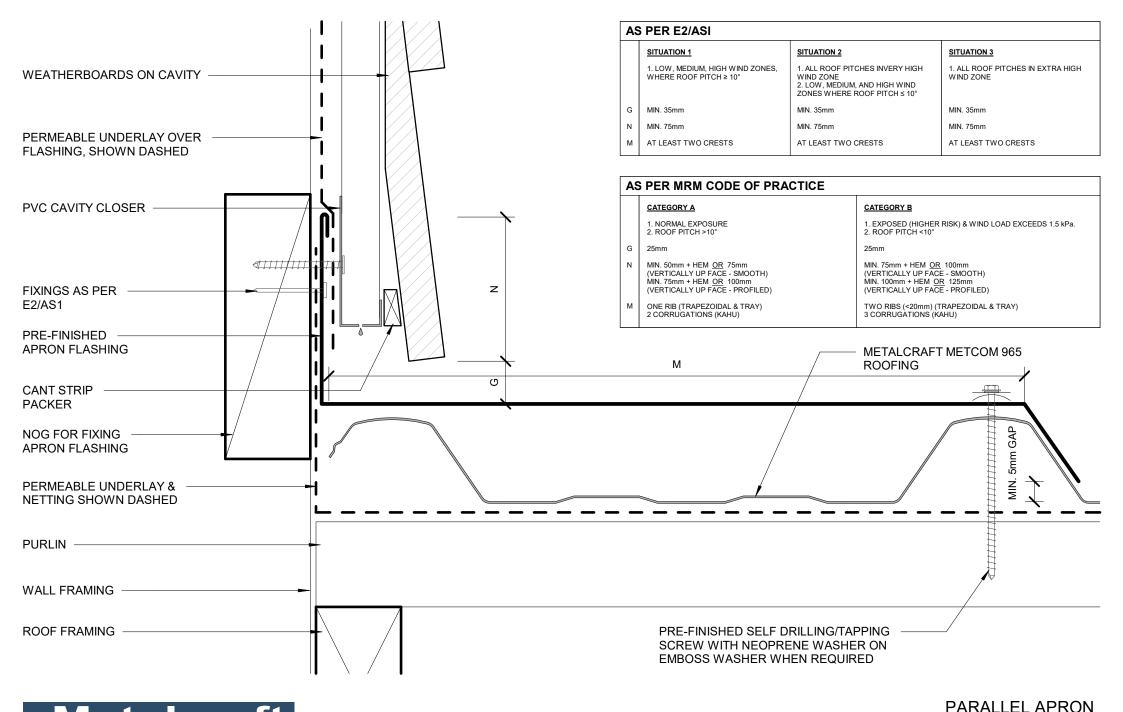


DISCLAIMER: All details are to be used for indicative purposes only and the designer should consult both the MRM code of practice version 3.0 / 2022, E2 and all other relevant building codes Details of the supporting mechanisms are indicative only. Compliance of the supporting mechanisms is a standard and the supporting mechanisms are indicative only.

the responsibility of the designer. Construction detail can vary for wall cladding. The underlay is detailed as a single line for simplicity and is indicative only. Building paper type and method of installation should comply with underlay manufacturers recommendations and NZBC regulations.

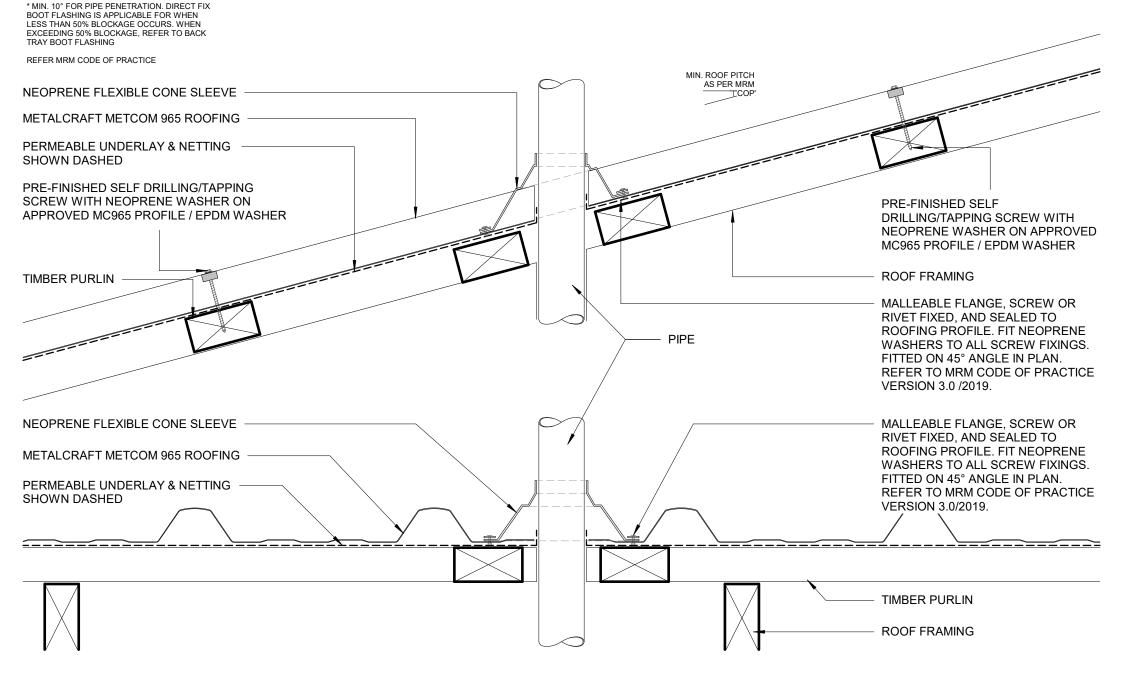
Metcom 965	Rev. 1.0		RESIDENTAIL ROOFING
Reference RRMET965	Date JAN 2023	Scale 1 : 2	Sheet A 19 / 29

TRANSVERSE APRON





Metcom 965	Rev. 1.0		RESIDENTAIL ROOFING
Reference RRMET965	Date JAN 2023	Scale 1 : 2	Sheet A 20 / 29



Metalcraft Roofing www.metalcraftgroup.co.nz

DISCLAIMER: All details are to be used for indicative purposes only and the designer should consult both the MRM code of practice version 3.0 / 2022, E2 and all other relevant building codes

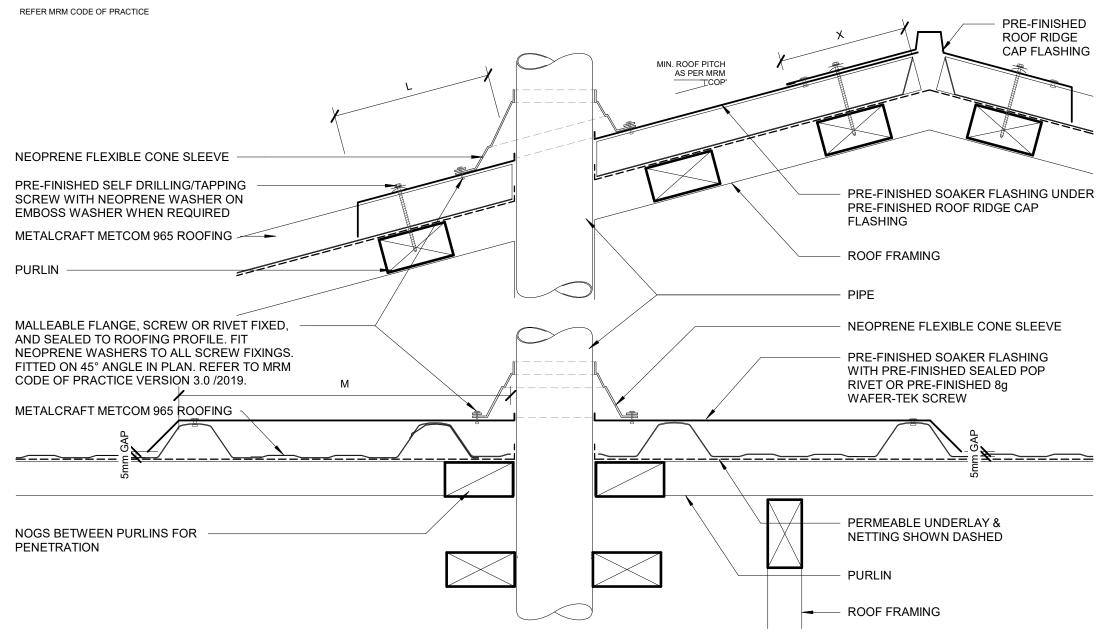
Details of the supporting mechanisms are indicative only. Compliance of the supporting mechanisms is the responsibility of the designer. Construction detail can vary for wall cladding. The underlay is detailed as a single line for simplicity and is indicative only. Building paper type and method of installation should comply with underlay manufacturers recommendations and NZBC regulations.

PIPE PENETRATION DIRECT FIXED BOOT FLASHING Metcom 965 Rev. 1.0 RESIDENTAIL ROOFING

	Nev. 1.0	
Reference RRMET965	Date JAN 2023	Scale 1:5

Sheet A 21 / 29

* MIN. 3° FOR PIPE PENETRATION WITH A BOOT FLASHING

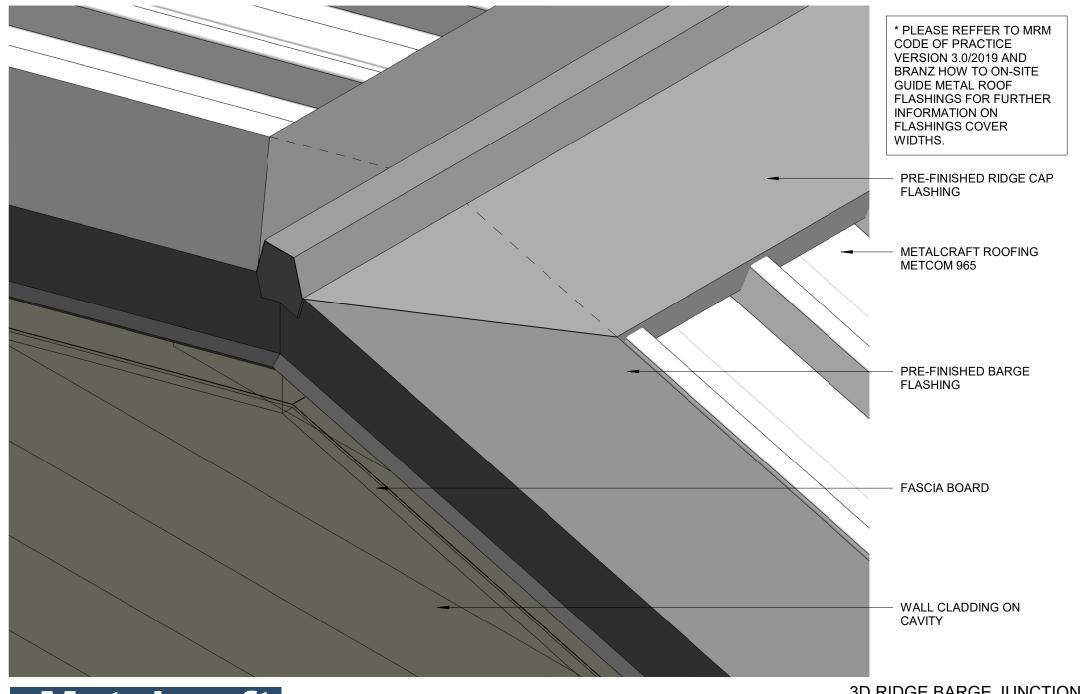




DISCLAIMER: All details are to be used for indicative purposes only and the designer should consult both the MRM code of practice version 3.0 / 2022, E2 and all other relevant building codes Details of the supporting mechanisms are indicative only. Compliance of the supporting mechanisms is detailed to the support of th the responsibility of the designer. Construction detail can vary for wall cladding. The underlay is detailed as a single line for simplicity and is indicative only. Building paper type and method of installation should comply with underlay manufacturers recommendations and NZBC regulations.

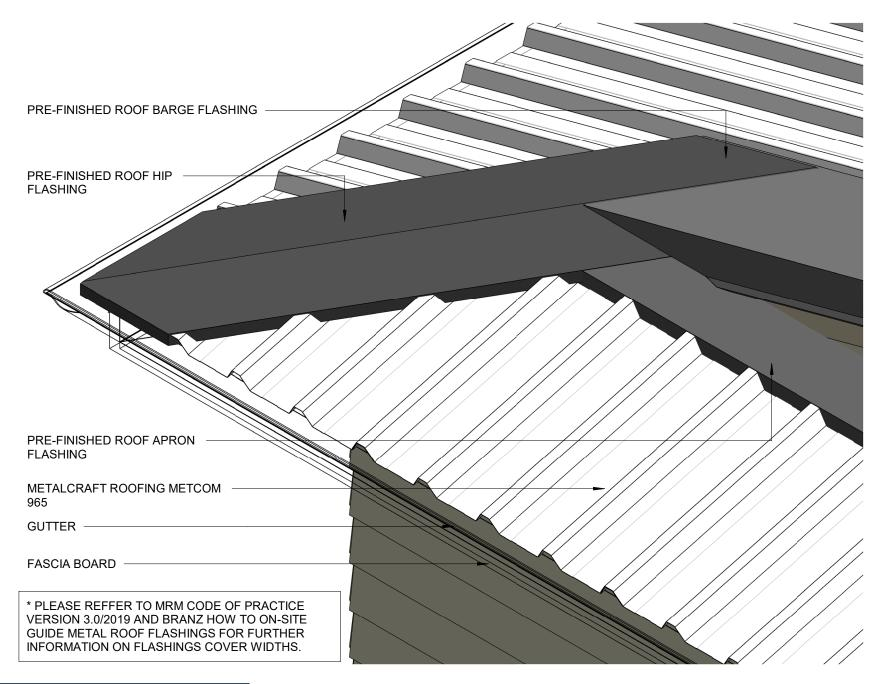
PIPE PENETRATION BACK TRAY BOOT FLASHING

Metcom 965	Rev. 1.0		RESIDENTAIL ROOFING
Reference RRMET965	Date JAN 2023	Scale 1:5	Sheet A 22 / 29



Metalcraft Roofing www.metalcraftgroup.co.nz

Metcom 965	Rev. 1.0	RESIDENTAIL ROOFING
Reference RRMET965	Date JAN 2023	Scale Sheet A 23 / 29

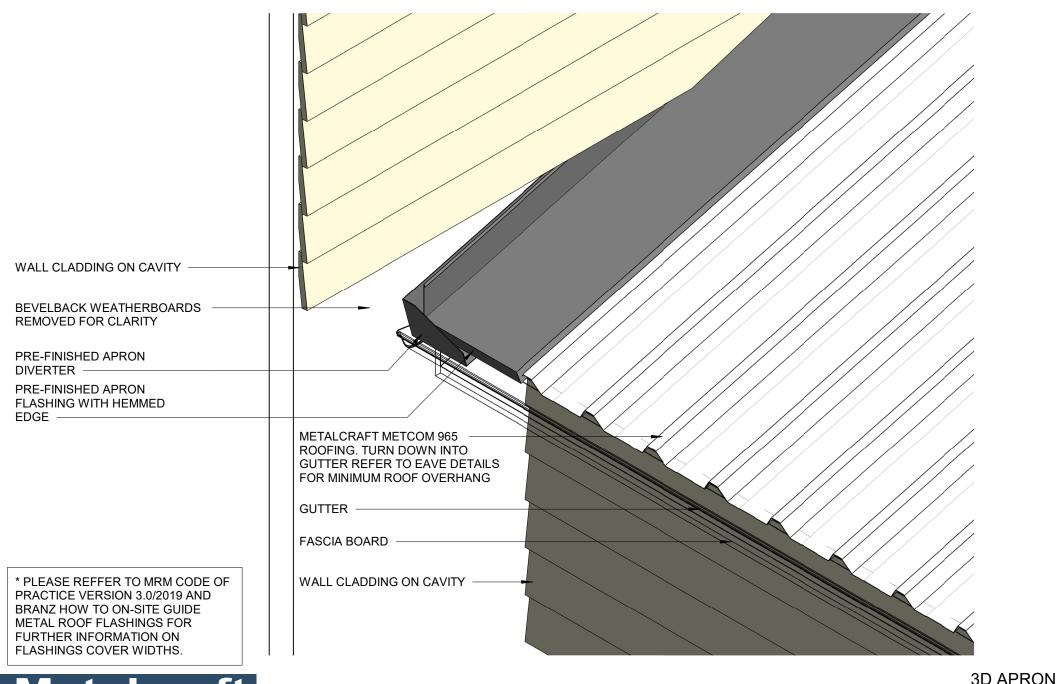




DISCLAIMER: All details are to be used for indicative purposes only and the designer should consult both the MRM code of practice version 3.0 / 2022, E2 and all other relevant building codes Details of the supporting mechanisms are indicative only. Compliance of the supporting mechanisms is the responsibility of the designer. Construction detail can vary for wall cladding. The underlay is detailed as a single line for simplicity and is indicative only. Supplicit of regulations.

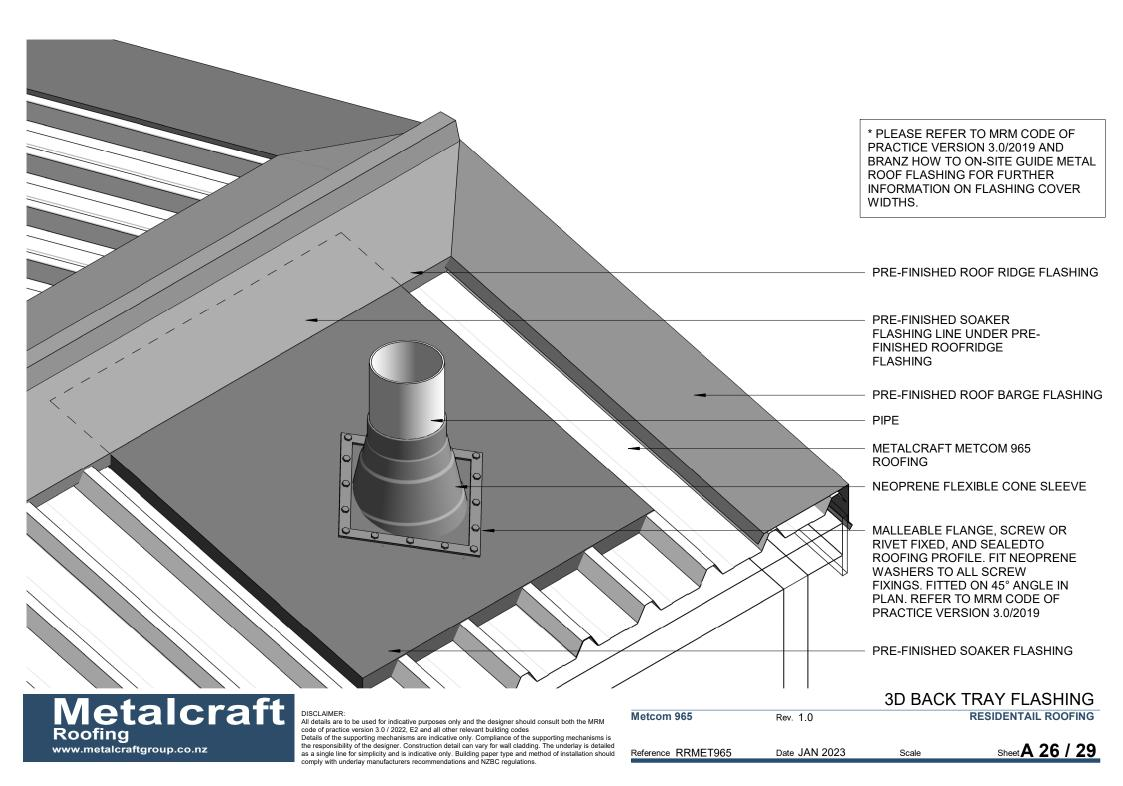
			OD DOTON ONDEL
Metcom 965	Rev. 1.0		RESIDENTAIL ROOFING
Reference RRMET965	Date JAN 2023	Scale	Sheet A 24 / 29

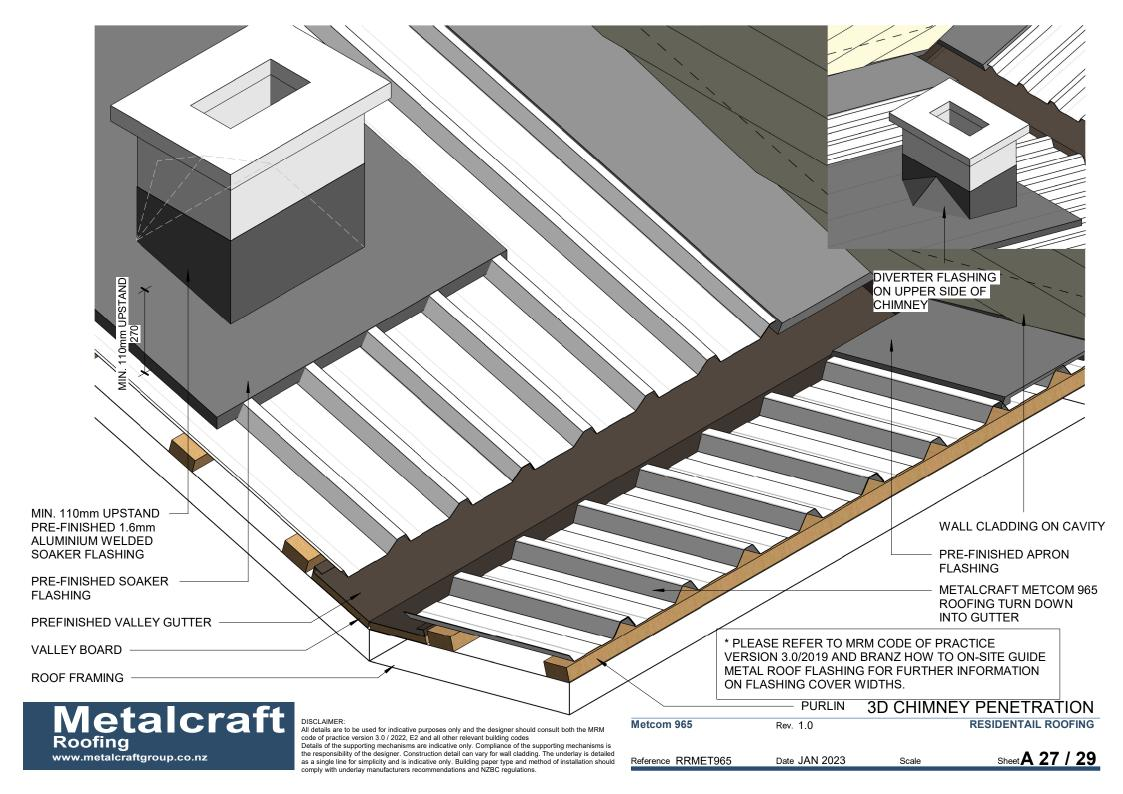
3D DUITCH GABLE

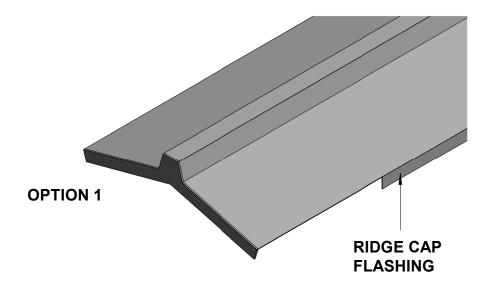


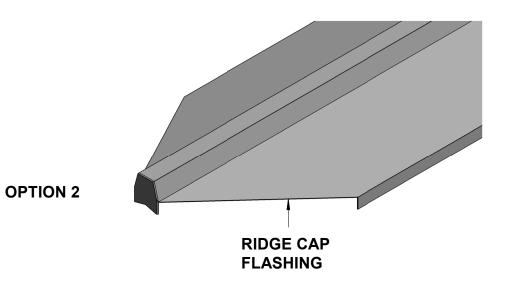


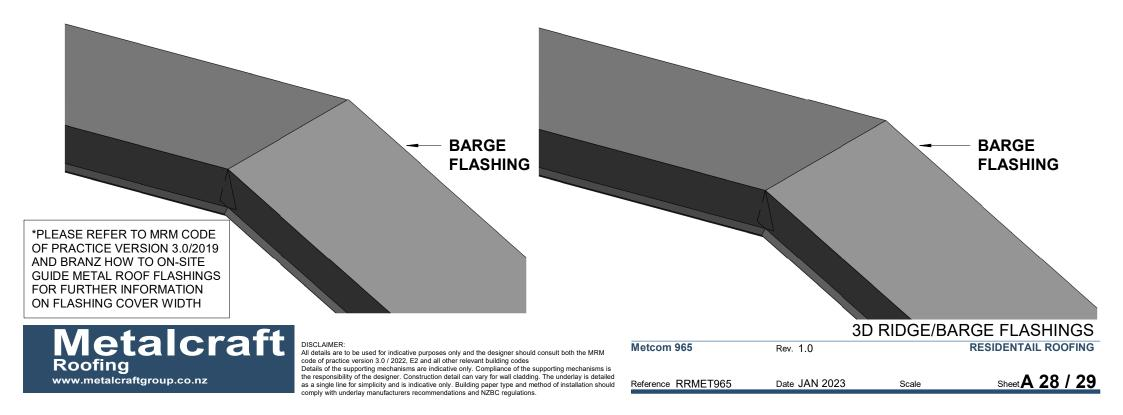
Metcom 965	Rev. 1.0		RESIDENTAIL ROOFING
Reference RRMET965	Date JAN 2023	Scale	Sheet A 25 / 29

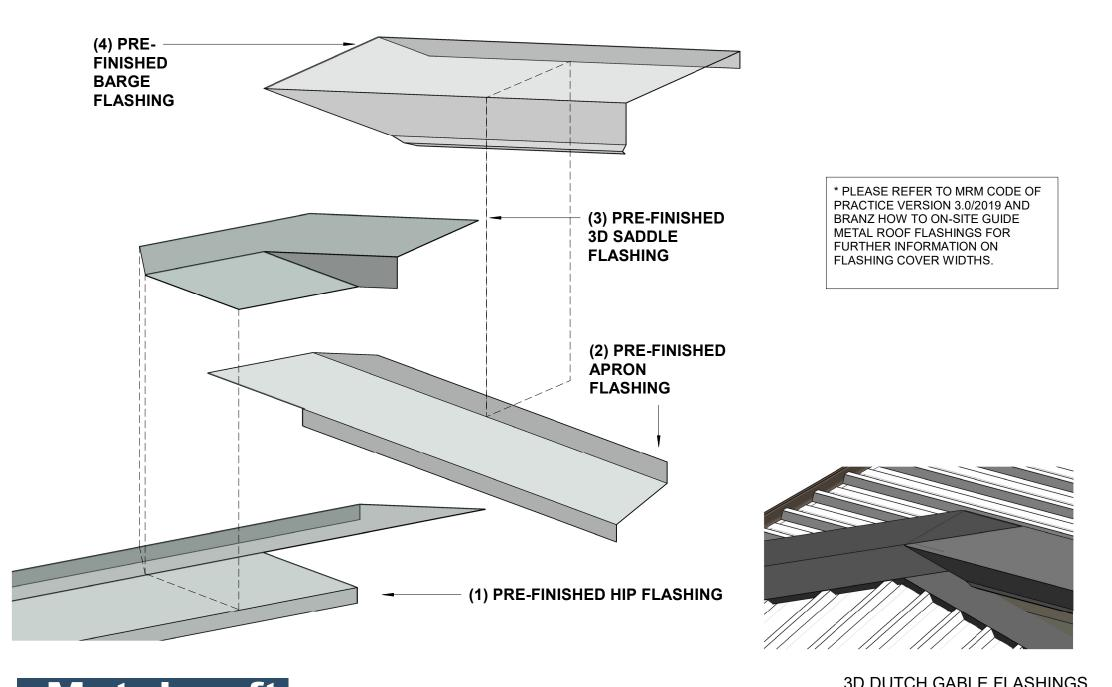












Metalcraft Roofing www.metalcraftgroup.co.nz

	00	0010110	
Metcom 965	Rev. 1.0		RESIDENTAIL ROOFING
Reference RRMET965	Date JAN 2023	Scale	Sheet A 29 / 29