Metcom 930

COMMERCIAL HORIZONTAL CLADDING

DETAIL LIST		Revision	<u>Date</u>
F 00 / 20	COVER SHEET		
F 01 / 20	PARAPET AND BALUSTRADE CAPPING	1.0	JAN 2023
F 02 / 20	SCUPPER W/ RAINWATER HEAD	1.0	JAN 2023
F 03 / 20	SOFFIT	1.0	JAN 2023
F 04 / 20	WINDOW HEAD	1.0	JAN 2023
F 05 / 20	WINDOW SILL	1.0	JAN 2023
F 06 / 20	WINDOW JAMB	1.0	JAN 2023
F 07 / 20	METERBOX HEAD	1.0	JAN 2023
F 08 / 20	METERBOX SILL	1.0	JAN 2023
F 09 / 20	METERBOX JAMB	1.0	JAN 2023
F 10 / 20	INTERNAL CORNER 01	1.0	JAN 2023
F 11 / 20	INTERNAL CORNER 02	1.0	JAN 2023
F 12 / 20	EXTERNAL CORNER 01	1.0	JAN 2023
F 13 / 20	EXTERNAL CORNER 02	1.0	JAN 2023
F 14 / 20	SOAKER FLASHING	1.0	JAN 2023
F 15 / 20	CHANGE IN CLADDING	1.0	JAN 2023
F 16 / 20	CLADDING ABUTMENT	1.0	JAN 2023
F 17 / 20	BOTTOM OF CLADDING (FLUSH)	1.0	JAN 2023
F 18 / 20	BOTTOM OF CLADDING (RECESSED)	1.0	JAN 2023
F 19 / 20	3D WINDOW FLASHINGS	1.0	JAN 2023
F 20 / 20	3D RAINWATER HEAD	1.0	JAN 2023



AS PER E2/ASI SITUATION 3 SITUATION 1 **SITUATION 2** 1. ALL ROOF PITCHES IN VERY HIGH 1. FOR ALL ROOF PITCHES IN EXTRA HIGH WIND ZONES 1. LOW, MEDIUM, HIGH WIND ZONES, WHERE ROOF PITCH ≥ 10° PRE-FINISHED PARAPET CAP FLASHING WIND ZONE 2. LOW, MEDIUM, HIGH WIND ZONES NO FIXINGS ON TOP OF FLASHING WHERE ROOF PITCH ≤ 10° MIN. 50mm MIN. 70mm MIN. 90mm DPC TO PROVIDE SEPARATION OF METAL CAPPING AND TIMBER, AS PER MRM CODE OF PRACTICE SHOWN DASHED CATEGORY A **CATEGORY B** 1. NORMAL EXPOSURE 2. ROOF PITCH >10° 1. EXPOSED (HIGHER RISK) & WIND LOAD EXCEEDS 1.5 kPa. **CONTINUOUS H3.1 TIMBER PACKING** 2. ROOF PITCH <10° MIN. 50mm (VERTICALLY DOWN FACE - SMOOTH) MIN. 75mm (VERTICALLY DOWN FACE - SMOOTH) MIN. 75mm (VERTICALLY DOWN FACE - PROFILED) MIN. 100mm (VERTICALLY DOWN FACE - PROFILED) Ζ 5mm GAP 5mm GAP PRE-FINISHED SEALED POP RIVET OR PRE-FINISHED 8g WAFER-TEK **SCREW** PRE-FINISHED SELF DRILLING / TAPPING SCREW WITH NEOPRENE WASHER METALCRAFT MSS PURLIN BY FNGINFFR METALCRAFT METCOM 930 PERMEABLE WALL UNDERLAY, SHOWN HORIZONTAL WALL CLADDING **DASHED** 20mm CAVITY PARAPET AND BALUSTRADE CAPPING



DISCLAIMER:
All details are to be used for indicative purposes only and the designer should consult both the MRM code of practice version 3.0 / 2022, E2 and all other relevant building codes

Details of the supporting mechanisms are indicative only. Compliance of the supporting mechanisms is

the responsibility of the designer. Construction detail can vary for wall cladding. The underlay is detailed as a single line for simplicity and is indicative only. Building paper type and method of installation should comply with underlay manufacturers recommendations and NZBC regulations.

Metcom 930

Rev. 1.0

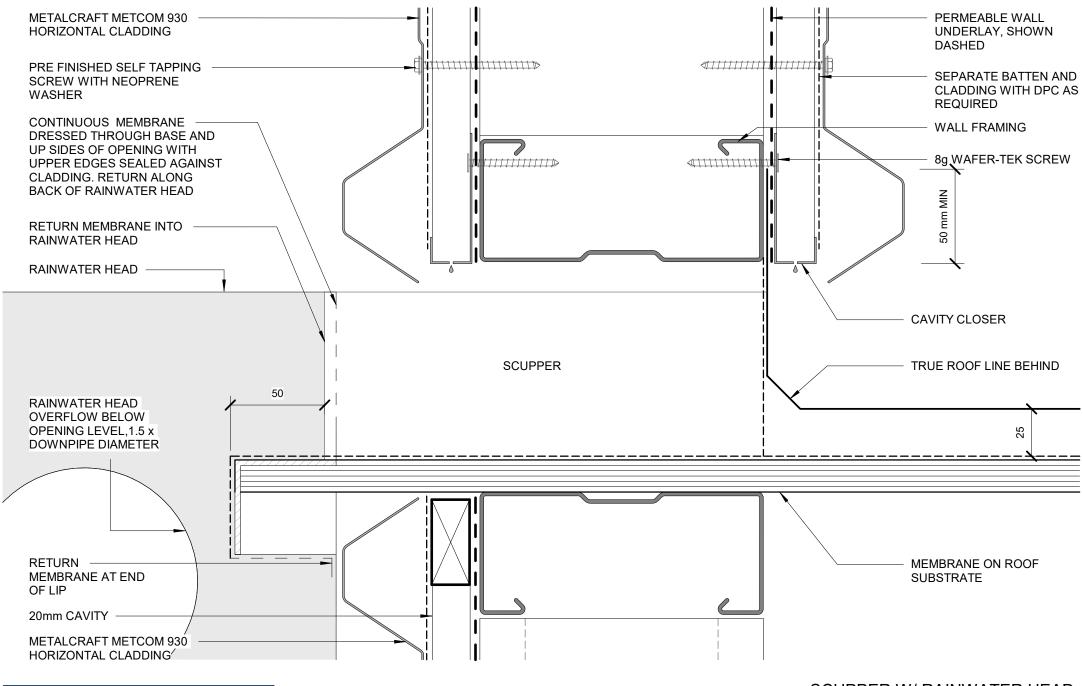
COMMERCIAL HORIZONTAL CLADDING

Scale 1:2

Reference CHMCM930

Date JAN 2023

Sheet **F 01 / 20**



Metalcraft www.metalcraftgroup.co.nz

DISCLAIMER:
All details are to be used for indicative purposes only and the designer should consult both the MRM code of practice version 3.0 / 2022, E2 and all other relevant building codes

Details of the supporting mechanisms are indicative only. Compliance of the supporting mechanisms is

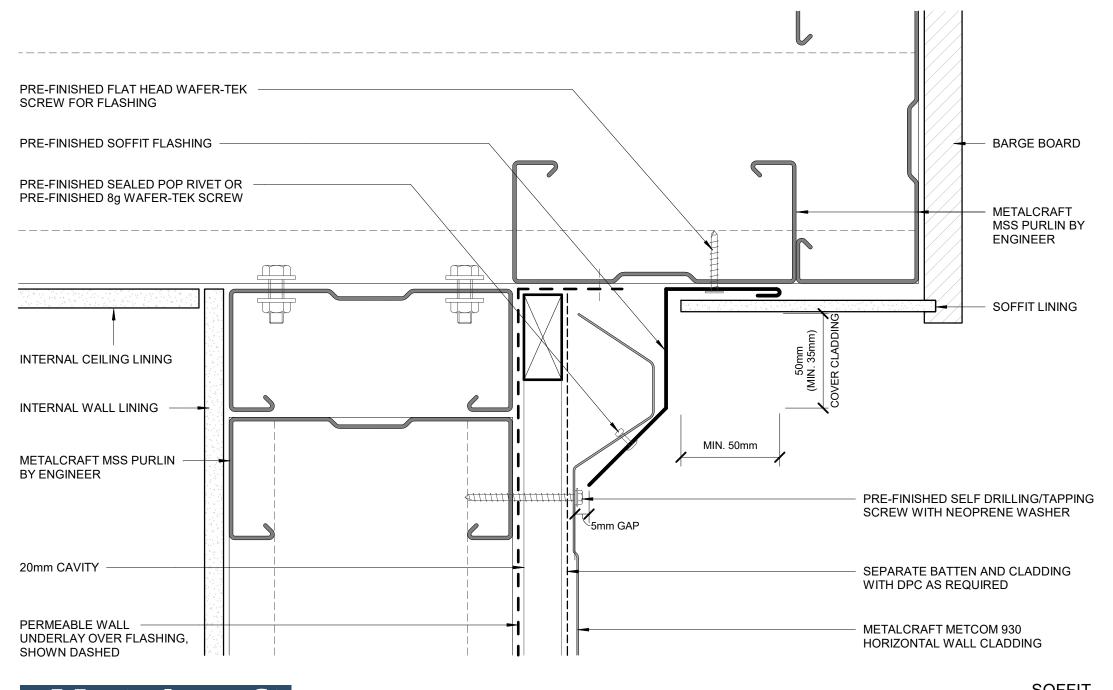
the responsibility of the designer. Construction detail can vary for wall cladding. The underlay is detailed as a single line for simplicity and is indicative only. Building paper type and method of installation should comply with underlay manufacturers recommendations and NZBC regulations.

SCUPPER W/ RAINWATER HEAD

Metcom 930 Rev. 1.0 COMMERCIAL HORIZONTAL CLADDING

Reference CHMCM930

Date JAN 2023 Scale 1:2 Sheet **F 02 / 20**





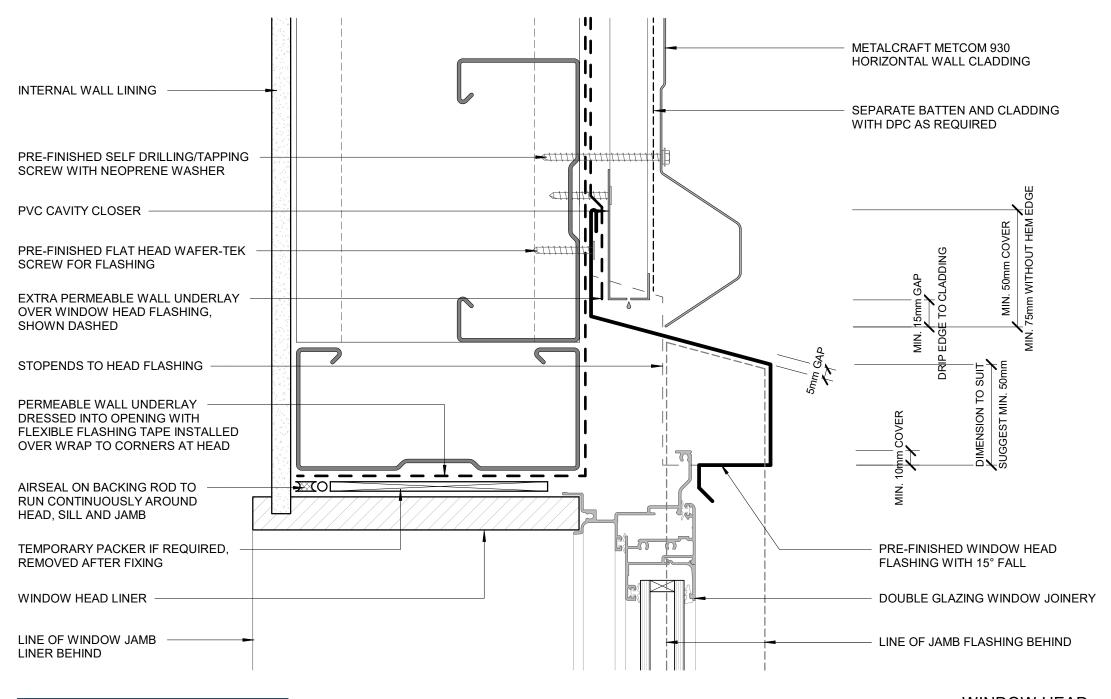
DISCLAIMER:
All details are to be used for indicative purposes only and the designer should consult both the MRM code of practice version 3.0 / 2022, E2 and all other relevant building codes

Details of the supporting mechanisms are indicative only. Compliance of the supporting mechanisms is

the responsibility of the designer. Construction detail can vary for wall cladding. The underlay is detailed as a single line for simplicity and is indicative only. Building paper type and method of installation should comply with underlay manufacturers recommendations and NZBC regulations.

		301111
Metcom 930	Rev. 1.0	COMMERCIAL HORIZONTAL CLADDING

Sheet **F 03 / 20** Date JAN 2023 Scale 1:2 Reference CHMCM930



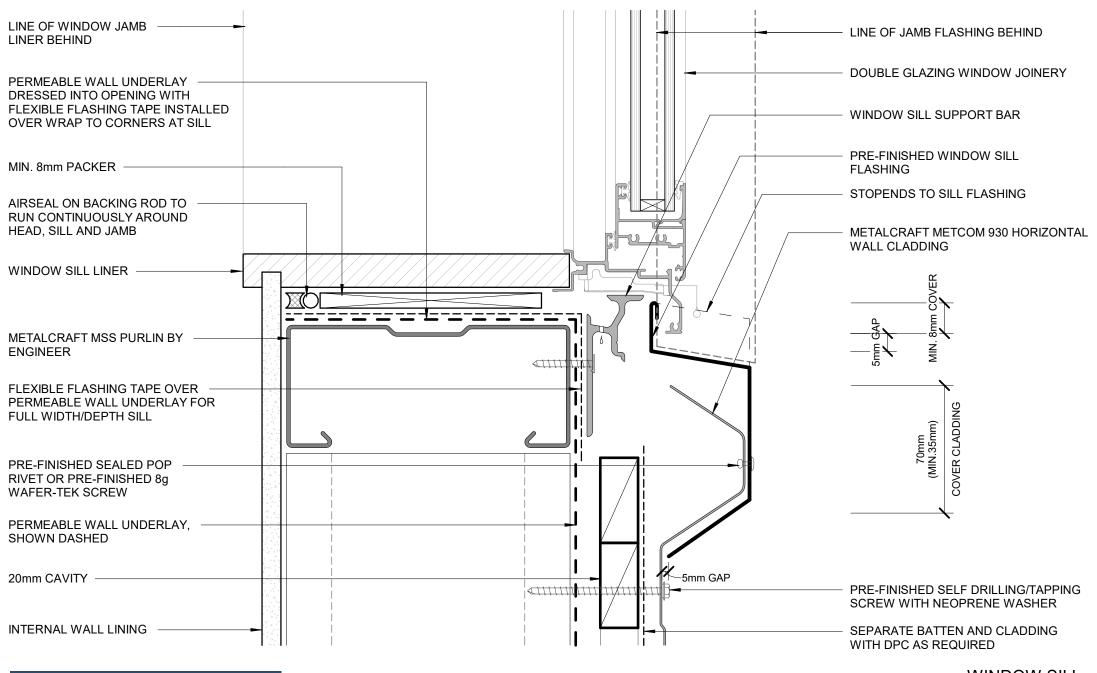


All details are to be used for indicative purposes only and the designer should consult both the MRM code of practice version 3.0 / 2022, E2 and all other relevant building codes

Details of the supporting mechanisms are indicative only. Compliance of the supporting mechanisms is the responsibility of the designer. Construction detail can vary for wall cladding. The underlay is detailed as a single line for simplicity and is indicative only. Building paper type and method of installation should comply with underlay manufacturers recommendations and NZBC regulations.

WINDOW HEAD Metcom 930 Rev. 1.0 **COMMERCIAL HORIZONTAL CLADDING**

Sheet **F 04 / 20** Date JAN 2023 Scale 1:2 Reference CHMCM930





DISCLAIMER:
All details are to be used for indicative purposes only and the designer should consult both the MRM code of practice version 3.0 / 2022, E2 and all other relevant building codes.

Details of the supporting mechanisms are indicative only. Compliance of the supporting mechanisms is the responsibility of the designer. Construction detail can vary for wall cladding. The underlay is detailed as a single line for simplicity and is indicative only. Building paper type and method of installation should comply with underlay manufacturers recommendations and NZBC regulations.

Metcom 930

Rev. 1.0

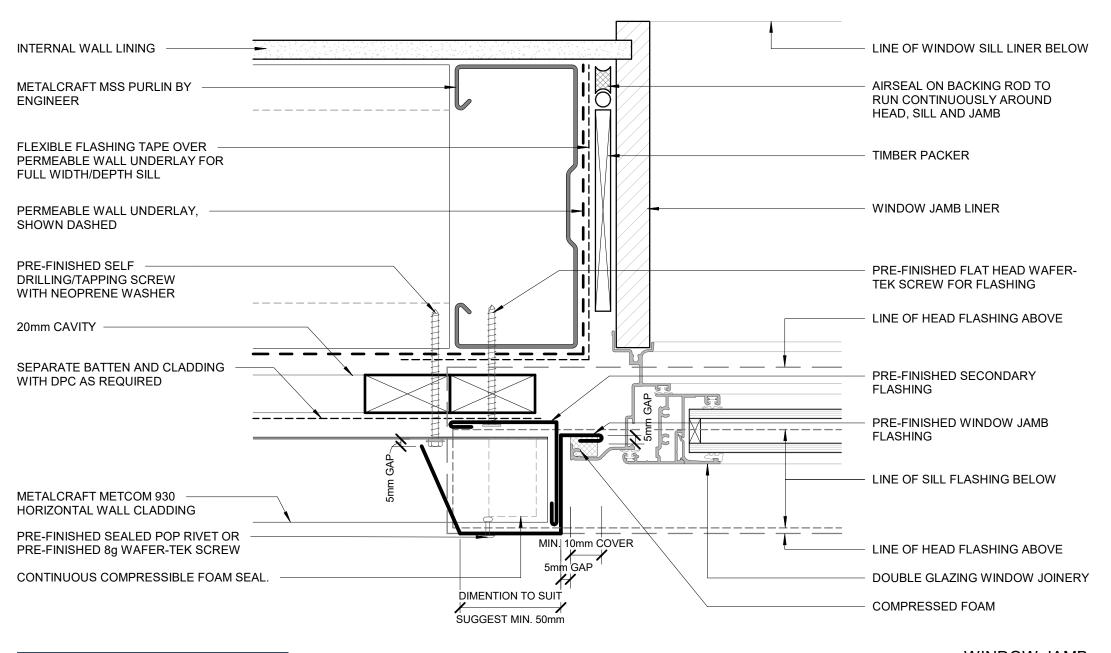
WINDOW SILL

COMMERCIAL HORIZONTAL CLADDING

Date JAN 2023 Reference CHMCM930

Scale 1:2

Sheet **F 05 / 20**





DISCLAIMEN:
All details are to be used for indicative purposes only and the designer should consult both the MRM code of practice version 3.0 / 2022, E2 and all other relevant building codes

Details of the supporting mechanisms are indicative only. Compliance of the supporting mechanisms is the responsibility of the designer. Construction detail can vary for wall cladding. The underlay is detailed as a single line for simplicity and is indicative only. Building paper type and method of installation should comply with underlay manufacturers recommendations and NZBC regulations.

Metcom 930

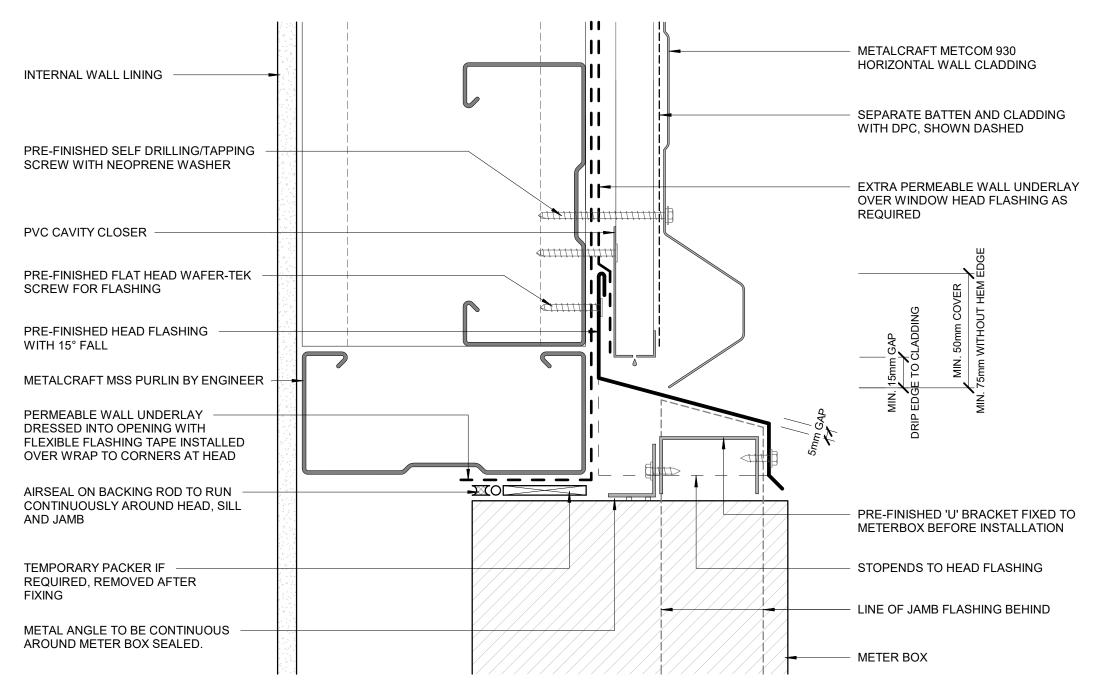
Rev. 1.0

WINDOW JAMB

COMMERCIAL HORIZONTAL CLADDING

Date JAN 2023 Scale 1:2 Reference CHMCM930

Sheet **F 06 / 20**





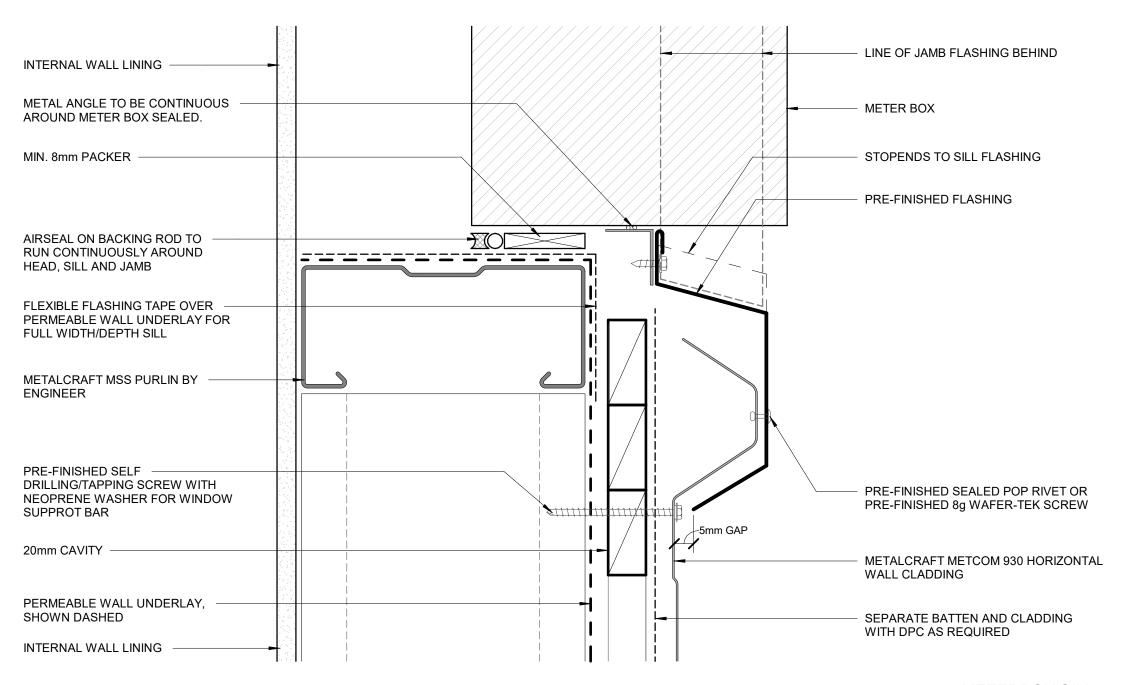
All details are to be used for indicative purposes only and the designer should consult both the MRM code of practice version 3.0 / 2022, E2 and all other relevant building codes

Details of the supporting mechanisms are indicative only. Compliance of the supporting mechanisms is the responsibility of the designer. Construction detail can vary for wall cladding. The underlay is detailed as a single line for simplicity and is indicative only. Building paper type and method of installation should comply with underlay manufacturers recommendations and NZBC regulations.

METERBOX HEAD

Metcom 930 Rev. 1.0 COMMERCIAL HORIZONTAL CLADDING

Sheet **F 07 / 20** Date JAN 2023 Scale 1:2 Reference CHMCM930

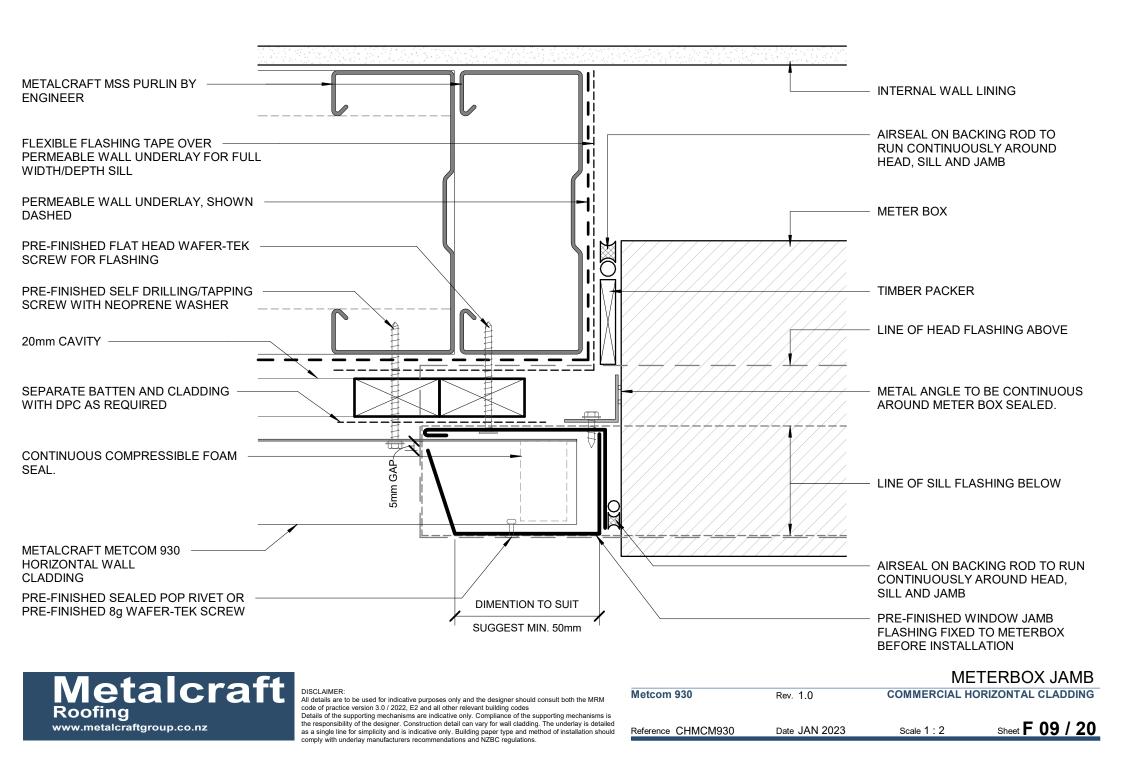


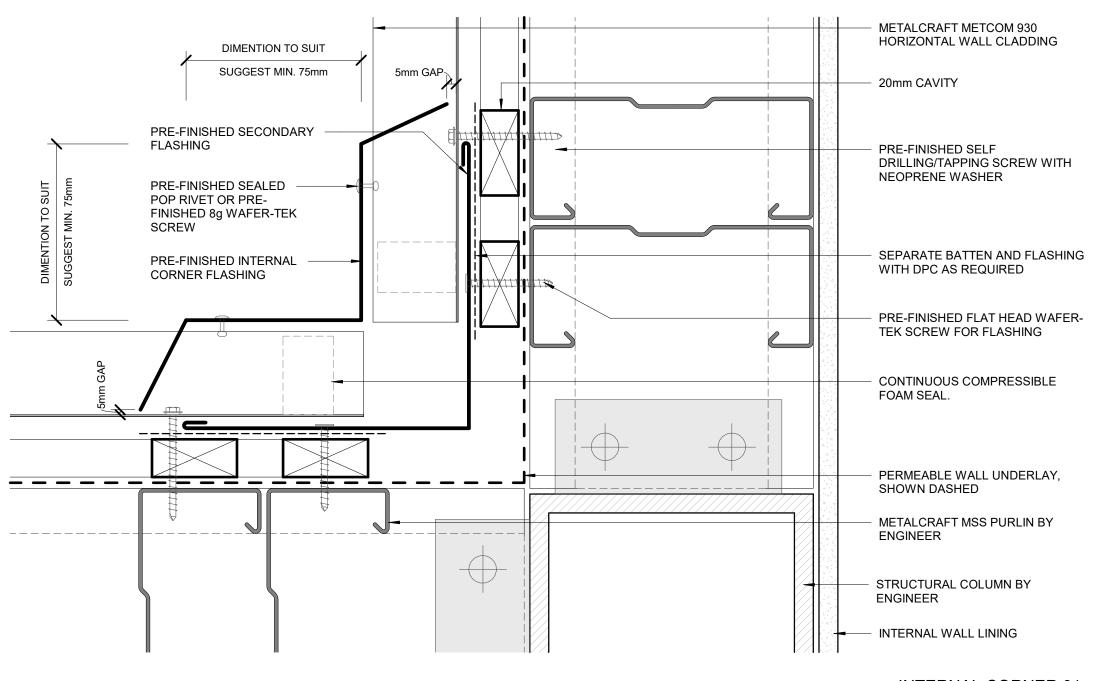


DISCLAIMER:
All details are to be used for indicative purposes only and the designer should consult both the MRM code of practice version 3.0 / 2022, E2 and all other relevant building codes
Details of the supporting mechanisms are indicative only. Compliance of the supporting mechanisms is the responsibility of the designer. Construction detail can vary for wall cladding. The underlay is detailed as a single line for simplicity and is indicative only. Building paper type and method of installation should comply with underlay manufacturers recommendations and NZBC regulations.

METERBOX SILL Metcom 930 Rev. 1.0 COMMERCIAL HORIZONTAL CLADDING

Sheet **F 08 / 20** Reference CHMCM930 Date JAN 2023 Scale 1:2





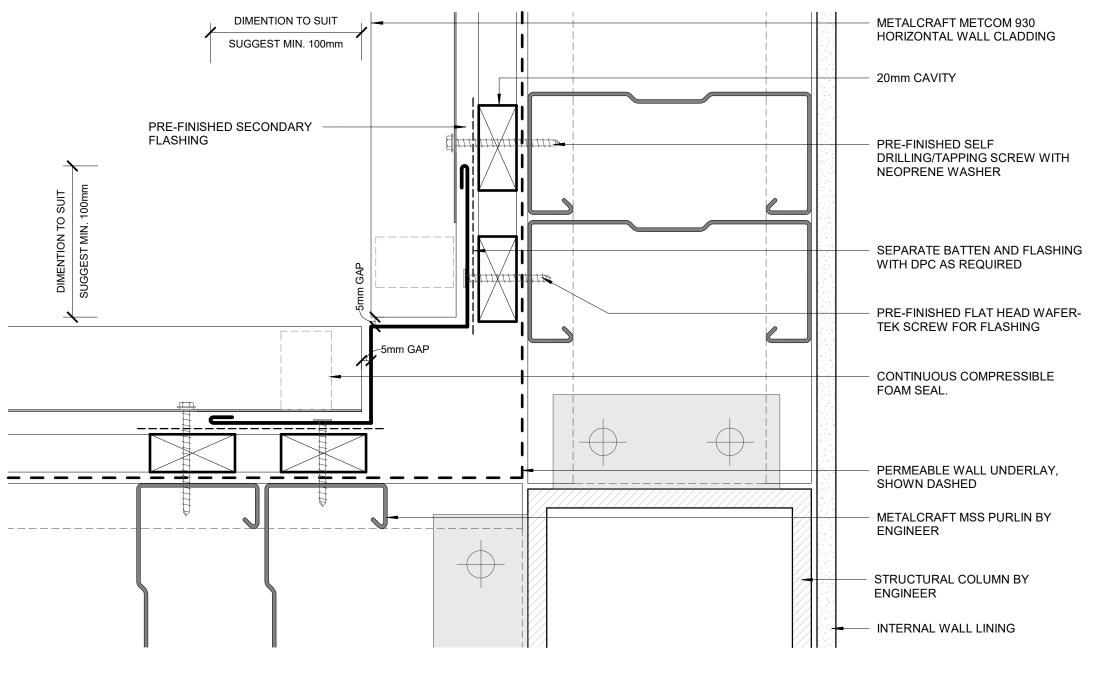
Metalcraft www.metalcraftgroup.co.nz

DISCLAIMER:
All details are to be used for indicative purposes only and the designer should consult both the MRM code of practice version 3.0 / 2022, E2 and all other relevant building codes
Details of the supporting mechanisms are indicative only. Compliance of the supporting mechanisms is the responsibility of the designer. Construction detail can vary for wall cladding. The underlay is detailed as a single line for simplicity and is indicative only. Building paper type and method of installation should comply with underlay manufacturers recommendations and NZBC regulations.

INTERNAL CORNER 01

Metcom 930 Rev. 1.0 COMMERCIAL HORIZONTAL CLADDING

Sheet **F 10 / 20** Date JAN 2023 Reference CHMCM930 Scale 1:2



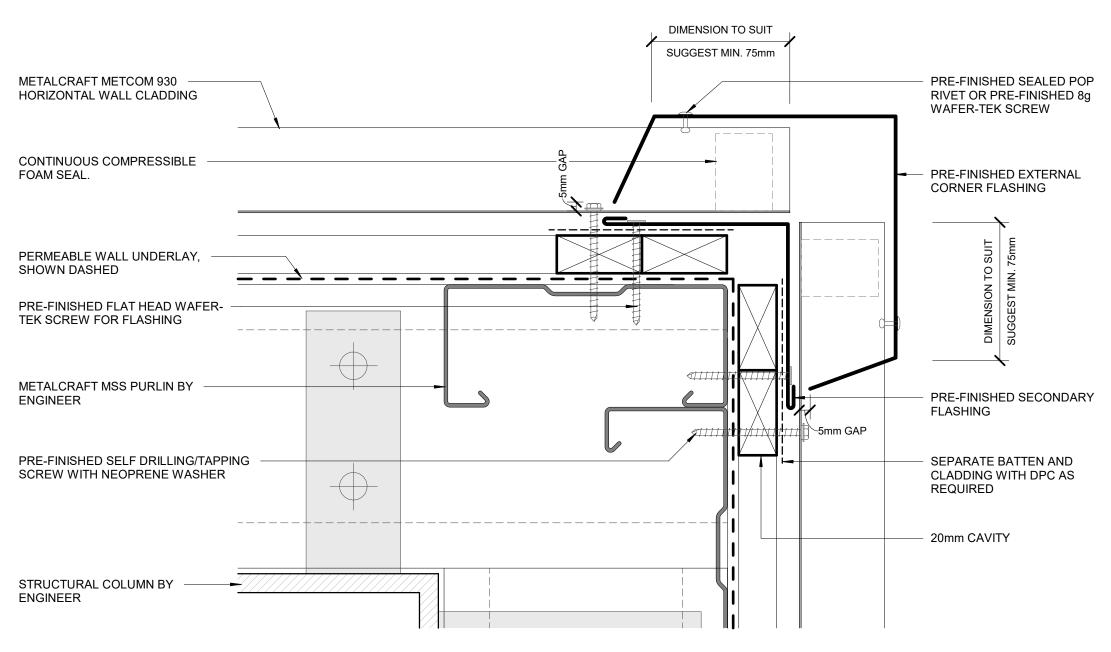


DISCLAIMER:
All details are to be used for indicative purposes only and the designer should consult both the MRM code of practice version 3.0 / 2022, E2 and all other relevant building codes
Details of the supporting mechanisms are indicative only. Compliance of the supporting mechanisms is the responsibility of the designer. Construction detail can vary for wall cladding. The underlay is detailed as a single line for simplicity and is indicative only. Building paper type and method of installation should comply with underlay manufacturers recommendations and NZBC regulations.

INTERNAL CORNER 02

Metcom 930 Rev. 1.0 COMMERCIAL HORIZONTAL CLADDING

Sheet **F 11 / 20** Date JAN 2023 Reference CHMCM930 Scale 1:2



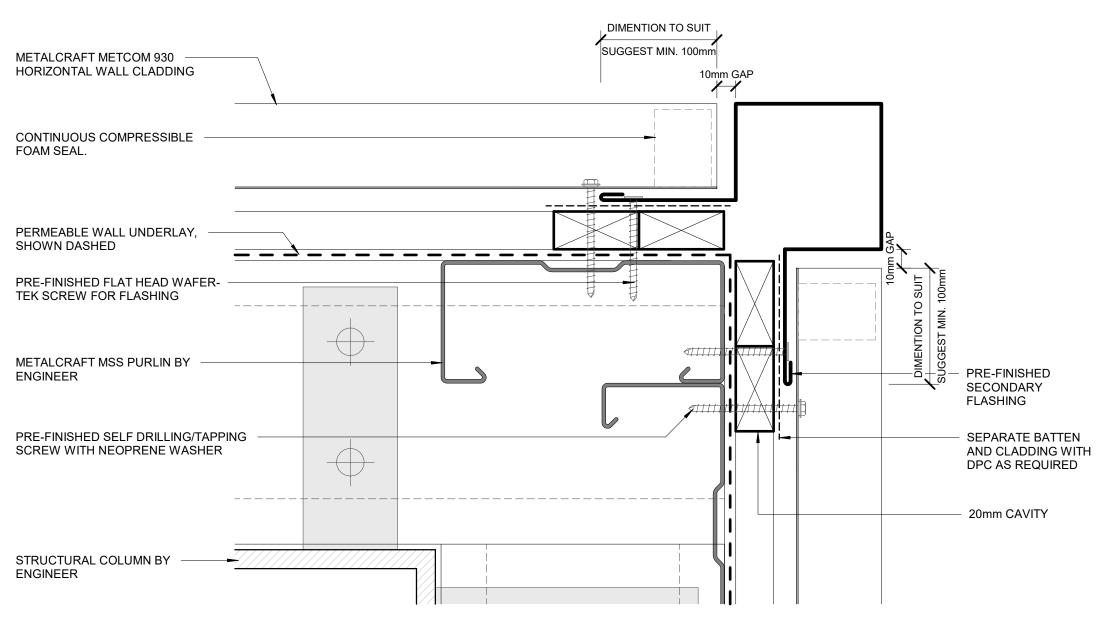


DISCLAIMER:
All details are to be used for indicative purposes only and the designer should consult both the MRM code of practice version 3.0 / 2022, E2 and all other relevant building codes
Details of the supporting mechanisms are indicative only. Compliance of the supporting mechanisms is the responsibility of the designer. Construction detail can vary for wall cladding. The underlay is detailed as a single line for simplicity and is indicative only. Building paper type and method of installation should comply with underlay manufacturers recommendations and NZBC regulations.

EXTERNAL CORNER 01

Metcom 930 Rev. 1.0 COMMERCIAL HORIZONTAL CLADDING

Sheet **F 12 / 20** Date JAN 2023 Reference CHMCM930 Scale 1:2



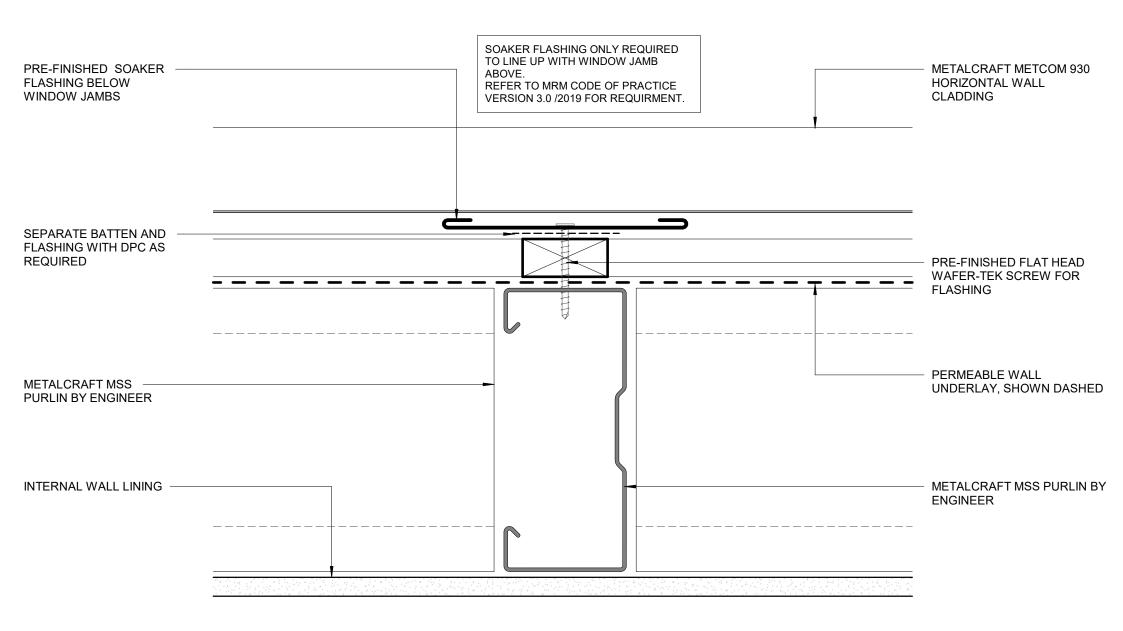
Metalcraft Roofing www.metalcraftgroup.co.nz

DISCLAIMER:
All details are to be used for indicative purposes only and the designer should consult both the MRM code of practice version 3.0 / 2022, E2 and all other relevant building codes
Details of the supporting mechanisms are indicative only. Compliance of the supporting mechanisms is the responsibility of the designer. Construction detail can vary for wall cladding. The underlay is detailed as a single line for simplicity and is indicative only. Building paper type and method of installation should comply with underlay manufacturers recommendations and NZBC regulations.

EXTERNAL CORNER 02

Metcom 930 Rev. 1.0 COMMERCIAL HORIZONTAL CLADDING

Sheet **F 13 / 20** Date JAN 2023 Reference CHMCM930 Scale 1:2



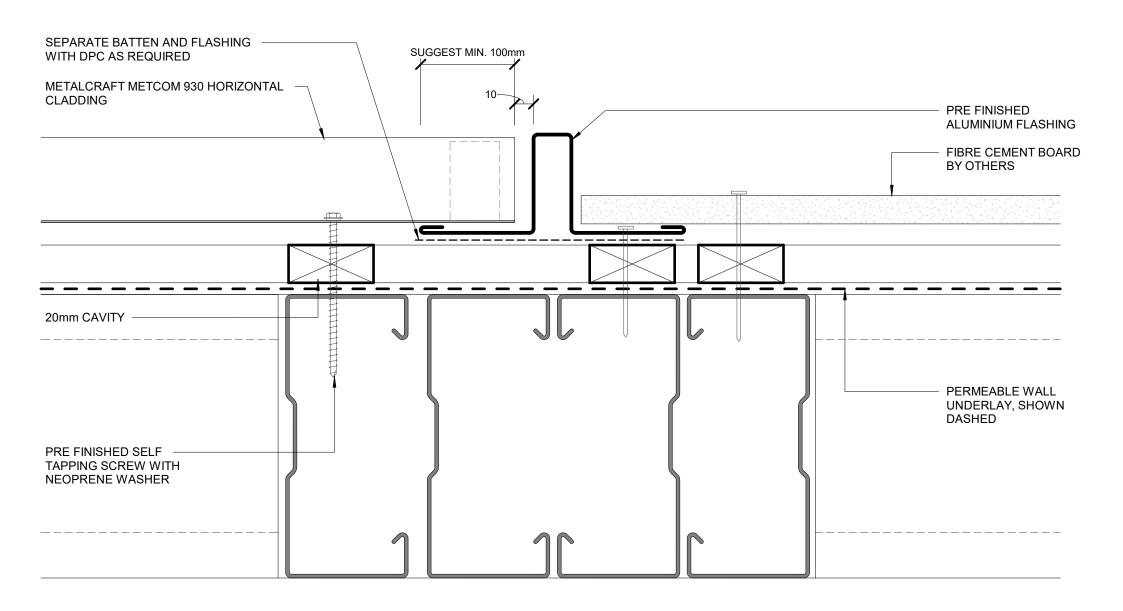


DISCLAIMER:
All details are to be used for indicative purposes only and the designer should consult both the MRM code of practice version 3.0 / 2022, E2 and all other relevant building codes
Details of the supporting mechanisms are indicative only. Compliance of the supporting mechanisms is the responsibility of the designer. Construction detail can vary for wall cladding. The underlay is detailed as a single line for simplicity and is indicative only. Building paper type and method of installation should comply with underlay manufacturers recommendations and NZBC regulations.

SOAKER FLASHING

Metcom 930 Rev. 1.0 **COMMERCIAL HORIZONTAL CLADDING**

Sheet **F 14 / 20** Date JAN 2023 Reference CHMCM930 Scale 1:2





DISCLAIMER:

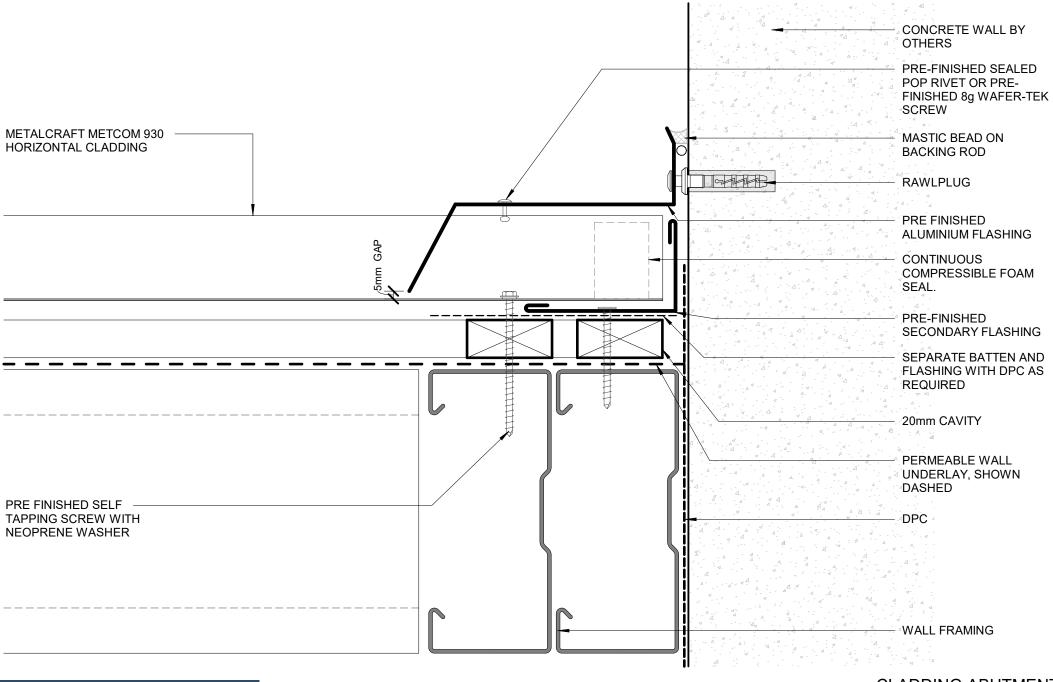
All details are to be used for indicative purposes only and the designer should consult both the MRM code of practice version 3.0 / 2022, E2 and all other relevant building codes

Details of the supporting mechanisms are indicative only. Compliance of the supporting mechanisms is the responsibility of the designer. Construction detail can vary for wall cladding. The underlay is detailed as a single line for simplicity and is indicative only. Building paper type and method of installation should comply with underlay manufacturers recommendations and NZBC regulations.

CHANGE IN CLADDING

Metcom 930 Rev. 1.0 COMMERCIAL HORIZONTAL CLADDING

Sheet **F 15 / 20** Date JAN 2023 Reference CHMCM930 Scale 1:2





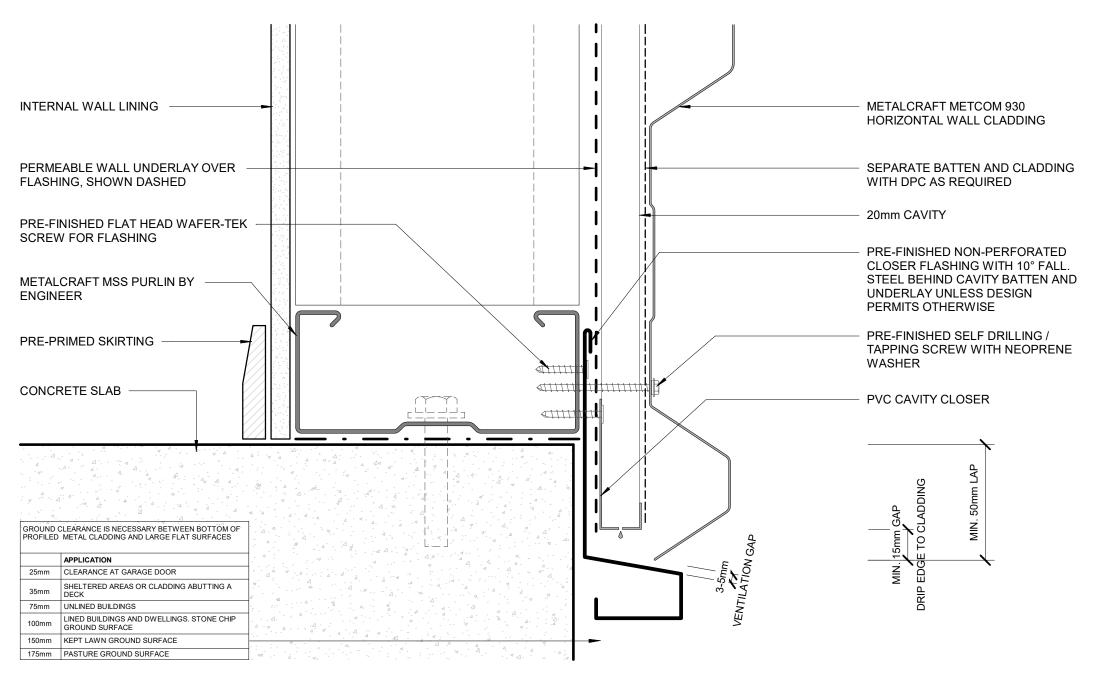
DISCLAIMER:
All details are to be used for indicative purposes only and the designer should consult both the MRM code of practice version 3.0 / 2022, E2 and all other relevant building codes
Details of the supporting mechanisms is indicative only. Compliance of the supporting mechanisms is

the responsibility of the designer. Construction detail can vary for wall cladding. The underlay is detailed as a single line for simplicity and is indicative only. Building paper type and method of installation should comply with underlay manufacturers recommendations and NZBC regulations.

CLADDING ABUTMENT

Metcom 930 Rev. 1.0 COMMERCIAL HORIZONTAL CLADDING

Sheet **F 16 / 20** Date JAN 2023 Reference CHMCM930 Scale 1:2





All details are to be used for indicative purposes only and the designer should consult both the MRM code of practice version 3.0 / 2022, E2 and all other relevant building codes

Details of the supporting mechanisms are indicative only. Compliance of the supporting mechanisms is the responsibility of the designer. Construction detail can vary for wall cladding. The underlay is detailed as a single line for simplicity and is indicative only. Building paper type and method of installation should comply with underlay manufacturers recommendations and NZBC regulations.

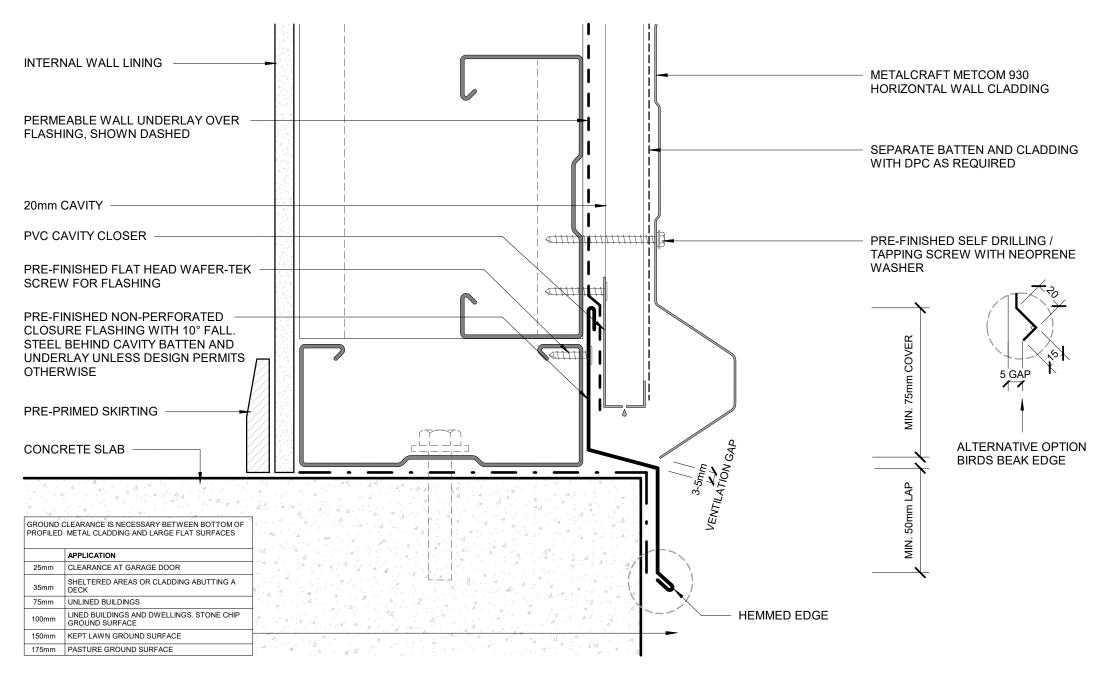
BOTTOM OF CLADDING (FLUSH)

Metcom 930 Rev. 1.0 COMMERCIAL HORIZONTAL CLADDING

Date JAN 2023 Reference CHMCM930

Scale 1:2

Sheet **F 17 / 20**





DISCLAIMER:
All details are to be used for indicative purposes only and the designer should consult both the MRM code of practice version 3.0 / 2022, E2 and all other relevant building codes

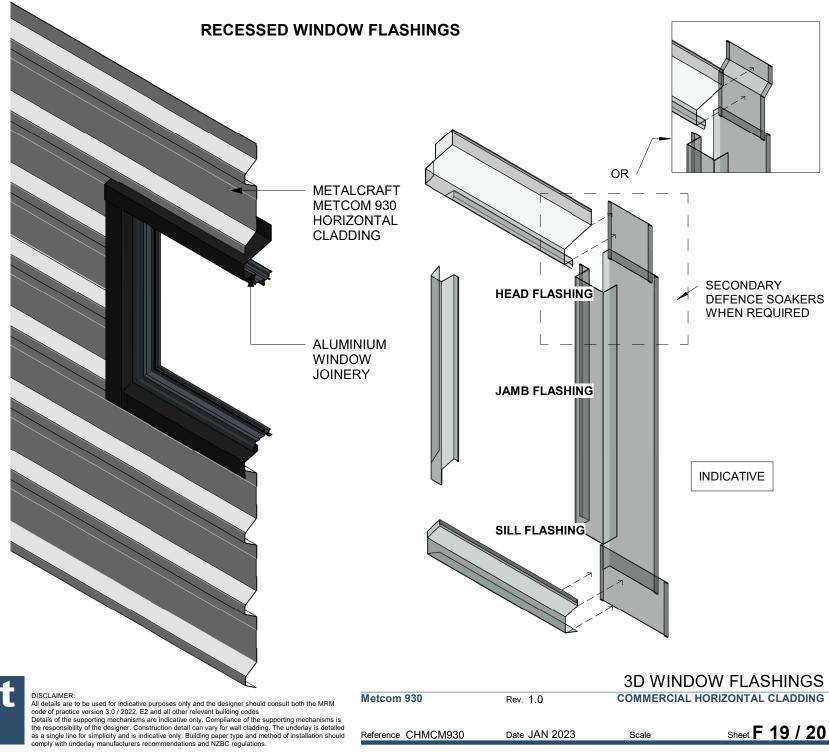
Details of the supporting mechanisms are indicative only. Compliance of the supporting mechanisms is the responsibility of the designer. Construction detail can vary for wall cladding. The underlay is detailed as a single line for simplicity and is indicative only. Building paper type and method of installation should comply with underlay manufacturers recommendations and NZBC regulations.

BOTTOM OF CLADDING (RECESSED)

Metcom 930 Rev. 1.0 COMMERCIAL HORIZONTAL CLADDING

Reference CHMCM930

Date JAN 2023 Scale 1:2 Sheet **F 18 / 20**

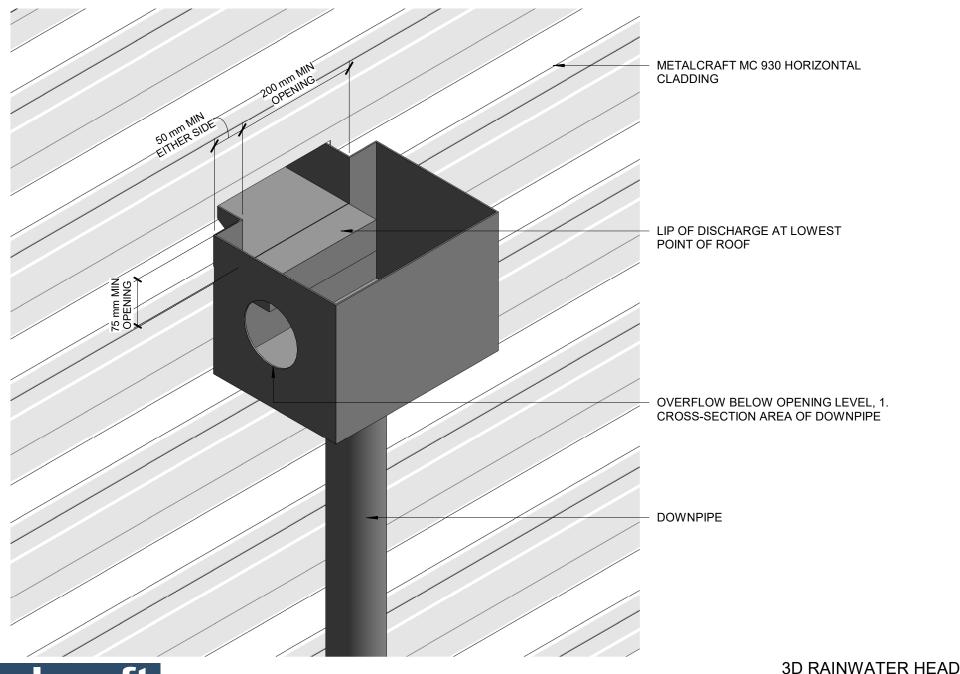


Metalcraft www.metalcraftgroup.co.nz

Reference CHMCM930

Date JAN 2023

Sheet **F 19 / 20**



Metalcraft Roofing www.metalcraftgroup.co.nz

DISCLAIMER:
All details are to be used for indicative purposes only and the designer should consult both the MRM code of practice version 3.0 / 2022, E2 and all other relevant building codes
Details of the supporting mechanisms are indicative only. Compliance of the supporting mechanisms is the responsibility of the designer. Construction detail can vary for wall cladding. The underlay is detailed as a single line for simplicity and is indicative only. Building paper type and method of installation should comply with underlay manufacturers recommendations and NZBC regulations.

Metcom 930

Rev. 1.0

COMMERCIAL HORIZONTAL CLADDING

Reference CHMCM930

Date JAN 2023

Scale

Sheet **F 20 / 20**