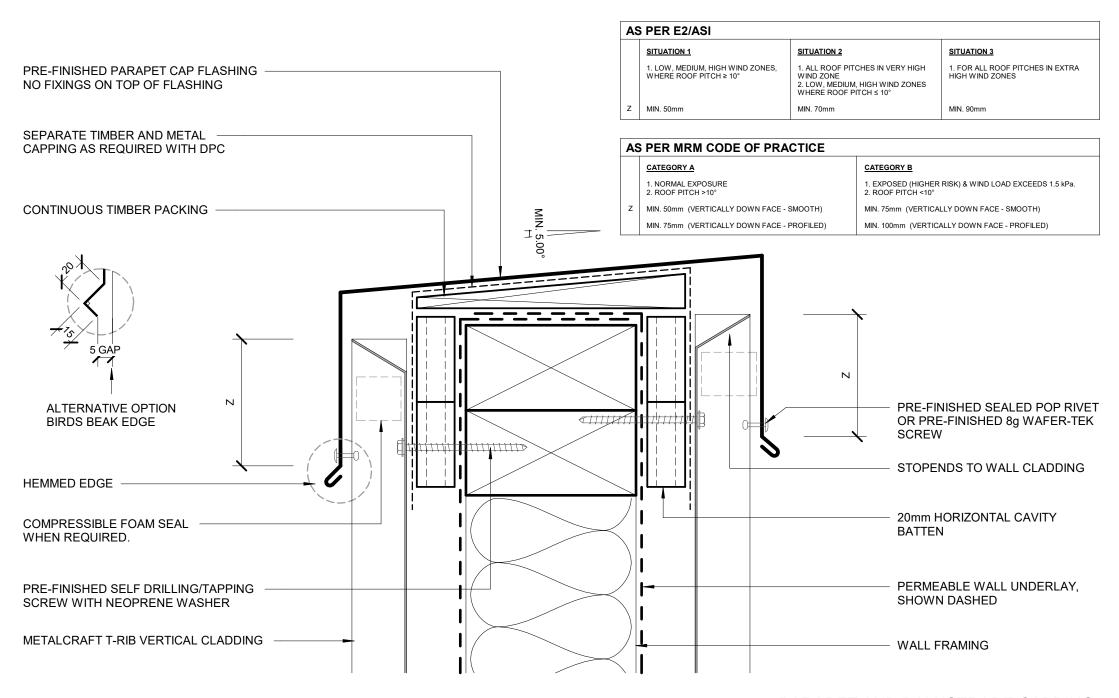
RESIDENTIAL VERTICAL CLADDING

DETAIL LIST		<u>Revision</u>	<u>Date</u>
B 00 / 18	COVER SHEET		
B 01 / 18	PARAPET AND BALUSTRADE CAPPING	1.0	JAN 2023
B 02 / 18	SCUPPER W/ RAINWATER HEAD	1.0	JAN 2023
B 03 / 18	SOFFIT	1.0	JAN 2023
B 04 / 18	WINDOW HEAD	1.0	JAN 2023
B 05 / 18	WINDOW SILL	1.0	JAN 2023
B 06 / 18	WINDOW JAMB	1.0	JAN 2023
B 07 / 18	METERBOX HEAD	1.0	JAN 2023
B 08 / 18	METERBOX SILL	1.0	JAN 2023
B 09 / 18	METERBOX JAMB	1.0	JAN 2023
B 10 / 18	INTERNAL CORNER	1.0	JAN 2023
B 11 / 18	EXTERNAL CORNER	1.0	JAN 2023
B 12 / 18	SOAKER FLASHING	1.0	JAN 2023
B 13 / 18	CHANGE IN CLADDING	1.0	JAN 2023
B 14 / 18	CLADDING ABUTMENT	1.0	JAN 2023
B 15 / 18	BOTTOM OF CLADDING (FLUSH)	1.0	JAN 2023
B 16 / 18	BOTTOM OF CLADDING (RECESSED)	1.0	JAN 2023
B 17 / 18	3D WINDOW FLASHINGS	1.0	JAN 2023
B 18 / 18	3D RAINWATER HEAD	1.0	JAN 2023









DISCLAIMER:
All details are to be used for indicative purposes only and the designer should consult both the MRM code of practice version 3.0 / 2022, E2 and all other relevant building codes

Details of the supporting mechanisms are indicative only. Compliance of the supporting mechanisms is

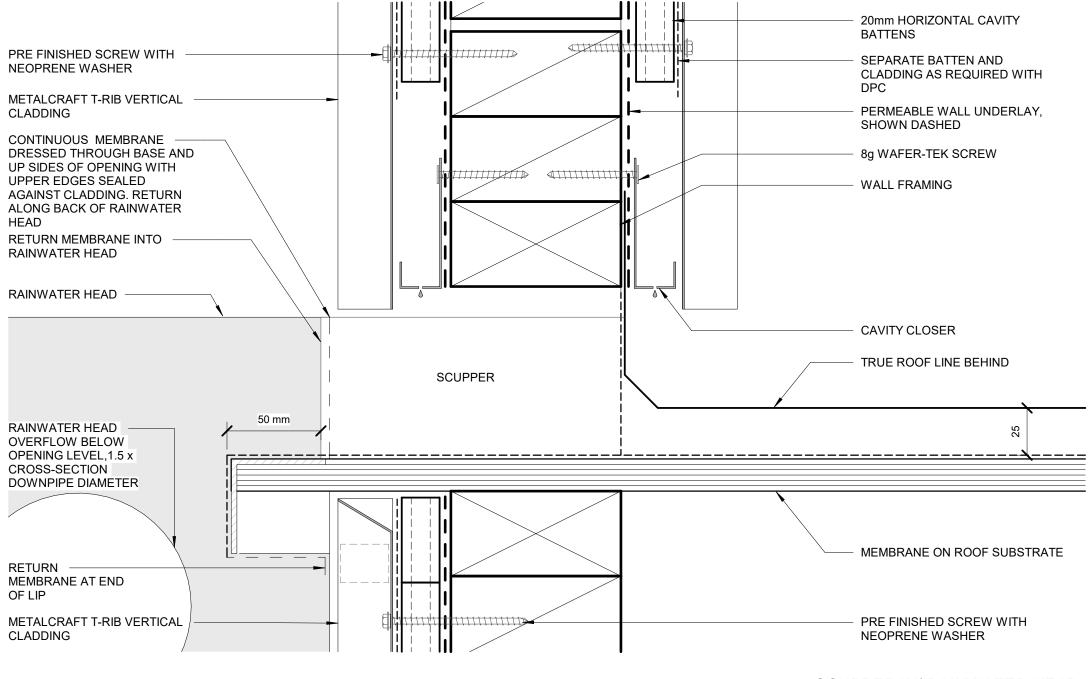
the responsibility of the designer. Construction detail can vary for wall cladding. The underlay is detailed as a single line for simplicity and is indicative only. Building paper type and method of installation should comply with underlay manufacturers recommendations and NZBC regulations.

PARAPET AND BALUSTRADE CAPPING

RESIDENTIAL VERTICAL CLADDING T - Rib Rev. 1.0

Date JAN 2023 Reference RVTRI

Sheet **B** 01 / 18 Scale 1:2





DISCLAIMER:
All details are to be used for indicative purposes only and the designer should consult both the MRM code of practice version 3.0 / 2022, E2 and all other relevant building codes

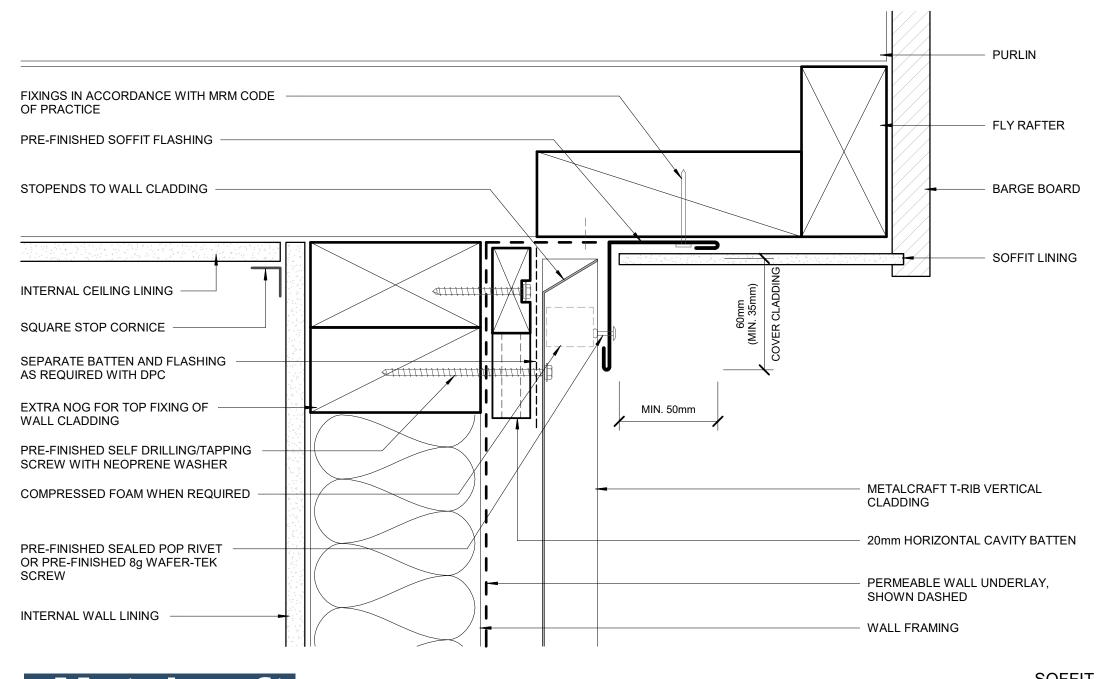
Details of the supporting mechanisms are indicative only. Compliance of the supporting mechanisms is

the responsibility of the designer. Construction detail can vary for wall cladding. The underlay is detailed as a single line for simplicity and is indicative only. Building paper type and method of installation should comply with underlay manufacturers recommendations and NZBC regulations.

SCUPPER W/ RAINWATER HEAD

T - Rib Rev. 1.0 RESIDENTIAL VERTICAL CLADDING

Sheet **B** 02 / 18 Date JAN 2023 Scale 1:2 Reference RVTRI





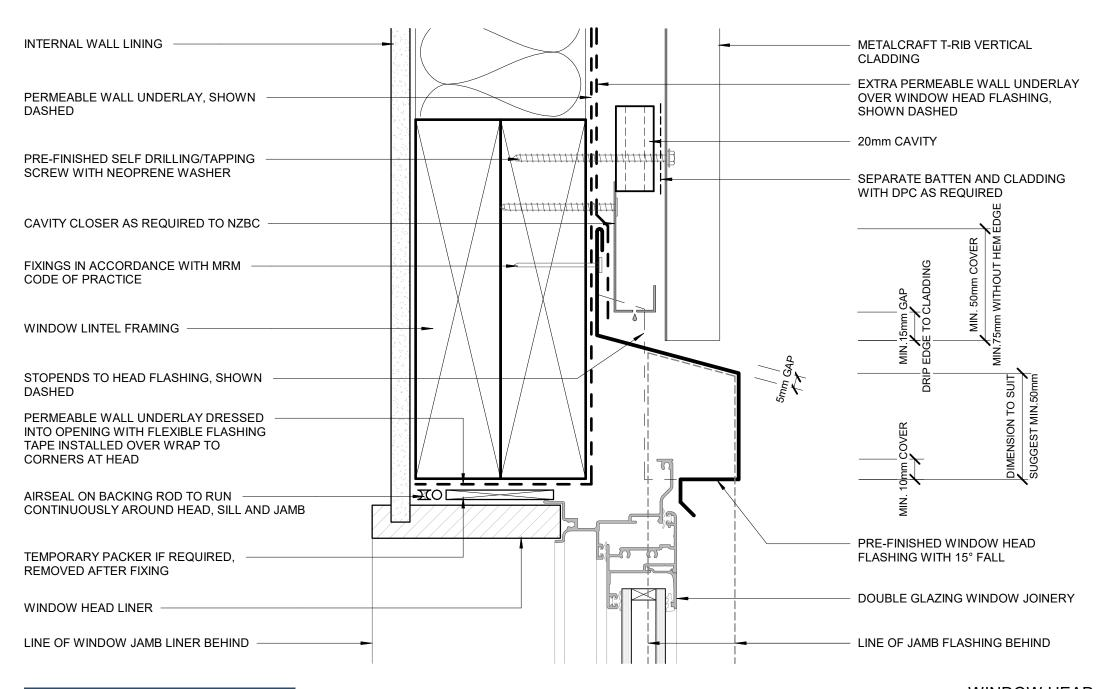
DISCLAIMER:
All details are to be used for indicative purposes only and the designer should consult both the MRM code of practice version 3.0 / 2022, E2 and all other relevant building codes

Details of the supporting mechanisms are indicative only. Compliance of the supporting mechanisms is

the responsibility of the designer. Construction detail can vary for wall cladding. The underlay is detailed as a single line for simplicity and is indicative only. Building paper type and method of installation should comply with underlay manufacturers recommendations and NZBC regulations.

		30FF11
T - Rib	Rev. 1.0	RESIDENTIAL VERTICAL CLADDING

Sheet **B** 03 / 18 Date JAN 2023 Scale 1:2 Reference RVTRI

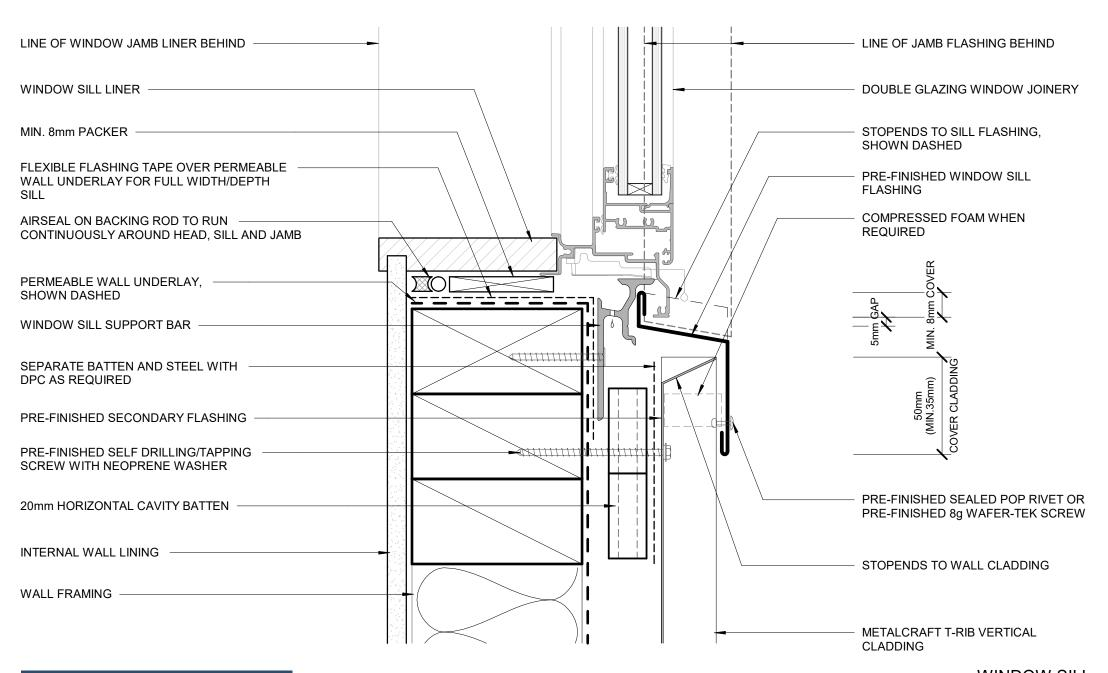




DISCLAIMER:
All details are to be used for indicative purposes only and the designer should consult both the MRM code of practice version 3.0 / 2022, E2 and all other relevant building codes
Details of the supporting mechanisms are indicative only. Compliance of the supporting mechanisms is the responsibility of the designer. Construction detail can vary for wall cladding. The underlay is detailed as a single line for simplicity and is indicative only. Building paper type and method of installation should comply with underlay manufacturers recommendations and NZBC regulations.

WINDOW HEAD Rev. 1.0 RESIDENTIAL VERTICAL CLADDING

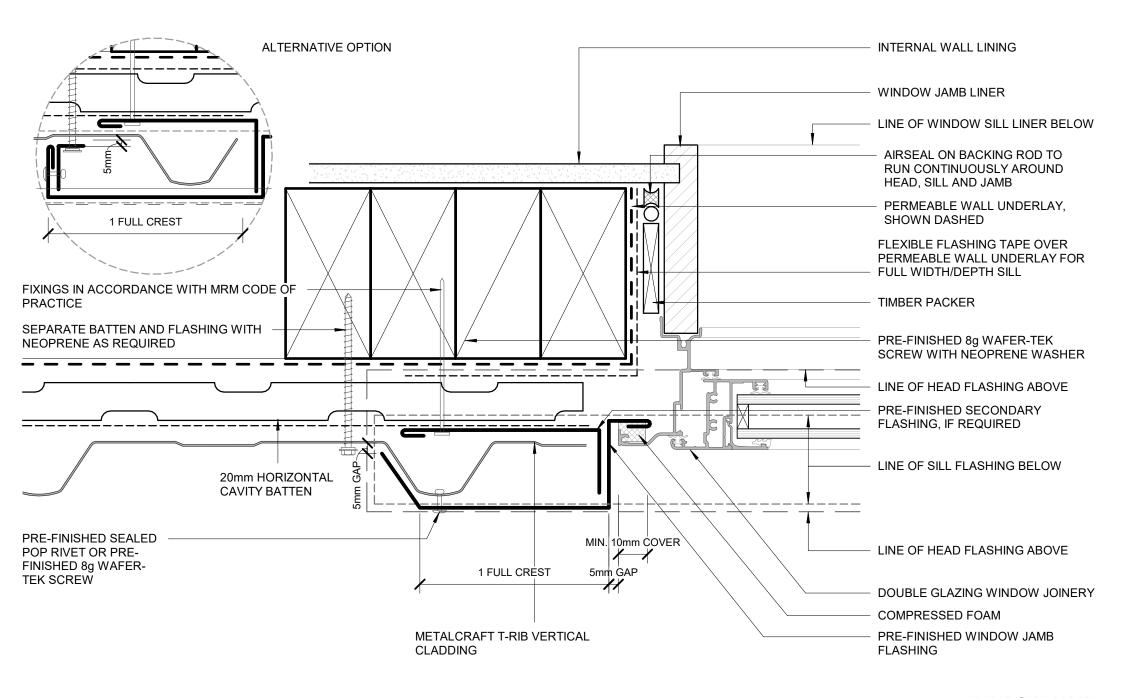
Sheet **B** 04 / 18 Date JAN 2023 Scale 1:2 Reference RVTRI





WINDOW SILL T - Rib Rev. 1.0 RESIDENTIAL VERTICAL CLADDING

Sheet **B** 05 / 18 Date JAN 2023 Scale 1:2 Reference RVTRI





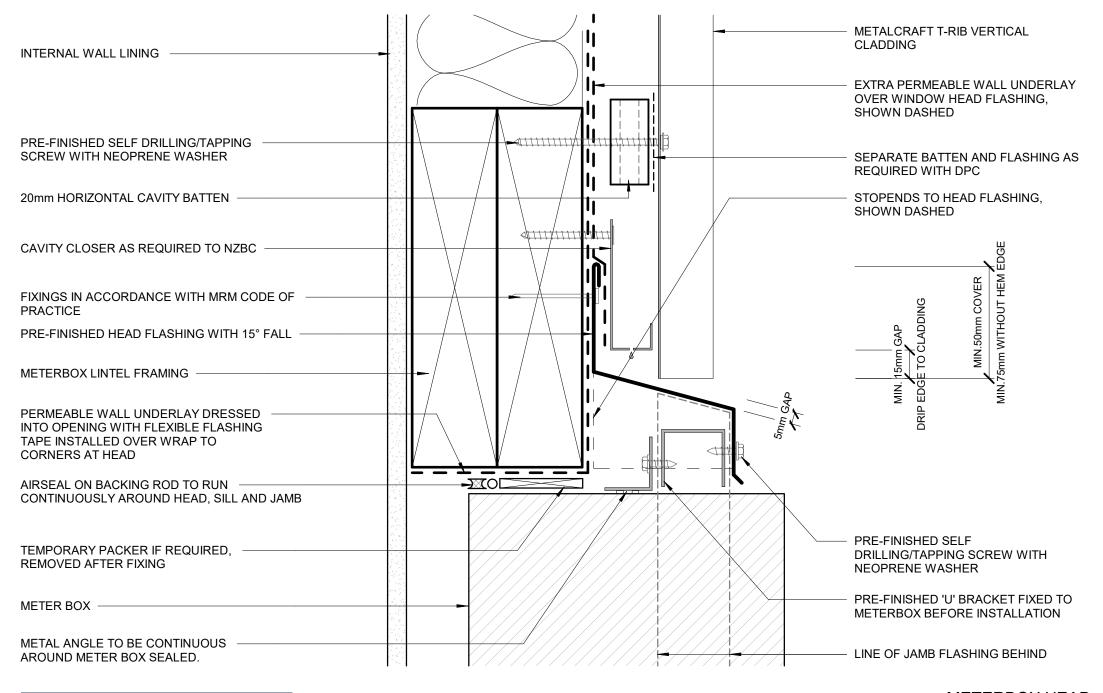
DISCLAIMER:
All details are to be used for indicative purposes only and the designer should consult both the MRM code of practice version 3.0 / 2022, E2 and all other relevant building codes

Details of the supporting mechanisms are indicative only. Compliance of the supporting mechanisms is

the responsibility of the designer. Construction detail can vary for wall cladding. The underlay is detailed as a single line for simplicity and is indicative only. Building paper type and method of installation should comply with underlay manufacturers recommendations and NZBC regulations.

WINDOW JAMB Rev. 1.0 RESIDENTIAL VERTICAL CLADDING

Sheet **B** 06 / 18 Date JAN 2023 Scale 1:2 Reference RVTRI





DISCLAIMER:
All details are to be used for indicative purposes only and the designer should consult both the MRM code of practice version 3.0 / 2022, E2 and all other relevant building codes

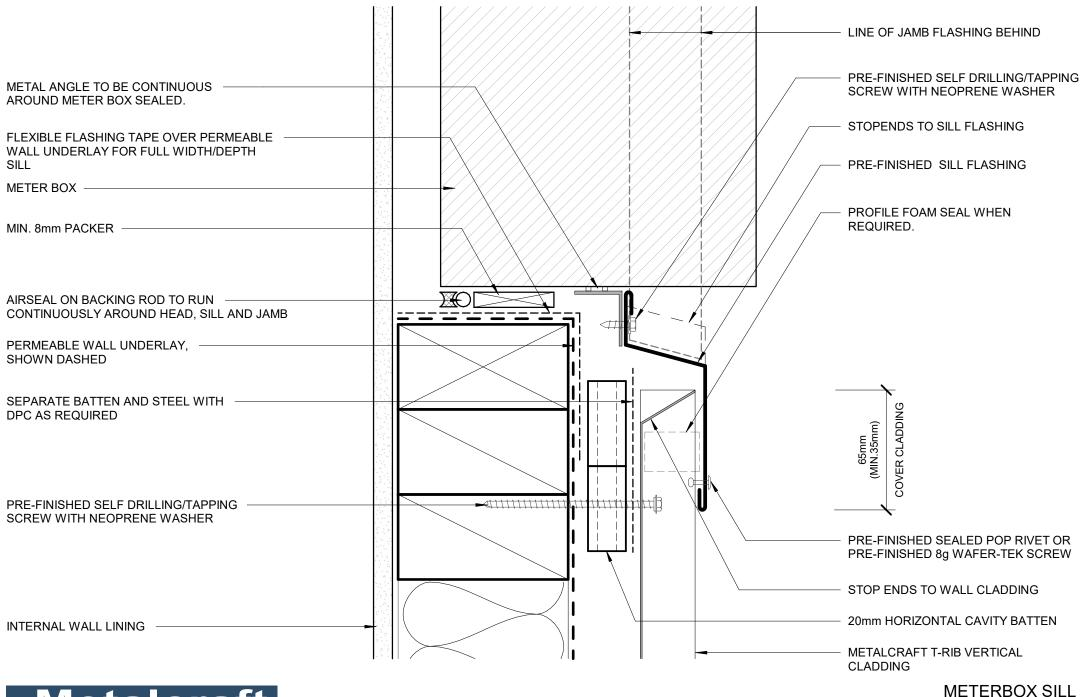
Details of the supporting mechanisms are indicative only. Compliance of the supporting mechanisms is

the responsibility of the designer. Construction detail can vary for wall cladding. The underlay is detailed as a single line for simplicity and is indicative only. Building paper type and method of installation should comply with underlay manufacturers recommendations and NZBC regulations.

METERBOX HEAD Rev. 1.0 RESIDENTIAL VERTICAL CLADDING

Sheet **B** 07 / 18

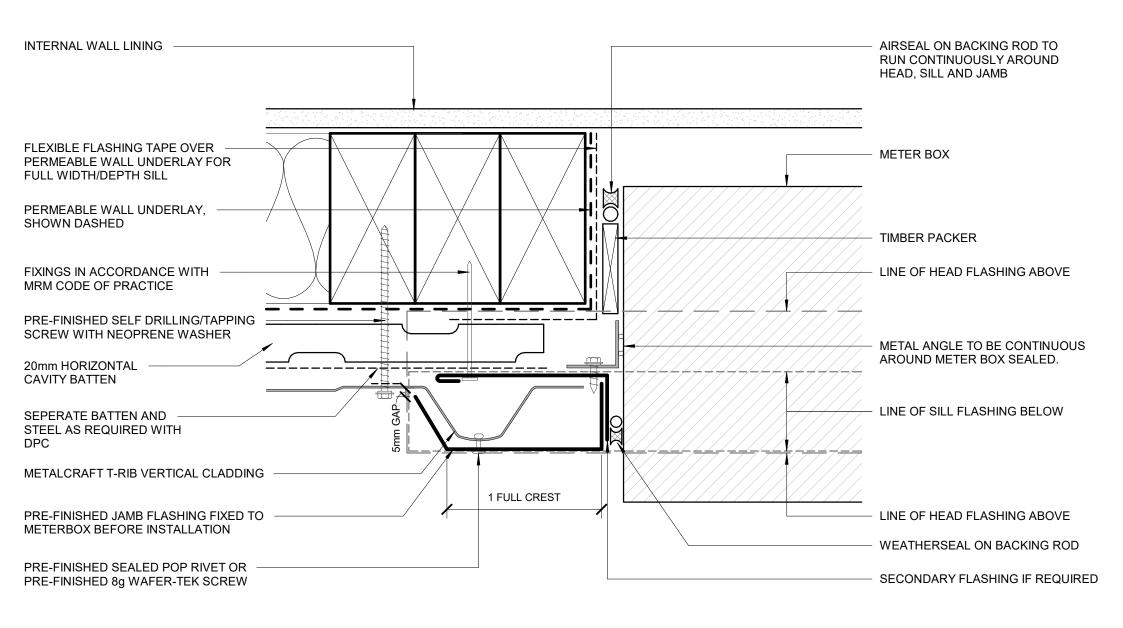
Date JAN 2023 Scale 1:2 Reference RVTRI





T - Rib Rev. 1.0 RESIDENTIAL VERTICAL CLADDING

Sheet **B** 08 / 18 Date JAN 2023 Scale 1:2 Reference RVTRI



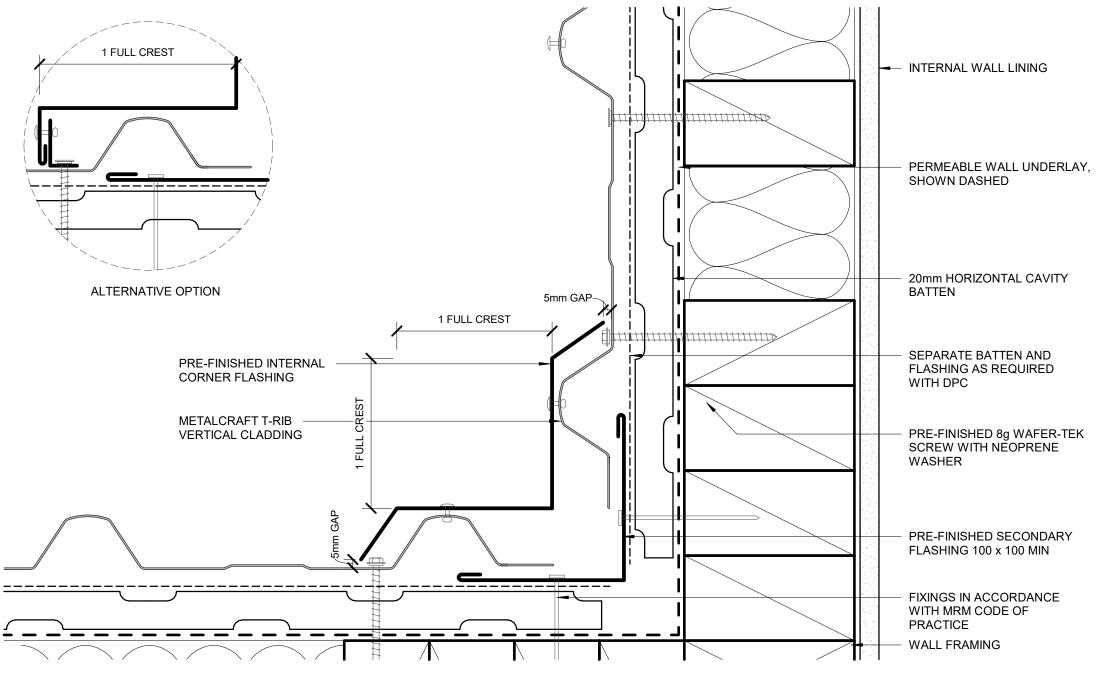


All details are to be used for indicative purposes only and the designer should consult both the MRM code of practice version 3.0 / 2022, E2 and all other relevant building codes

Details of the supporting mechanisms are indicative only. Compliance of the supporting mechanisms is the responsibility of the designer. Construction detail can vary for wall cladding. The underlay is detailed as a single line for simplicity and is indicative only. Building paper type and method of installation should comply with underlay manufacturers recommendations and NZBC regulations.

METERBOX JAMB Rev. 1.0 RESIDENTIAL VERTICAL CLADDING

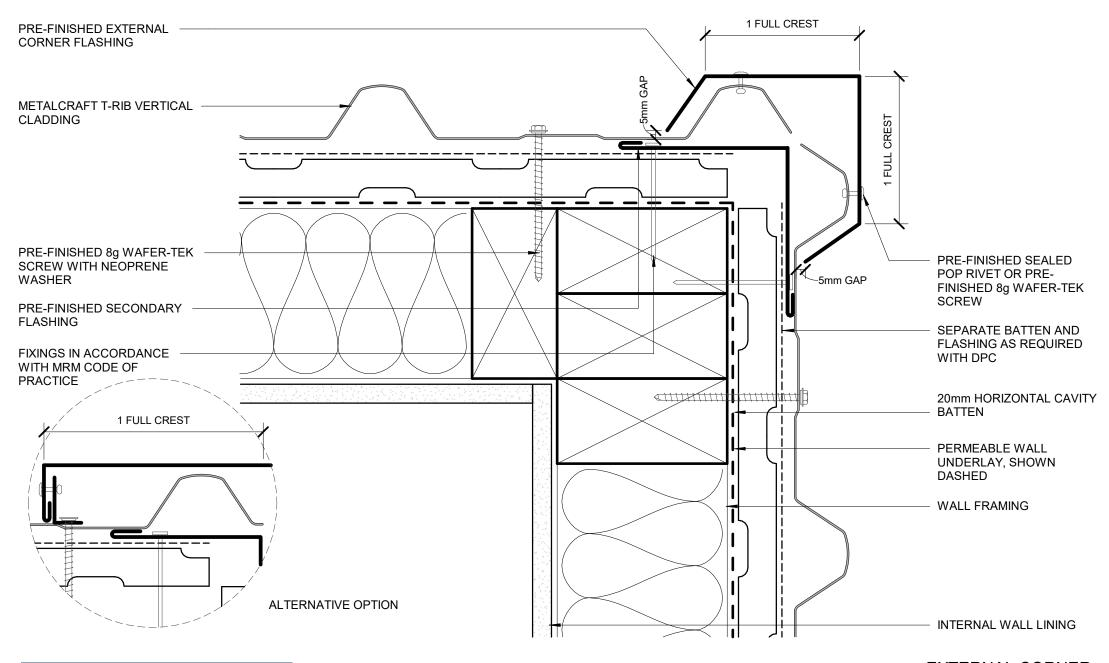
Sheet **B** 09 / 18 Date JAN 2023 Scale 1:2 Reference RVTRI





INTERNAL CORNER T - Rib Rev. 1.0 RESIDENTIAL VERTICAL CLADDING

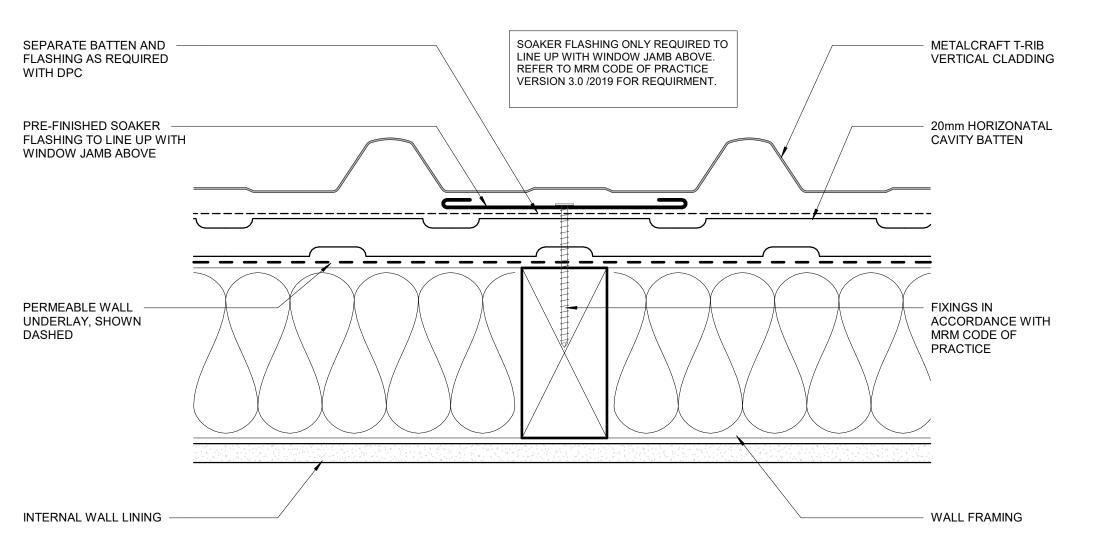
Sheet **B** 10 / 18 Date JAN 2023 Scale 1:2 Reference RVTRI





EXTERNAL CORNER T - Rib Rev. 1.0 RESIDENTIAL VERTICAL CLADDING

Sheet **B** 11 / 18 Date JAN 2023 Scale 1:2 Reference RVTRI





DISCLAIMER:
All details are to be used for indicative purposes only and the designer should consult both the MRM code of practice version 3.0 / 2022, E2 and all other relevant building codes

Details of the supporting mechanisms is indicative only. Compliance of the supporting mechanisms is

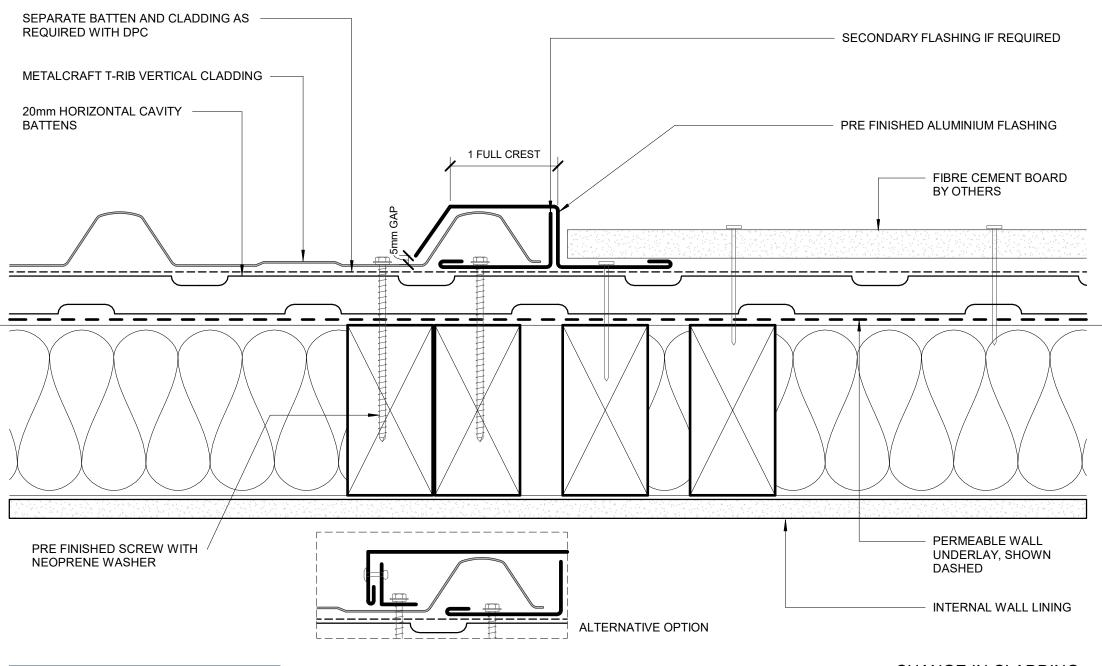
the responsibility of the designer. Construction detail can vary for wall cladding. The underlay is detailed as a single line for simplicity and is indicative only. Building paper type and method of installation should comply with underlay manufacturers recommendations and NZBC regulations.

SOAKER FLASHING

T - Rib Rev. 1.0 RESIDENTIAL VERTICAL CLADDING

Date JAN 2023 Scale 1:2 Reference RVTRI

Sheet **B 12 / 18**

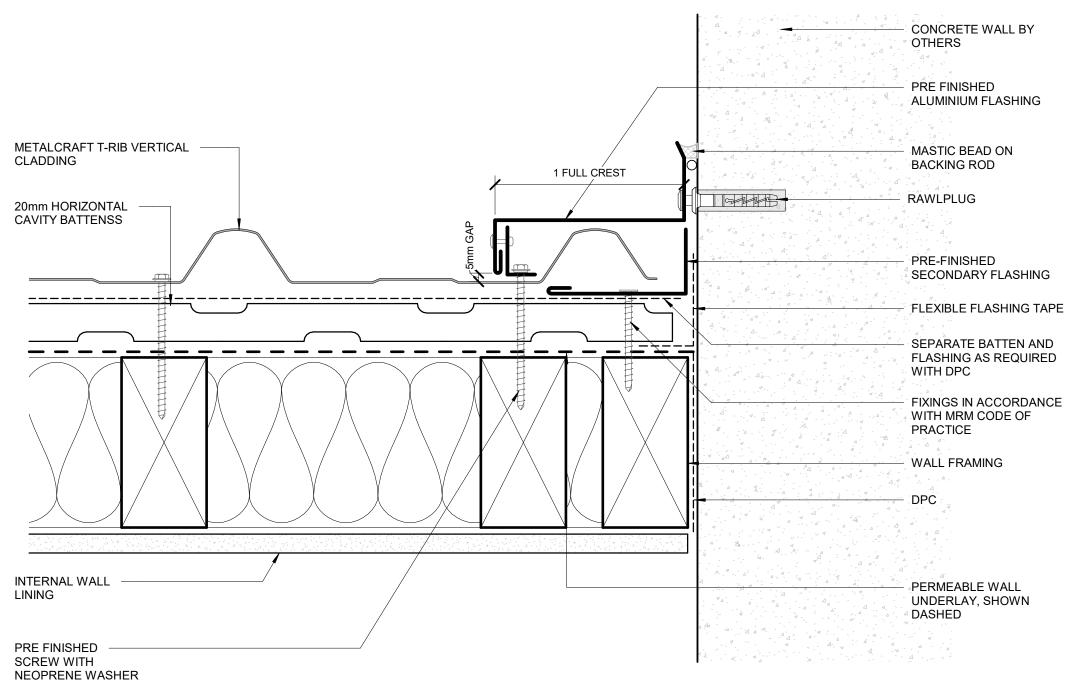




CHANGE IN CLADDING

T - Rib Rev. 1.0 RESIDENTIAL VERTICAL CLADDING

Sheet **B** 13 / 18 Date JAN 2023 Scale 1:2 Reference RVTRI



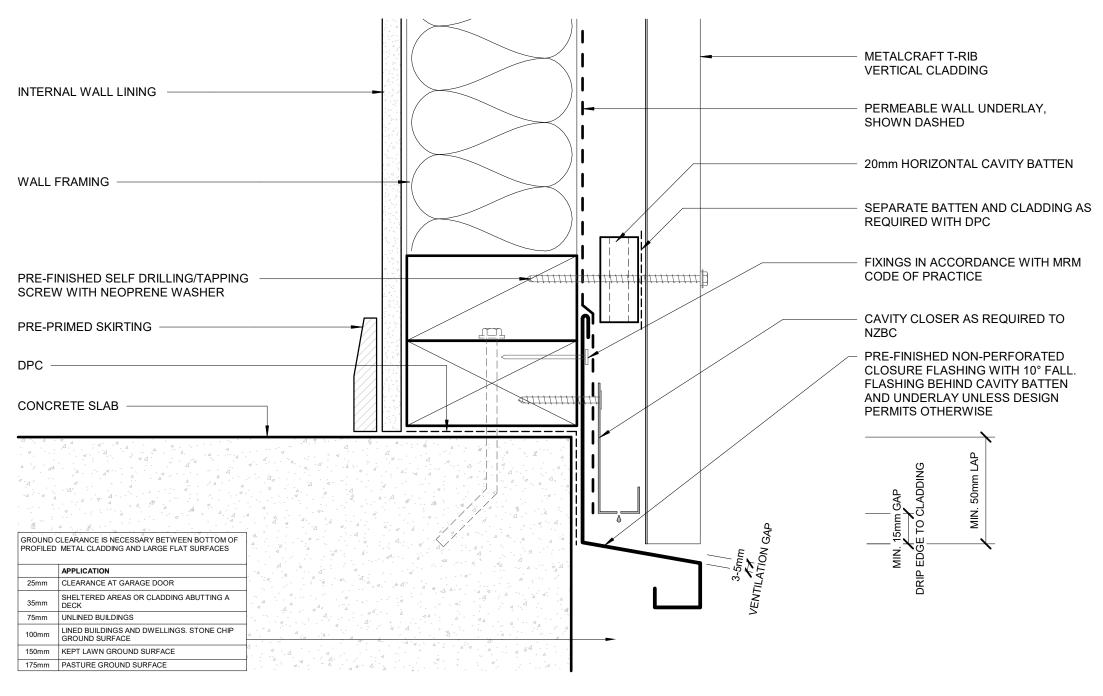
Metalcraft Roofing www.metalcraftgroup.co.nz

DISCLAIMER:
All details are to be used for indicative purposes only and the designer should consult both the MRM code of practice version 3.0 / 2022, E2 and all other relevant building codes
Details of the supporting mechanisms are indicative only. Compliance of the supporting mechanisms is the responsibility of the designer. Construction detail can vary for wall cladding. The underlay is detailed as a single line for simplicity and is indicative only. Building paper type and method of installation should comply with underlay manufacturers recommendations and NZBC regulations.

CLADDING ABUTMENT

T - Rib Rev. 1.0 RESIDENTIAL VERTICAL CLADDING

Sheet **B** 14 / 18 Date JAN 2023 Scale 1:2 Reference RVTRI

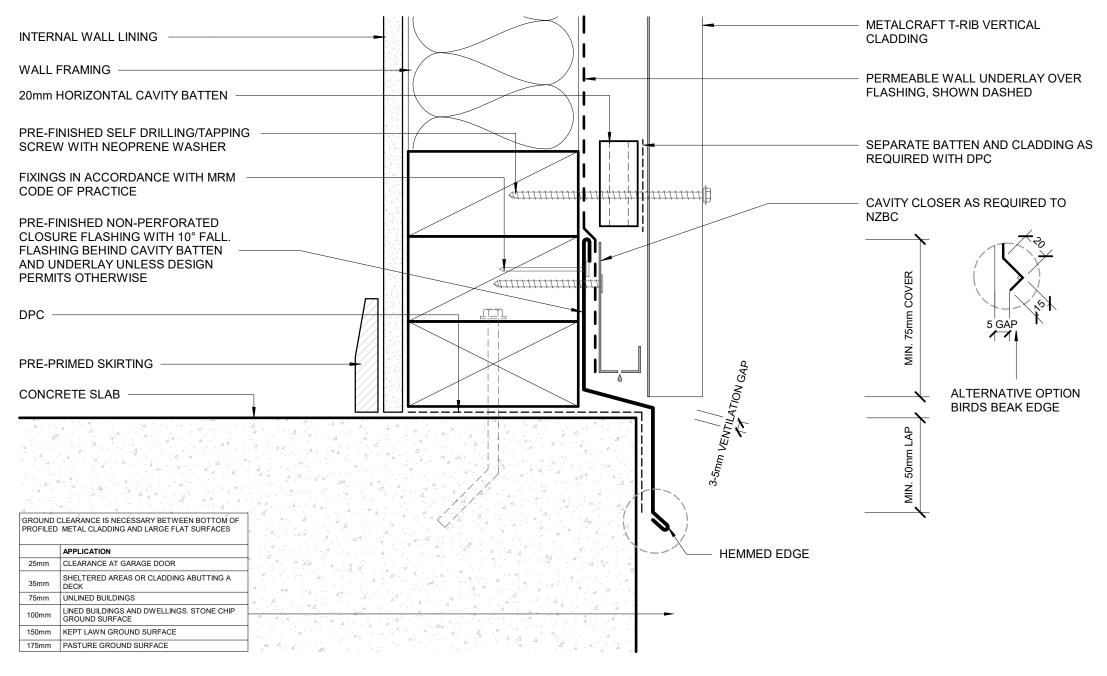




BOTTOM OF CLADDING (FLUSH)

RESIDENTIAL VERTICAL CLADDING T - Rib Rev. 1.0

Sheet **B** 15 / 18 Date JAN 2023 Scale 1:2 Reference RVTRI



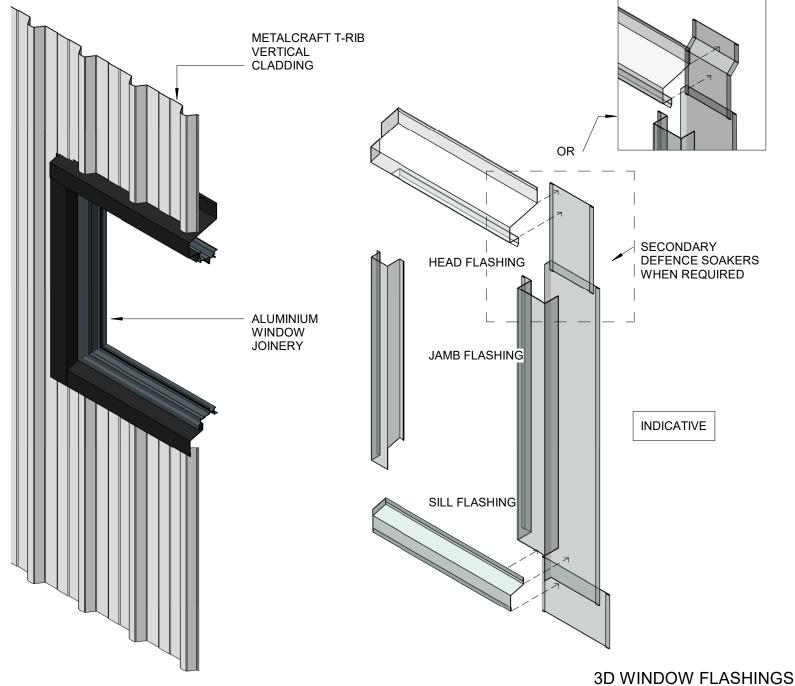
Metalcraft www.metalcraftgroup.co.nz

DISCLAIMER:
All details are to be used for indicative purposes only and the designer should consult both the MRM code of practice version 3.0 / 2022, E2 and all other relevant building codes
Details of the supporting mechanisms are indicative only. Compliance of the supporting mechanisms is the responsibility of the designer. Construction detail can vary for wall cladding. The underlay is detailed as a single line for simplicity and is indicative only. Building paper type and method of installation should comply with underlay manufacturers recommendations and NZBC regulations.

BOTTOM OF CLADDING (RECESSED)

T - Rib Rev. 1.0 RESIDENTIAL VERTICAL CLADDING

Sheet **B** 16 / 18 Date JAN 2023 Scale 1:2 Reference RVTRI

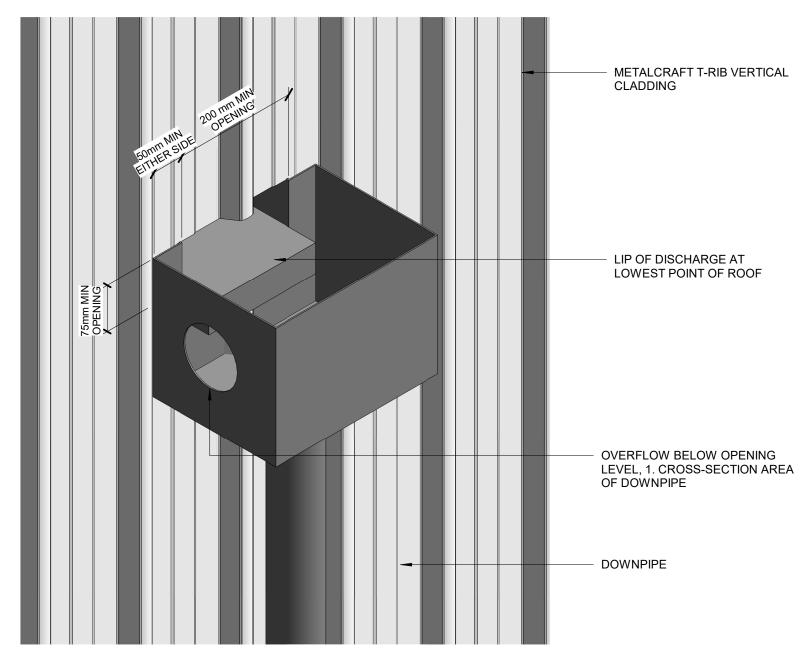




T - Rib Rev. 1.0

RESIDENTIAL VERTICAL CLADDING

Date JAN 2023 Reference RVTRI Scale Sheet **B** 17 / 18





3D RAINWATER HEAD

T - Rib Rev. 1.0 RESIDENTIAL VERTICAL CLADDING

Sheet **B** 18 / 18 Date JAN 2023 Reference RVTRI Scale