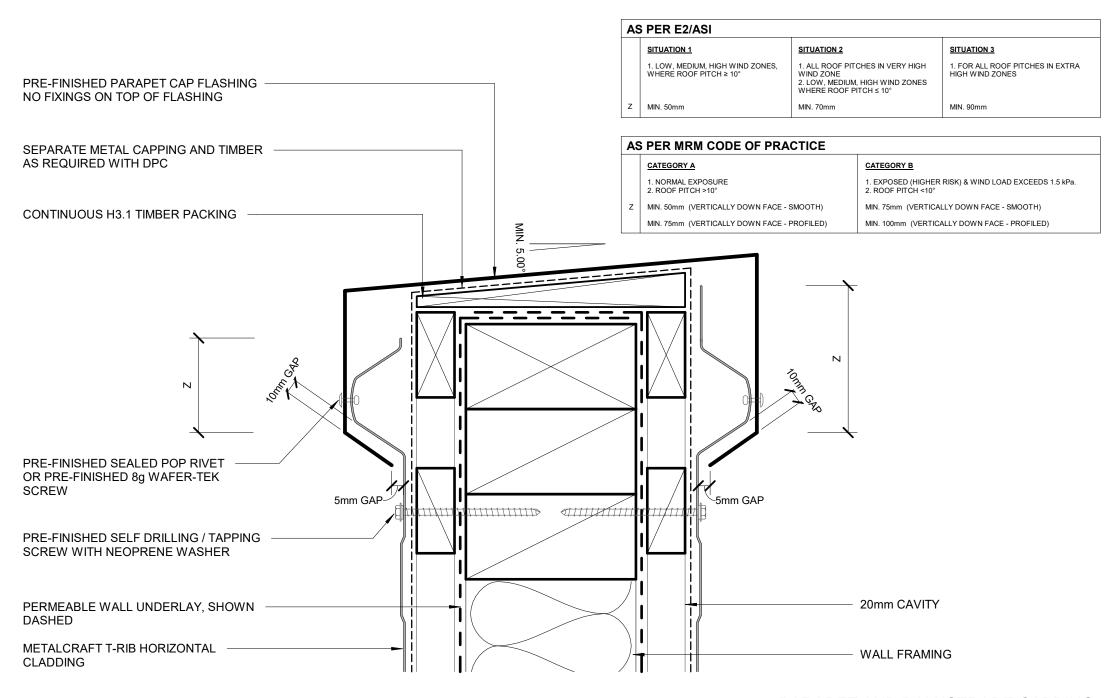
### RESIDENTIAL HORIZONTAL CLADDING

DETAIL LIST		Revision	<u>Date</u>
C 00 / 20	COVER SHEET		
C 01 / 20	PARAPET AND BALUSTRADE CAPPING	1.0	JAN 2023
C 02 / 20	SCUPPER W/ RAINWATER HEAD	1.0	JAN 2023
C 03 / 20	SOFFIT	1.0	JAN 2023
C 04 / 20	WINDOW HEAD	1.0	<b>JAN 2023</b>
C 05 / 20	WINDOW SILL	1.0	<b>JAN 2023</b>
C 06 / 20	WINDOW JAMB	1.0	<b>JAN 2023</b>
C 07 / 20	METERBOX HEAD	1.0	<b>JAN 2023</b>
C 08 / 20	METERBOX SILL	1.0	<b>JAN 2023</b>
C 09 / 20	METERBOX JAMB	1.0	<b>JAN 2023</b>
C 10 / 20	INTERNAL CORNER 01	1.0	<b>JAN 2023</b>
C 11 / 20	INTERNAL CORNER 02	1.0	<b>JAN 2023</b>
C 12 / 20	EXTERNAL CORNER 01	1.0	<b>JAN 2023</b>
C 13 / 20	EXTERNAL CORNER 02	1.0	<b>JAN 2023</b>
C 14 / 20	SOAKER FLASHING	1.0	<b>JAN 2023</b>
C 15 / 20	CHANGE IN CLADDING	1.0	<b>JAN 2023</b>
C 16 / 20	CLADDING ABUTMENT	1.0	<b>JAN 2023</b>
C 17 / 20	BOTTOM OF CLADDING (FLUSH)	1.0	<b>JAN 2023</b>
C 18 / 20	BOTTOM OF CLADDING (RECESSED)	1.0	<b>JAN 2023</b>
C 19 / 20	3D WINDOW FLASHINGS	1.0	JAN 2023
C 20 / 20	3D RAINWATER HEAD	1.0	JAN 2023









DISCLAIMER:
All details are to be used for indicative purposes only and the designer should consult both the MRM code of practice version 3.0 / 2022, E2 and all other relevant building codes

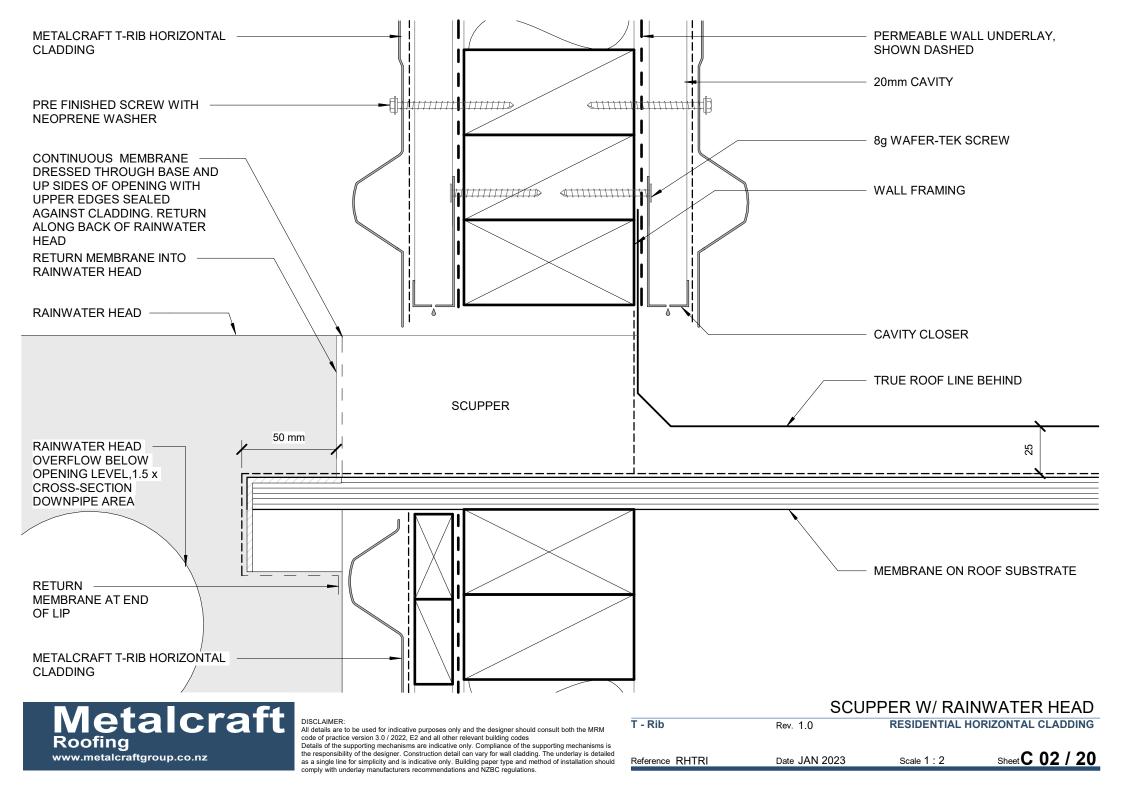
Details of the supporting mechanisms are indicative only. Compliance of the supporting mechanisms is

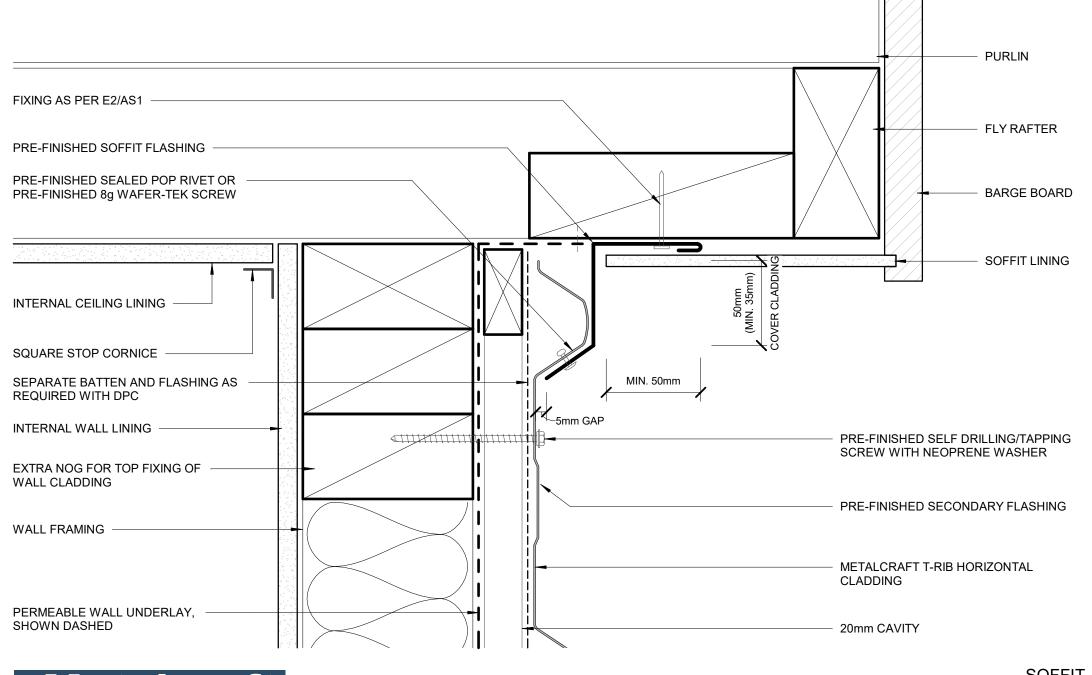
the responsibility of the designer. Construction detail can vary for wall cladding. The underlay is detailed as a single line for simplicity and is indicative only. Building paper type and method of installation should comply with underlay manufacturers recommendations and NZBC regulations.

#### PARAPET AND BALUSTRADE CAPPING

T - Rib Rev. 1.0 RESIDENTIAL HORIZONTAL CLADDING

Sheet C 01 / 20 Date JAN 2023 Scale 1:2 Reference RHTRI



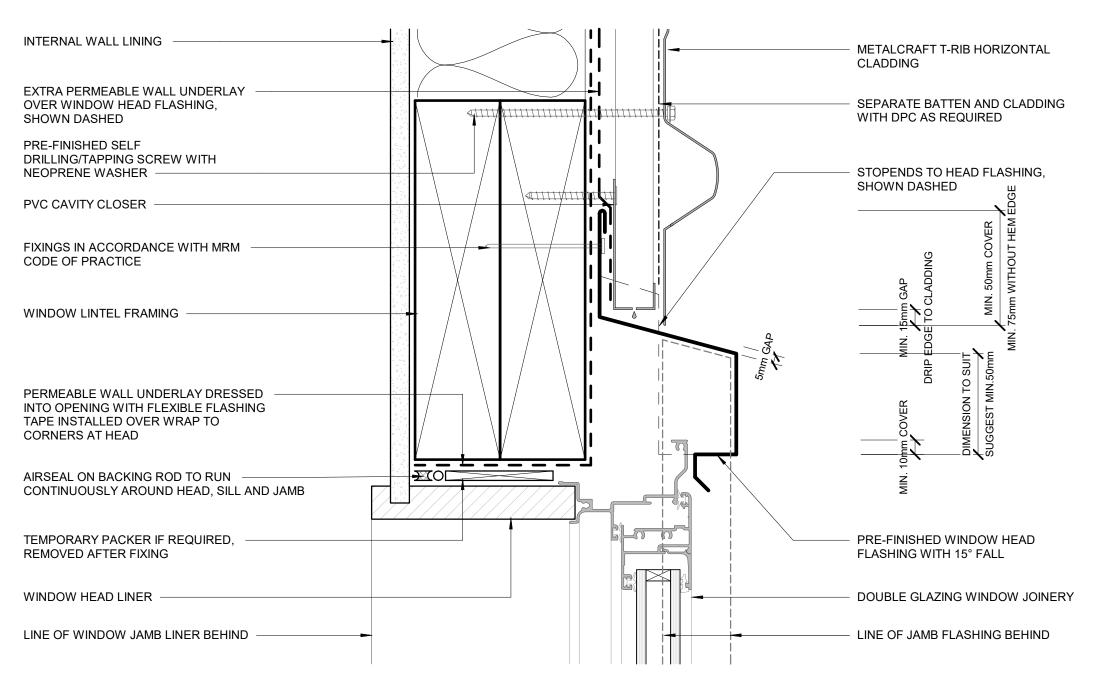


Metalcraft www.metalcraftgroup.co.nz

DISCLAIMER:
All details are to be used for indicative purposes only and the designer should consult both the MRM code of practice version 3.0 / 2022, E2 and all other relevant building codes Details of the supporting mechanisms are indicative only. Compliance of the supporting mechanisms is the responsibility of the designer. Construction detail can vary for wall cladding. The underlay is detailed as a single line for simplicity and is indicative only. Building paper type and method of installation should comply with underlay manufacturers recommendations and NZBC regulations.

		307711
T - Rib	Rev. 1.0	RESIDENTIAL HORIZONTAL CLADDING

Sheet C 03 / 20 Date JAN 2023 Scale 1:2 Reference RHTRI



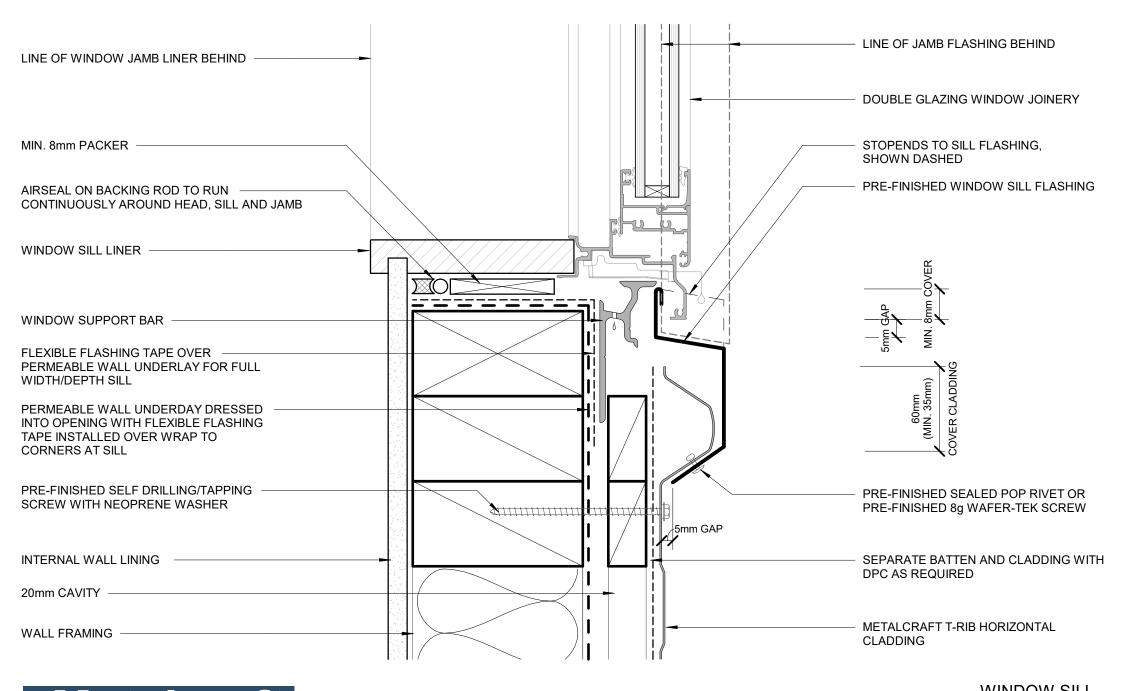


DISCLAIMER:
All details are to be used for indicative purposes only and the designer should consult both the MRM code of practice version 3.0 / 2022, E2 and all other relevant building codes Details of the supporting mechanisms are indicative only. Compliance of the supporting mechanisms is the responsibility of the designer. Construction detail can vary for wall cladding. The underlay is detailed as a single line for simplicity and is indicative only. Building paper type and method of installation should comply with underlay manufacturers recommendations and NZBC regulations.

WINDOW HEAD

RESIDENTIAL HORIZONTAL CLADDING T - Rib Rev. 1.0

Sheet C 04 / 20 Date JAN 2023 Scale 1:2 Reference RHTRI

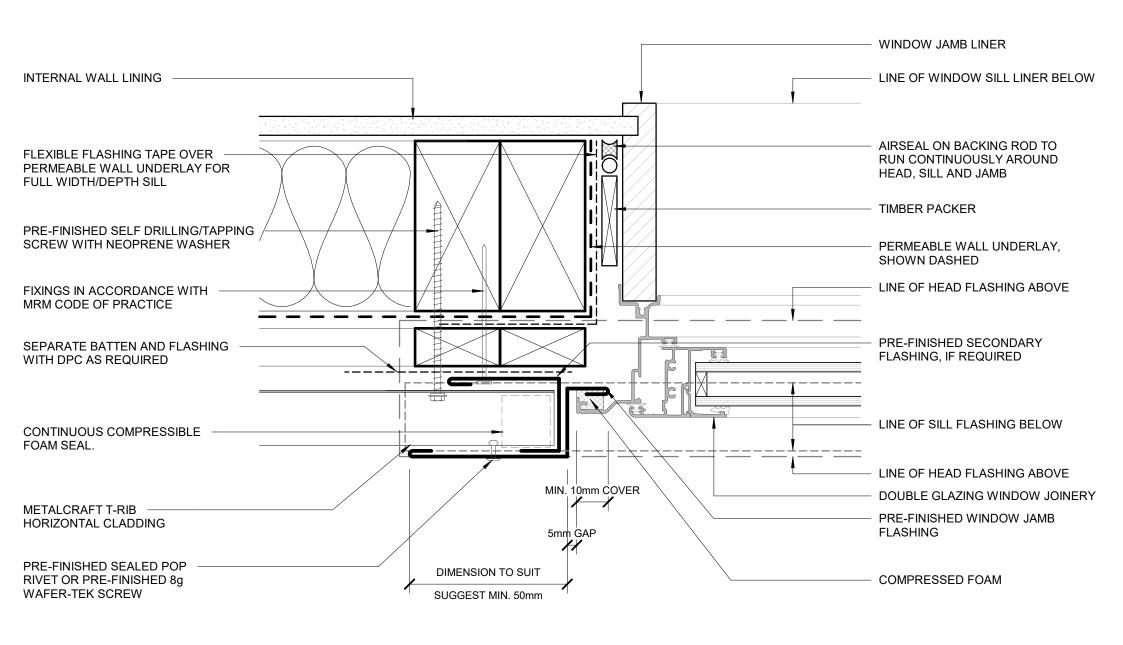




DISCLAIMER:
All details are to be used for indicative purposes only and the designer should consult both the MRM code of practice version 3.0 / 2022, E2 and all other relevant building codes Details of the supporting mechanisms are indicative only. Compliance of the supporting mechanisms is the responsibility of the designer. Construction detail can vary for wall cladding. The underlay is detailed as a single line for simplicity and is indicative only. Building paper type and method of installation should comply with underlay manufacturers recommendations and NZBC regulations.

		WINDOW SILL
T - Rib	Rev. 1.0	RESIDENTIAL HORIZONTAL CLADDING

Sheet C 05 / 20 Date JAN 2023 Scale 1:2 Reference RHTRI



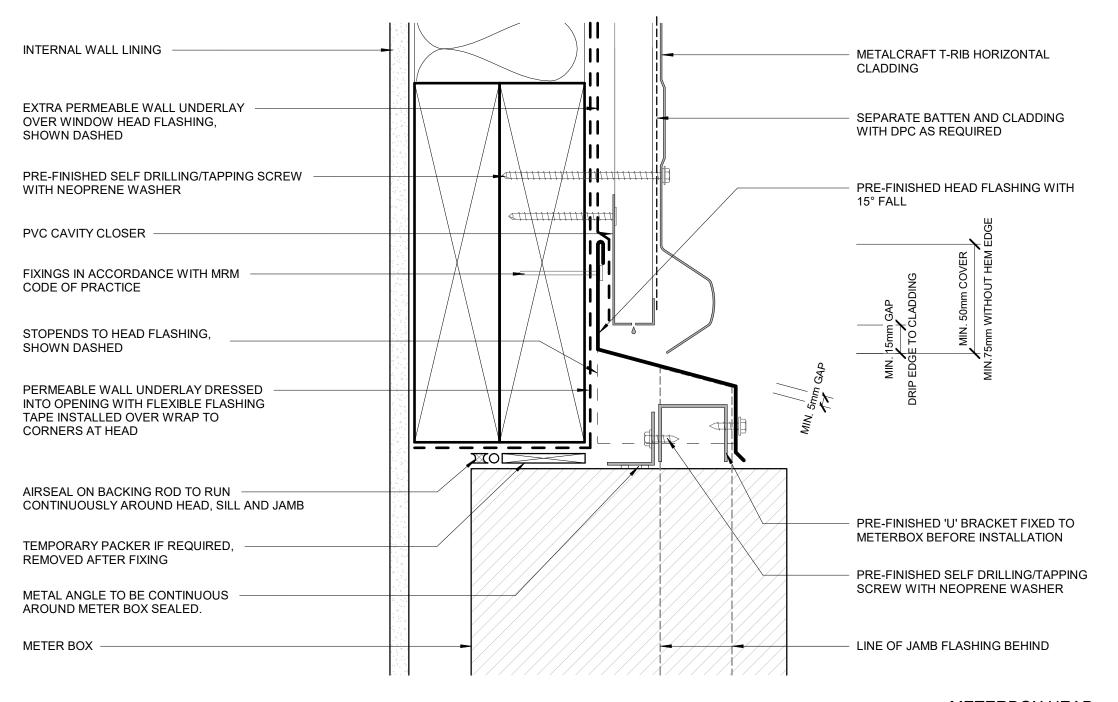


All details are to be used for indicative purposes only and the designer should consult both the MRM code of practice version 3.0 / 2022, E2 and all other relevant building codes

Details of the supporting mechanisms are indicative only. Compliance of the supporting mechanisms is the responsibility of the designer. Construction detail can vary for wall cladding. The underlay is detailed as a single line for simplicity and is indicative only. Building paper type and method of installation should comply with underlay manufacturers recommendations and NZBC regulations.

WINDOW JAMB RESIDENTIAL HORIZONTAL CLADDING T - Rib Rev. 1.0

Sheet C 06 / 20 Date JAN 2023 Scale 1:2 Reference RHTRI





DISCLAIMER:

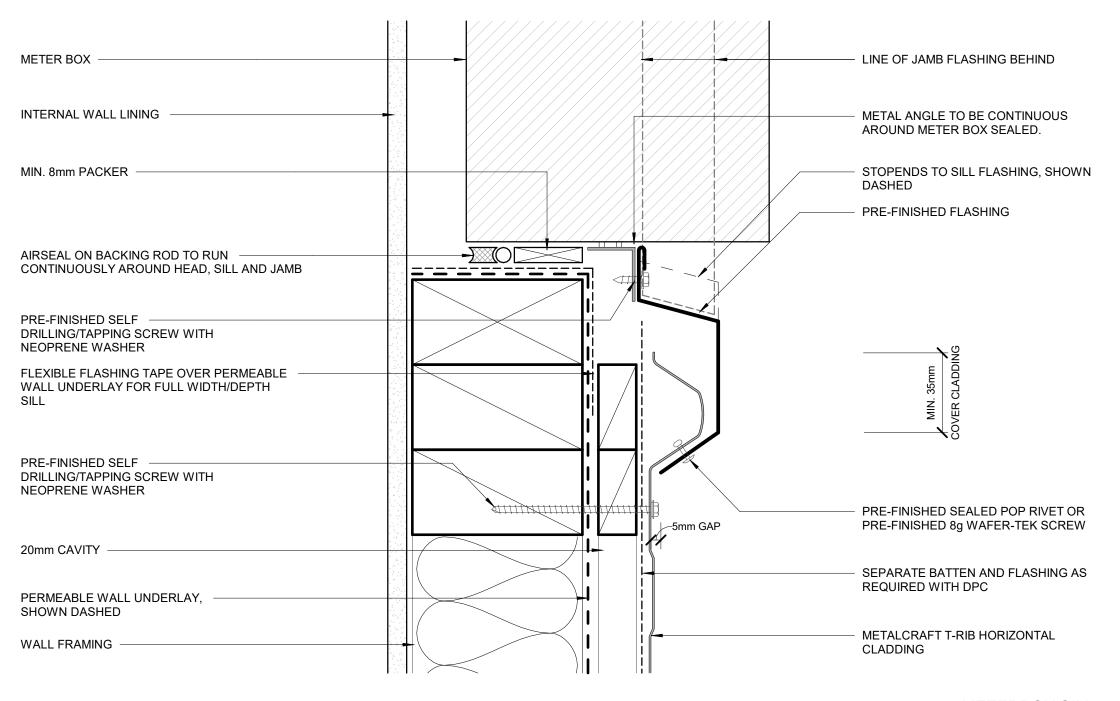
All details are to be used for indicative purposes only and the designer should consult both the MRM code of practice version 3.0 / 2022, E2 and all other relevant building codes

Details of the supporting mechanisms are indicative only. Compliance of the supporting mechanisms is the responsibility of the designer. Construction detail can vary for wall cladding. The underlay is detailed as a single line for simplicity and is indicative only. Building paper type and method of installation should comply with underlay manufacturers recommendations and NZBC regulations.

METERBOX HEAD Rev. 1.0 RESIDENTIAL HORIZONTAL CLADDING

Date JAN 2023 Scale 1:2 Reference RHTRI

Sheet C 07 / 20

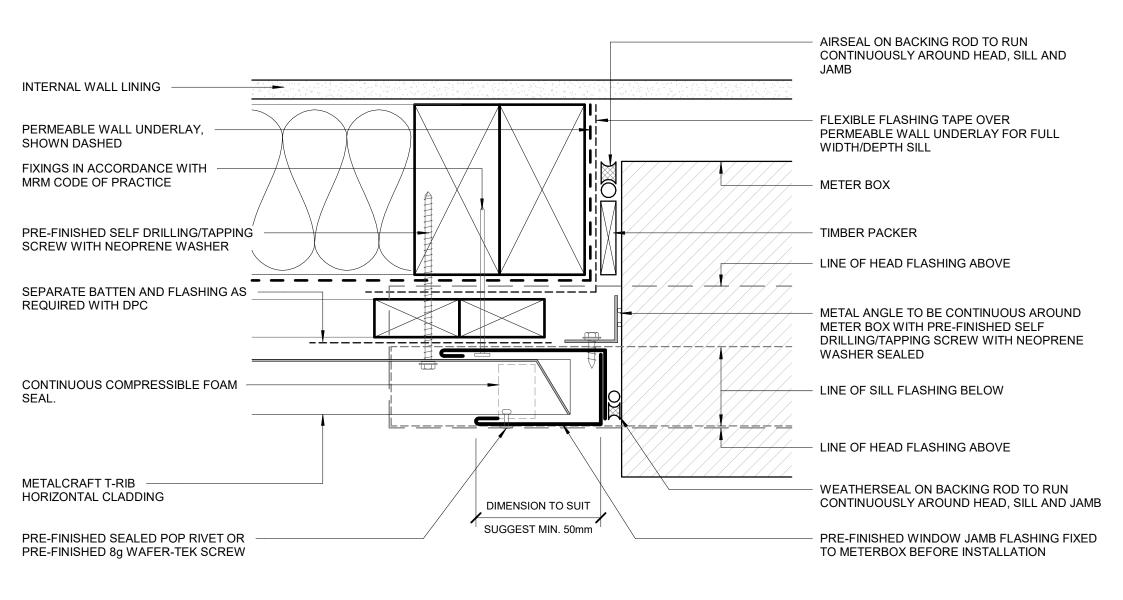




DISCLAIMER:
All details are to be used for indicative purposes only and the designer should consult both the MRM code of practice version 3.0 / 2022, E2 and all other relevant building codes
Details of the supporting mechanisms are indicative only. Compliance of the supporting mechanisms is the responsibility of the designer. Construction detail can vary for wall cladding. The underlay is detailed as a single line for simplicity and is indicative only. Building paper type and method of installation should comply with underlay manufacturers recommendations and NZBC regulations.

	METERBOX SILL
Rev. 1.0	RESIDENTIAL HORIZONTAL CLADDING

Sheet C 08 / 20 Date JAN 2023 Scale 1:2 Reference RHTRI





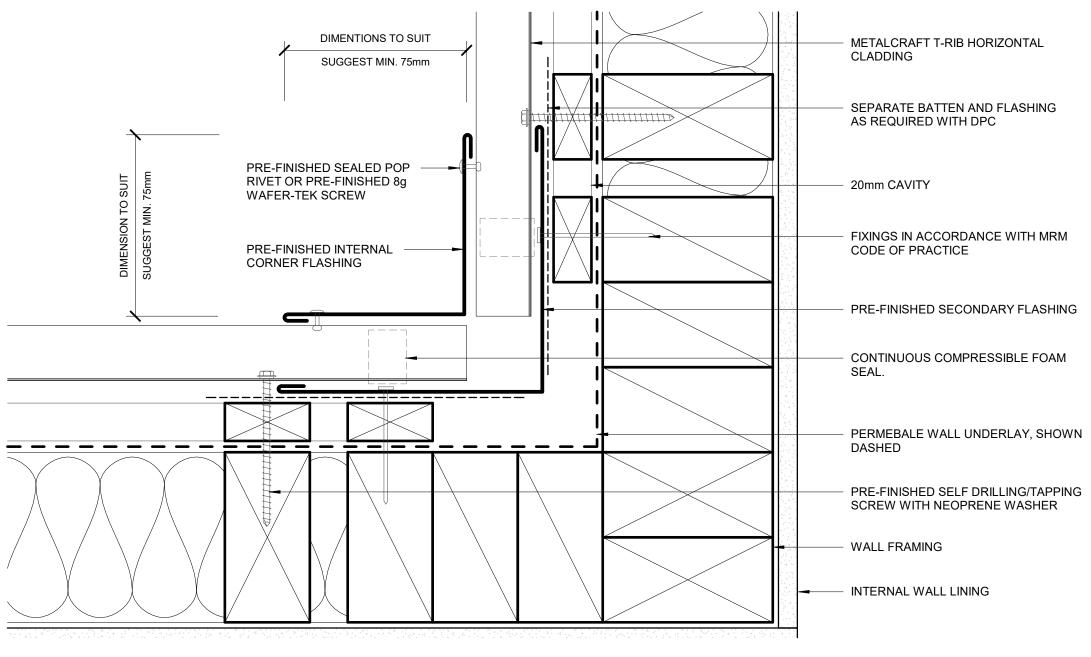
All details are to be used for indicative purposes only and the designer should consult both the MRM code of practice version 3.0 / 2022, E2 and all other relevant building codes

Details of the supporting mechanisms are indicative only. Compliance of the supporting mechanisms is the responsibility of the designer. Construction detail can vary for wall cladding. The underlay is detailed as a single line for simplicity and is indicative only. Building paper type and method of installation should comply with underlay manufacturers recommendations and NZBC regulations.

**METERBOX JAMB** Rev. 1.0 RESIDENTIAL HORIZONTAL CLADDING

Date JAN 2023 Reference RHTRI

Sheet C 09 / 20 Scale 1:2



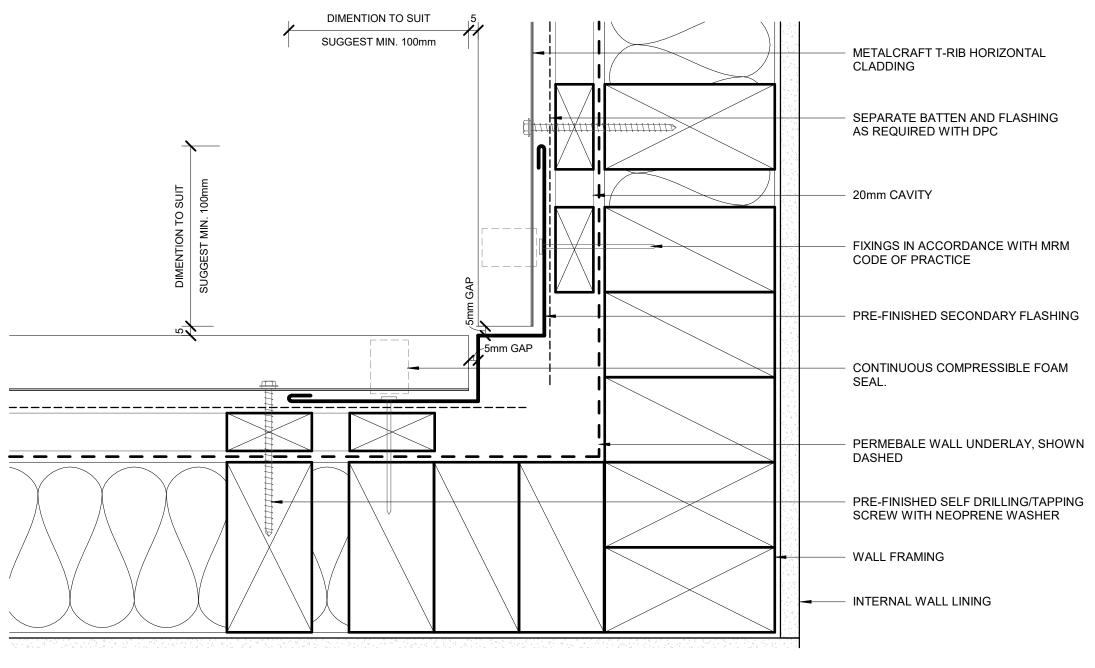
Metalcraft www.metalcraftgroup.co.nz

DISCLAIMER:
All details are to be used for indicative purposes only and the designer should consult both the MRM code of practice version 3.0 / 2022, E2 and all other relevant building codes
Details of the supporting mechanisms are indicative only. Compliance of the supporting mechanisms is the responsibility of the designer. Construction detail can vary for wall cladding. The underlay is detailed as a single line for simplicity and is indicative only. Building paper type and method of installation should comply with underlay manufacturers recommendations and NZBC regulations.

**INTERNAL CORNER 01** 

T - Rib Rev. 1.0 RESIDENTIAL HORIZONTAL CLADDING

Sheet C 10 / 20 Date JAN 2023 Scale 1:2 Reference RHTRI



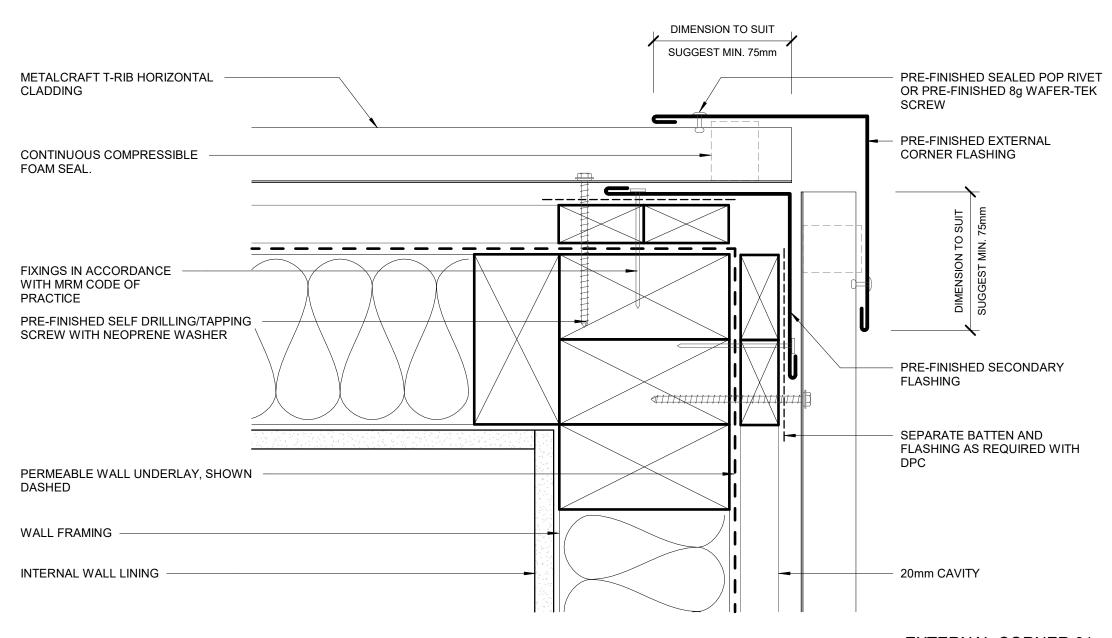


DISCLAIMER:
All details are to be used for indicative purposes only and the designer should consult both the MRM code of practice version 3.0 / 2022, E2 and all other relevant building codes Details of the supporting mechanisms are indicative only. Compliance of the supporting mechanisms is the responsibility of the designer. Construction detail can vary for wall cladding. The underlay is detailed as a single line for simplicity and is indicative only. Building paper type and method of installation should comply with underlay manufacturers recommendations and NZBC regulations.

**INTERNAL CORNER 02** 

T - Rib Rev. 1.0 RESIDENTIAL HORIZONTAL CLADDING

Sheet C 11 / 20 Date JAN 2023 Scale 1:2 Reference RHTRI

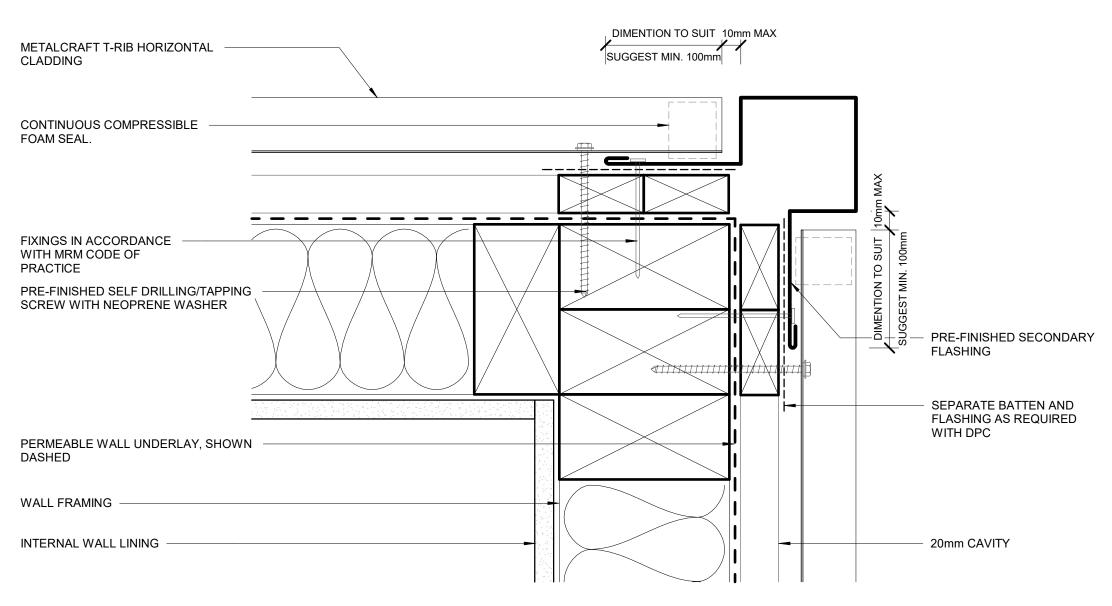




DISCLAIMER:
All details are to be used for indicative purposes only and the designer should consult both the MRM code of practice version 3.0 / 2022, E2 and all other relevant building codes
Details of the supporting mechanisms are indicative only. Compliance of the supporting mechanisms is the responsibility of the designer. Construction detail can vary for wall cladding. The underlay is detailed as a single line for simplicity and is indicative only. Building paper type and method of installation should comply with underlay manufacturers recommendations and NZBC regulations.

**EXTERNAL CORNER 01** Rev. 1.0 RESIDENTIAL HORIZONTAL CLADDING

Sheet C 12 / 20 Date JAN 2023 Scale 1:2 Reference RHTRI



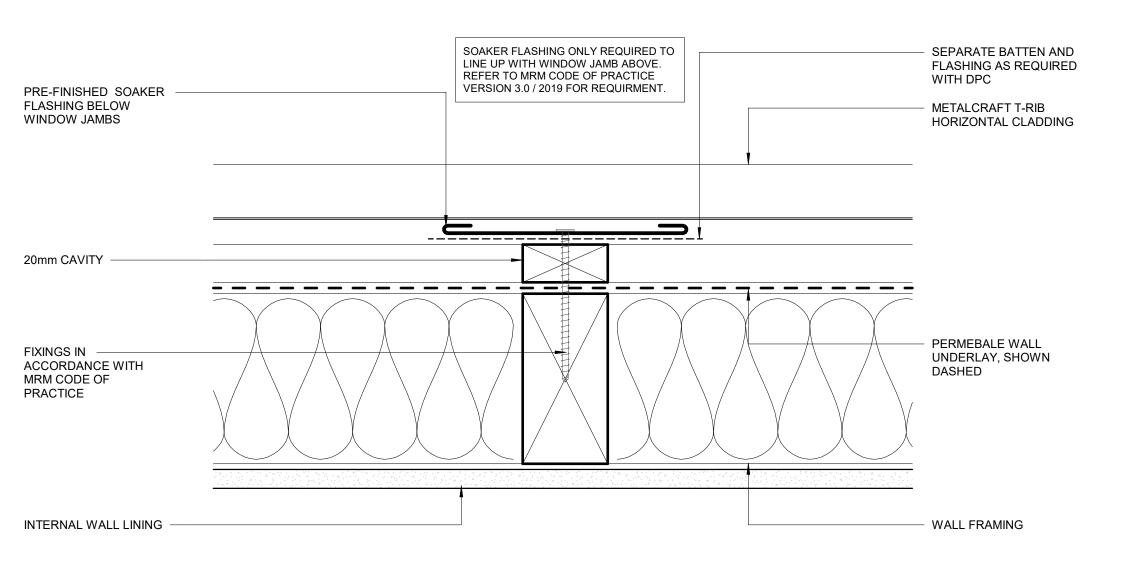
Metalcraft Roofing www.metalcraftgroup.co.nz

DISCLAIMER:
All details are to be used for indicative purposes only and the designer should consult both the MRM code of practice version 3.0 / 2022, E2 and all other relevant building codes
Details of the supporting mechanisms are indicative only. Compliance of the supporting mechanisms is the responsibility of the designer. Construction detail can vary for wall cladding. The underlay is detailed as a single line for simplicity and is indicative only. Building paper type and method of installation should comply with underlay manufacturers recommendations and NZBC regulations.

**EXTERNAL CORNER 02** 

T - Rib Rev. 1.0 RESIDENTIAL HORIZONTAL CLADDING

Sheet C 13 / 20 Date JAN 2023 Scale 1:2 Reference RHTRI



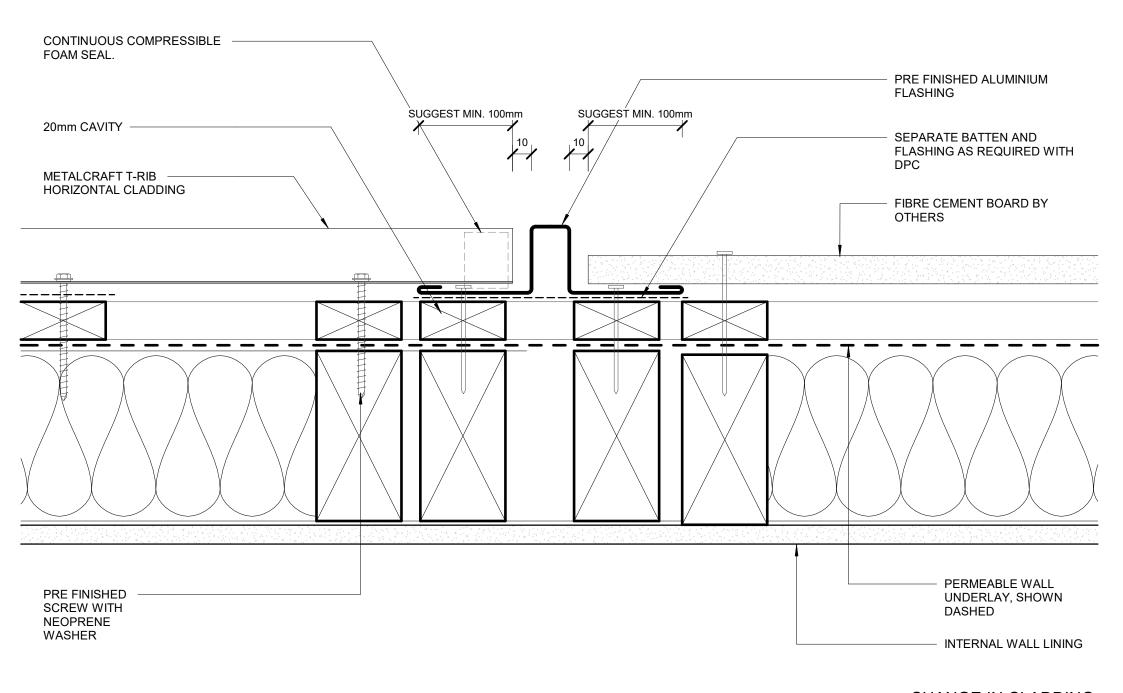


DISCLAIMER:
All details are to be used for indicative purposes only and the designer should consult both the MRM code of practice version 3.0 / 2022, E2 and all other relevant building codes Details of the supporting mechanisms are indicative only. Compliance of the supporting mechanisms is the responsibility of the designer. Construction detail can vary for wall cladding. The underlay is detailed as a single line for simplicity and is indicative only. Building paper type and method of installation should comply with underlay manufacturers recommendations and NZBC regulations.

SOAKER FLASHING

T - Rib Rev. 1.0 RESIDENTIAL HORIZONTAL CLADDING

Sheet C 14 / 20 Date JAN 2023 Scale 1:2 Reference RHTRI





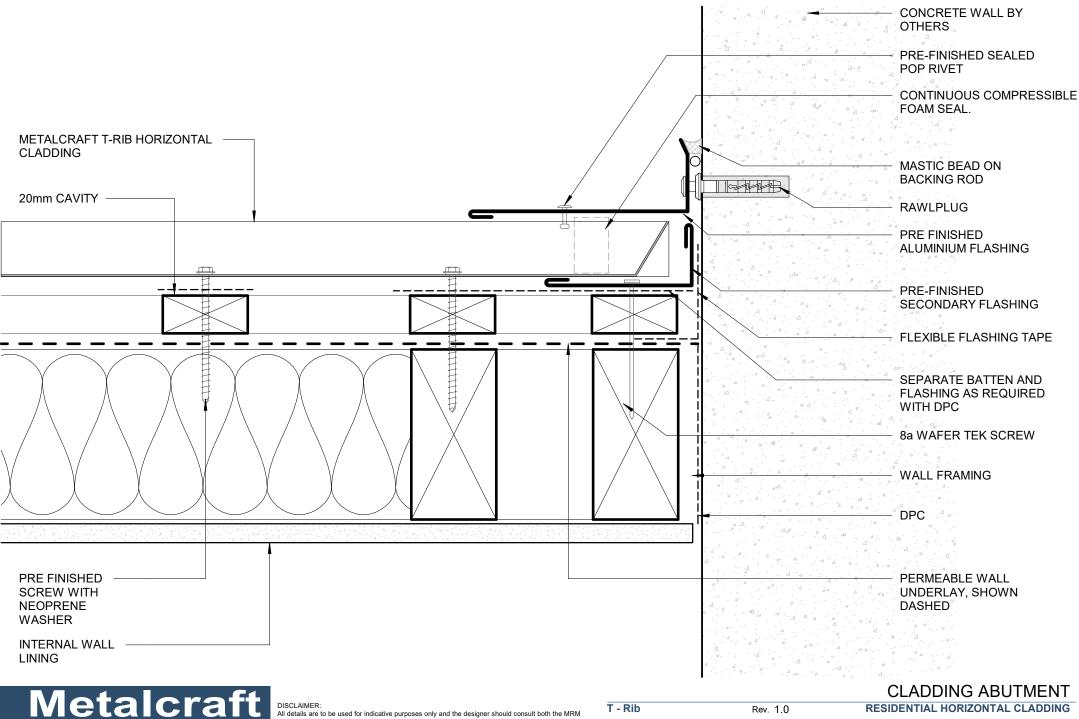
DISCLAIMER:

All details are to be used for indicative purposes only and the designer should consult both the MRM code of practice version 3.0 / 2022, E2 and all other relevant building codes

Details of the supporting mechanisms are indicative only. Compliance of the supporting mechanisms is the responsibility of the designer. Construction detail can vary for wall cladding. The underlay is detailed as a single line for simplicity and is indicative only. Building paper type and method of installation should comply with underlay manufacturers recommendations and NZBC regulations.

CHANGE IN CLADDING T - Rib Rev. 1.0 RESIDENTIAL HORIZONTAL CLADDING

Sheet C 15 / 20 Date JAN 2023 Reference RHTRI Scale 1:2



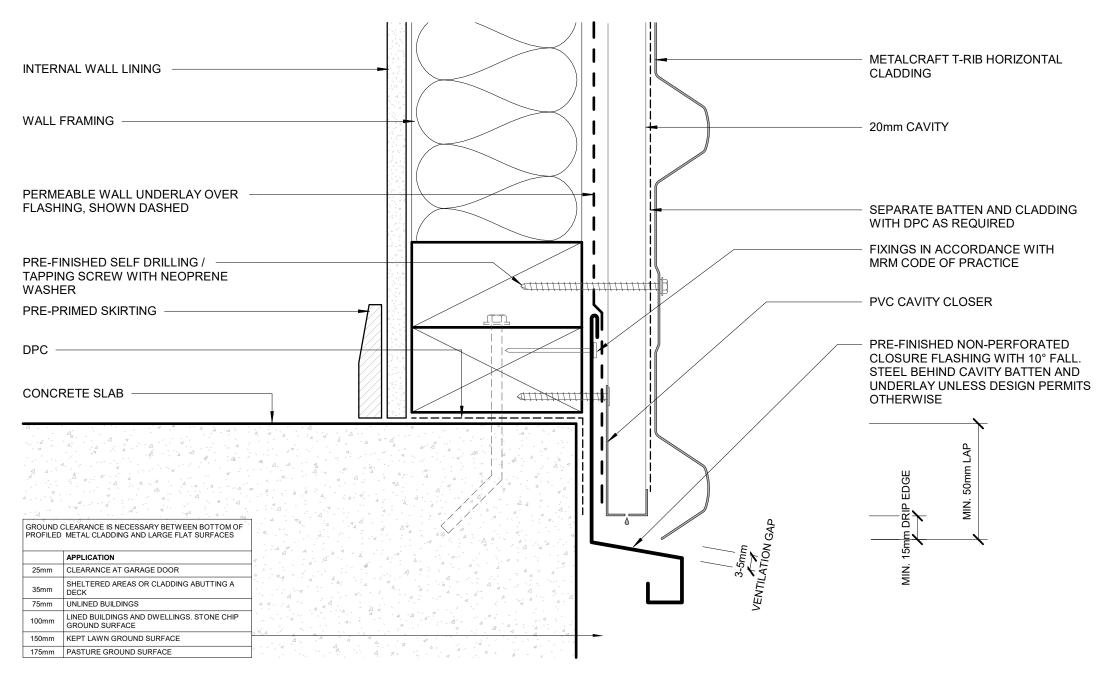
Roofing www.metalcraftgroup.co.nz

DISCLAIMER:
All details are to be used for indicative purposes only and the designer should consult both the MRM code of practice version 3.0 / 2022, E2 and all other relevant building codes
Details of the supporting mechanisms are indicative only. Compliance of the supporting mechanisms is the responsibility of the designer. Construction detail can vary for wall cladding. The underlay is detailed as a single line for simplicity and is indicative only. Building paper type and method of installation should comply with underlay manufacturers recommendations and NZBC regulations.

Date JAN 2023 Reference RHTRI

Sheet C 16 / 20

Scale 1:2



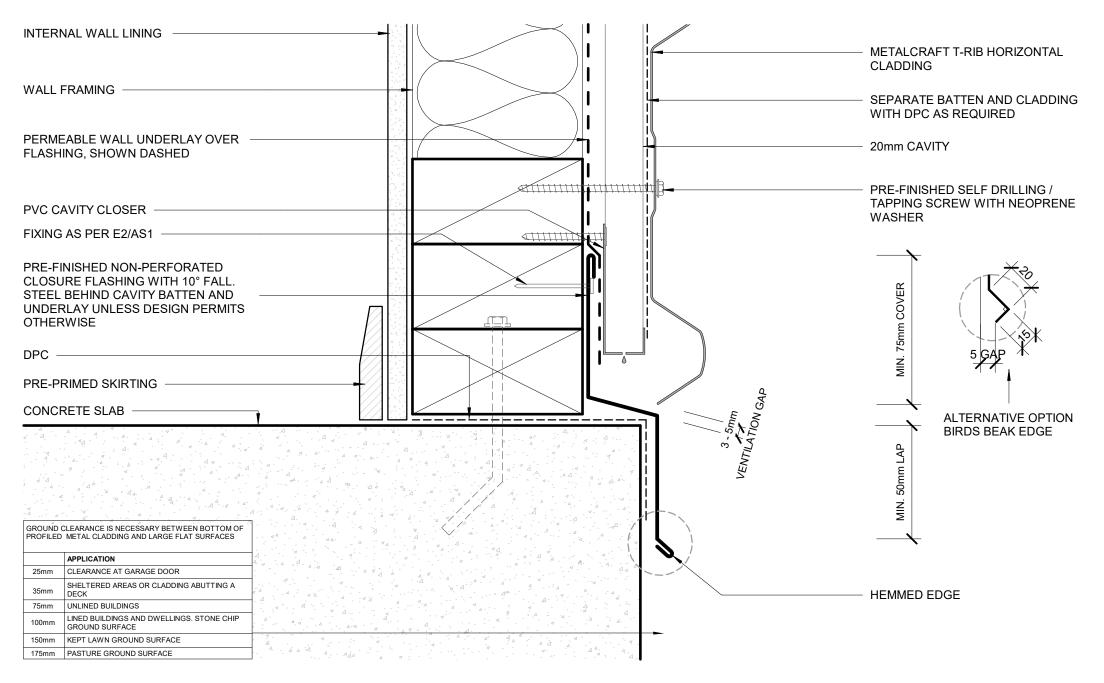


DISCLAIMER:
All details are to be used for indicative purposes only and the designer should consult both the MRM code of practice version 3.0 / 2022, E2 and all other relevant building codes
Details of the supporting mechanisms are indicative only. Compliance of the supporting mechanisms is the responsibility of the designer. Construction detail can vary for wall cladding. The underlay is detailed as a single line for simplicity and is indicative only. Building paper type and method of installation should comply with underlay manufacturers recommendations and NZBC regulations.

**BOTTOM OF CLADDING (FLUSH)** 

RESIDENTIAL HORIZONTAL CLADDING T - Rib Rev. 1.0

Sheet C 17 / 20 Date JAN 2023 Scale 1:2 Reference RHTRI



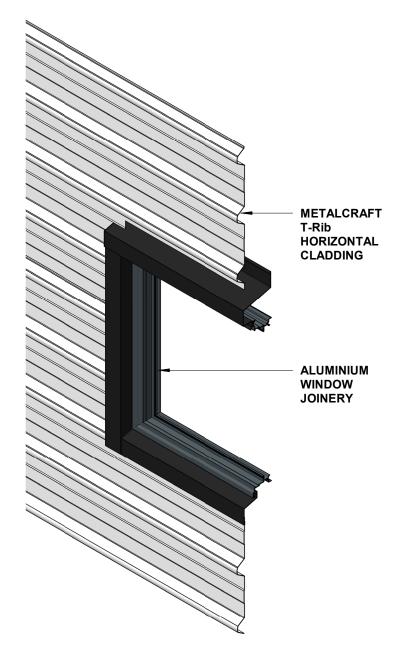
## Metalcraft www.metalcraftgroup.co.nz

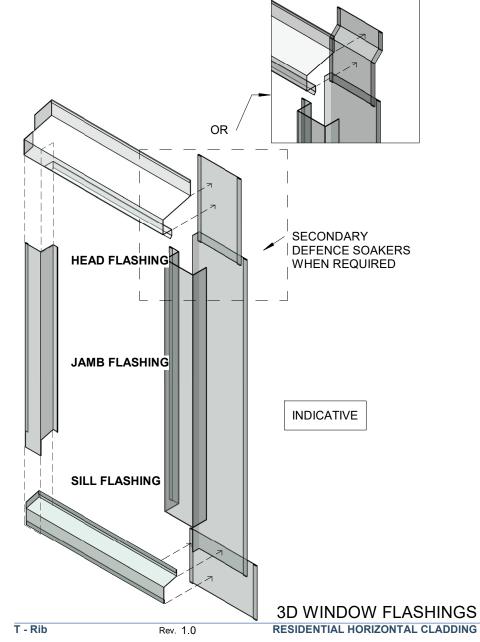
DISCLAIMER:
All details are to be used for indicative purposes only and the designer should consult both the MRM code of practice version 3.0 / 2022, E2 and all other relevant building codes Details of the supporting mechanisms are indicative only. Compliance of the supporting mechanisms is the responsibility of the designer. Construction detail can vary for wall cladding. The underlay is detailed as a single line for simplicity and is indicative only. Building paper type and method of installation should comply with underlay manufacturers recommendations and NZBC regulations.

#### BOTTOM OF CLADDING (RECESSED)

RESIDENTIAL HORIZONTAL CLADDING T - Rib Rev. 1.0

Sheet C 18 / 20 Date JAN 2023 Scale 1:2 Reference RHTRI





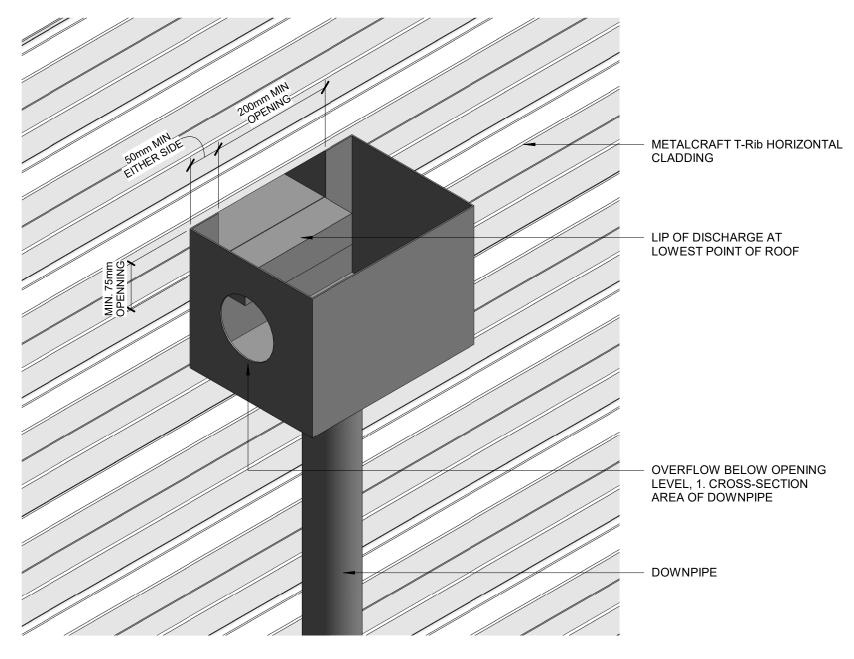


DISCLAIMER:
All details are to be used for indicative purposes only and the designer should consult both the MRM code of practice version 3.0 / 2022, E2 and all other relevant building codes
Details of the supporting mechanisms are indicative only. Compliance of the supporting mechanisms is the responsibility of the designer. Construction detail can vary for wall cladding. The underlay is detailed as a single line for simplicity and is indicative only. Building paper type and method of installation should comply with underlay manufacturers recommendations and NZBC regulations.

Date JAN 2023 Reference RHTRI

Sheet C 19 / 20

Scale





DISCLAIMER:
All details are to be used for indicative purposes only and the designer should consult both the MRM code of practice version 3.0 / 2022, E2 and all other relevant building codes
Details of the supporting mechanisms are indicative only. Compliance of the supporting mechanisms is the responsibility of the designer. Construction detail can vary for wall cladding. The underlay is detailed as a single line for simplicity and is indicative only. Building paper type and method of installation should comply with underlay manufacturers recommendations and NZBC regulations.

3D RAINWATER HEAD

T - Rib Rev. 1.0 RESIDENTIAL HORIZONTAL CLADDING

Sheet C 20 / 20 Date JAN 2023 Reference RHTRI Scale