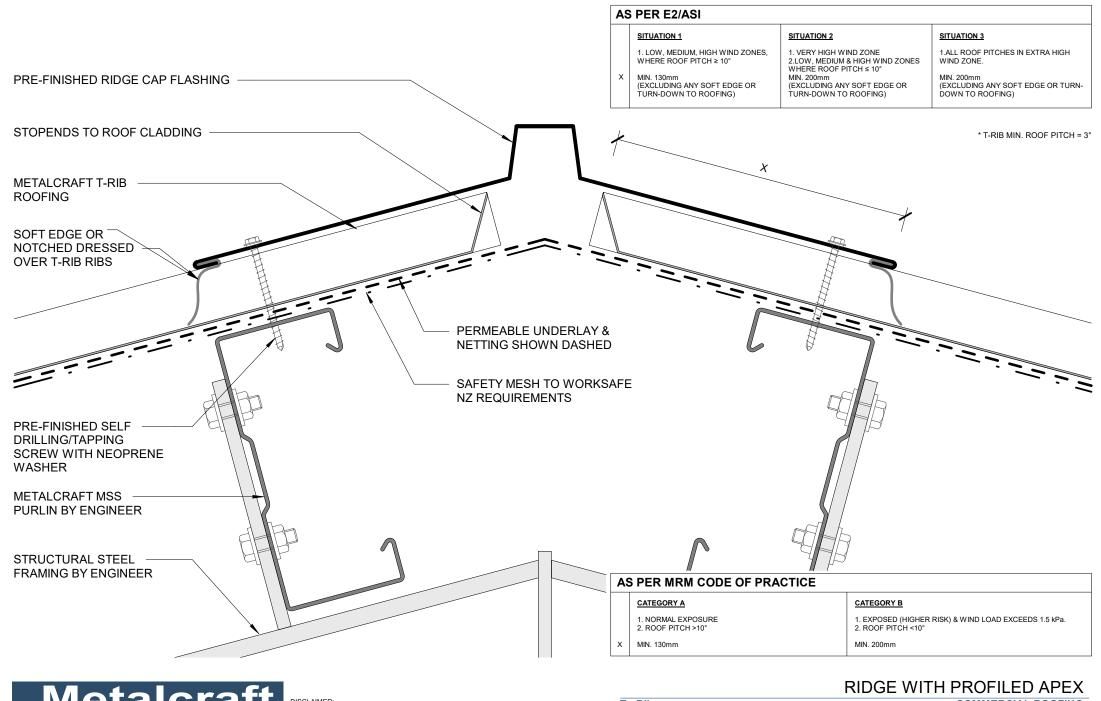
T - Rib

COMMERCIAL ROOFING

DETAIL LIST		Revision	<u>Date</u>
D 00 / 17	COVER SHEET		
D 01 / 17	RIDGE WITH PROFILED APEX	1.0	JAN 2023
D 02 / 17	RIDGE WITH NON PROFILED APEX	1.0	JAN 2023
D 03 / 17	SAWTOOTH RIDGE	1.0	JAN 2023
D 04 / 17	INTERNAL GUTTER	1.0	JAN 2023
D 05 / 17	FLUSH EAVE WITH PAN FIXED GUTTER	1.0	JAN 2023
D 06 / 17	FLUSH EAVE WITH EXTERNAL GUTTER BRACKET	1.0	JAN 2023
D 07 / 17	BARGE WITH PROFILED CLADDING	1.0	JAN 2023
D 08 / 17	BARGE OVERHANG	1.0	JAN 2023
D 09 / 17	PARAPET WITH TRANSVERSE APRON	1.0	JAN 2023
D 10 / 17	TRANSVERSE APRON	1.0	JAN 2023
D 11 / 17	PARALLEL APRON	1.0	JAN 2023
D 12 / 17	PARALLEL HIDDEN GUTTER	1.0	JAN 2023
D 13 / 17	PARALLEL HIDDEN GUTTER (2 PART FLASHING)	1.0	JAN 2023
D 14 / 17	ROOF STEP	1.0	JAN 2023
D 15 / 17	TRANSLUCENT SHEETS - LONG SECTION	1.0	JAN 2023
D 16 / 17	TRANSLUCENT SHEETS - CROSS	1.0	JAN 2023
D 17 / 17	3D TRANSLUCENT SHEETS	1.0	JAN 2023





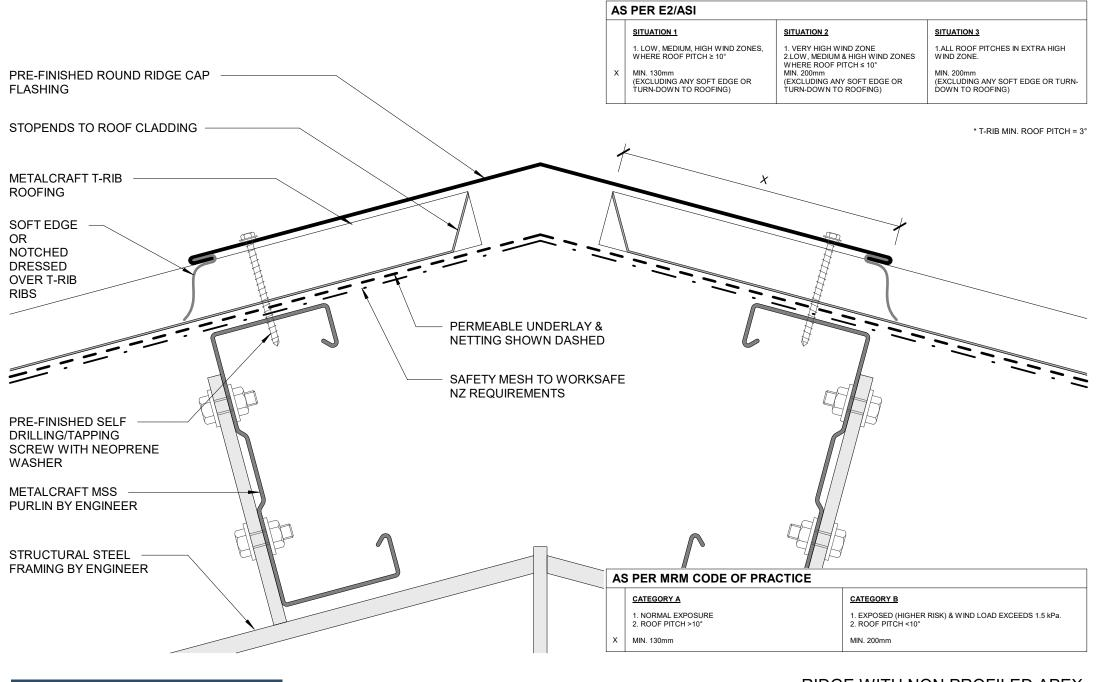


DISCLAIMER:
All details are to be used for indicative purposes only and the designer should consult both the MRM code of practice version 3.0 / 2022, E2 and all other relevant building codes
Details of the supporting mechanisms is indicative only. Compliance of the supporting mechanisms is

the responsibility of the designer. Construction detail can vary for wall cladding. The underlay is detailed as a single line for simplicity and is indicative only. Building paper type and method of installation should comply with underlay manufacturers recommendations and NZBC regulations.

T - Rib Rev. 1.0 **COMMERCIAL ROOFING**

Sheet **D** 01 / 17 Date JAN 2023 Scale 1:2 Reference CRTRI



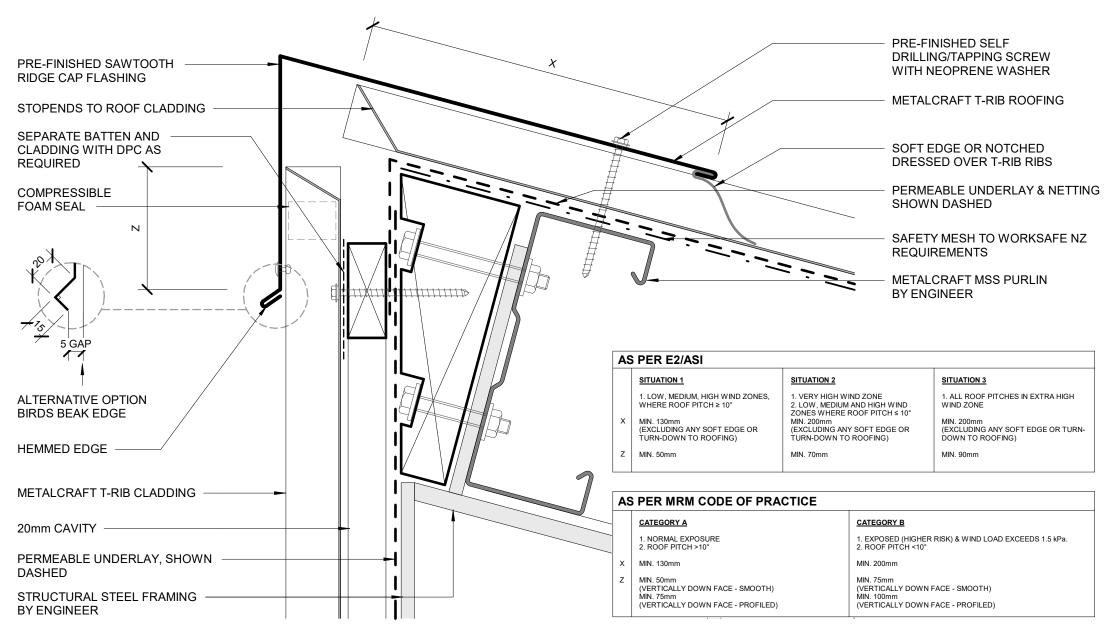
DISCLAIMER:
All details are to be used for indicative purposes only and the designer should consult both the MRM code of practice version 3.0 / 2022, E2 and all other relevant building codes

Details of the supporting mechanisms are indicative only. Compliance of the supporting mechanisms is the responsibility of the designer. Construction detail can vary for wall cladding. The underlay is detailed as a single line for simplicity and is indicative only. Building paper type and method of installation should comply with underlay manufacturers recommendations and NZBC regulations.

RIDGE WITH NON PROFILED APEX

T - Rib **COMMERCIAL ROOFING** Rev. 1.0

Sheet **D** 02 / 17 Date JAN 2023 Scale 1:2 Reference CRTRI



DISCLAIMER:
All details are to be used for indicative purposes only and the designer should consult both the MRM code of practice version 3.0 / 2022, E2 and all other relevant building codes
Details of the supporting mechanisms is indicative only. Compliance of the supporting mechanisms is

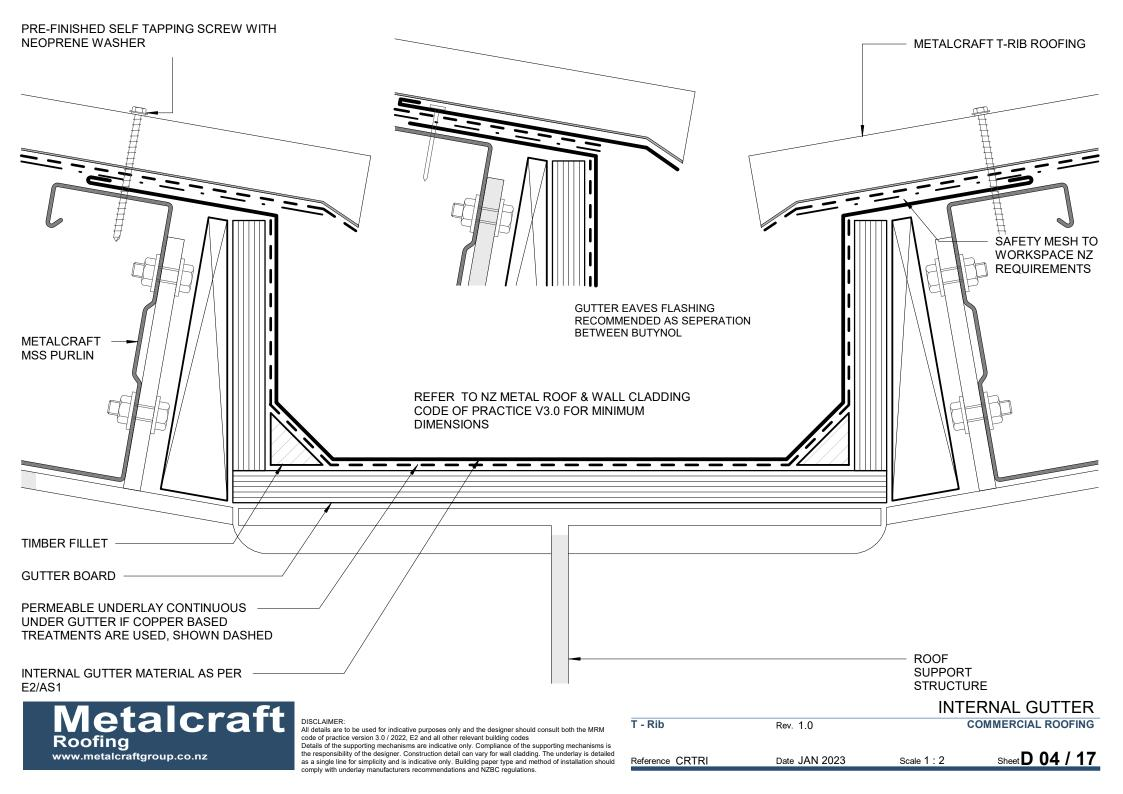
the responsibility of the designer. Construction detail can vary for wall cladding. The underlay is detailed as a single line for simplicity and is indicative only. Building paper type and method of installation should comply with underlay manufacturers recommendations and NZBC regulations.

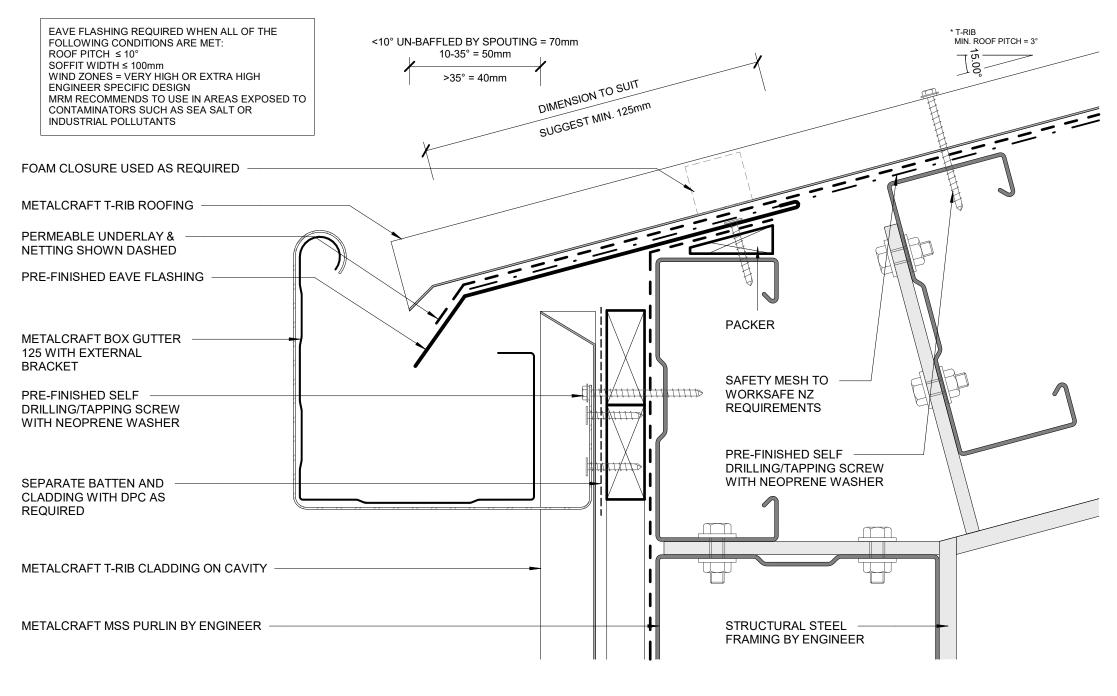
SAWTOOTH RIDGE

T - Rib Rev. 1.0 **COMMERCIAL ROOFING**

Date JAN 2023 Reference CRTRI

Sheet **D** 03 / 17 Scale 1:2





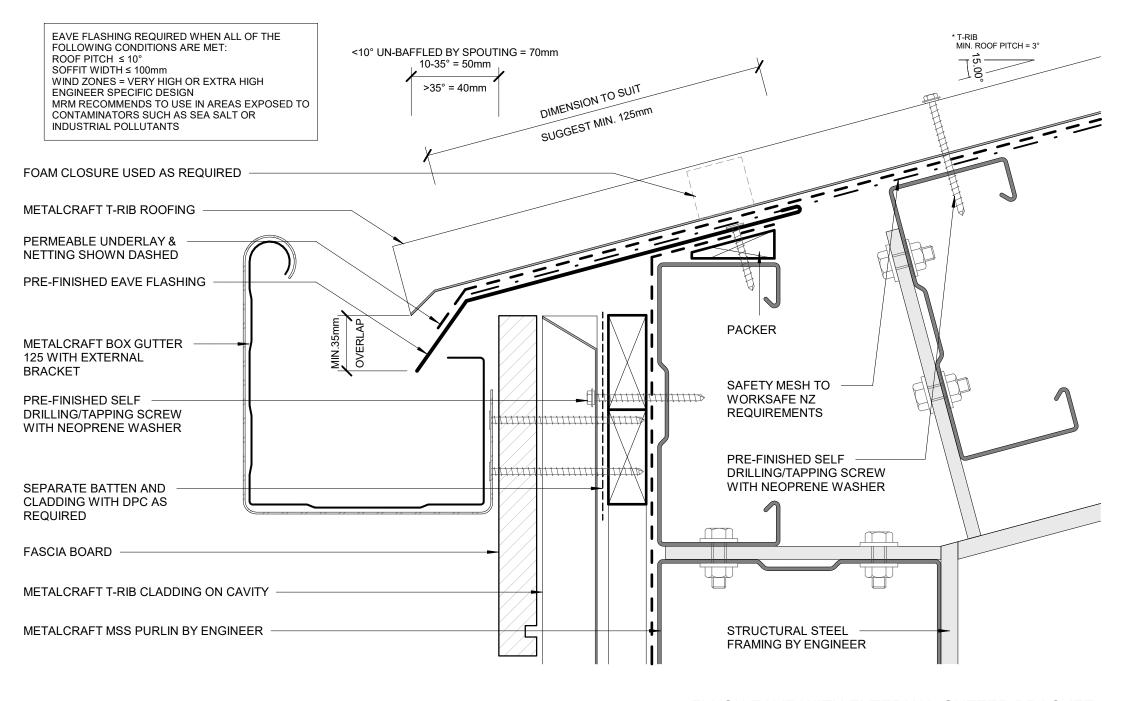


DISCLAIMER:
All details are to be used for indicative purposes only and the designer should consult both the MRM code of practice version 3.0 / 2022, E2 and all other relevant building codes
Details of the supporting mechanisms are indicative only. Compliance of the supporting mechanisms is the responsibility of the designer. Construction detail can vary for wall cladding. The underlay is detailed as a single line for simplicity and is indicative only. Building paper type and method of installation should comply with underlay manufacturers recommendations and NZBC regulations.

FLUSH EAVE WITH PAN FIXED GUTTER

T - Rib Rev. 1.0 **COMMERCIAL ROOFING**

Sheet **D** 05 / 17 Date JAN 2023 Scale 1:2 Reference CRTRI



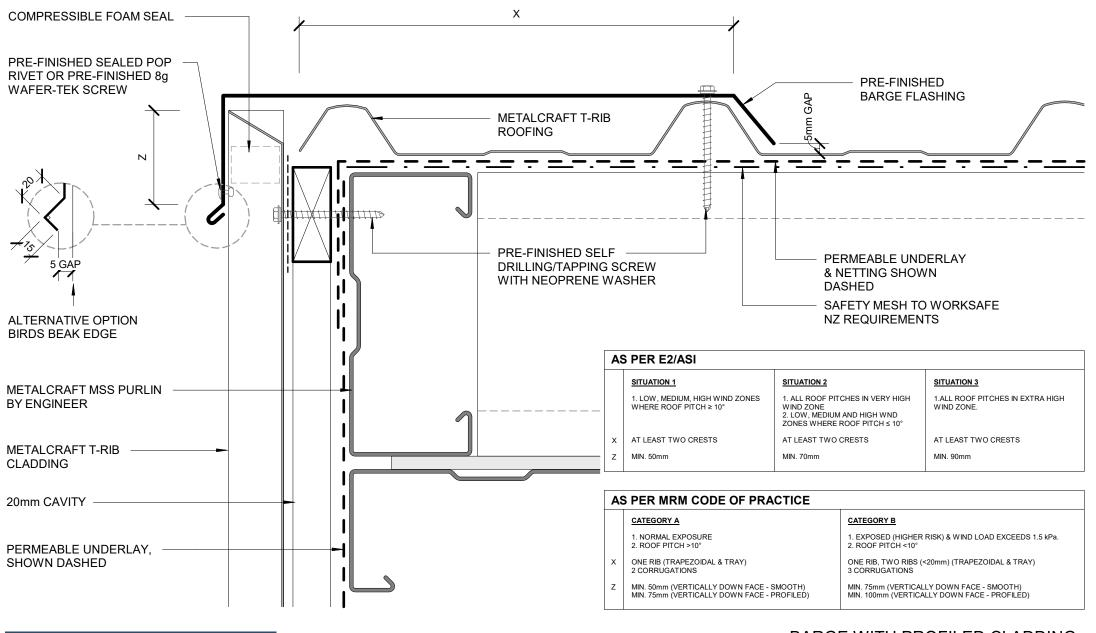


DISCLAIMER:
All details are to be used for indicative purposes only and the designer should consult both the MRM code of practice version 3.0 / 2022, E2 and all other relevant building codes
Details of the supporting mechanisms are indicative only. Compliance of the supporting mechanisms is the responsibility of the designer. Construction detail can vary for wall cladding. The underlay is detailed as a single line for simplicity and is indicative only. Building paper type and method of installation should comply with underlay manufacturers recommendations and NZBC regulations.

FLUSH EAVE WITH EXTERNAL GUTTER BRACKET

T - Rib **COMMERCIAL ROOFING** Rev. 1.0

Sheet **D** 06 / 17 Date JAN 2023 Scale 1:2 Reference CRTRI



DISCLAIMER:
All details are to be used for indicative purposes only and the designer should consult both the MRM code of practice version 3.0 / 2022, E2 and all other relevant building codes

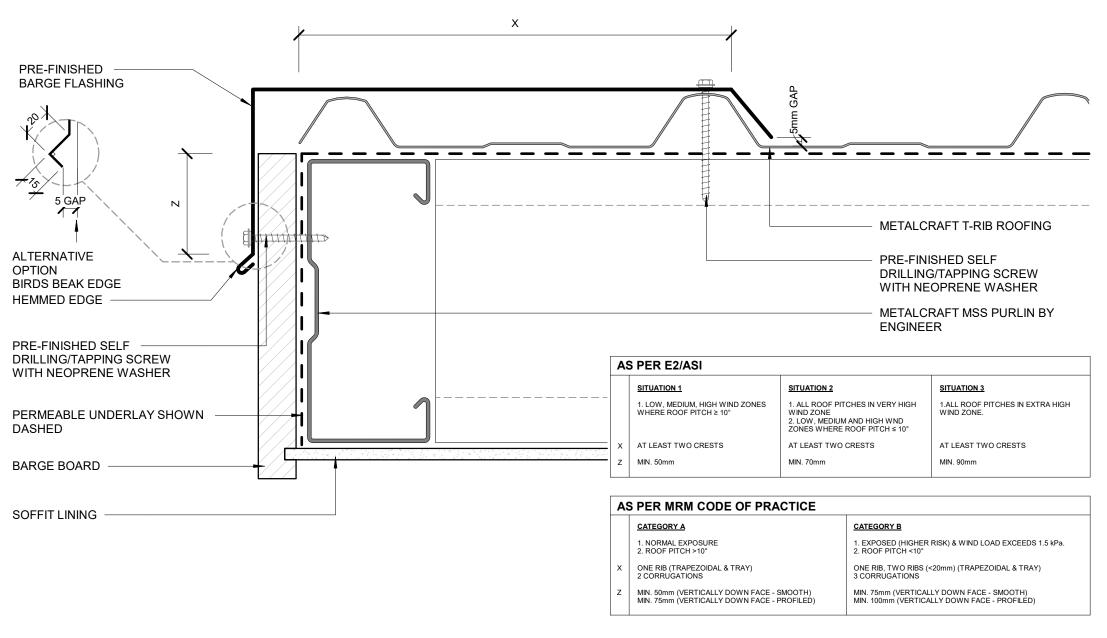
Details of the supporting mechanisms are indicative only. Compliance of the supporting mechanisms is

the responsibility of the designer. Construction detail can vary for wall cladding. The underlay is detailed as a single line for simplicity and is indicative only. Building paper type and method of installation should comply with underlay manufacturers recommendations and NZBC regulations.

BARGE WITH PROFILED CLADDING

T - Rib **COMMERCIAL ROOFING** Rev. 1.0

Sheet **D** 07 / 17 Date JAN 2023 Scale 1:2 Reference CRTRI



DISCLAIMER:
All details are to be used for indicative purposes only and the designer should consult both the MRM code of practice version 3.0 / 2022, E2 and all other relevant building codes
Details of the supporting mechanisms is indicative only. Compliance of the supporting mechanisms is

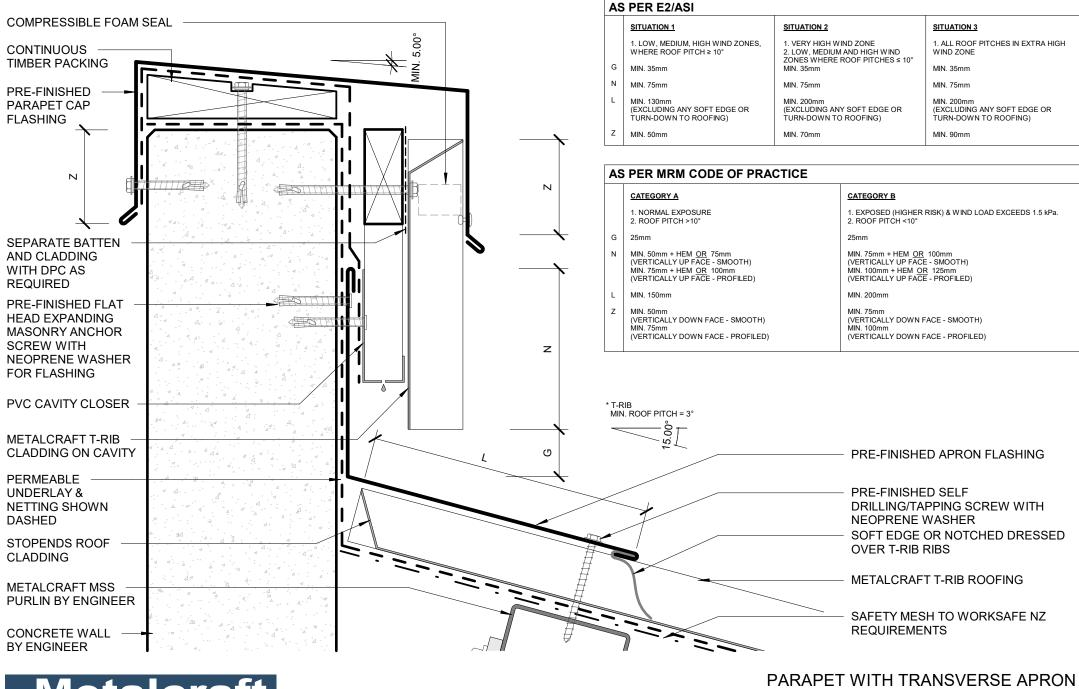
the responsibility of the designer. Construction detail can vary for wall cladding. The underlay is detailed as a single line for simplicity and is indicative only. Building paper type and method of installation should comply with underlay manufacturers recommendations and NZBC regulations.

BARGE OVERHANG

T - Rib Rev. 1.0 **COMMERCIAL ROOFING**

Date JAN 2023 Reference CRTRI

Sheet **D** 08 / 17 Scale 1:2



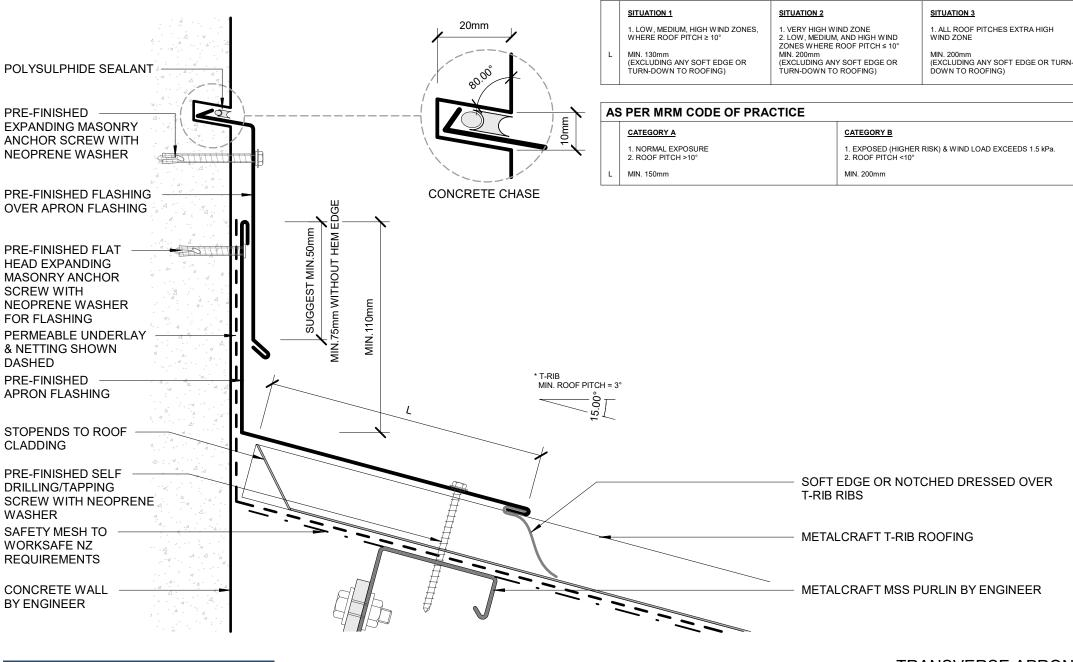
DISCLAIMER:
All details are to be used for indicative purposes only and the designer should consult both the MRM code of practice version 3.0 / 2022, E2 and all other relevant building code to the purpose of the purp

Details of the supporting mechanisms are indicative only. Compliance of the supporting mechanisms is the responsibility of the designer. Construction detail can vary for wall cladding. The underlay is detailed as a single line for simplicity and is indicative only. Building paper type and method of installation should comply with underlay manufacturers recommendations and NZBC regulations.

T - Rib **COMMERCIAL ROOFING** Rev. 1.0

Date JAN 2023 Reference CRTRI

Sheet **D** 09 / 17 Scale 1:2



AS PER E2/ASI

T - Rib

Metalcraft Roofing www.metalcraftgroup.co.nz

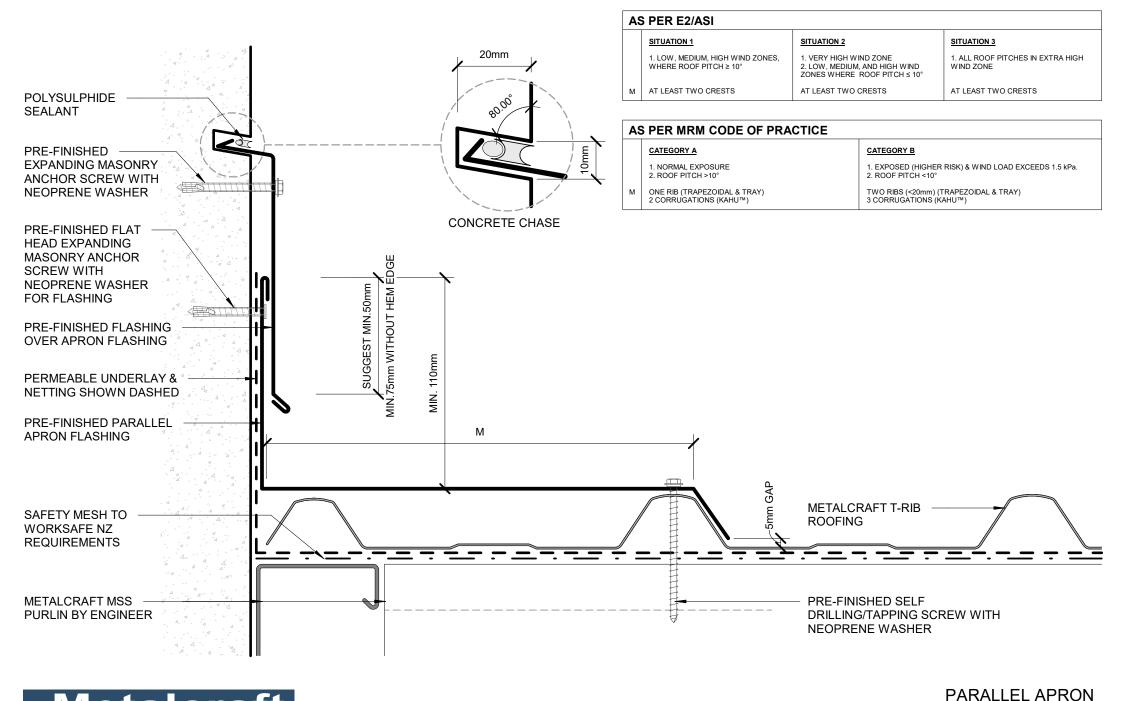
DISCLAIMER:
All details are to be used for indicative purposes only and the designer should consult both the MRM code of practice version 3.0 / 2022, E2 and all other relevant building codes

Details of the supporting mechanisms are indicative only. Compliance of the supporting mechanisms is the responsibility of the designer. Construction detail can vary for wall cladding. The underlay is detailed as a single line for simplicity and is indicative only. Building paper type and method of installation should comply with underlay manufacturers recommendations and NZBC regulations.

TRANSVERSE APRON

COMMERCIAL ROOFING Rev. 1.0

Date JAN 2023 Reference CRTRI Scale 1:2 Sheet **D** 10 / 17





DISCLAIMER:
All details are to be used for indicative purposes only and the designer should consult both the MRM code of practice version 3.0 / 2022, E2 and all other relevant building codes

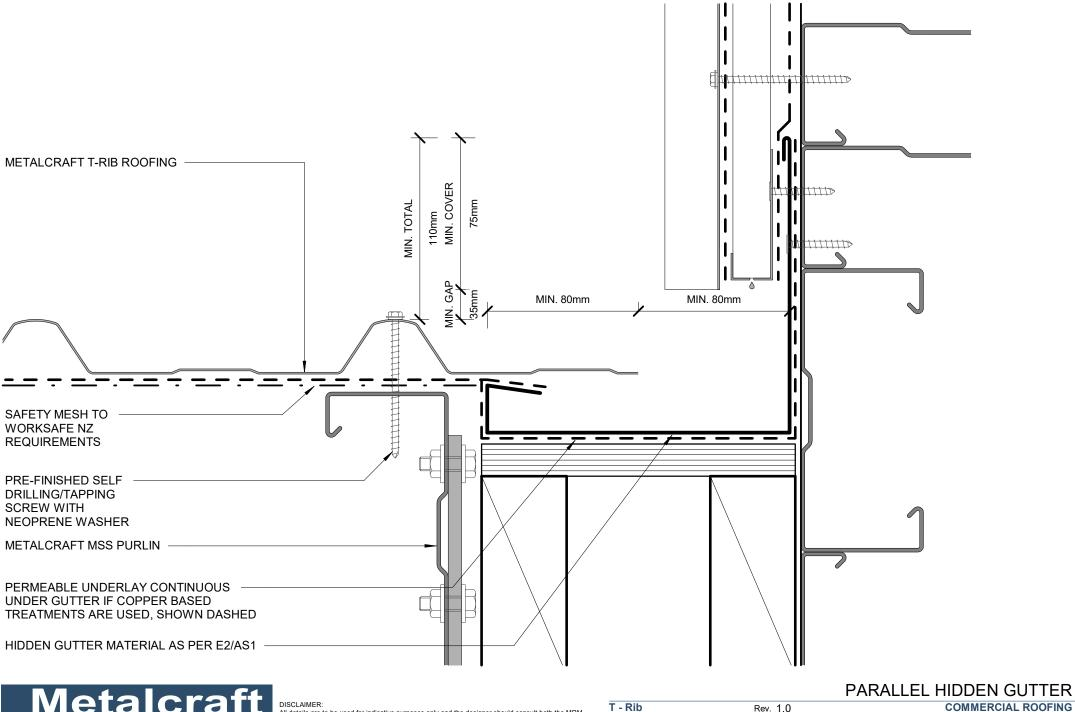
Details of the supporting mechanisms are indicative only. Compliance of the supporting mechanisms is

the responsibility of the designer. Construction detail can vary for wall cladding. The underlay is detailed as a single line for simplicity and is indicative only. Building paper type and method of installation should comply with underlay manufacturers recommendations and NZBC regulations.

T - Rib Rev. 1.0 **COMMERCIAL ROOFING**

Date JAN 2023 Reference CRTRI

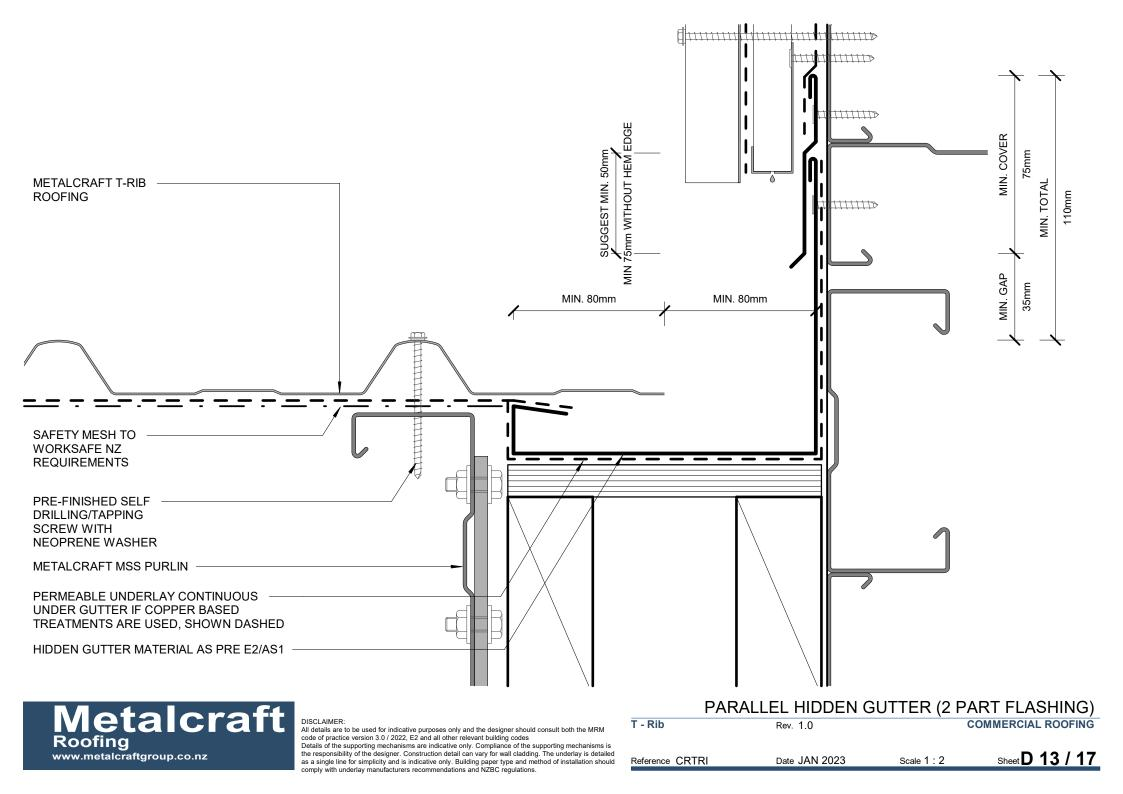
Sheet **D** 11 / 17 Scale 1:2

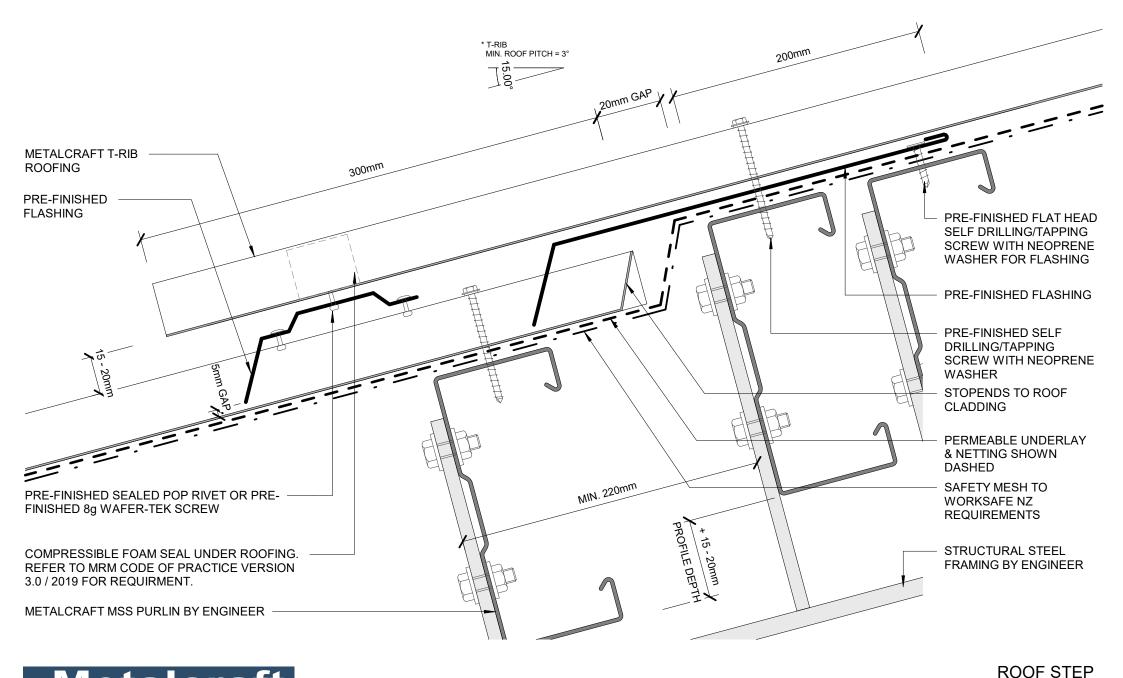


DISCLAIMER:
All details are to be used for indicative purposes only and the designer should consult both the MRM code of practice version 3.0 / 2022, E2 and all other relevant building codes
Details of the supporting mechanisms are indicative only. Compliance of the supporting mechanisms is the responsibility of the designer. Construction detail can vary for wall cladding. The underlay is detailed as a single line for simplicity and is indicative only. Building paper type and method of installation should comply with underlay manufacturers recommendations and NZBC regulations.

Date JAN 2023 Reference CRTRI

Sheet **D** 12 / 17 Scale 1:2





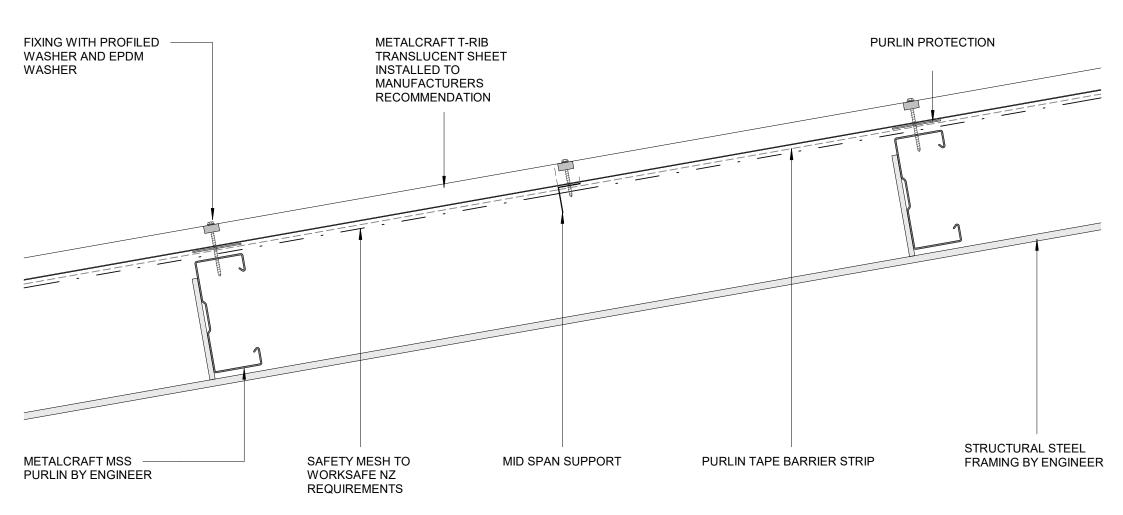


DISCLAIMER:
All details are to be used for indicative purposes only and the designer should consult both the MRM code of practice version 3.0 / 2022, E2 and all other relevant building codes
Details of the supporting mechanisms are indicative only. Compliance of the supporting mechanisms is

the responsibility of the designer. Construction detail can vary for wall cladding. The underlay is detailed as a single line for simplicity and is indicative only. Building paper type and method of installation should comply with underlay manufacturers recommendations and NZBC regulations.

T - Rib Rev. 1.0 **COMMERCIAL ROOFING**

Sheet **D 14 / 17** Date JAN 2023 Scale 1:2 Reference CRTRI



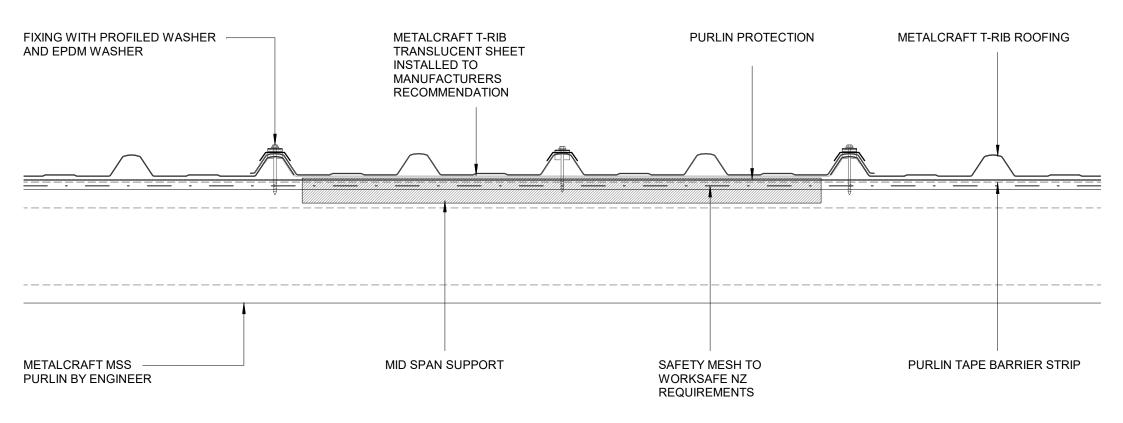


DISCLAIMER:
All details are to be used for indicative purposes only and the designer should consult both the MRM code of practice version 3.0 / 2022, E2 and all other relevant building codes
Details of the supporting mechanisms are indicative only. Compliance of the supporting mechanisms is the responsibility of the designer. Construction detail can vary for wall cladding. The underlay is detailed as a single line for simplicity and is indicative only. Building paper type and method of installation should comply with underlay manufacturers recommendations and NZBC regulations.

TRANSLUCENT SHEETS - LONG SECTION

T - Rib Rev. 1.0 **COMMERCIAL ROOFING**

Sheet **D** 15 / 17 Date JAN 2023 Reference CRTRI Scale 1:5





DISCLAIMER:

All details are to be used for indicative purposes only and the designer should consult both the MRM code of practice version 3.0 / 2022, E2 and all other relevant building codes

Details of the supporting mechanisms are indicative only. Compliance of the supporting mechanisms is the responsibility of the designer. Construction detail can vary for wall cladding. The underlay is detailed as a single line for simplicity and is indicative only. Building paper type and method of installation should comply with underlay manufacturers recommendations and NZBC regulations.

TRANSLUCENT SHEETS - CROSS

T - Rib Rev. 1.0 **COMMERCIAL ROOFING**

Date JAN 2023 Reference CRTRI

Sheet **D** 16 / 17 Scale 1:5

