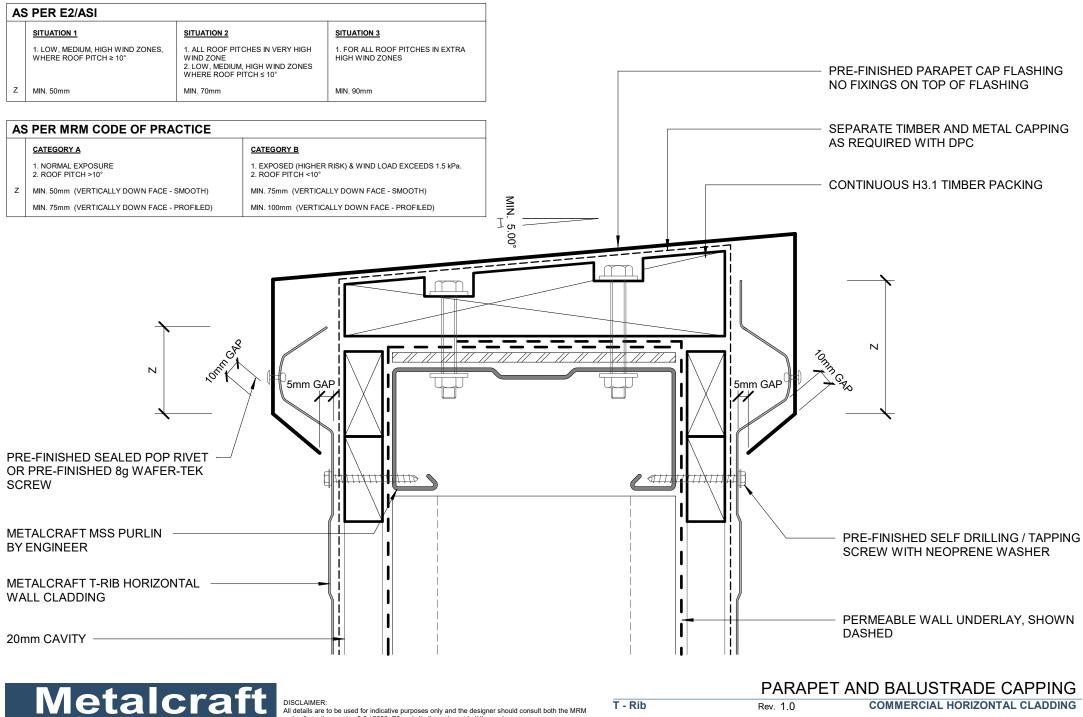
T - Rib

COMMERCIAL HORIZONTAL CLADDING

<u>DETAIL LIST</u>		<u>Revision</u>	Date
G 00 / 20	COVER SHEET		
G 01 / 20	PARAPET AND BALUSTRADE CAPPING	1.0	JAN 2023
G 02 / 20	SCUPPER W/ RAINWATER HEAD	1.0	JAN 2023
G 03 / 20	SOFFIT	1.0	JAN 2023
G 04 / 20	WINDOW HEAD	1.0	JAN 2023
G 05 / 20	WINDOW SILL	1.0	JAN 2023
G 06 / 20	WINDOW JAMB	1.0	JAN 2023
G 07 / 20	METERBOX HEAD	1.0	JAN 2023
G 08 / 20	METERBOX SILL	1.0	JAN 2023
G 09 / 20	METERBOX JAMB	1.0	JAN 2023
G 10 / 20	INTERNAL CORNER 01	1.0	JAN 2023
G 11 / 20	INTERNAL CORNER 02	1.0	JAN 2023
G 12 / 20	EXTERNAL CORNER 01	1.0	JAN 2023
G 13 / 20	EXTERNAL CORNER 02	1.0	JAN 2023
G 14 / 20	SOAKER FLASHING	1.0	JAN 2023
G 15 / 20	CHANGE IN CLADDING	1.0	JAN 2023
G 16 / 20	CLADDING ABUTMENT	1.0	JAN 2023
G 17 / 20	BOTTOM OF CLADDING (FLUSH)	1.0	JAN 2023
G 18 / 20	BOTTOM OF CLADDING (RECESSED)	1.0	JAN 2023
G 19 / 20	3D WINDOW FLASHINGS	1.0	JAN 2023
G 20 / 20	3D RAINWATER HEAD	1.0	JAN 2023



CHTRI



T - Rib

Reference

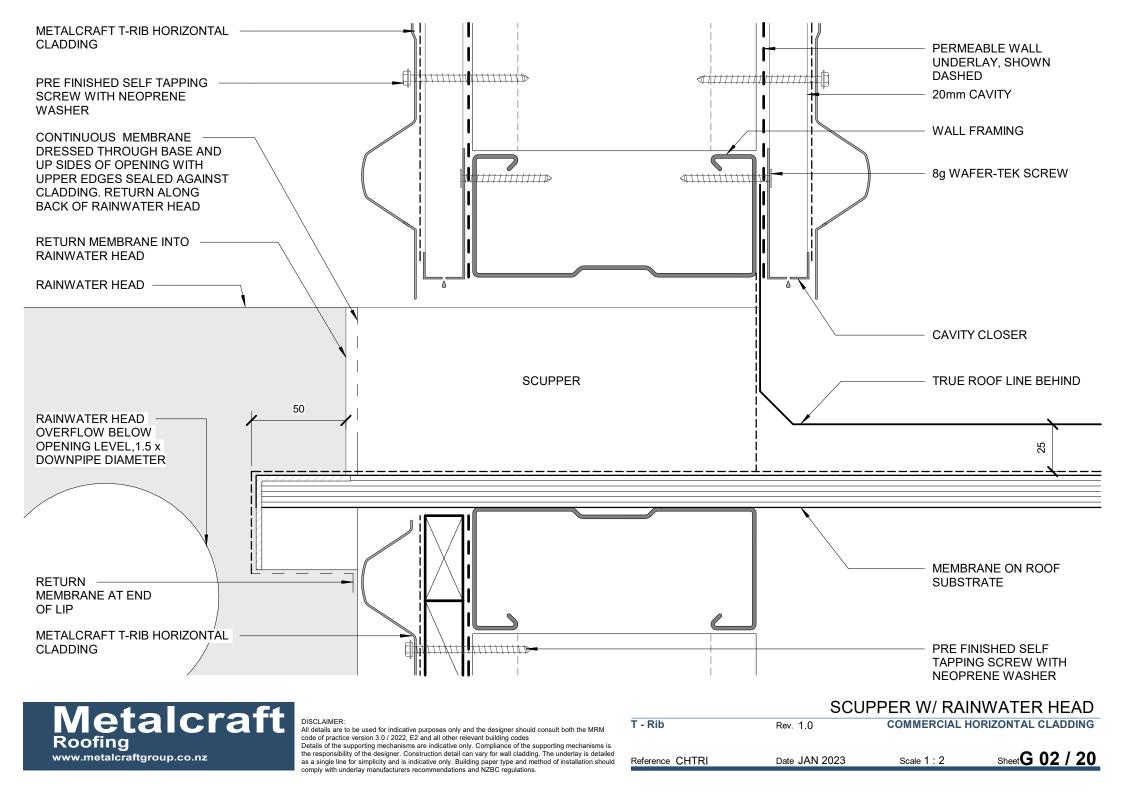
DISCLAIMER: All details are to be used for indicative purposes only and the designer should consult both the MRM code of practice version 3.0 / 2022, E2 and all other relevant building codes Details of the supporting mechanisms are indicative only. Compliance of the supporting mechanisms is the responsibility of the designer. Construction detail can vary for wall cladding. The underlay is detailed as a single line for simplicity and is indicative only. Building paper type and method of installation should comply with underlay manufacturers recommendations and NZBC regulations.

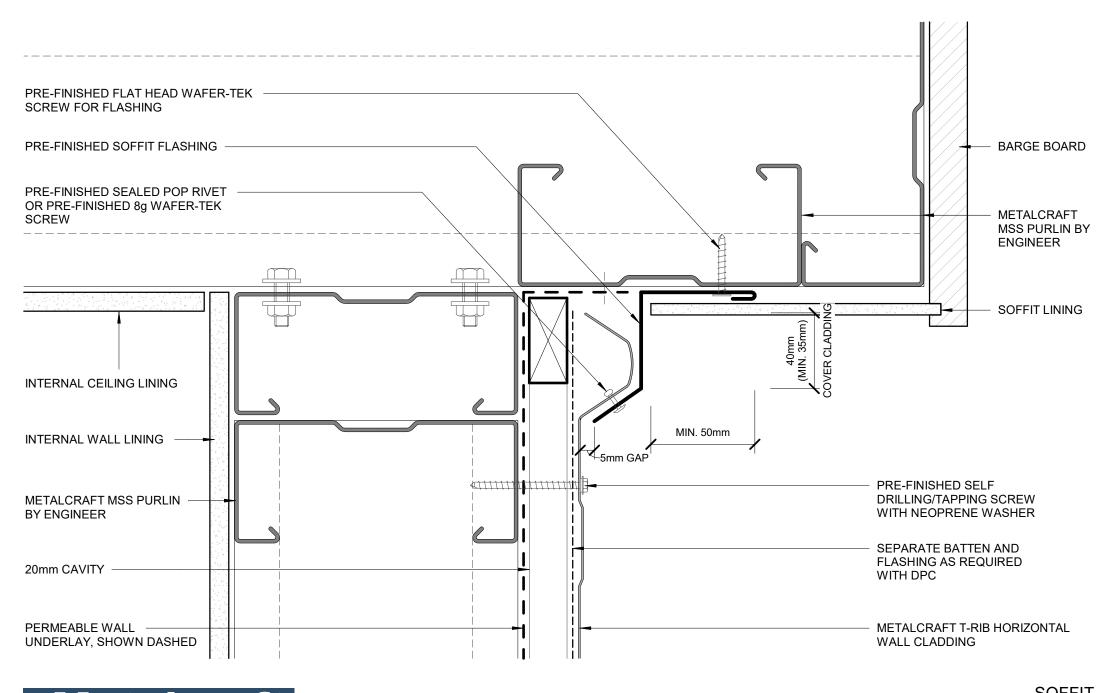
Roofing

www.metalcraftgroup.co.nz

PARAPET AND BALUSTRADE CAPPING COMMERCIAL HORIZONTAL CLADDING

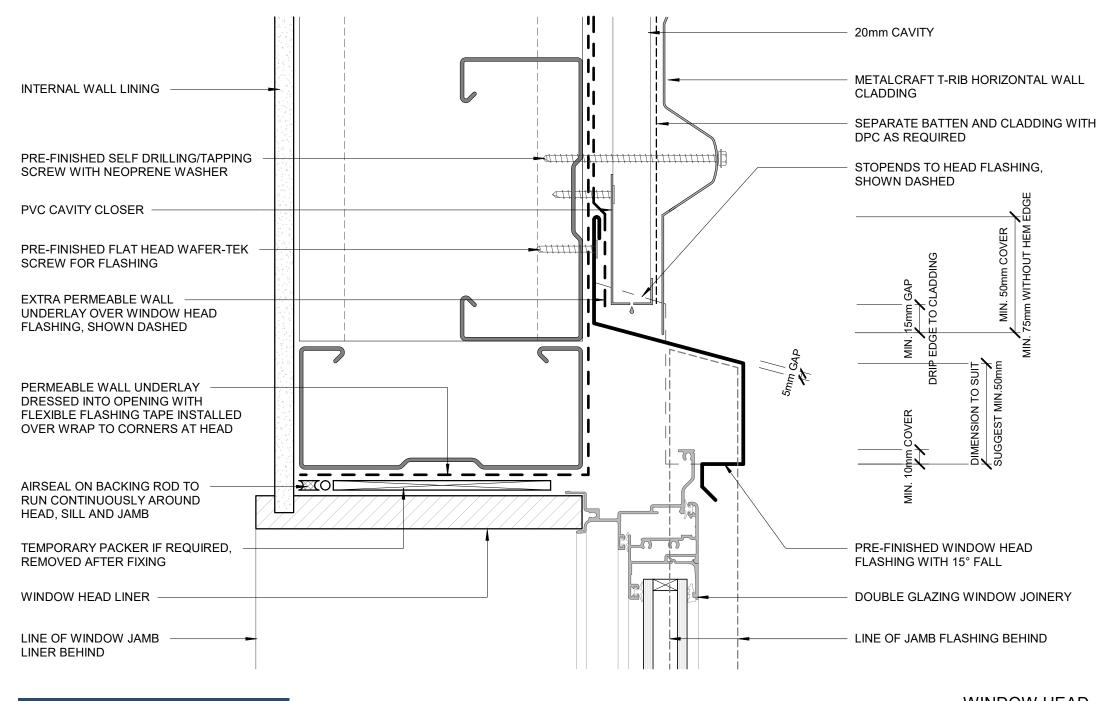
	Rev. 1.0	COMMERCIAL H	IORIZONTAL CLADDING
CHTRI	Date JAN 2023	Scale 1 : 2	Sheet G 01 / 20







			SOFFII
T - Rib	Rev. 1.0	COMMERCIAL H	IORIZONTAL CLADDING
Reference CHTRI	Date JAN 2023	Scale 1 : 2	Sheet G 03 / 20



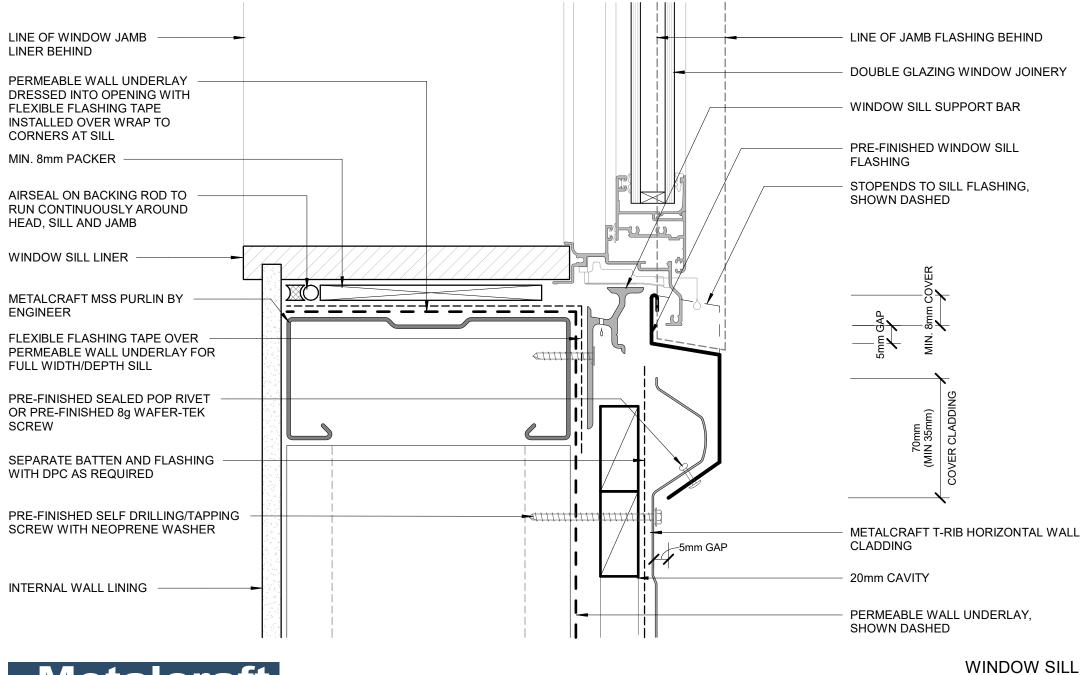
Ŧ

Metalcraft Roofing www.metalcraftgroup.co.nz

DISCLAIMER: All details are to be used for indicative purposes only and the designer should consult both the MRM code of practice version 3.0 / 2022, E2 and all other relevant building codes Details of the supporting mechanisms are indicative only. Compliance of the supporting mechanisms is the responsibility of the designer. Construction detail can vary for wall cladding. The underlaw is detailed

the responsibility of the designer. Construction detail can vary for wall cladding. The underlay is detailed as a single line for simplicity and is indicative only. Building paper type and method of installation should comply with underlay manufacturers recommendations and NZBC regulations.

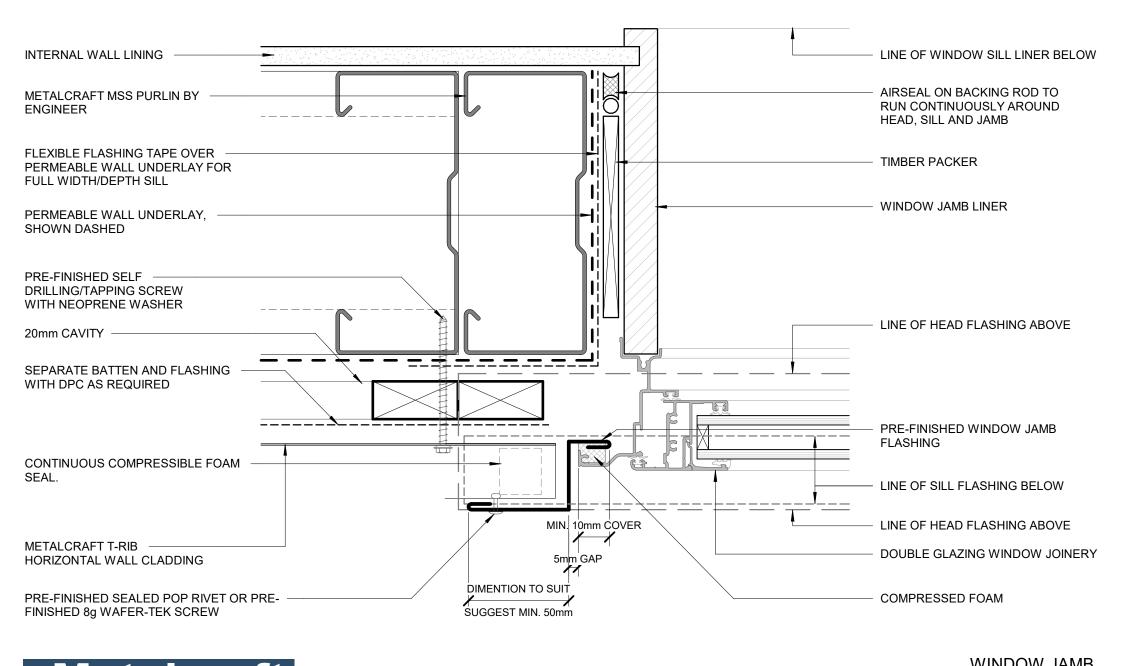
「-Rib	Rev. 1.0	COMMERCIAL H	ORIZONTAL CLADDING
Reference CHTRI	Date JAN 2023	Scale 1 : 2	Sheet G 04 / 20



DISCLAIMER: All details are to be used for indicative purposes only and the designer should consult both the MRM code of practice version 3.0 / 2022, E2 and all other relevant building codes Details of the supporting mechanisms are indicative only. Compliance of the supporting mechanisms is

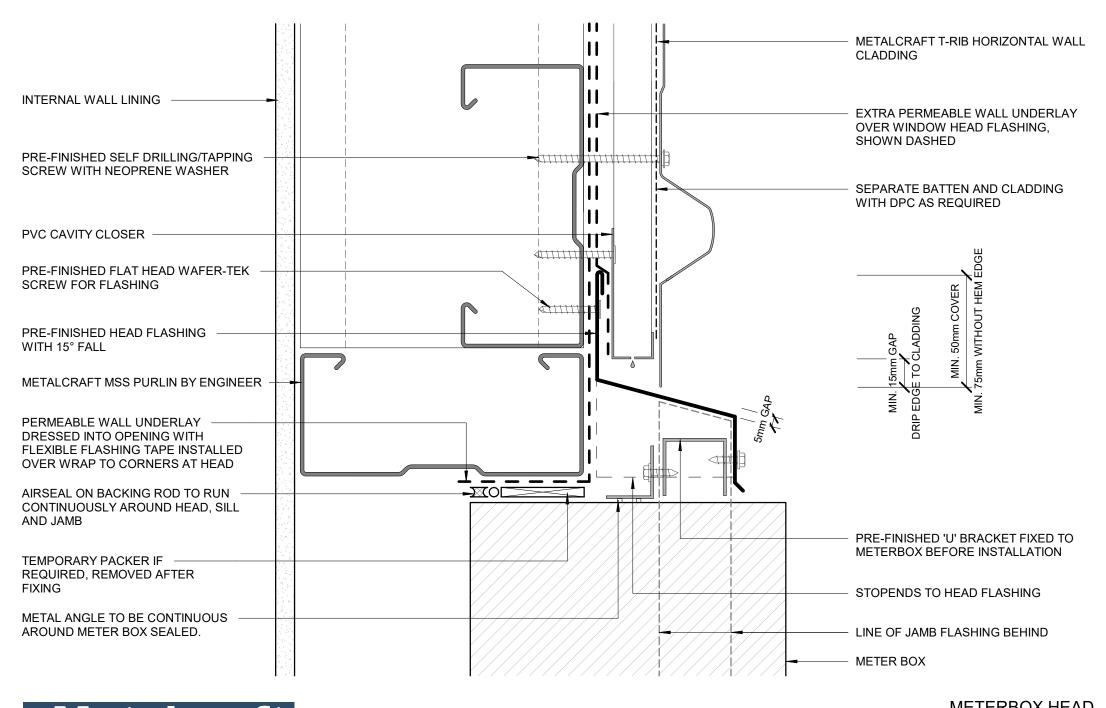
Details of the supporting mechanisms are indicative only. Compliance of the supporting mechanisms is the responsibility of the designer. Construction detail can vary for wall cladding. The underlay is detailed as a single line for simplicity and is indicative only. Building paper type and method of installation should comply with underlay manufacturers recommendations and NZBC regulations.

Rev. 1.0	COMMERCIAL F	IORIZONTAL CLADDING
Date JAN 2023	Scale 1 : 2	Sheet G 05 / 20





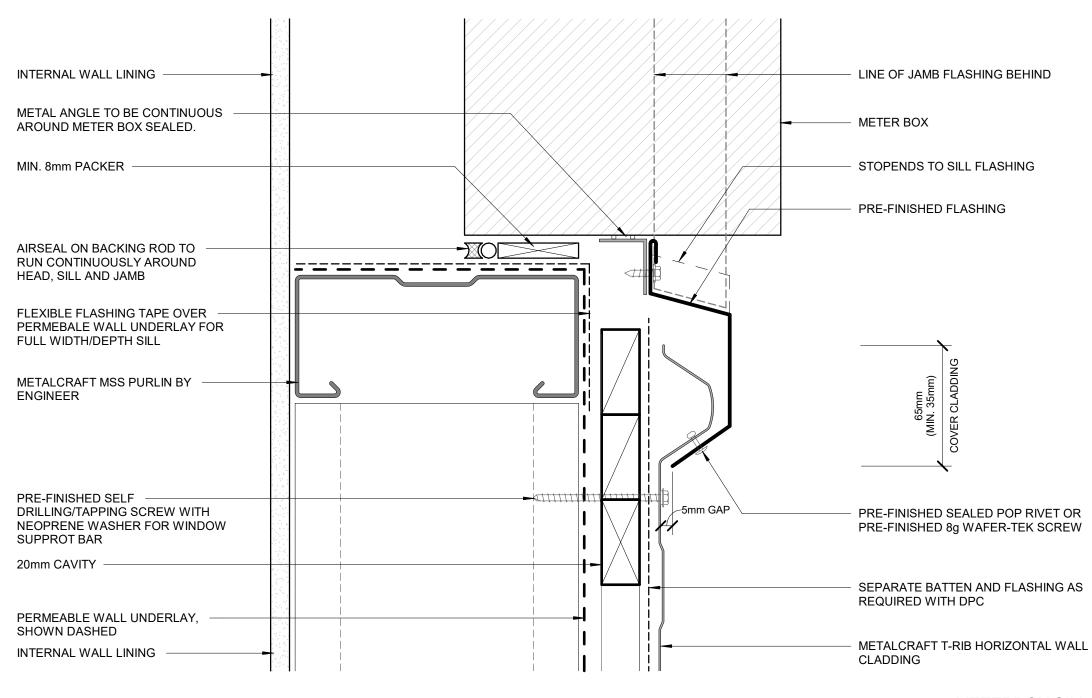
T - Rib	Rev. 1.0	COMMERCIAL F	IORIZONTAL CLADDING
Reference CHTRI	Date JAN 2023	Scale 1 : 2	Sheet G 06 / 20



Reference CHTRI

Metalcraft Roofing www.metalcraftgroup.co.nz

		TERBOATIEAD
Rev. 1.0	COMMERCIAL H	ORIZONTAL CLADDING
Date JAN 2023	Scale 1 : 2	Sheet G 07 / 20





Details of the supporting mechanisms are indicative only. Compliance of the supporting mechanisms is		
the responsibility of the designer. Construction detail can vary for wall cladding. The underlay is detailed		
as a single line for simplicity and is indicative only. Building paper type and method of installation should	Reference CHTRI	Date JAN 2023
comply with underlay manufacturers recommendations and NZBC regulations.		

T - Rib

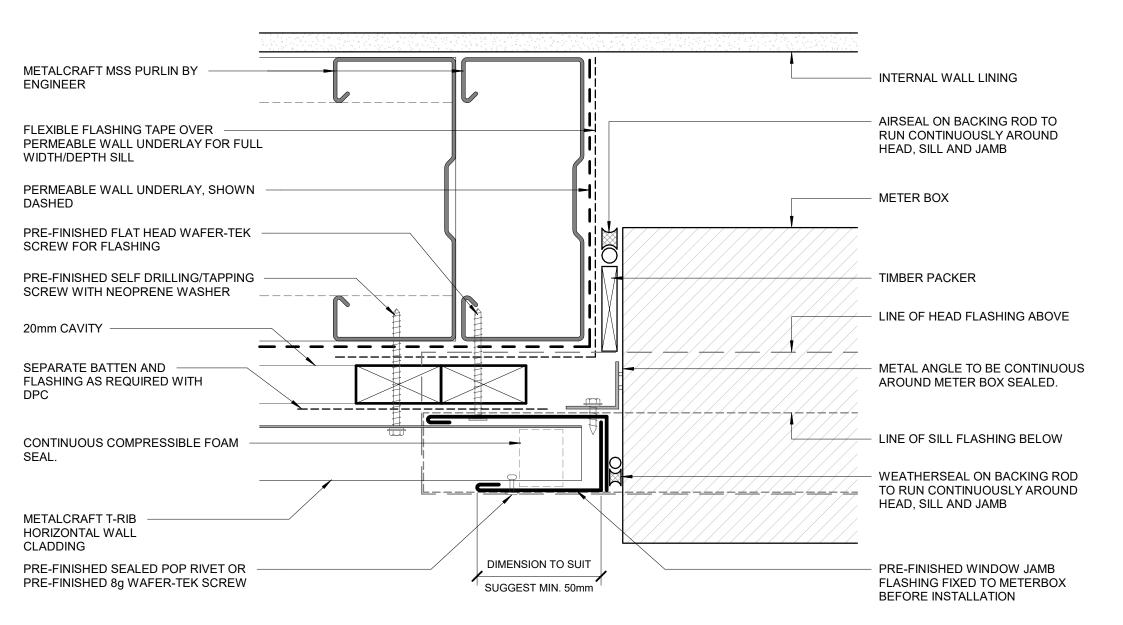
Rev. 1.0

METERBOX SILL

Sheet G 08 / 20

COMMERCIAL HORIZONTAL CLADDING

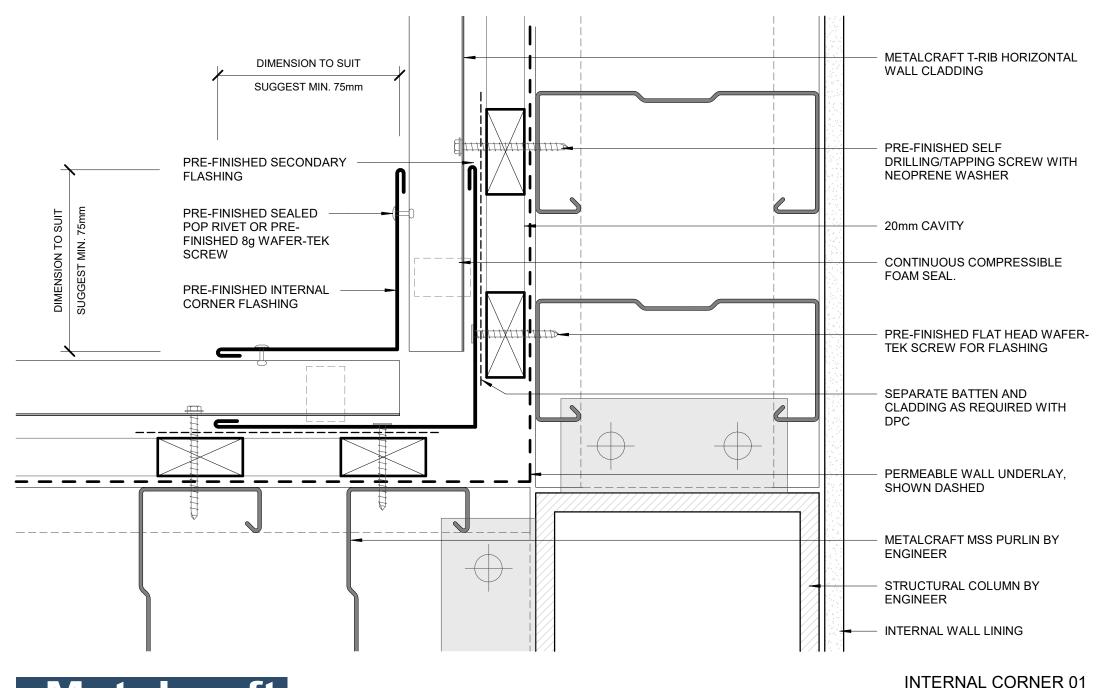
Scale 1:2



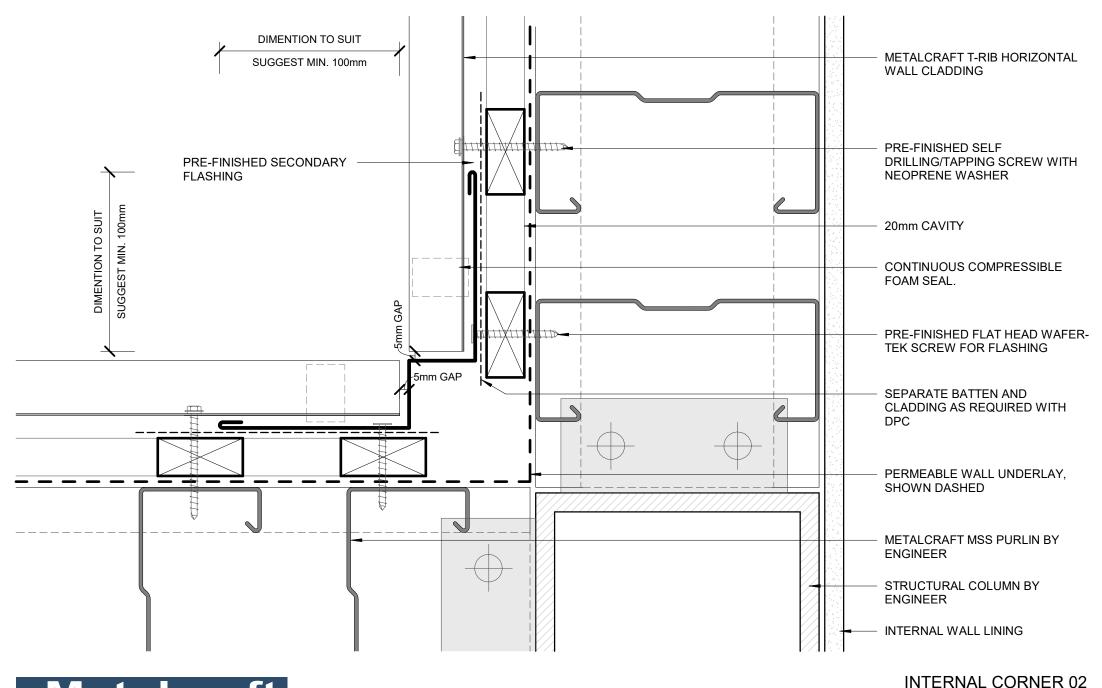


T - Rib	Rev. 1.0		IORIZONTAL CLADDING
Reference CHTRI	Date JAN 2023	Scale 1 : 2	Sheet G 09 / 20

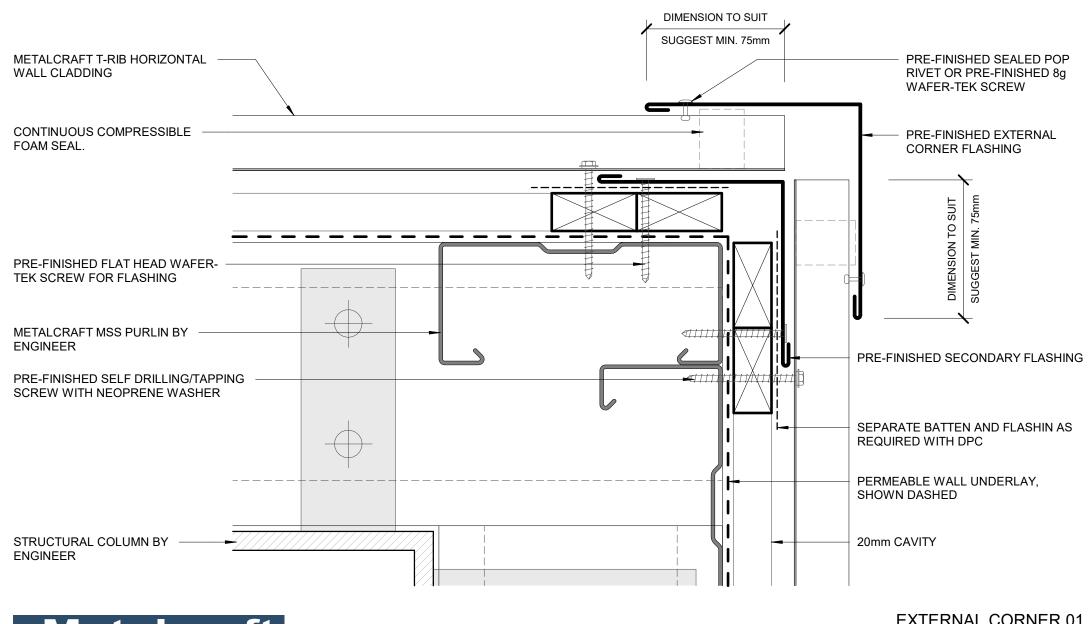
METEDDOV IAMD



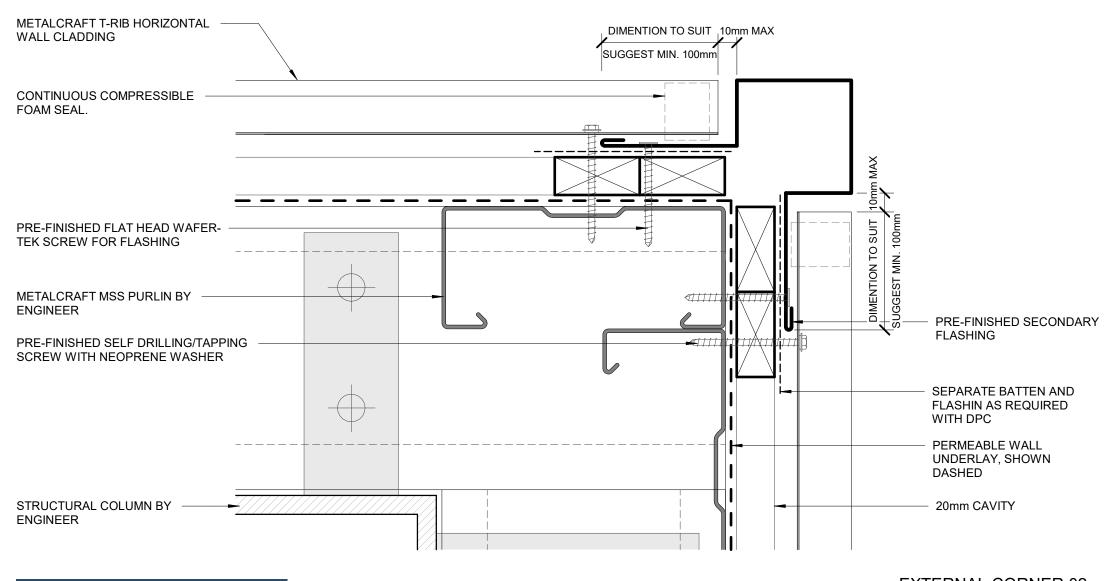
T - Rib	Rev. 1.0	COMMERCIAL HORI	ZONTAL CLADDING
Reference CHTRI	Date JAN 2023	Scale 1 : 2	Sheet G 10 / 20



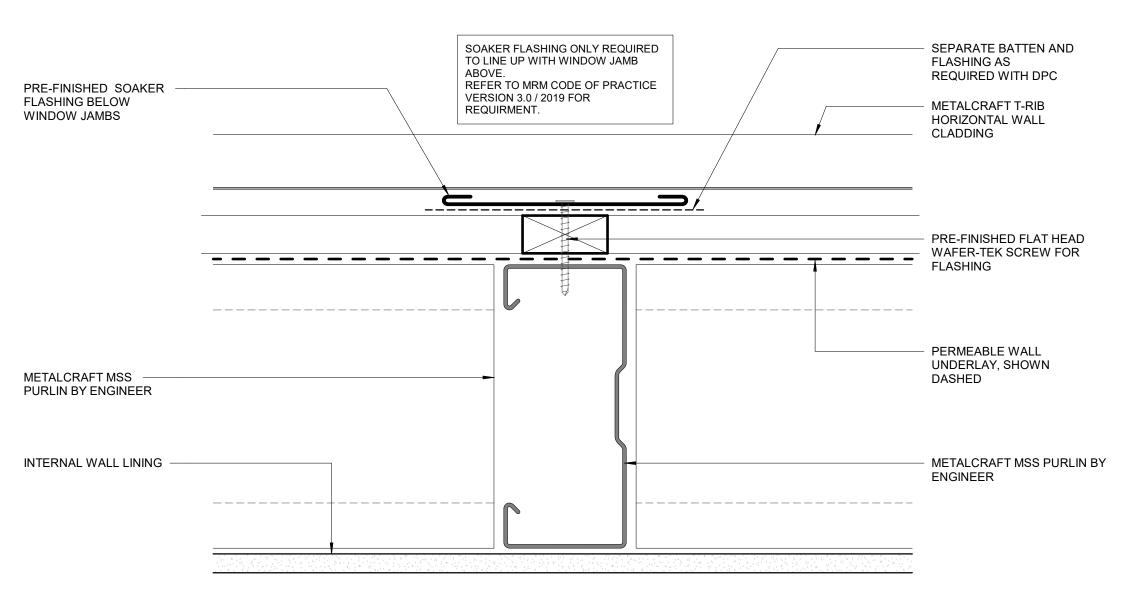
T - Rib	Rev. 1.0	COMMERCIAL H	IORIZONTAL CLADDING
Reference CHTRI	Date JAN 2023	Scale 1 : 2	Sheet G 11 / 20



T - Rib	Rev. 1.0	COMMERCIAL F	IORIZONTAL CLADDING
Reference CHTRI	Date JAN 2023	Scale 1 : 2	Sheet G 12 / 20



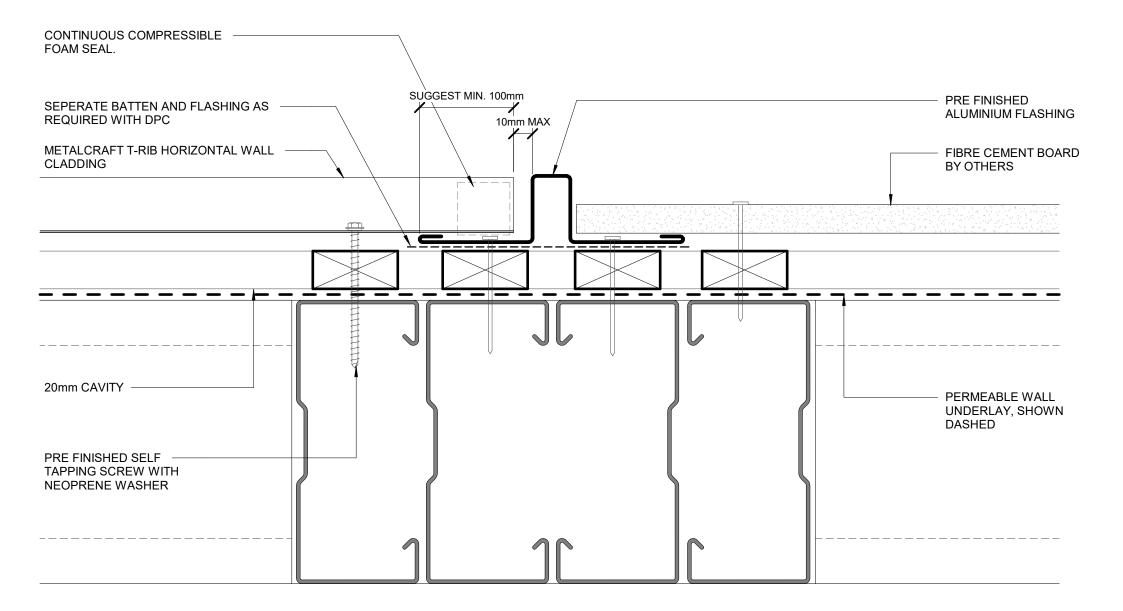
		EXTERNAL CORNER 02		
T - Rib	Rev. 1.0	COMMERCIAL HORIZONTAL CLADDING		
Reference CHTRI	Date JAN 2023	Scale 1 : 2	Sheet G 13 / 20	





		00/	
T - Rib	Rev. 1.0	COMMERCIAL F	IORIZONTAL CLADDING
Reference CHTRI	Date JAN 2023	Scale 1 : 2	Sheet G 14 / 20

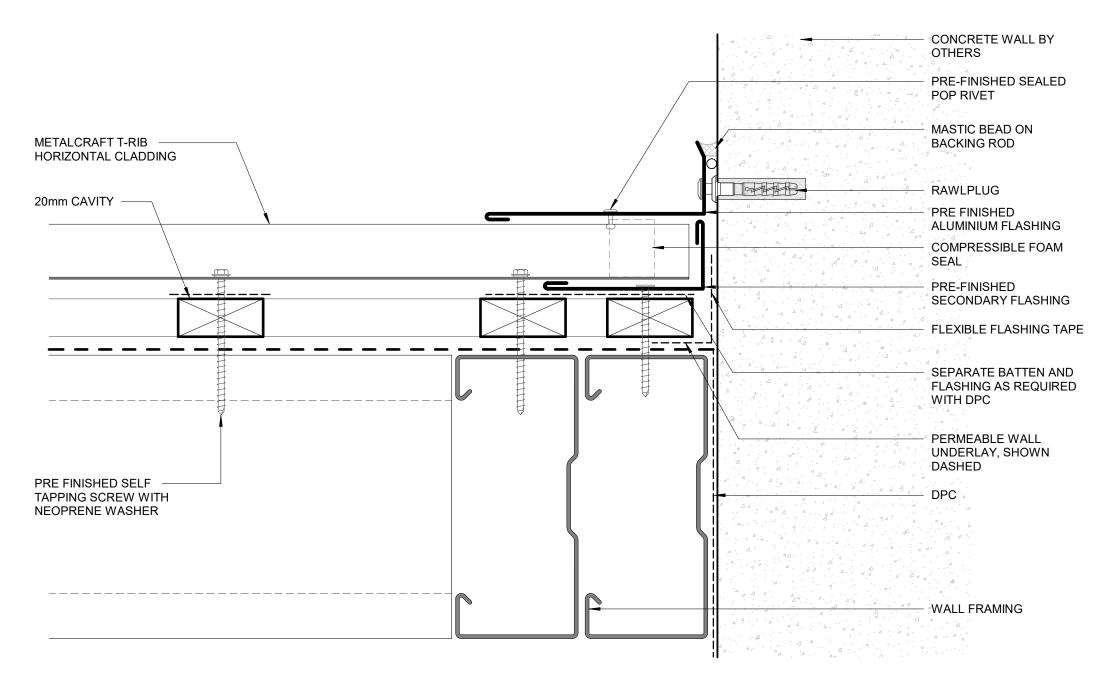
SOAKER FLASHING





T - Rib	Rev. 1.0	COMMERCIAL H	IORIZONTAL CLADDING
Reference CHTRI	Date JAN 2023	Scale 1 : 2	Sheet G 15 / 20

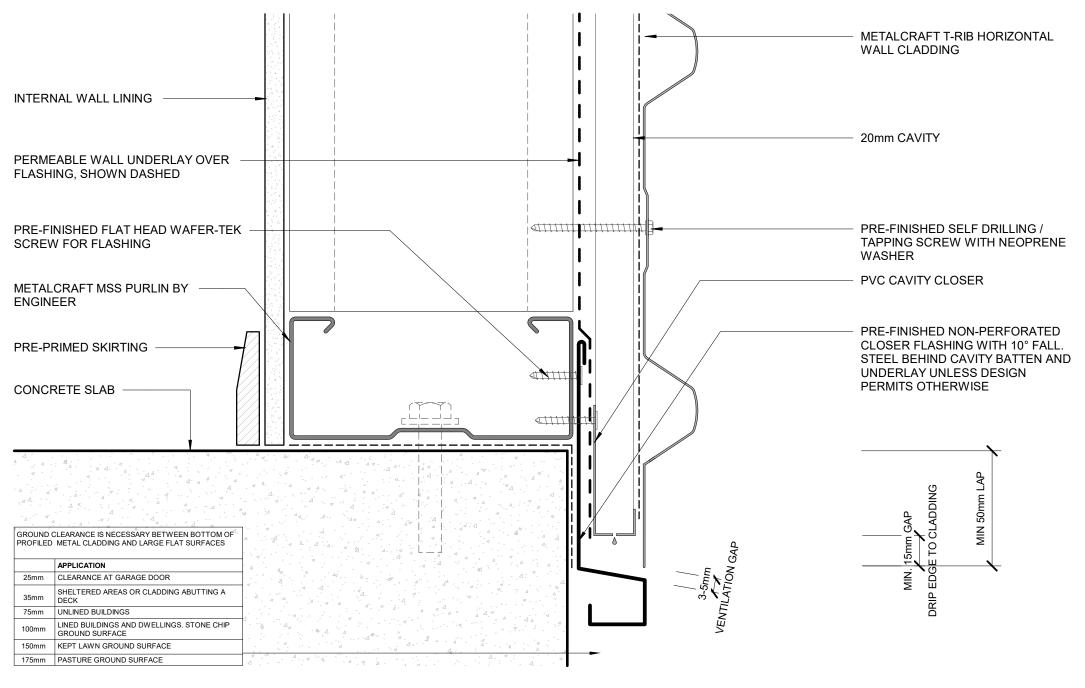
CHANGE IN CLADDING



DISCLAIMER: All details are to be used for indicative purposes only and the designer should consult both the MRM code of practice version 3.0 / 2022, E2 and all other relevant building codes Details of the supporting mechanisms are indicative only. Compliance of the supporting mechanisms is the responsibility of the designer. Construction detail can vary for wall cladding. The underlay is detailed as a single line for simplicity and is indicative only. Building paper type and method of installation should comply with underlay manufacturers recommendations and NZBC regulations.

CLADDING ABUTMENT

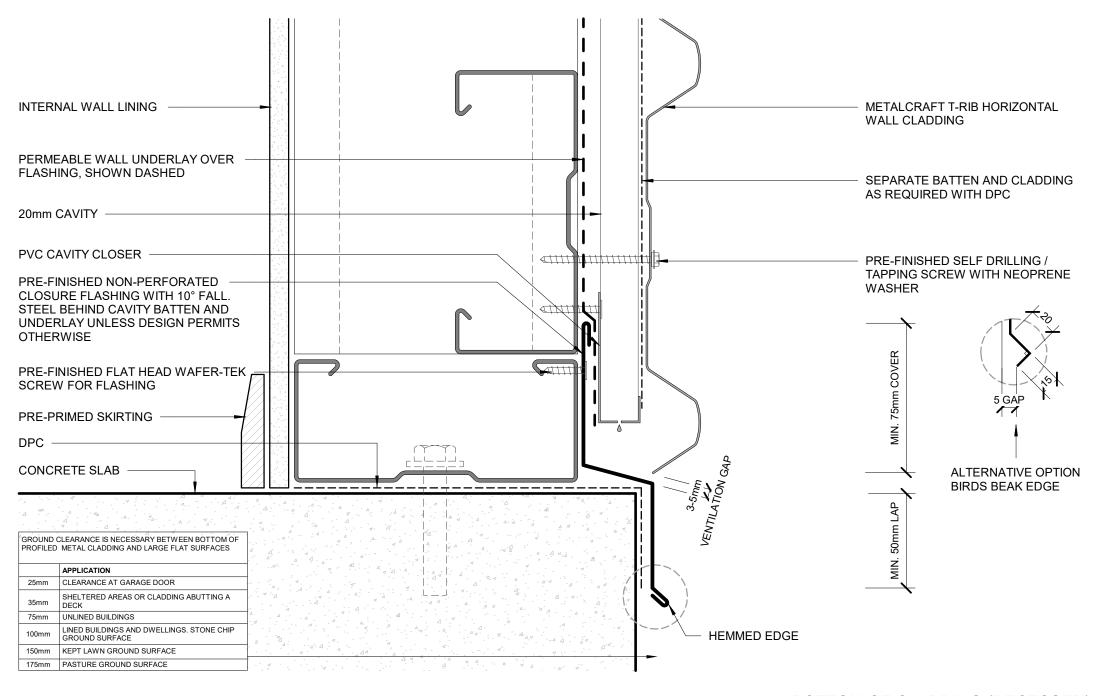
T - Rib	Rev. 1.0	COMMERCIAL HORIZONTAL CLADDING	
Reference CHTRI	Date JAN 2023	Scale 1 : 2	Sheet G 16 / 20



DISCLAIMER: All details are to be used for indicative purposes only and the designer should consult both the MRM code of practice version 3.0 / 2022, E2 and all other relevant building codes Details of the supporting mechanisms are indicative only. Compliance of the supporting mechanisms is the responsibility of the designer. Construction detail can vary for wall cladding. The underlay is detailed as a single line for simplicity and is indicative only. Building paper type and method of installation should comply with underlay manufacturers recommendations and NZBC regulations.

BOTTOM OF CLADDING (FLUSH)

T - Rib	Rev. 1.0	COMMERCIAL HORIZONTAL CLADDING		
Reference CHTRI	Date JAN 2023	Scale 1 : 2	Sheet G 17 / 20	



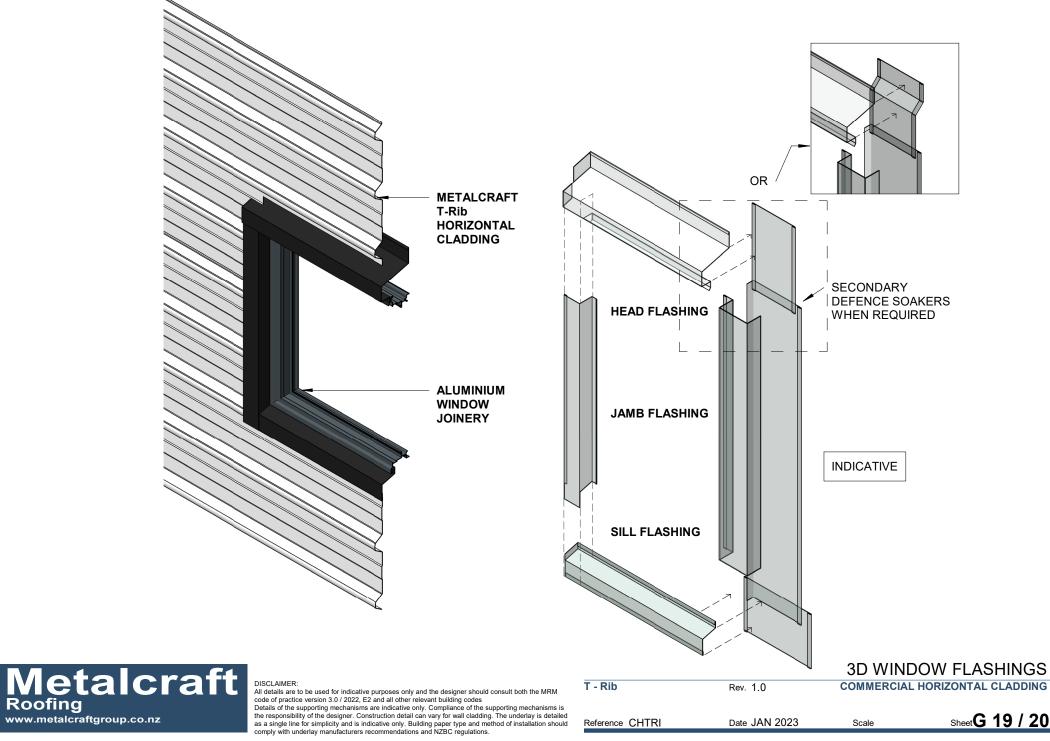
T - Rib

Reference CHTRI

Metalcraft Roofing www.metalcraftgroup.co.nz

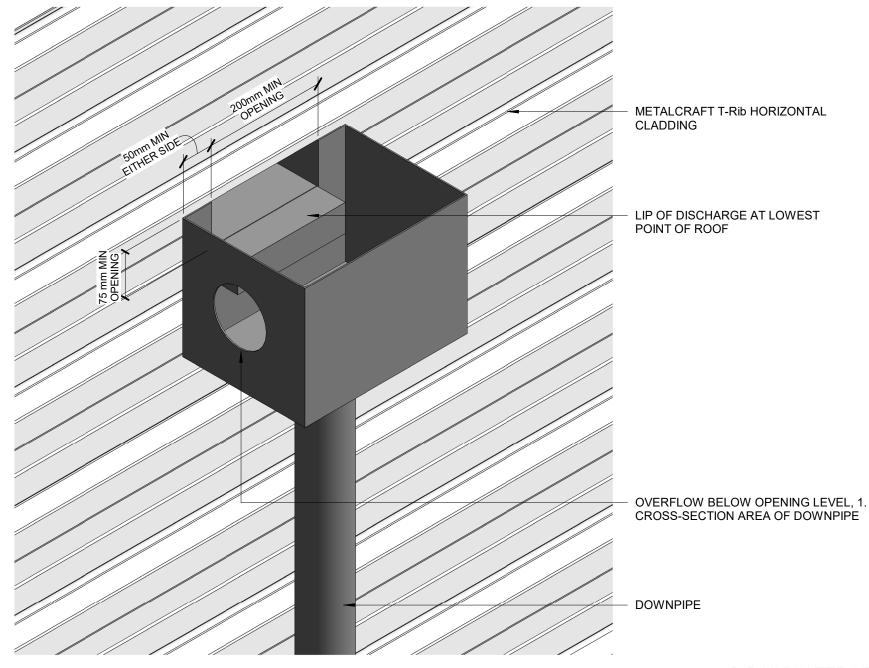
BOTTO	OM OF CLADDING (RECESSED)
Rev. 1.0	COMMERCIAL HORIZONTAL CLADDING

Date JAN 2023	Scale 1 : 2	Sheet G 18 / 20



www.metalcraftgroup.co.nz

Sheet G 19 / 20





3D RAINWATE	R HEAD
COMMERCIAL HORIZONTAL	CLADDING

Rev. 1.0

Date JAN 2023

Scale	Sheet	20	/ 20