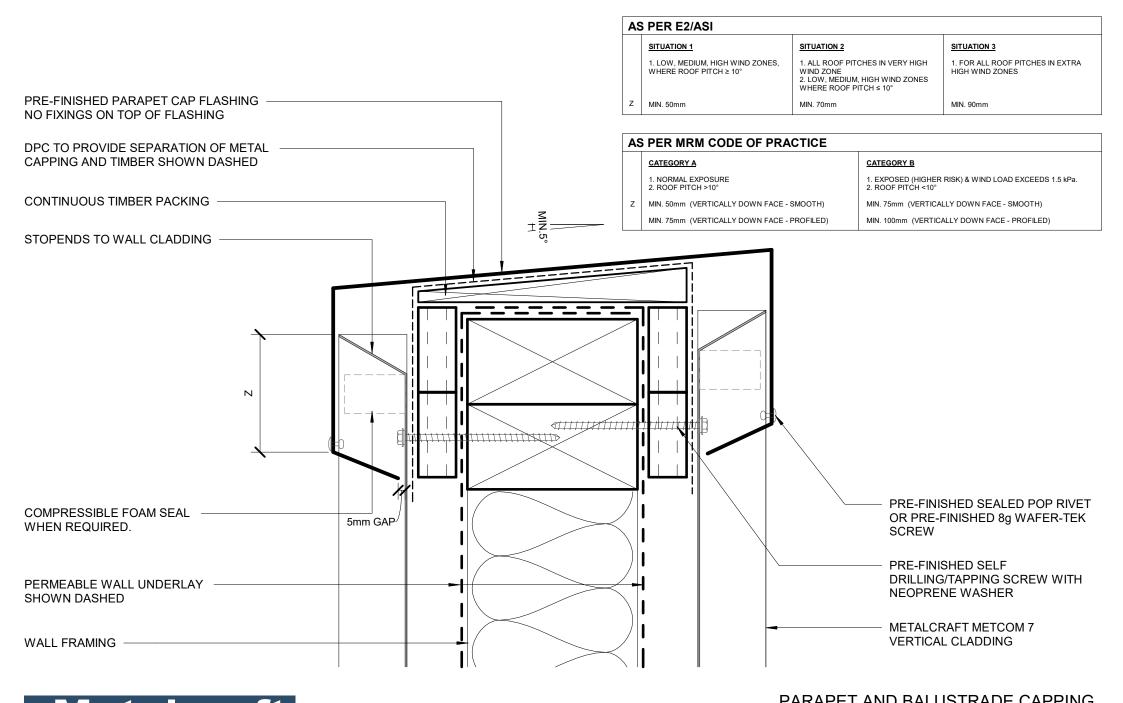
## **RESIDENTIAL VERTICAL CLADDING**

DETAIL LIST		<u>Revision</u>	Date
B 00 / 18	COVER SHEET		
B 01 / 18	PARAPET AND BALUSTRADE CAPPING	1.0	JAN 2023
B 02 / 18	SCUPPER W/ RAINWATER HEAD	1.0	JAN 2023
B 03 / 18	SOFFIT	1.0	JAN 2023
B 04 / 18	WINDOW HEAD	1.0	JAN 2023
B 05 / 18	WNDOW SILL	1.0	JAN 2023
B 06 / 18	WINDOW JAMB	1.0	JAN 2023
B 07 / 18	METERBOX HEAD	1.0	JAN 2023
B 08 / 18	METERBOX SILL	1.0	JAN 2023
B 09 / 18	METERBOX JAMB	1.0	JAN 2023
B 10 / 18	INTERNAL CORNER	1.0	JAN 2023
B 11 / 18	EXTERNAL CORNER	1.0	JAN 2023
B 12 / 18	SOAKER FLASHING	1.0	JAN 2023
B 13 / 18	CHANGE IN CLADDING	1.0	JAN 2023
B 14 / 18	CLADDING ABUTMENT	1.0	JAN 2023
B 15 / 18	BOTTOM OF CLADDING (FLUSH)	1.0	JAN 2023
B 16 / 18	BOTTOM OF CLADDING (RECESSED)	1.0	JAN 2023
B 17 / 18	3D WINDOW FLASHINGS	1.0	JAN 2023
B 18 / 18	3D RAINWATER HEAD	1.0	JAN 2023

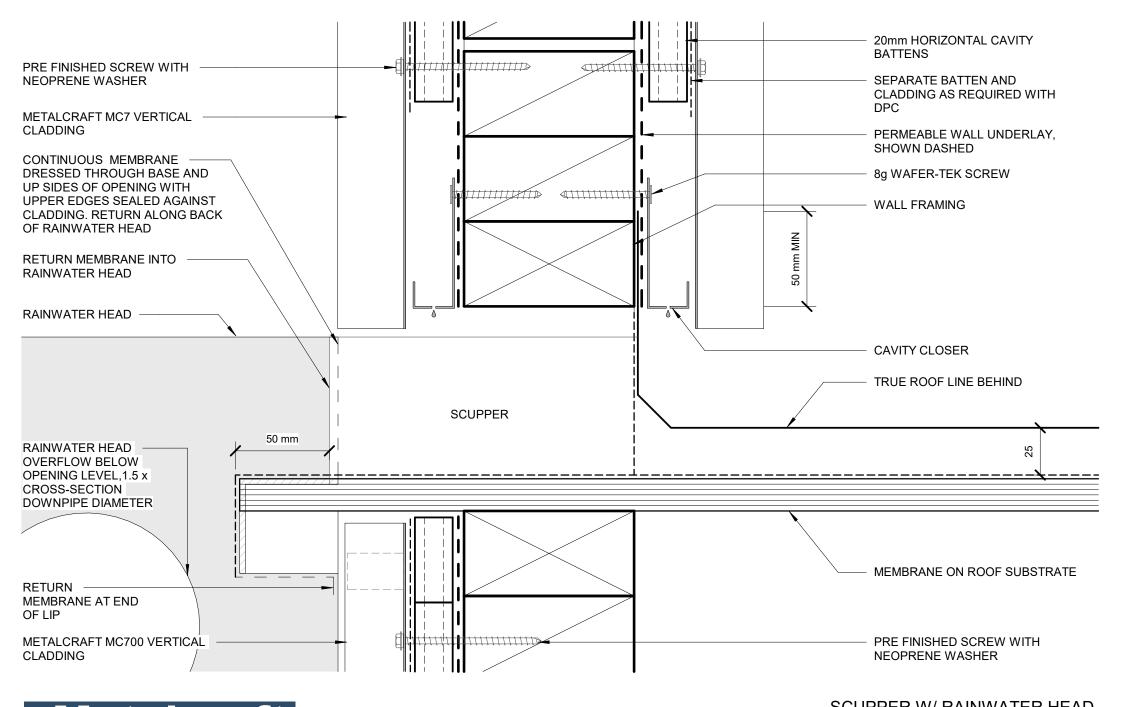


## **RVMC7**



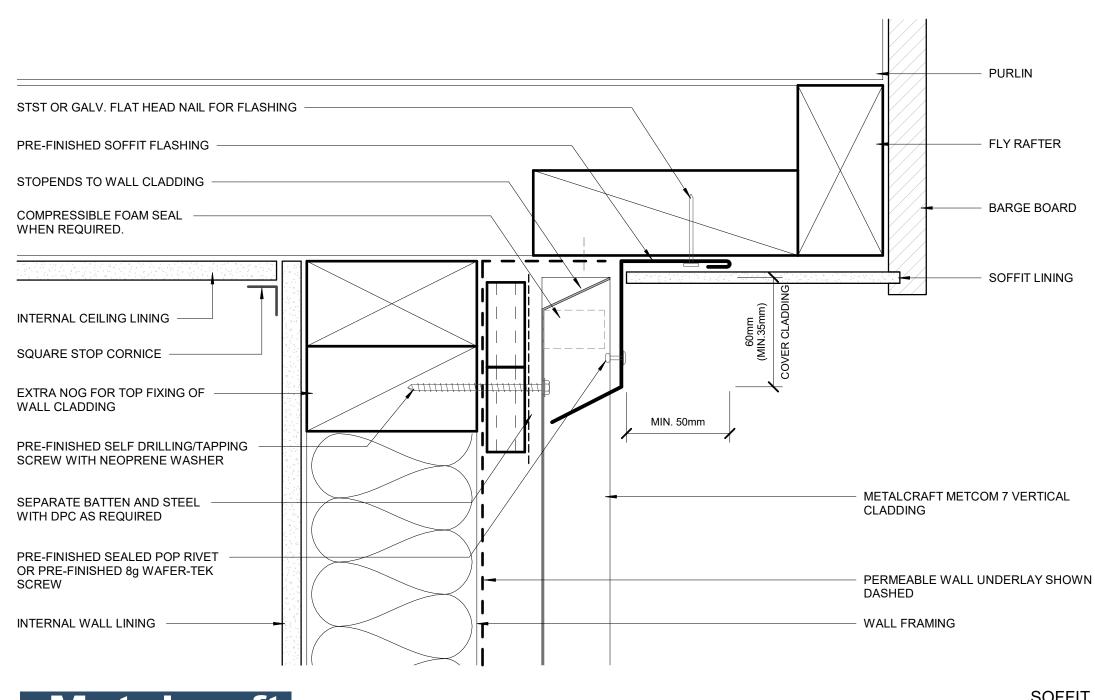


Metcom 7	Rev. 1.0	RESIDENTIA	L VERTICAL CLADDING
Reference RVMC7	Date JAN 2023	Scale 1 : 2	Sheet <b>B 01 / 18</b>



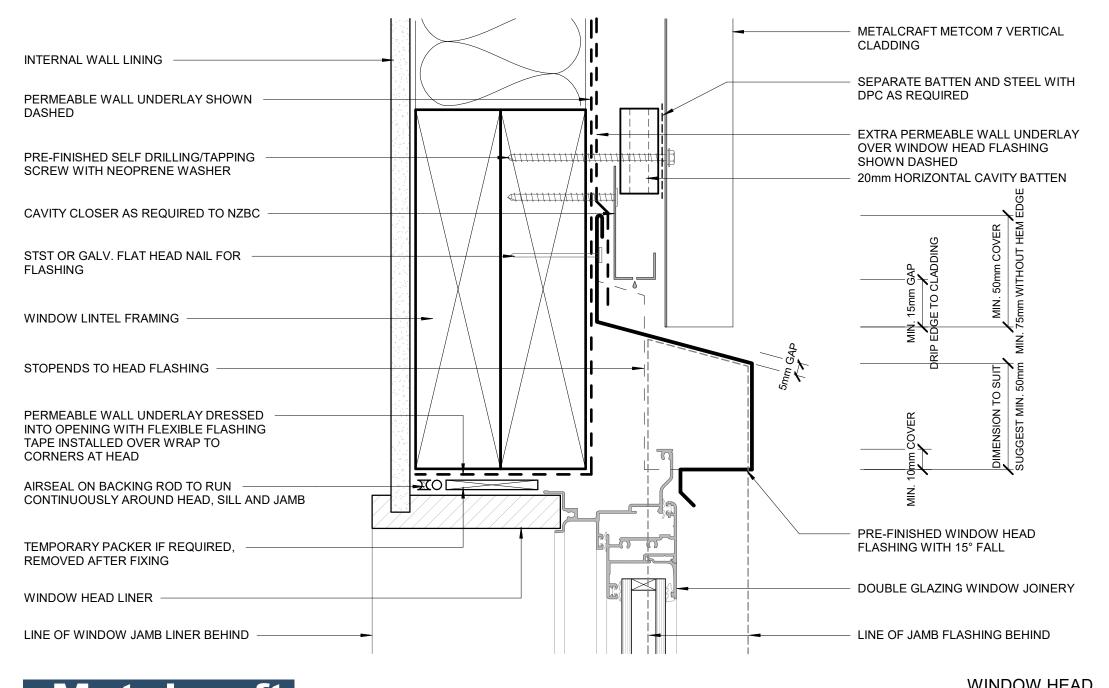


	3006		
Metcom 7	Rev. 1.0	RESIDENTIA	L VERTICAL CLADDING
Reference RVMC7	Date JAN 2023	Scale 1 : 2	Sheet <b>B 02 / 18</b>





			001111
Metcom 7	Rev. 1.0	RESIDENTIA	L VERTICAL CLADDING
Reference RVMC7	Date JAN 2023	Scale 1 : 2	Sheet <b>B 03 / 18</b>

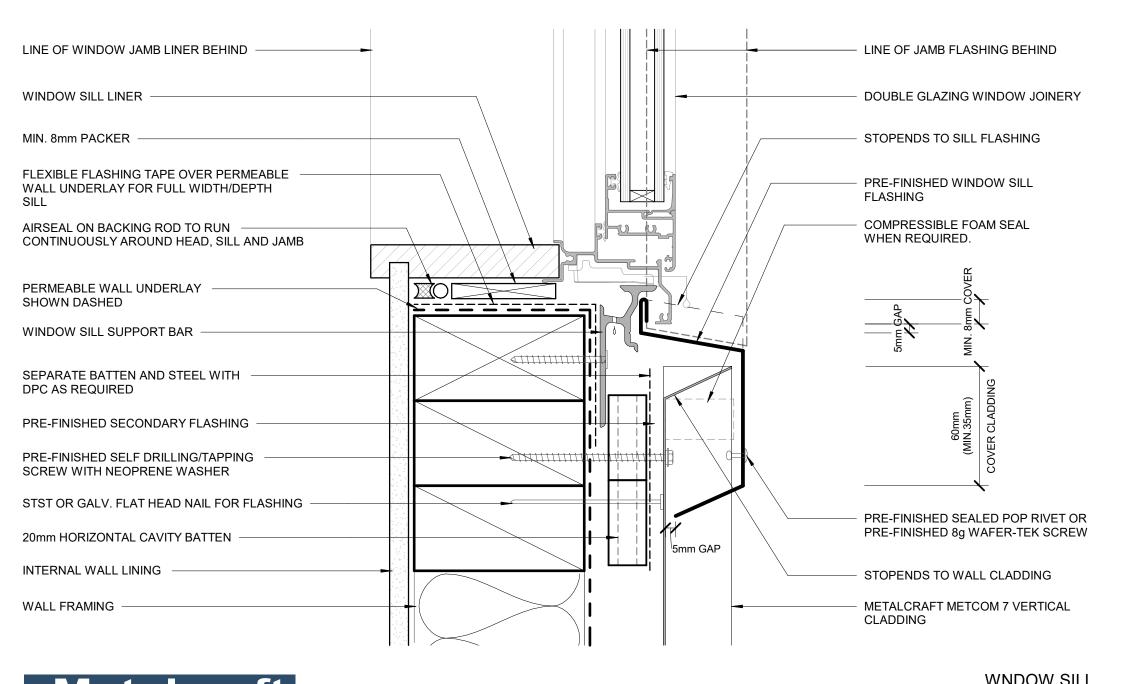




DISCLAIMER: All details are to be used for indicative purposes only and the designer should consult both the MRM code of practice version 3.0 / 2022, E2 and all other relevant building codes Details of the supporting mechanisms are indicative only. Compliance of the supporting mechanisms is the responsibility of the designer. Construction detail can vary for wall cladding. The underlav is detailed

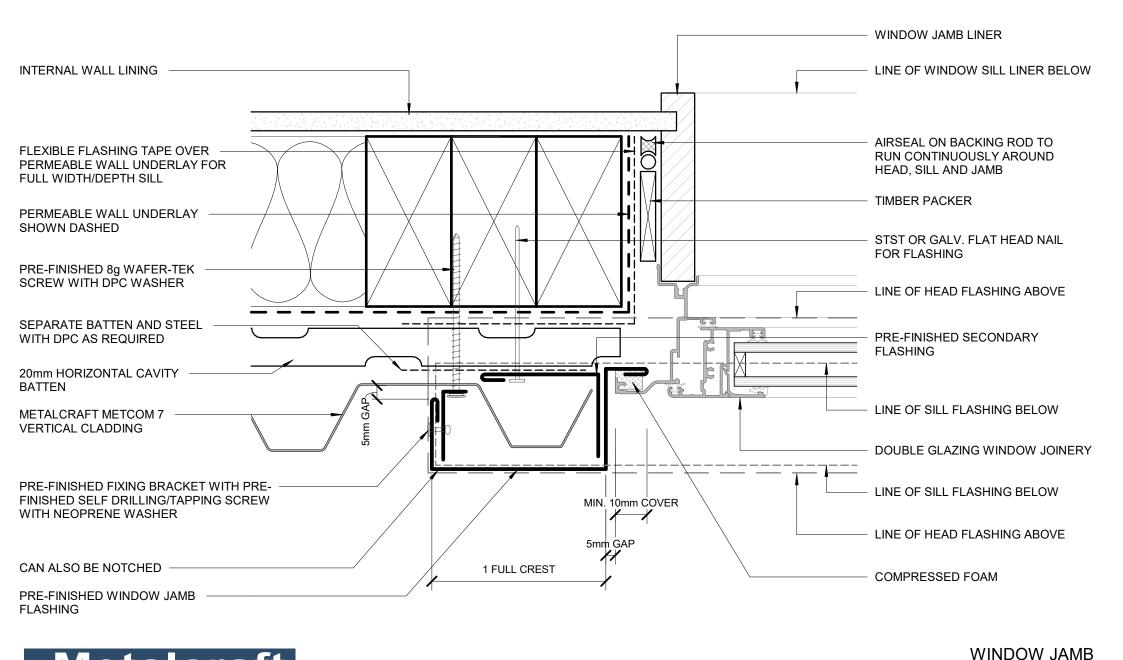
the responsibility of the designer. Construction detail can vary for wall cladding. The underlay is detailed as a single line for simplicity and is indicative only. Building paper type and method of installation should comply with underlay manufacturers recommendations and NZBC regulations.

Metcom 7	Rev. 1.0	RESIDENTIA	L VERTICAL CLADDING
Reference RVMC7	Date JAN 2023	Scale 1 : 2	Sheet <b>B 04 / 18</b>



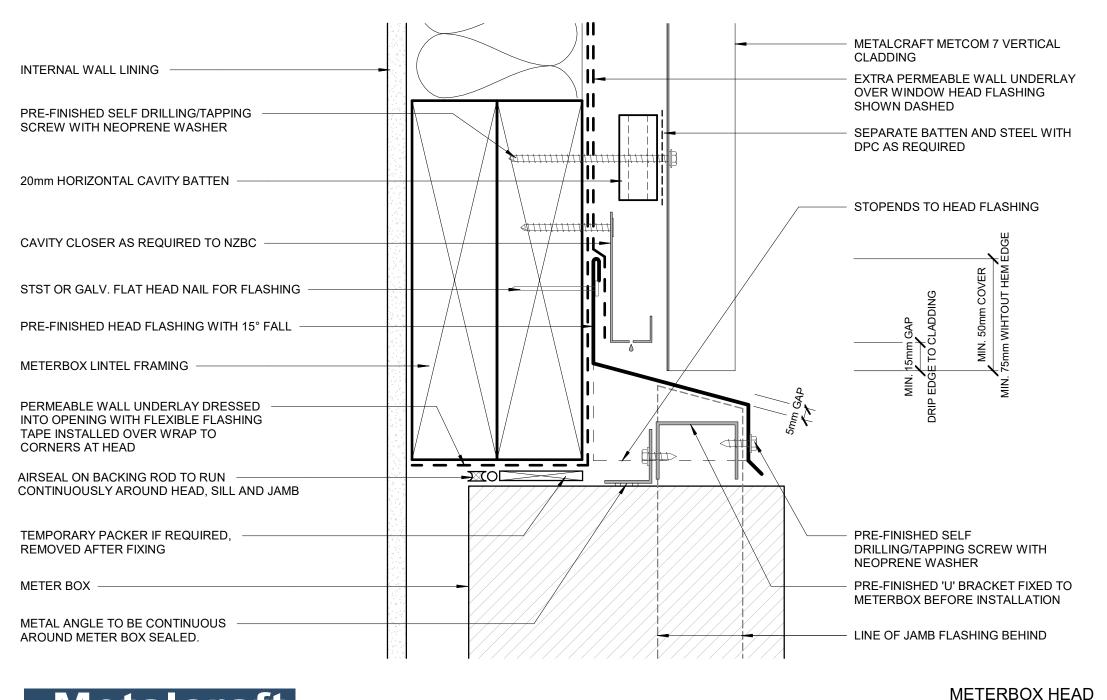


Metcom 7	Rev. 1.0	RESIDENTIAL V	ERTICAL CLADDING
Reference RVMC7	Date JAN 2023	Scale 1 : 2	Sheet <b>B 05 / 18</b>



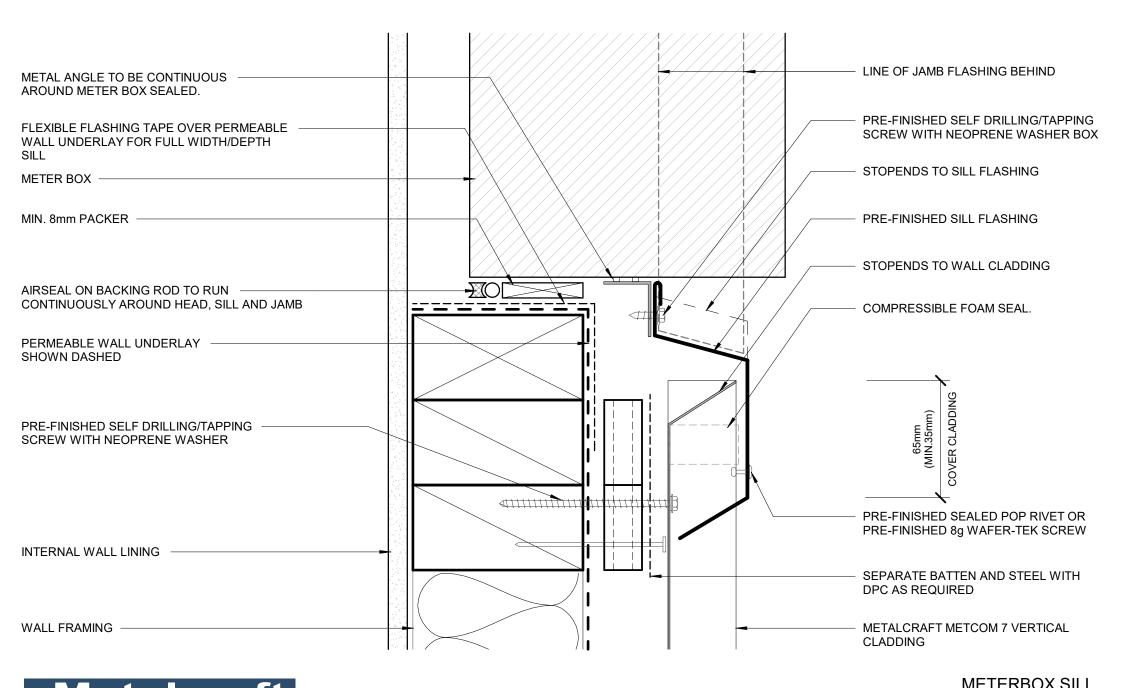


Metcom 7	Rev. 1.0	RESIDENTIAL VE	RTICAL CLADDING
Reference RVMC7	Date JAN 2023	Scale 1 : 2	Sheet <b>B 06 / 18</b>



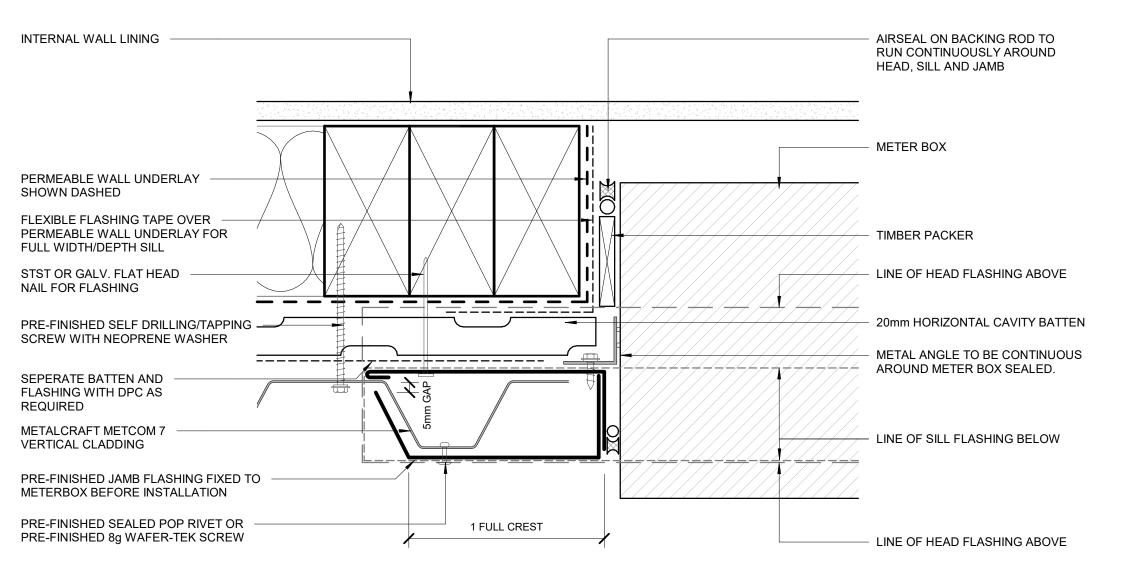


Metcom 7	Rev. 1.0	RESIDENTIA	L VERTICAL CLADDING
Reference RVMC7	Date JAN 2023	Scale 1 : 2	Sheet <b>B 07 / 18</b>





Metcom 7 Rev. 1.0 RESIDENTIAL VE		
	om 7 Rev. 1.0	RESIDENTIAL VERTICAL CLADDING
Reference RVMC7 Date JAN 2023 Scale 1 : 2	nce RVMC7 Date JAN 2023	Scale 1 : 2 Sheet <b>B 08 / 18</b>

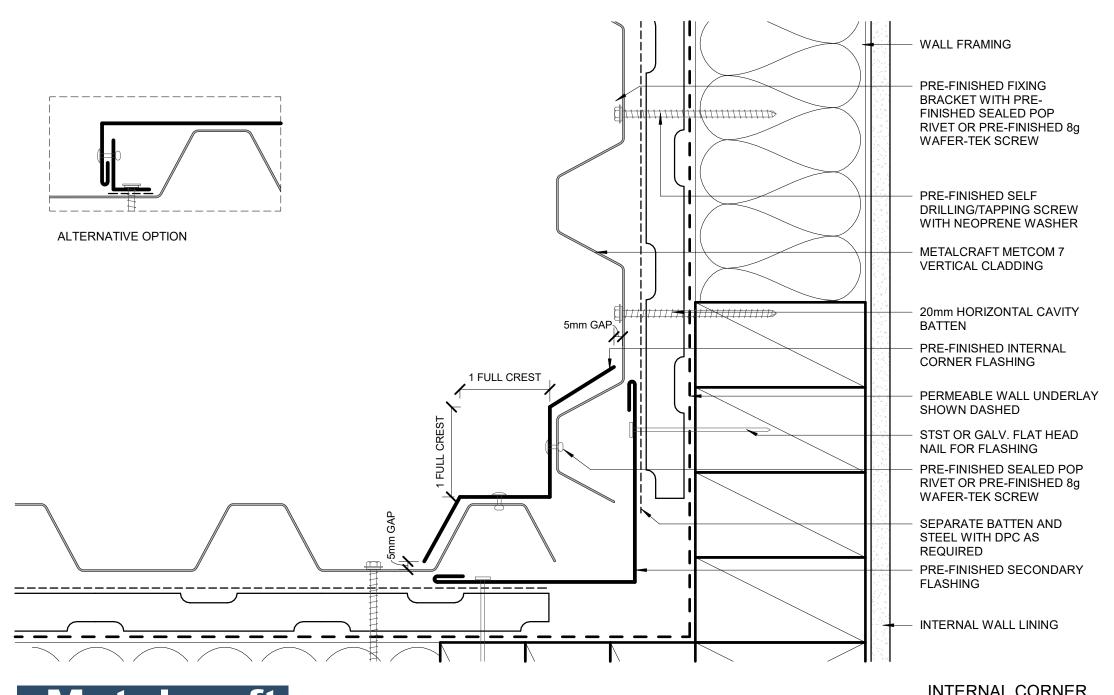




comply with underlay manufacturers recommendations and NZBC regulations.

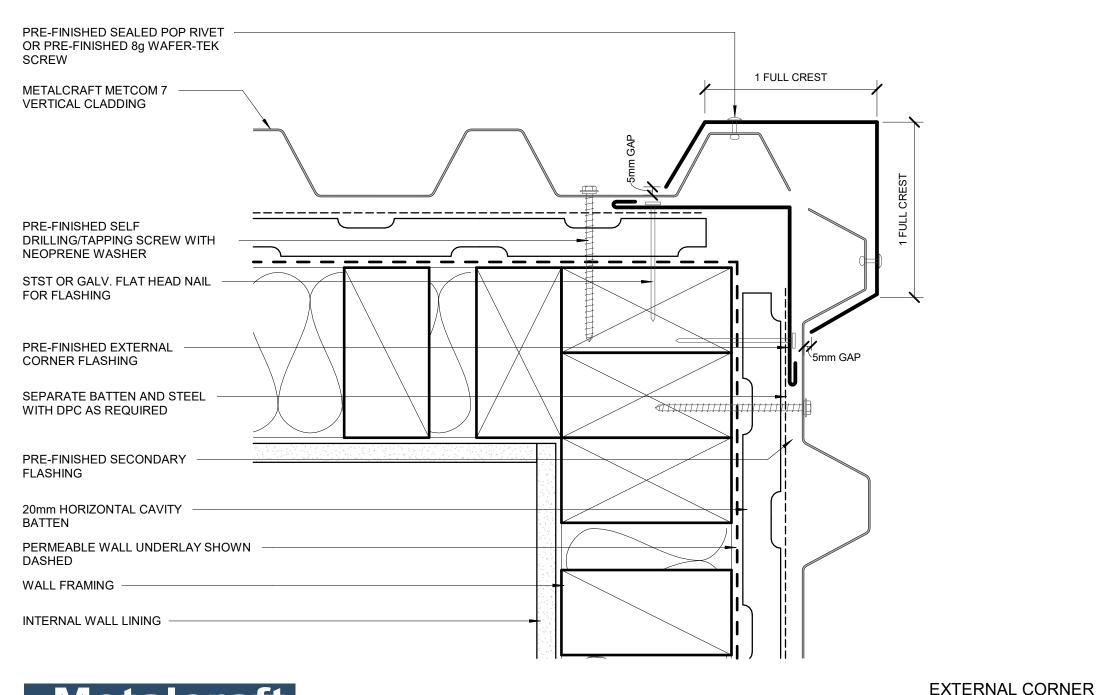
Metcom 7	Rev. 1.0	RESIDENTIA	L VERTICAL CLADDING
Reference RVMC7	Date JAN 2023	Scale 1 : 2	Sheet <b>B 09 / 18</b>

METERBOX JAMB



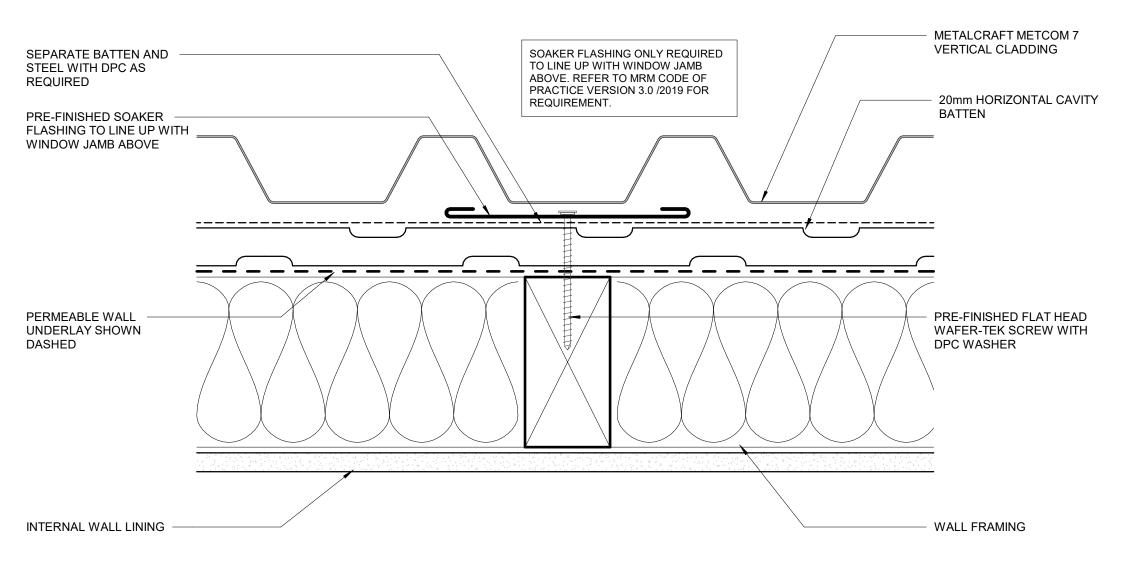
Metalcraft Roofing www.metalcraftgroup.co.nz

Metcom 7	Rev. 1.0	RESIDENTIA	L VERTICAL CLADDING
Reference RVMC7	Date JAN 2023	Scale 1 : 2	Sheet <b>B 10 / 18</b>





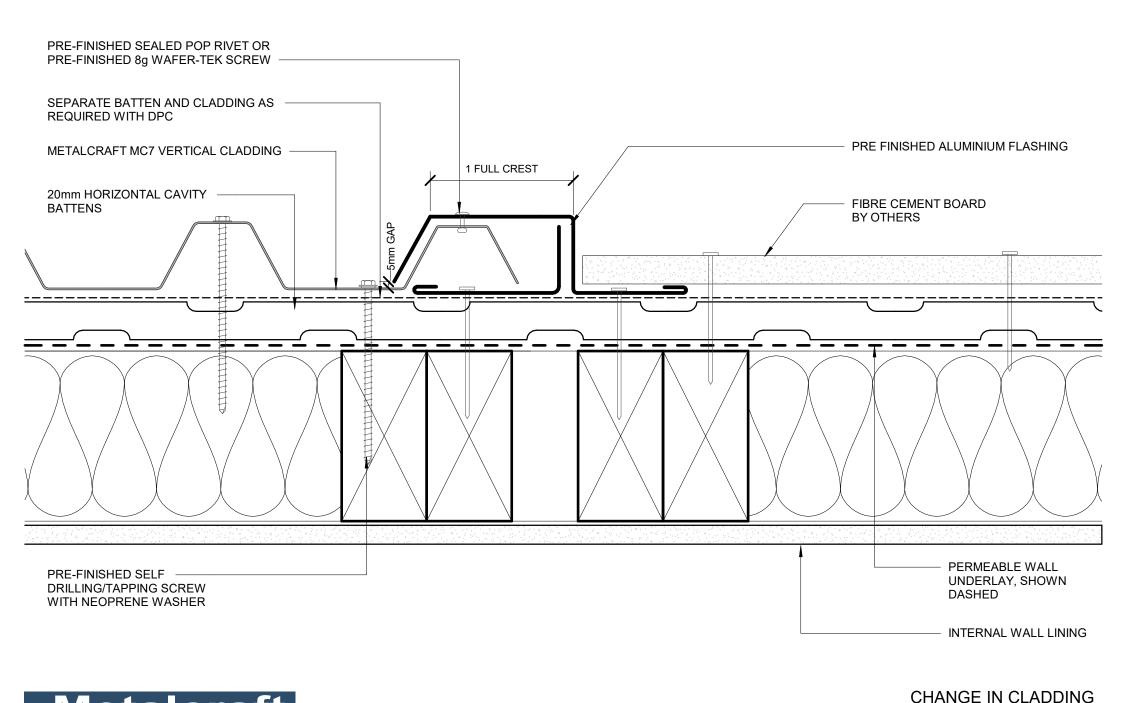
Metcom 7	Rev. 1.0	RESIDENTIA	L VERTICAL CLADDING
Reference RVMC7	Date JAN 2023	Scale 1 : 2	Sheet <b>B 11 / 18</b>





Metcom 7	Rev. 1.0	RESIDENTIA	L VERTICAL CLADDING
Reference RVMC7	Date JAN 2023	Scale 1 : 2	Sheet <b>B 12 / 18</b>

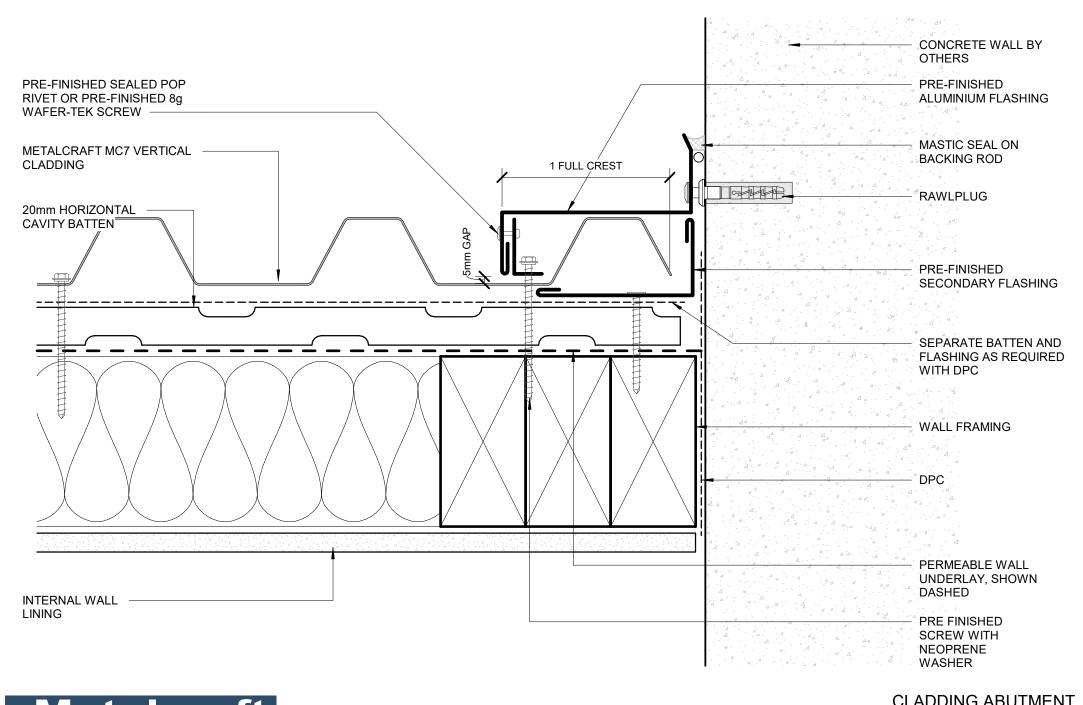
SOAKER FLASHING





DISCLAIMER: All details are to be used for indicative purposes only and the designer should consult both the MRM code of practice version 3.0 / 2022, E2 and all other relevant building codes Details of the supporting mechanisms are indicative only. Compliance of the supporting mechanisms is the responsibility of the designer. Construction detail can vary for wall cladding. The underlay is detailed as a single line for simplicity and is indicative only. Building paper type and method of installation should

	Metcom 7	Rev. 1.0	RESIDENTIAL	/ERTICAL CLADDING
4	Reference RVMC7	Date JAN 2023	Scale 1 : 2	Sheet <b>B 13 / 18</b>

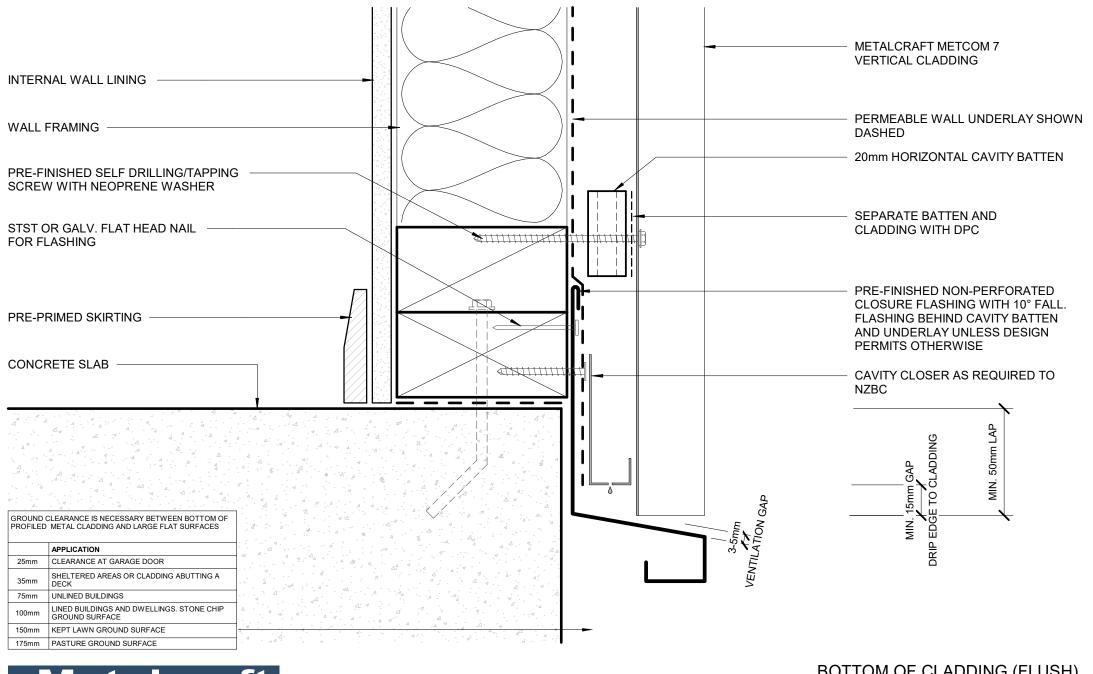


Reference RVMC7

## www.metalcraftgroup.co.nz

DISCLAIMER: All details are to be used for indicative purposes only and the designer should consult both the MRM code of practice version 3.0 / 2022, E2 and all other relevant building codes Details of the supporting mechanisms are indicative only. Compliance of the supporting mechanisms is the responsibility of the designer. Construction detail can vary for wall cladding. The underlay is detailed as a single line for simplicity and is indicative only. Building paper type and method of installation should

	Rev. 1.0	RESIDENTIA	L VERTICAL CLADDING
,	Date JAN 2023	Scale 1 : 2	Sheet <b>B 14 / 18</b>

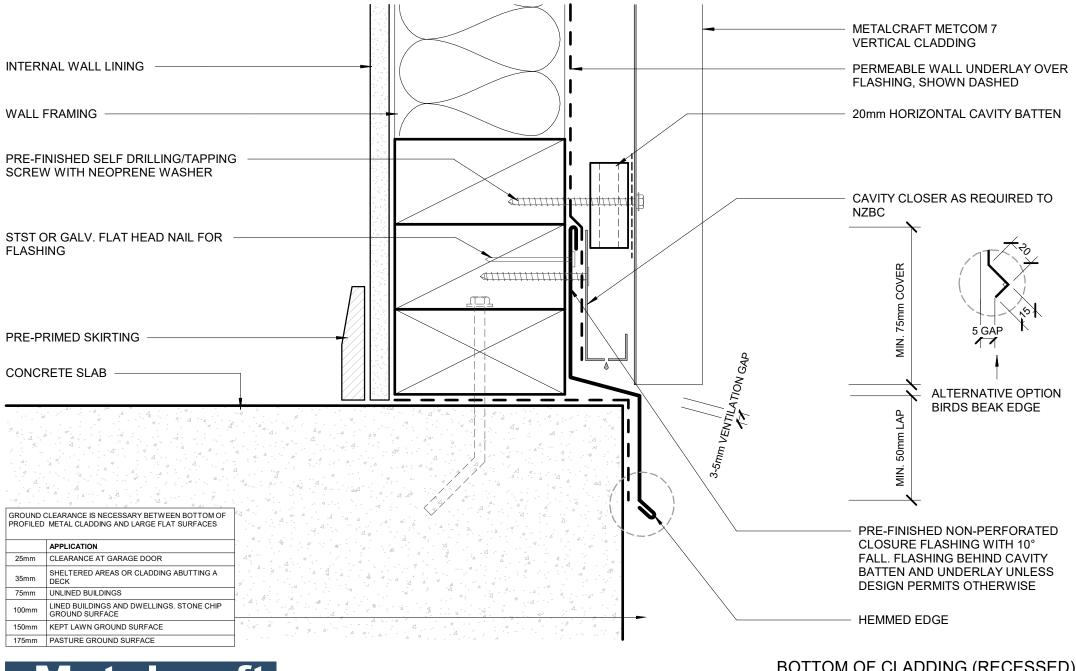




DISCLAIMER: All details are to be used for indicative purposes only and the designer should consult both the MRM code of practice version 3.0 / 2022, E2 and all other relevant building codes Details of the supporting mechanisms are indicative only. Compliance of the supporting mechanisms is

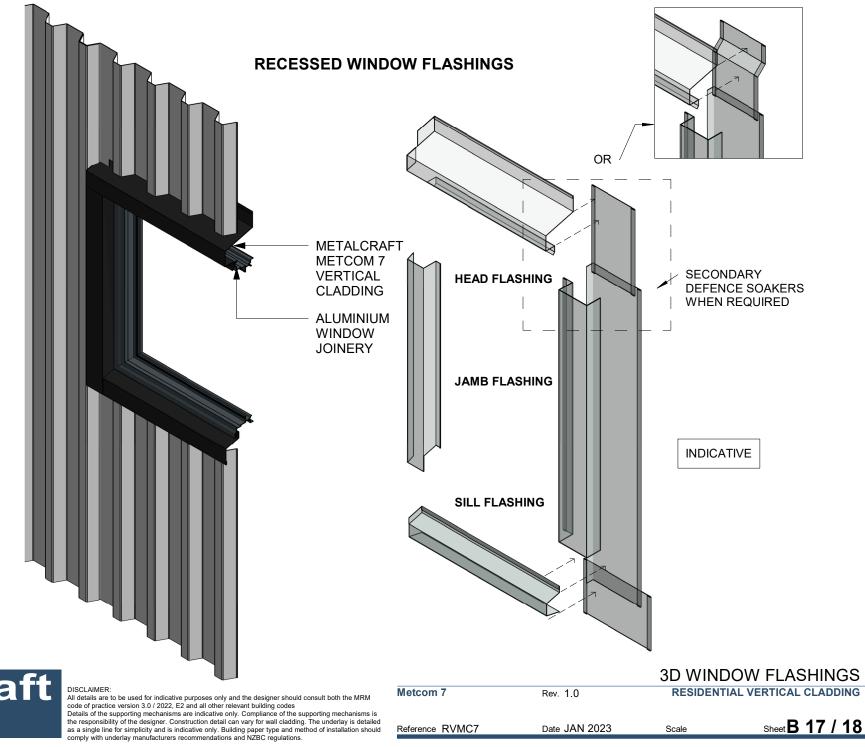
the responsibility of the designer. Construction detail can vary for wall cladding. The underlay is detailed as a single line for simplicity and is indicative only. Building paper type and method of installation should comply with underlay manufacturers recommendations and NZBC regulations.

	DOTI		
Metcom 7	Rev. 1.0	RESIDENTIAL VERTICAL CLADDING	
Reference RVMC7	Date JAN 2023	Scale 1 : 2	Sheet <b>B 15 / 18</b>

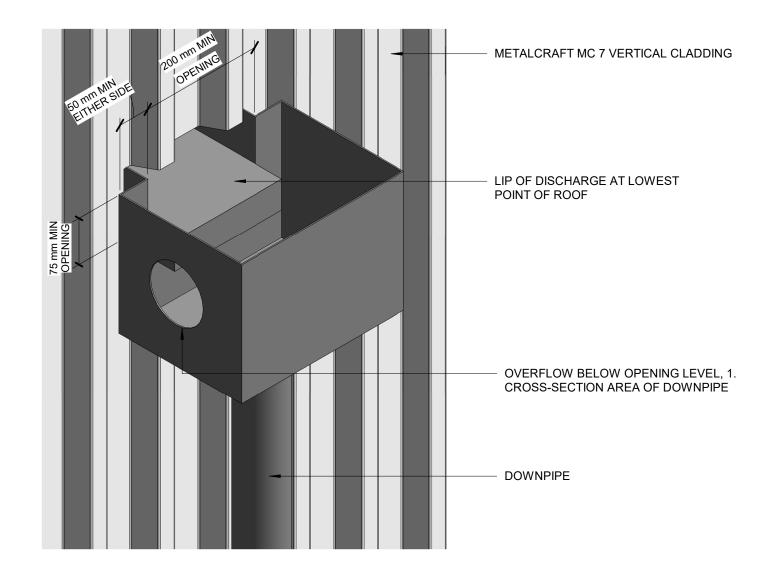




	Dorrom			
Metcom 7	Rev. 1.0	RESIDENTIA	RESIDENTIAL VERTICAL CLADDING	
Reference RVMC7	Date JAN 2023	Scale 1 : 2	Sheet <b>B 16 / 18</b>	



Metalcraft Roofing www.metalcraftgroup.co.nz





		3D R.	AINWATER HEAD
Metcom 7	Rev. 1.0	RESIDENTIAL VERTICAL CLADDING	
Reference RVMC7	Date JAN 2023	Scale	Sheet <b>B</b> 18 / 18