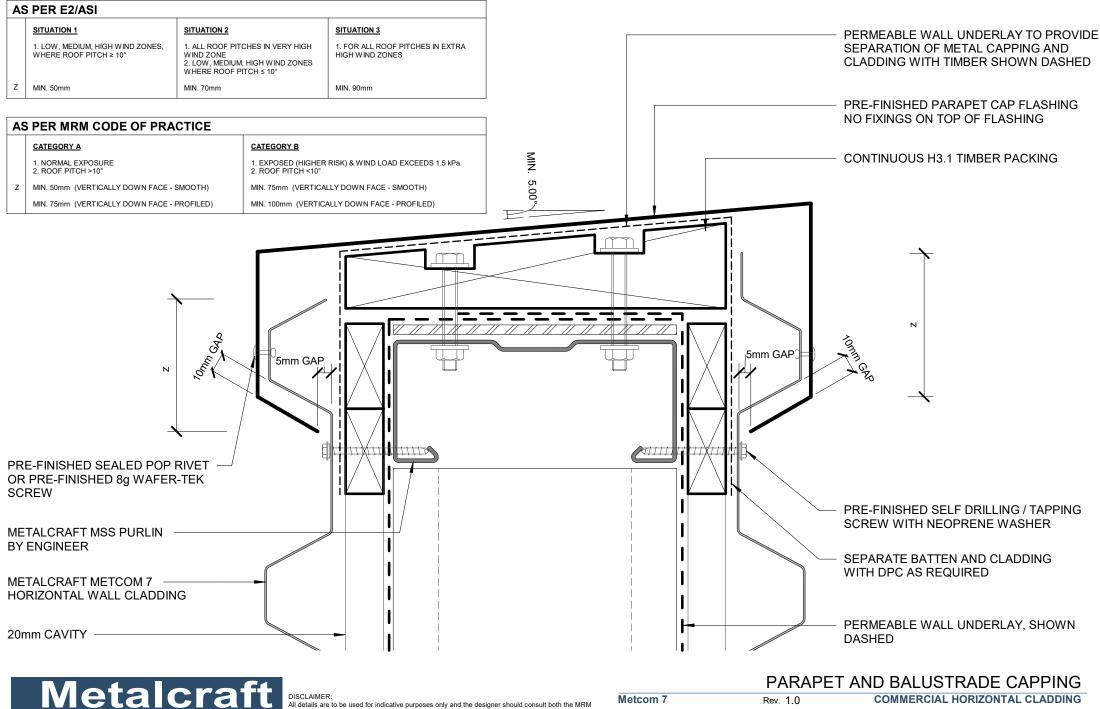
Metcom 7

COMMERCIAL HORIZONTAL CLADDING

DETAIL LIST		Revision	<u>Date</u>
F 00 / 20	COVER SHEET		
F 01 / 20	PARAPET AND BALUSTRADE CAPPING	1.0	JAN 2023
F 02 / 20	SCUPPER W/ RAINWATER HEAD	1.0	JAN 2023
F 03 / 20	SOFFIT	1.0	JAN 2023
F 04 / 20	WINDOW HEAD	1.0	JAN 2023
F 05 / 20	WINDOW SILL	1.0	JAN 2023
F 06 / 20	WINDOW JAMB	1.0	JAN 2023
F 07 / 20	METERBOX HEAD	1.0	JAN 2023
F 08 / 20	METERBOX SILL	1.0	JAN 2023
F 09 / 20	METERBOX JAMB	1.0	JAN 2023
F 10 / 20	INTERNAL CORNER 01	1.0	JAN 2023
F 11 / 20	INTERNAL CORNER 02	1.0	JAN 2023
F 12 / 20	EXTERNAL CORNER 01	1.0	JAN 2023
F 13 / 20	EXTERNAL CORNER 02	1.0	JAN 2023
F 14 / 20	SOAKER FLASHING	1.0	JAN 2023
F 15 / 20	CHANGE IN CLADDING	1.0	JAN 2023
F 16 / 20	CLADDING ABUTMENT	1.0	JAN 2023
F 17 / 20	BOTTOM OF CLADDING (FLUSH)	1.0	JAN 2023
F 18 / 20	BOTTOM OF CLADDING (RECESSED)	1.0	JAN 2023
F 19 / 20	3D WINDOW FLASHINGS	1.0	JAN 2023
F 20 / 20	3D RAINWATER HEAD	1.0	JAN 2023



CHMC7



Sheet F 01 / 20

Date JAN 2023

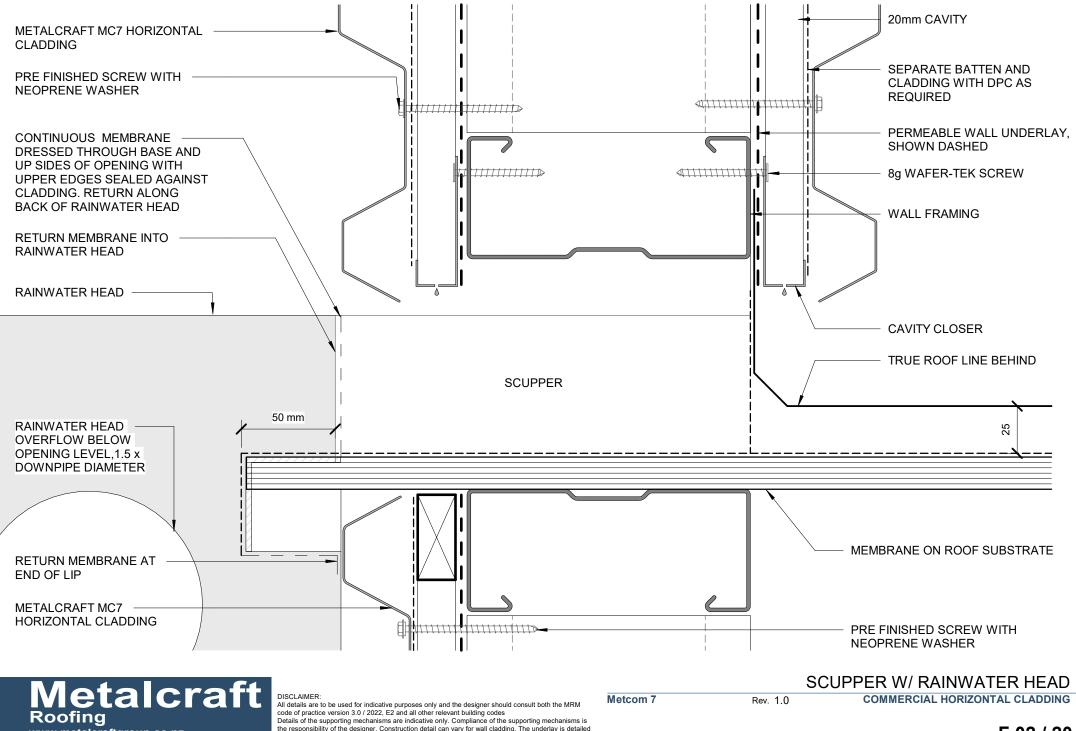
Reference CHMC7

Scale 1:2

DISCLAIMER: All details are to be used for indicative purposes only and the designer should consult both the MRM code of practice version 3.0 / 2022, E2 and all other relevant building codes Details of the supporting mechanisms are indicative only. Compliance of the supporting mechanisms is the responsibility of the designer. Construction detail can vary for wall cladding. The underlay is detailed as a single line for simplicity and is indicative only. Building paper type and method of installation should comply with underlay manufacturers recommendations and NZBC regulations.

Roofing

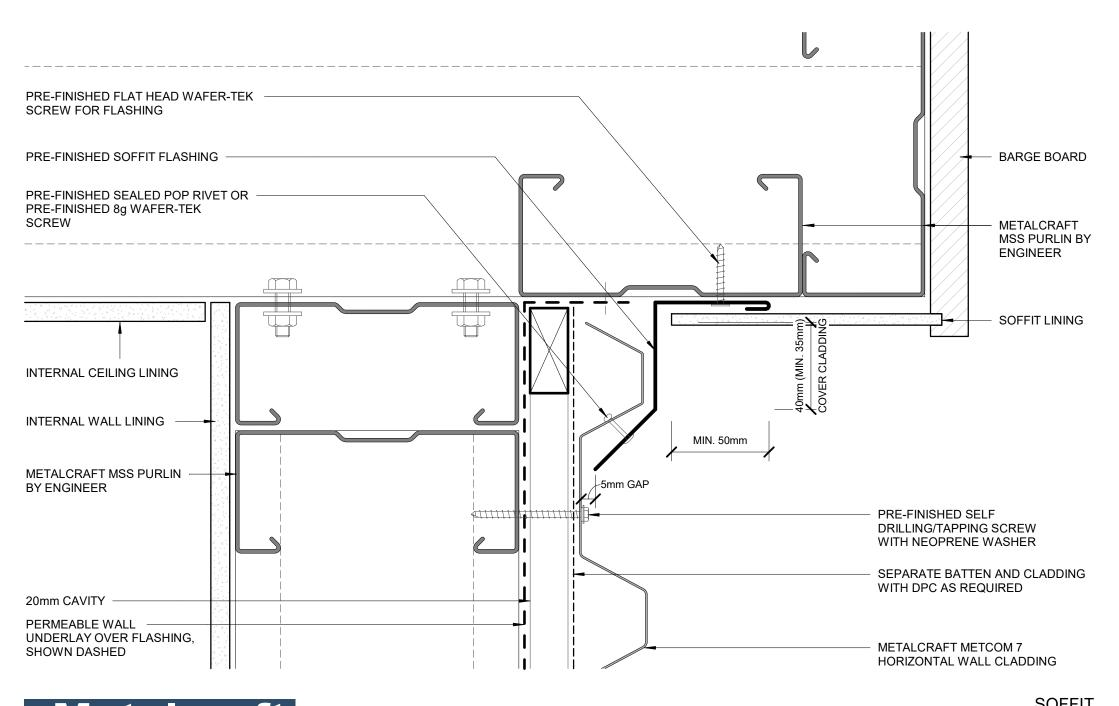
www.metalcraftgroup.co.nz



the responsibility of the designer. Construction detail can vary for wall cladding. The underlay is detailed as a single line for simplicity and is indicative only. Building paper type and method of installation should comply with underlay manufacturers recommendations and NZBC regulations.

www.metalcraftgroup.co.nz

metcom /	Rev. 1.0		URIZONTAL CLADDING
Reference CHMC7	Date JAN 2023	Scale 1 : 2	Sheet F 02 / 20

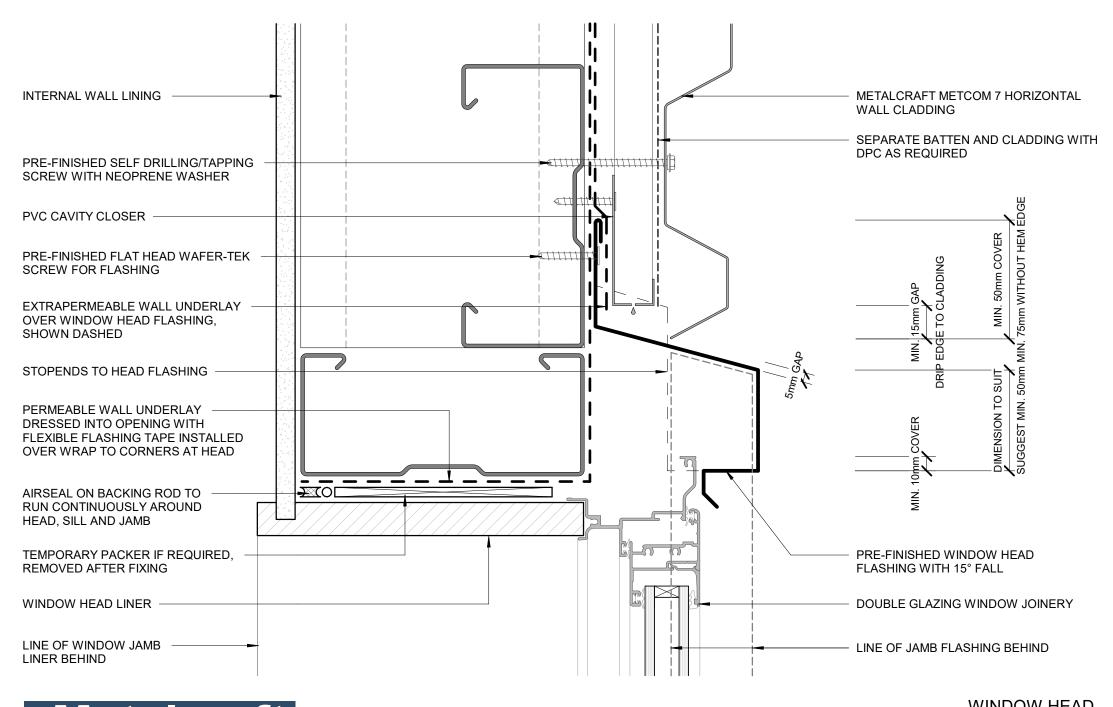




DISCLAIMER: All details are to be used for indicative purposes only and the designer should consult both the MRM code of practice version 3.0 / 2022, E2 and all other relevant building codes Details of the supporting mechanisms are indicative only. Compliance of the supporting mechanisms is the resonability of the designer. Construction detail can vary for wall cladding. The underlay is detailed

the responsibility of the designer. Construction detail can vary for wall cladding. The underlay is detailed as a single line for simplicity and is indicative only. Building paper type and method of installation should comply with underlay manufacturers recommendations and NZBC regulations.

			001111
Metcom 7	Rev. 1.0	COMMERCIAL H	IORIZONTAL CLADDING
Reference CHMC7	Date JAN 2023	Scale 1 : 2	Sheet F 03 / 20

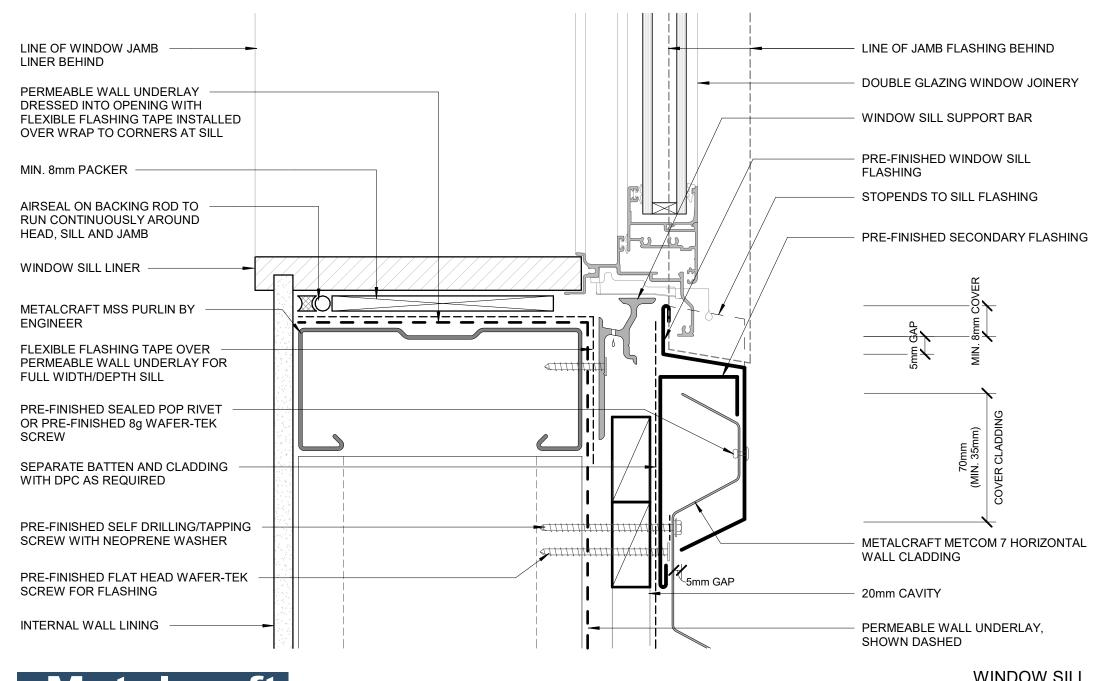


Metalcraft Roofing www.metalcraftgroup.co.nz

DISCLAIMER: All details are to be used for indicative purposes only and the designer should consult both the MRM code of practice version 3.0 / 2022, E2 and all other relevant building codes Details of the superstime mechanisms is indicative only. Compliance of the supporting mechanisms is

Details of the supporting mechanisms are indicative only. Compliance of the supporting mechanisms is the responsibility of the designer. Construction detail can vary for wall cladding. The underlay is detailed as a single line for simplicity and is indicative only. Building paper type and method of installation should comply with underlay manufacturers recommendations and NZBC regulations.

Metcom 7	Rev. 1.0		ORIZONTAL CLADDING
Reference CHMC7	Date JAN 2023	Scale 1 : 2	Sheet F 04 / 20

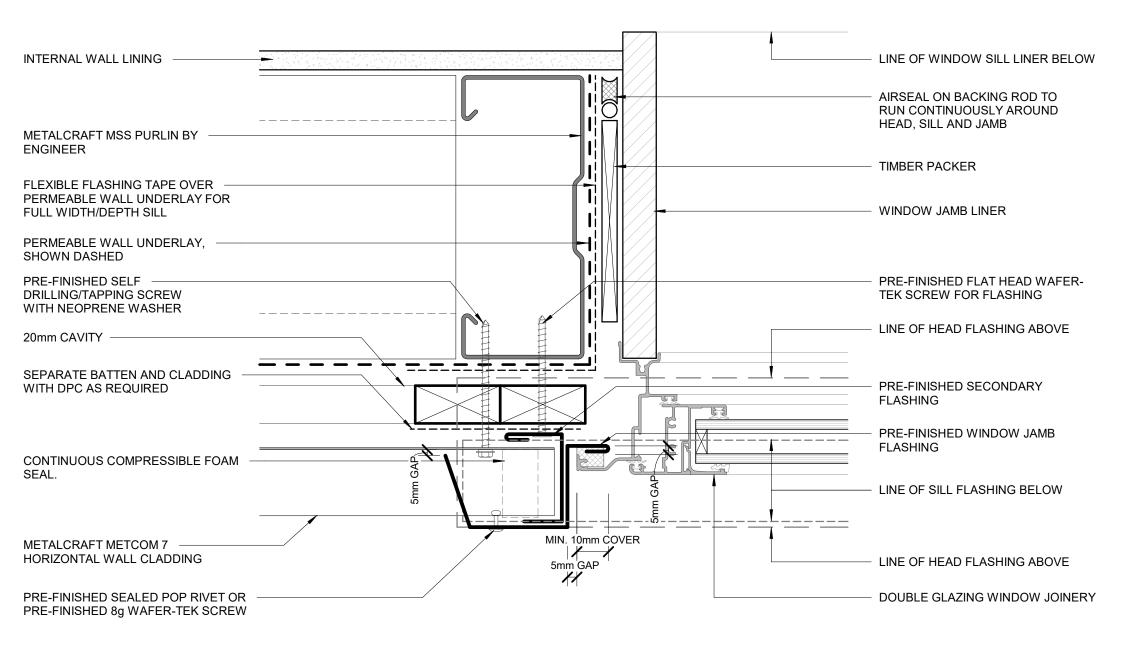


Metalcraft Roofing www.metalcraftgroup.co.nz

DISCLAIMER: All details are to be used for indicative purposes only and the designer should consult both the MRM code of practice version 3.0 / 2022, E2 and all other relevant building codes Details of the supporting mechanisms are indicative only. Compliance of the supporting mechanisms is

Details of the supporting mechanisms are minimative for mixing and any source of the supporting mechanisms is a the responsibility of the designer. Construction detail can vary for wall cladding. The underlay is detailed as a single line for simplicity and is indicative only. Building paper type and method of installation should comply with underlay manufacturers recommendations and NZBC regulations.

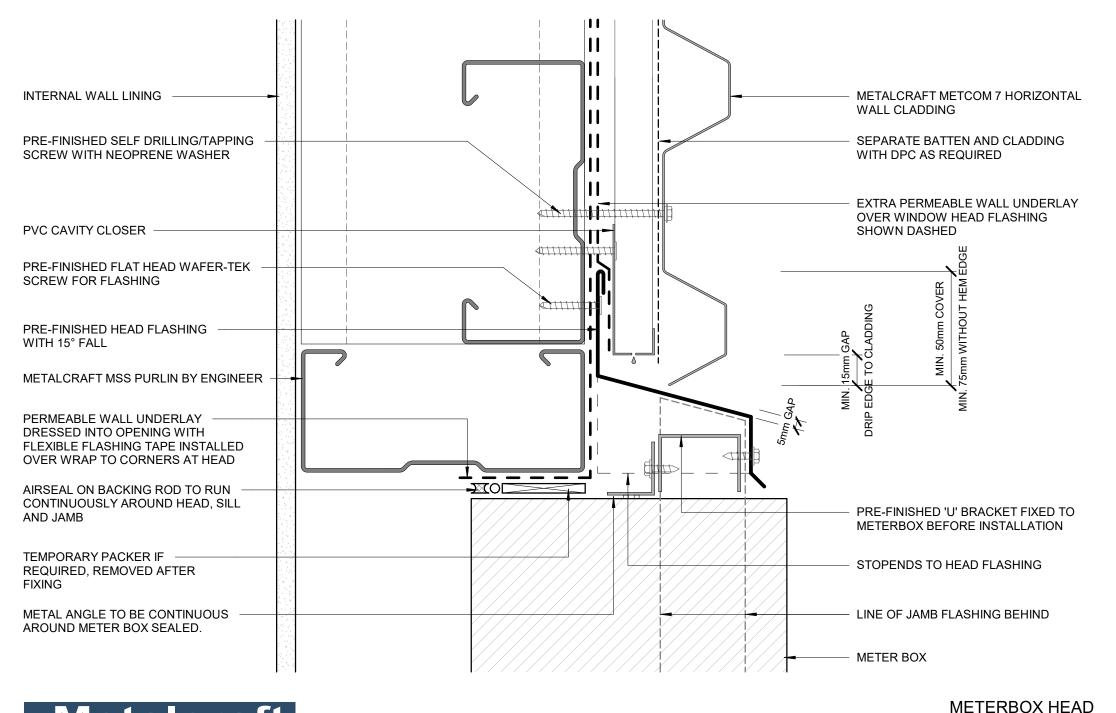
Metcom 7	Rev. 1.0	COMMERCIAL H	ORIZONTAL CLADDING
Reference CHMC7	Date JAN 2023	Scale 1 : 2	Sheet F 05 / 20





Metcom 7	Rev. 1.0	COMMERCIAL H	ORIZONTAL CLADDING
Reference CHMC7	Date JAN 2023	Scale 1 : 2	Sheet F 06 / 20

WINDOW JAMB

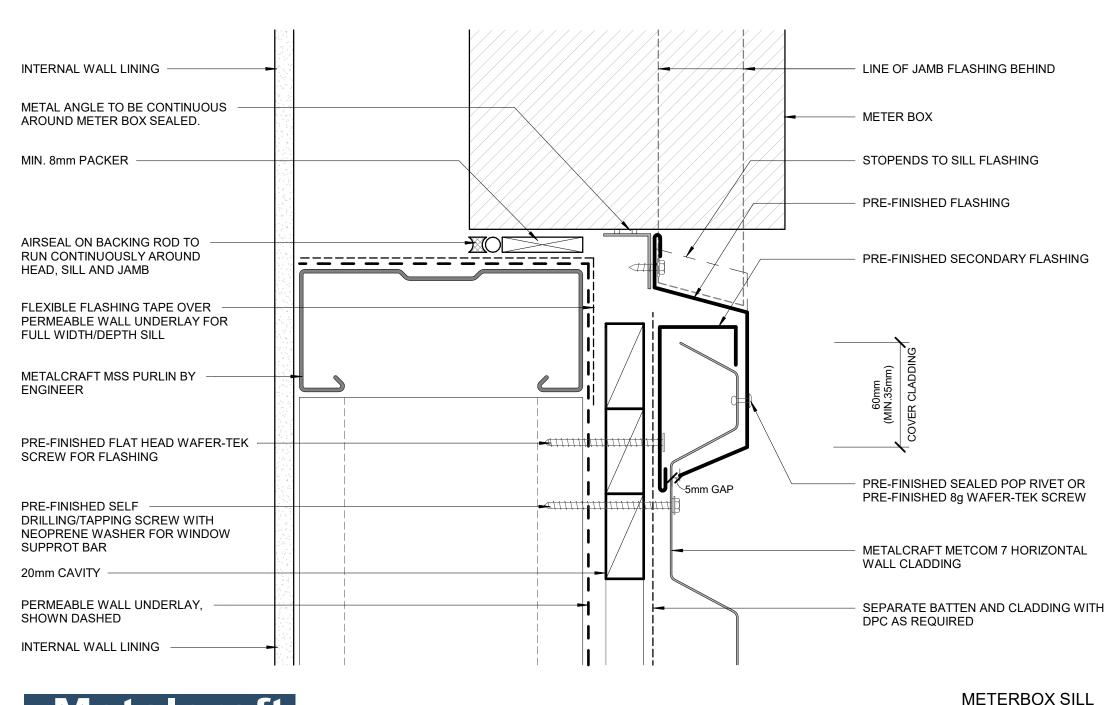




DISCLAIMER: All details are to be used for indicative purposes only and the designer should consult both the MRM code of practice version 3.0 / 2022, E2 and all other relevant building codes Details of the supporting mechanisms are indicative only. Compliance of the supporting mechanisms is the responsibility of the designer. Construction detail can vary for wall cladding. The underlay is detailed as a single line for simplicity and is indicative only. Building paper type and method of installation should

comply with underlay manufacturers recommendations and NZBC regulations.

Metcom 7	Rev. 1.0	COMMERCIAL HORIZONTAL CLADDING	
Reference CHMC7	Date JAN 2023	Scale 1 : 2	Sheet F 07 / 20

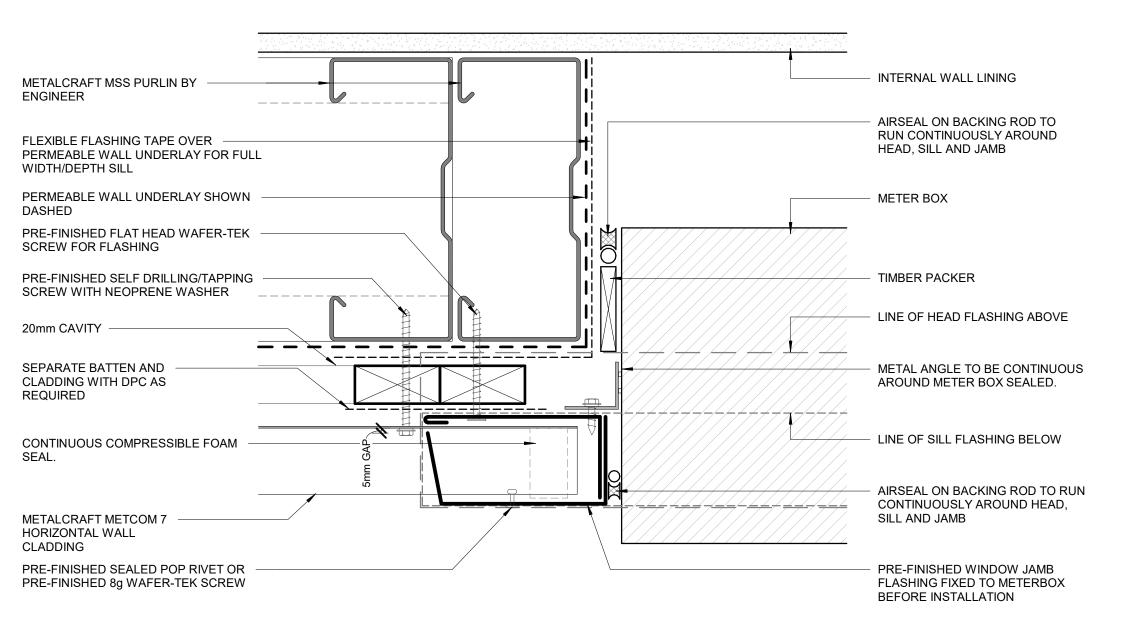




DISCLAIMER: All details are to be used for indicative purposes only and the designer should consult both the MRM code of practice version 3.0 / 2022, E2 and all other relevant building codes Details of the supporting mechanisms are indicative only. Compliance of the supporting mechanisms is

Details of the supporting mechanisms are indicative only. Compliance of the supporting mechanisms is the responsibility of the designer. Construction detail can vary for wall cladding. The underlay is detailed as a single line for simplicity and is indicative only. Building paper type and method of installation should comply with underlay manufacturers recommendations and NZBC regulations.

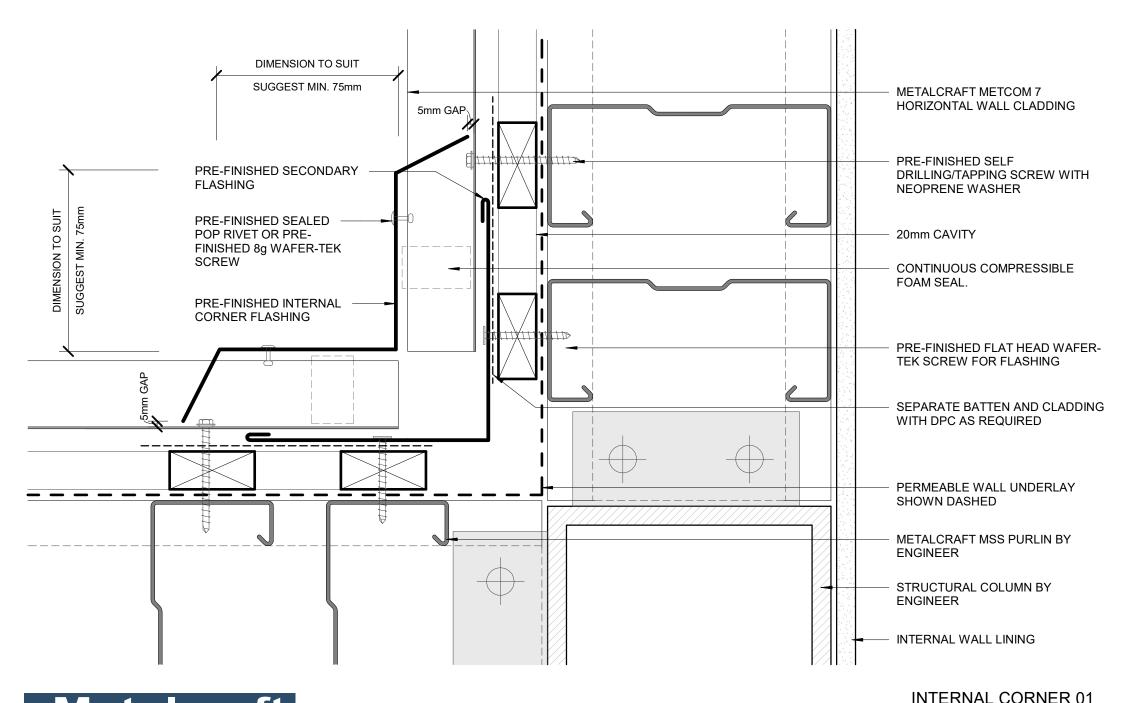
Metcom 7	Rev. 1.0	COMMERCIAL H	IORIZONTAL CLADDING
Reference CHMC7	Date JAN 2023	Scale 1 : 2	Sheet F 08 / 20





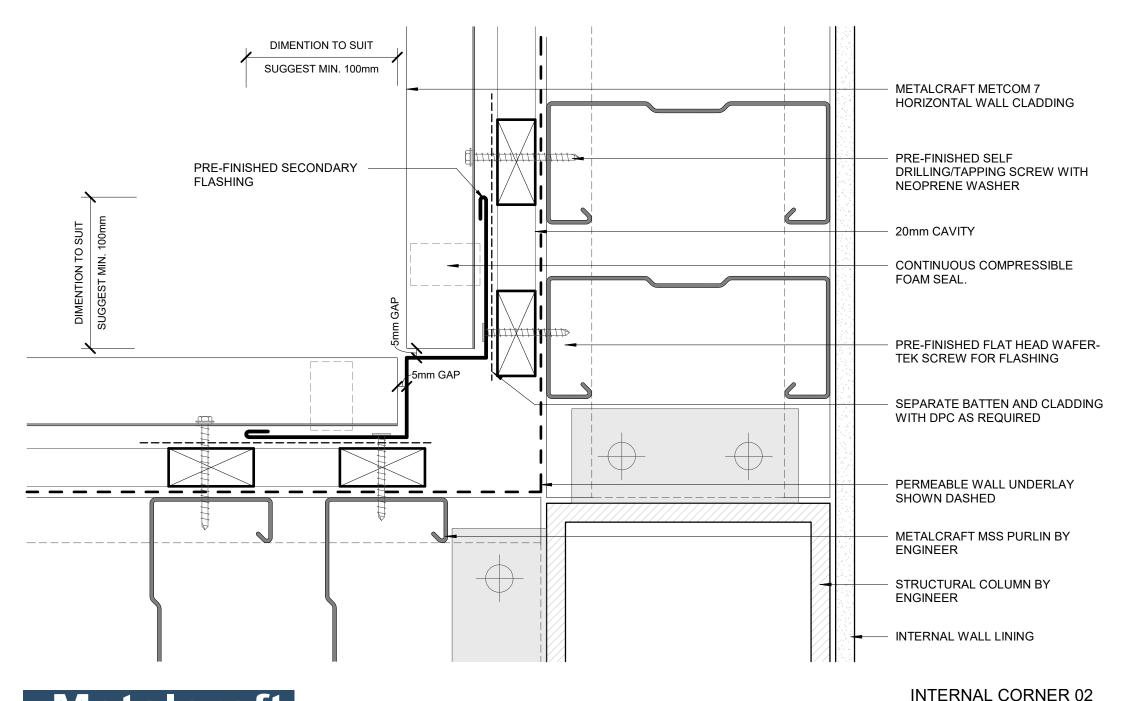
		1415	
Metcom 7	Rev. 1.0	COMMERCIAL H	IORIZONTAL CLADDING
Reference CHMC7	Date JAN 2023	Scale 1 : 2	Sheet F 09 / 20

METERBOX JAMB



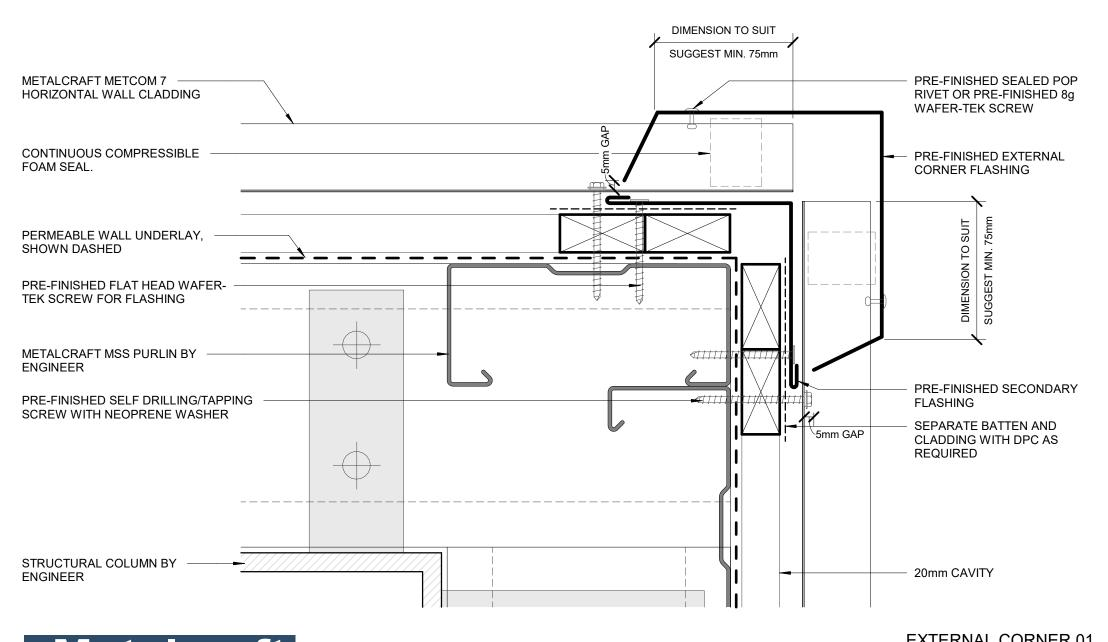


Metcom 7	Rev. 1.0	COMMERCIAL H	ORIZONTAL CLADDING
Reference CHMC7	Date JAN 2023	Scale 1 : 2	Sheet F 10 / 20



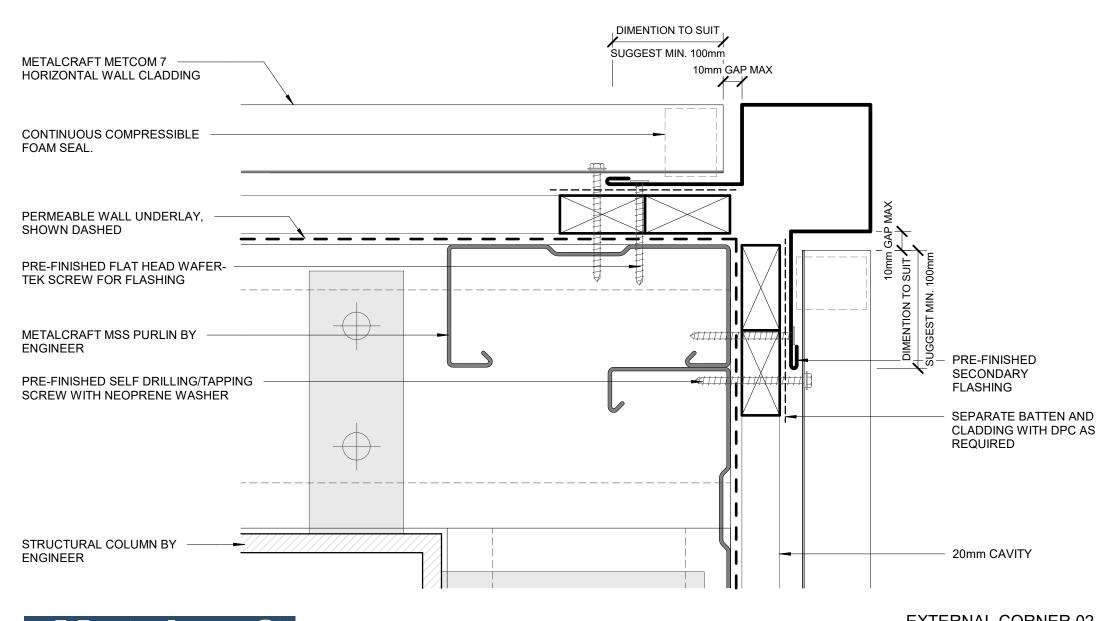
Metalcraft Roofing www.metalcraftgroup.co.nz

Metcom 7	Rev. 1.0	COMMERCIAL HORIZONTAL CLADDING		
Reference CHMC7	Date JAN 2023	Scale 1 : 2	Sheet F 11 / 20	



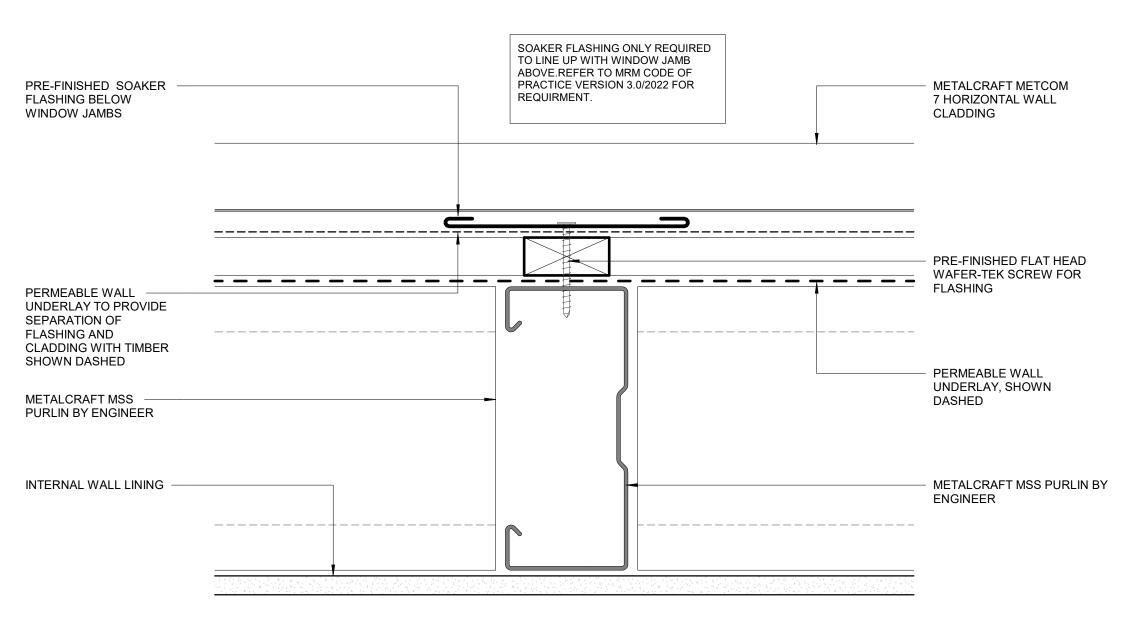


Metcom 7	Rev. 1.0	COMMERCIAL H	ORIZONTAL CLADDING
Reference CHMC7	Date JAN 2023	Scale 1 : 2	Sheet F 12 / 20





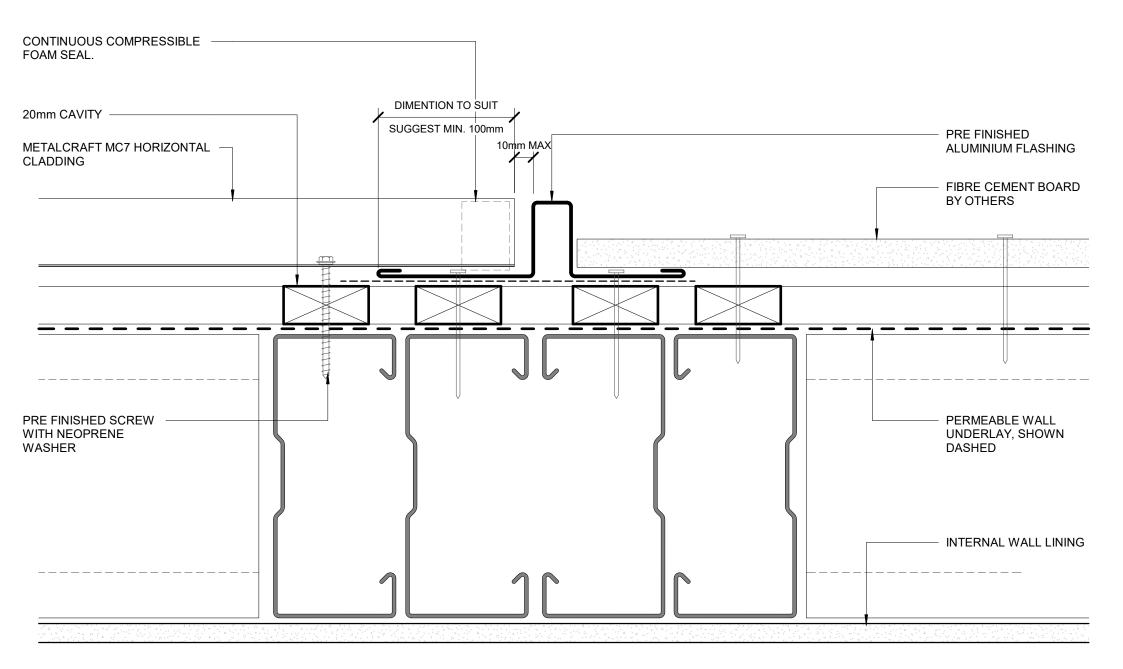
Metcom 7	Rev. 1.0	COMMERCIAL H	ORIZONTAL CLADDING
Reference CHMC7	Date JAN 2023	Scale 1:2	Sheet F 13 / 20





Metcom 7	Rev. 1.0	COMMERCIAL H	IORIZONTAL CLADDING
Reference CHMC7	Date JAN 2023	Scale 1 : 2	Sheet F 14 / 20

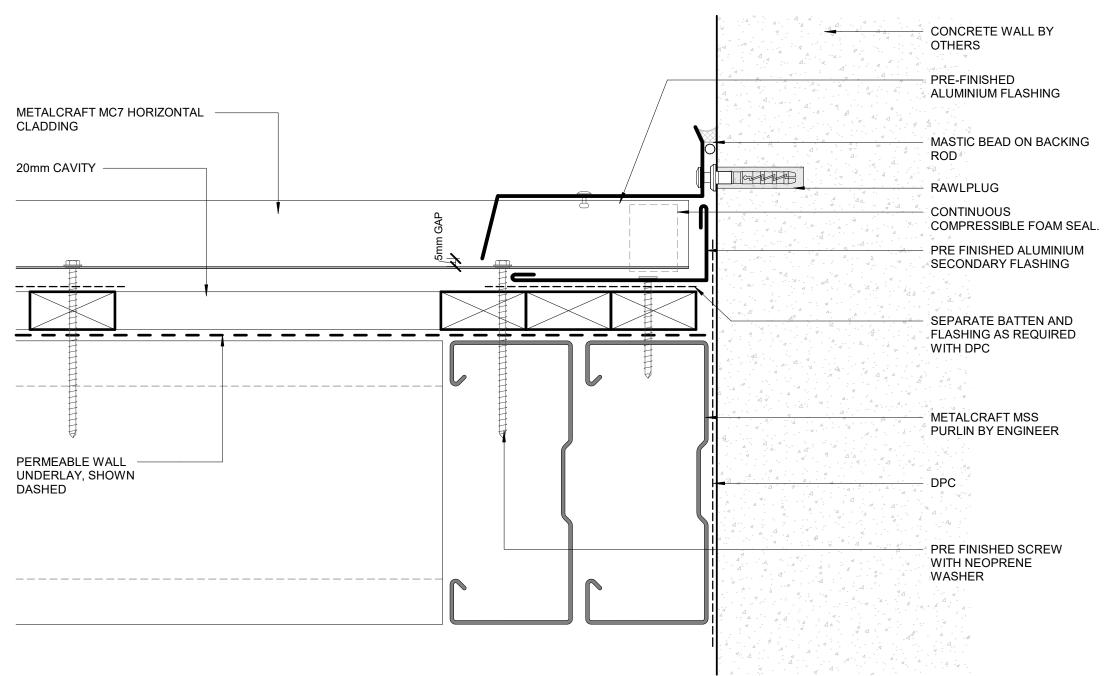
SOAKER FLASHING





Metcom 7	Rev. 1.0	COMMERCIAL HORIZONTAL CLADDING	
Reference CHMC7	Date JAN 2023	Scale 1 : 2	Sheet F 15 / 20

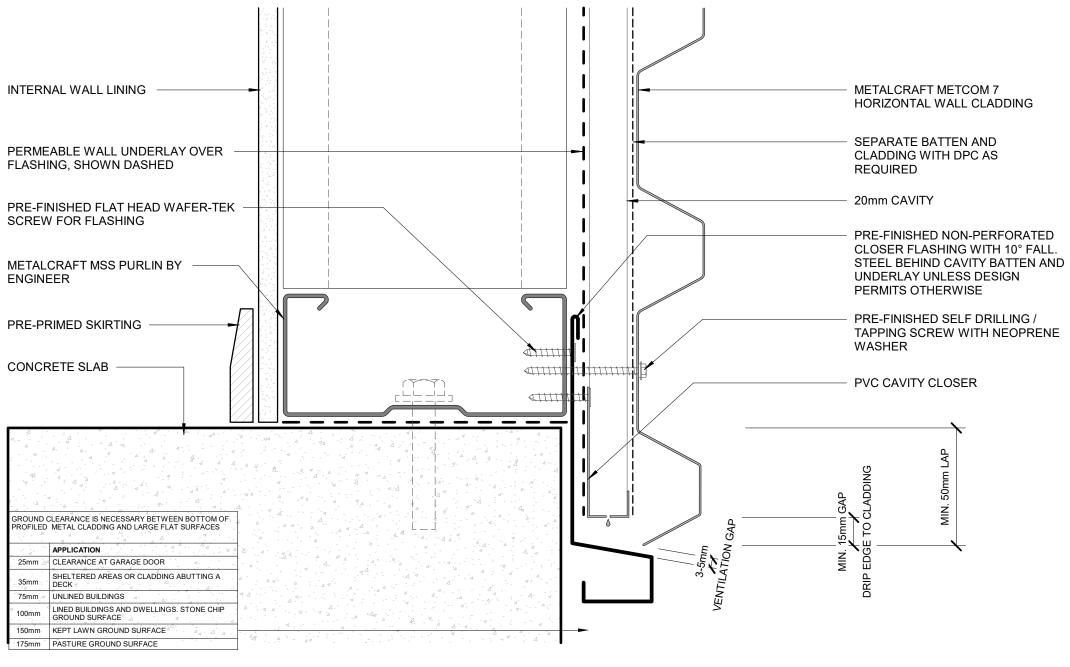
CHANGE IN CLADDING



CLADDING ABUTMENT

www.metalcraftgroup.co.nz

Metcom 7	Rev. 1.0	COMMERCIAL HORIZONTAL CLADDING	
Reference CHMC7	Date JAN 2023	Scale 1 : 2	Sheet F 16 / 20



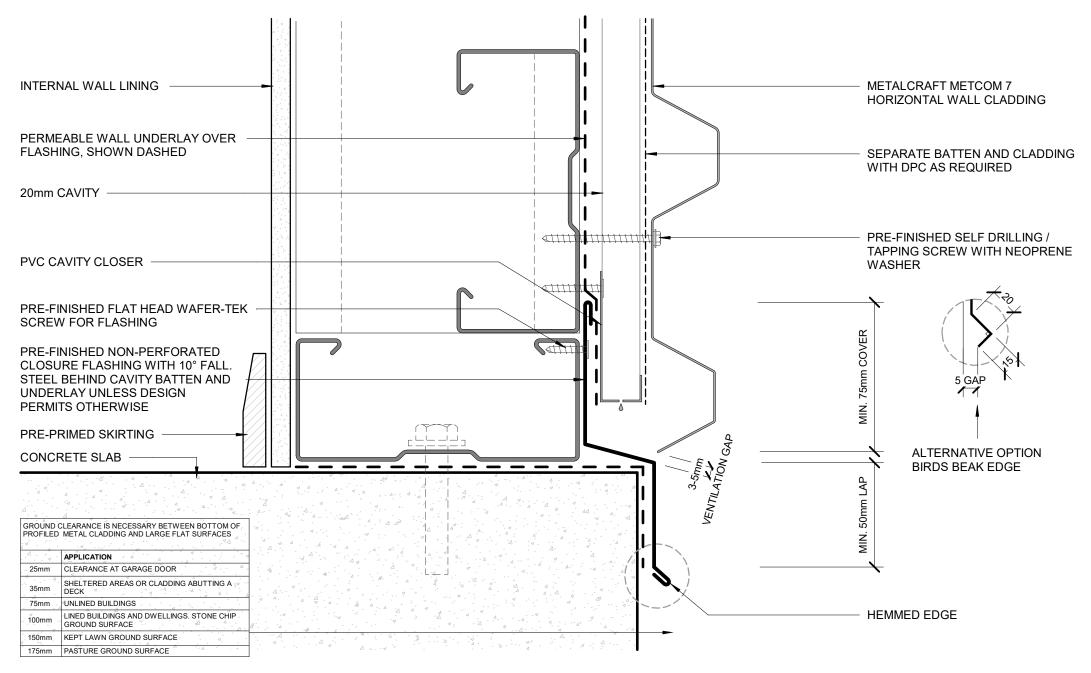
Metalcraft Roofing www.metalcraftgroup.co.nz

DISCLAIMER: All details are to be used for indicative purposes only and the designer should consult both the MRM code of practice version 3.0 / 2022, E2 and all other relevant building codes Details of the supporting mechanisms are indicative only. Compliance of the supporting mechanisms is the responsibility of the designer. Construction detail can vary for wall cladding. The underlay is detailed as a single line for simplicity and is indicative only. Building paper type and method of installation should

comply with underlay manufacturers recommendations and NZBC regulations.

COMMERCIAL HORIZONTAL CLADDING

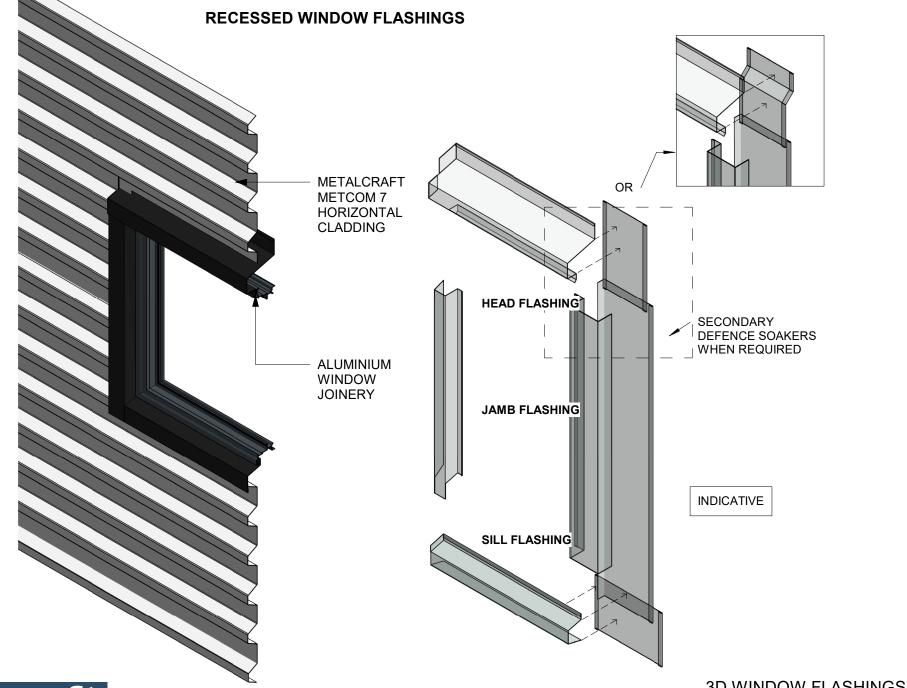
Metcom 7	Rev. 1.0	COMMERCIAL HORIZONTAL CLADDING		
Reference CHMC7	Date JAN 2023	Scale 1 : 2	Sheet F 17 / 20	





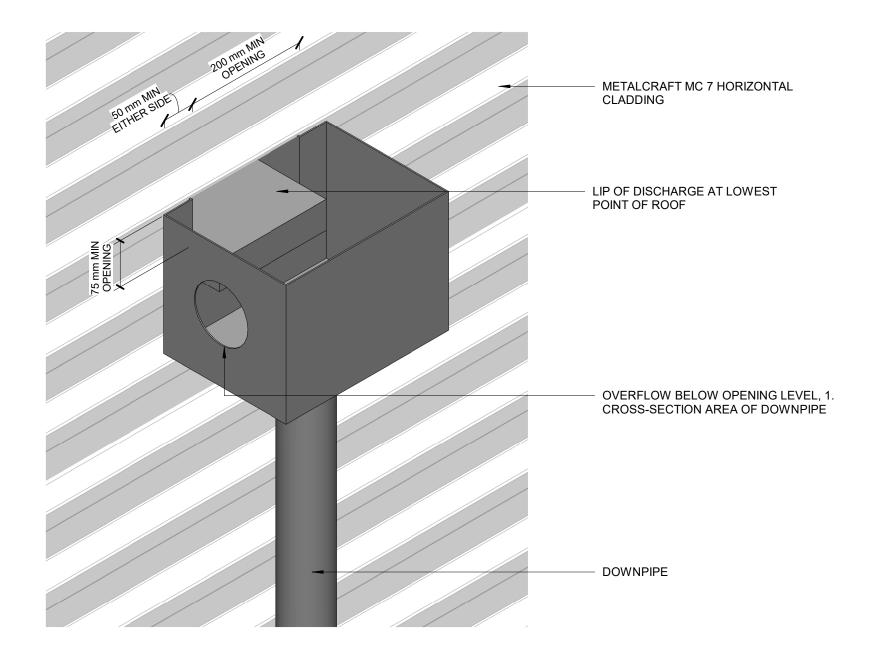
BOTTOM	OF CLADDING (RECESSED)
1.0	

Metcom 7	Rev. 1.0	COMMERCIAL HORIZONTAL CLADDING		
Reference CHMC7	Date JAN 2023	Scale 1 : 2	Sheet F 18 / 20	





			JOW FLASHINGS
Metcom 7	Rev. 1.0	COMMERCIAL	HORIZONTAL CLADDING
Reference CHMC7	Date JAN 2023	Scale	Sheet F 19 / 20





		3D RAINWATER HEAD		
Metcom 7 Rev. 1.0		COMMERCIAL HORIZONTAL CLADDING		
Reference CHMC7	Date JAN 2023	Scale	Sheet F 20 / 20	