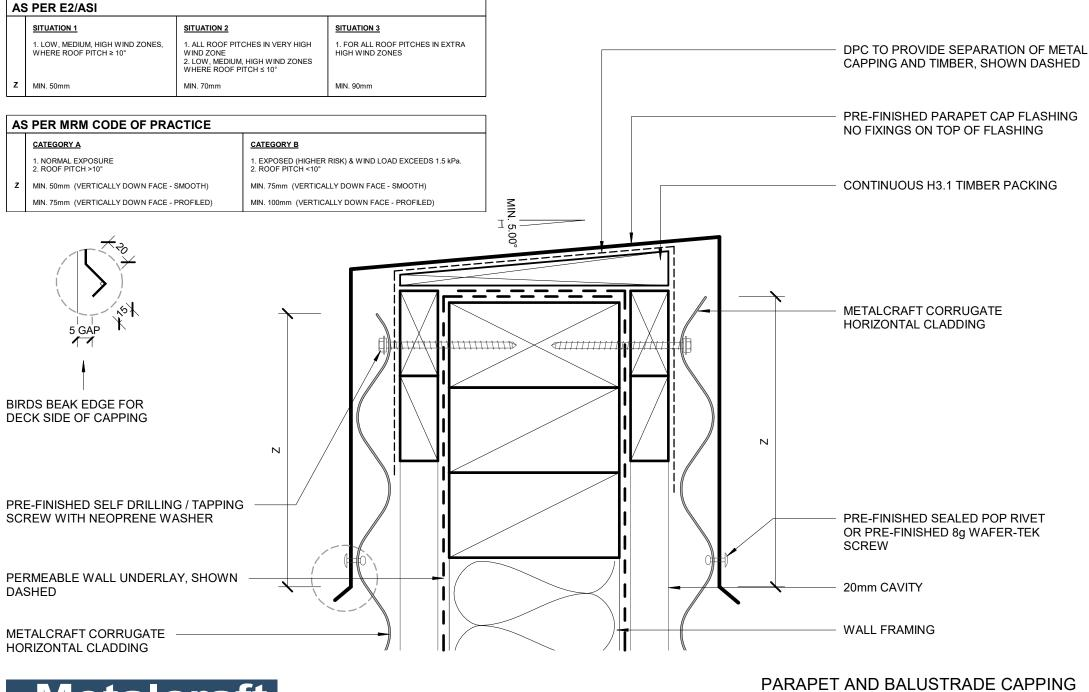
Corrugate

RESIDENTIAL HORIZONTAL CLADDING

DETAIL LIST		Revision	<u>Date</u>
D 00 / 21	COVER SHEET		
D 01 / 21	PARAPET AND BALUSTRADE CAPPING	1.0	JAN 2023
D 02 / 21	SCUPPER W/ RAINWATER HEAD	1.0	JAN 2023
D 03 / 21	SOFFIT	1.0	JAN 2023
D 04 / 21	WINDOW HEAD	1.0	JAN 2023
D 05 / 21	WINDOW SILL	1.0	JAN 2023
D 06 / 21	WINDOW JAMB	1.0	JAN 2023
D 07 / 21	METERBOX HEAD	1.0	JAN 2023
D 08 / 21	METERBOX SILL	1.0	JAN 2023
D 09 / 21	METERBOX JAMB	1.0	JAN 2023
D 10 / 21	INTERNAL CORNER 01	1.0	JAN 2023
D 11 / 21	INTERNAL CORNER 02	1.0	JAN 2023
D 12 / 21	EXTERNAL CORNER 01	1.0	JAN 2023
D 14 / 21	EXTERNAL CORNER 02	1.0	JAN 2023
D 15 / 21	SOAKER FLASHING	1.0	JAN 2023
D 16 / 21	CHANGE IN CLADDING	1.0	JAN 2023
D 17 / 21	CLADDING ABUTMENT	1.0	JAN 2023
D 18 / 21	BOTTOM OF CLADDING (FLUSH)	1.0	JAN 2023
D 19 / 21	BOTTOM OF CLADDING (RECESSED)	1.0	JAN 2023
D 20 / 21	3D WINDOW FLASHINGS	1.0	JAN 2023
D 21 / 21	3D RAINWATER HEAD	1.0	JAN 2023









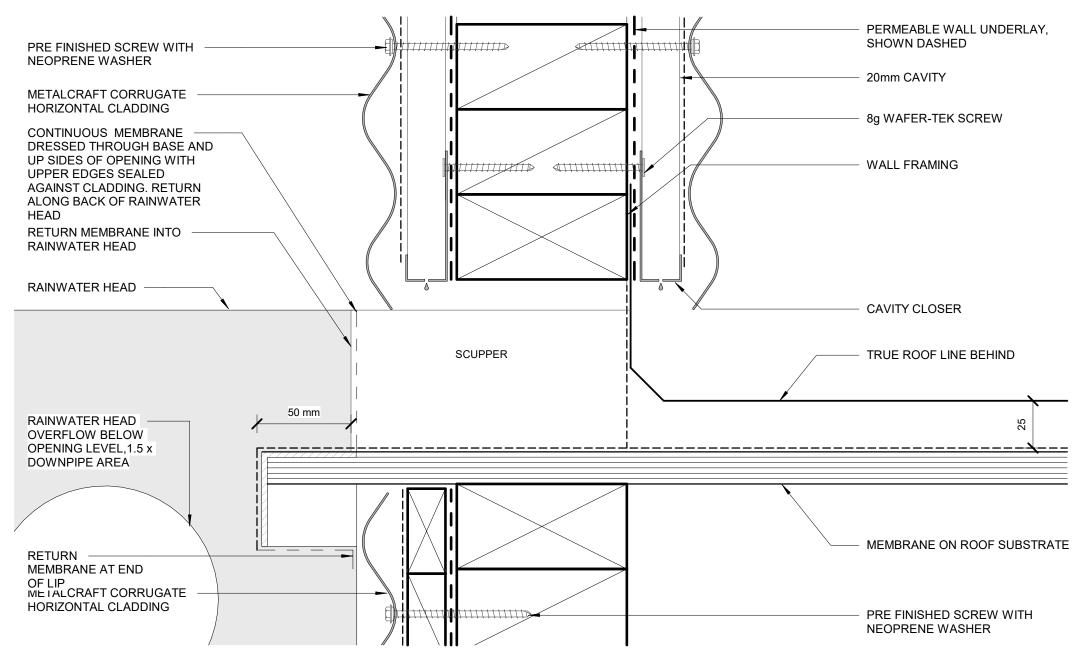
DISCLAIMER:
All details are to be used for indicative purposes only and the designer should consult both the MRM code of practice version 3.0 / 2022, E2 and all other relevant building codes

Details of the supporting mechanisms are indicative only. Compliance of the supporting mechanisms is the responsibility of the designer. Construction detail can vary for wall cladding. The underlay is detailed as a single line for simplicity and is indicative only. Building paper type and method of installation should comply with underlay manufacturers recommendations and NZBC regulations.

RESIDENTIAL HORIZONTAL CLADDING Corrugate Rev. 1.0

Date JAN 2023 Reference RHCG

Sheet **D** 01 / 21 Scale 1:2



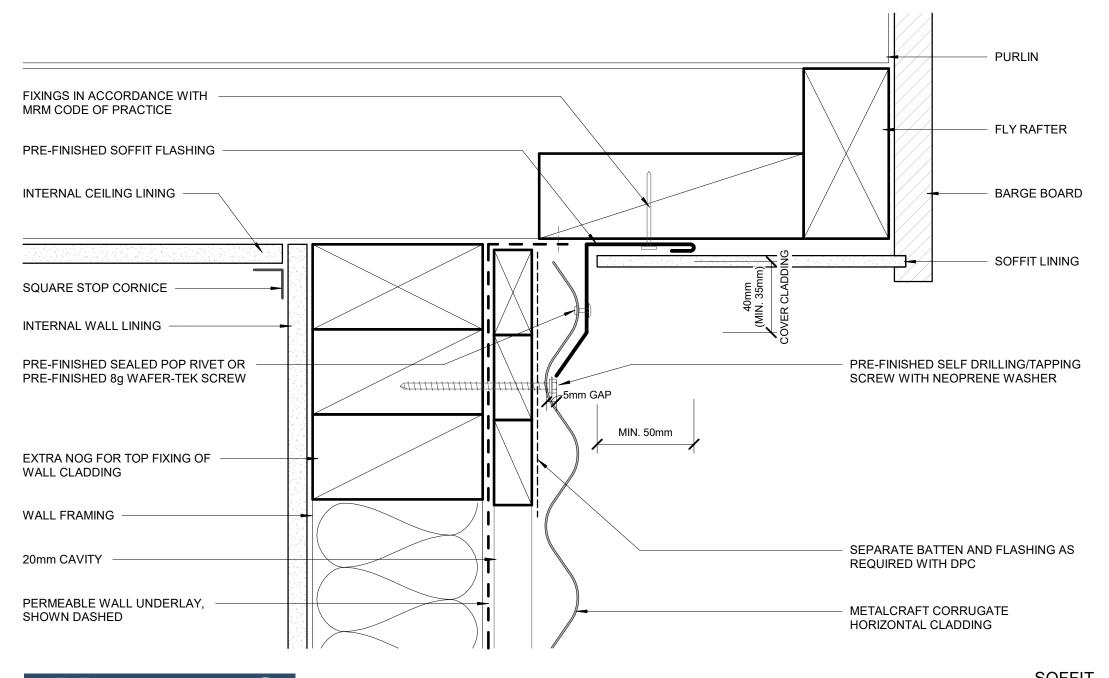
Metalcraft www.metalcraftgroup.co.nz

DISCLAIMER:
All details are to be used for indicative purposes only and the designer should consult both the MRM code of practice version 3.0 / 2022, E2 and all other relevant building codes to be supporting mechanisms are indicative only. Compliance of the supporting mechanisms is the responsibility of the designer. Construction detail can vary for wall cladding. The underlay is detailed as a single line for simplicity and is indicative only. Building paper type and method of installation should comply with underlay manufacturers recommendations and NZBC regulations.

SCUPPER W/ RAINWATER HEAD

Corrugate Rev. 1.0 RESIDENTIAL HORIZONTAL CLADDING

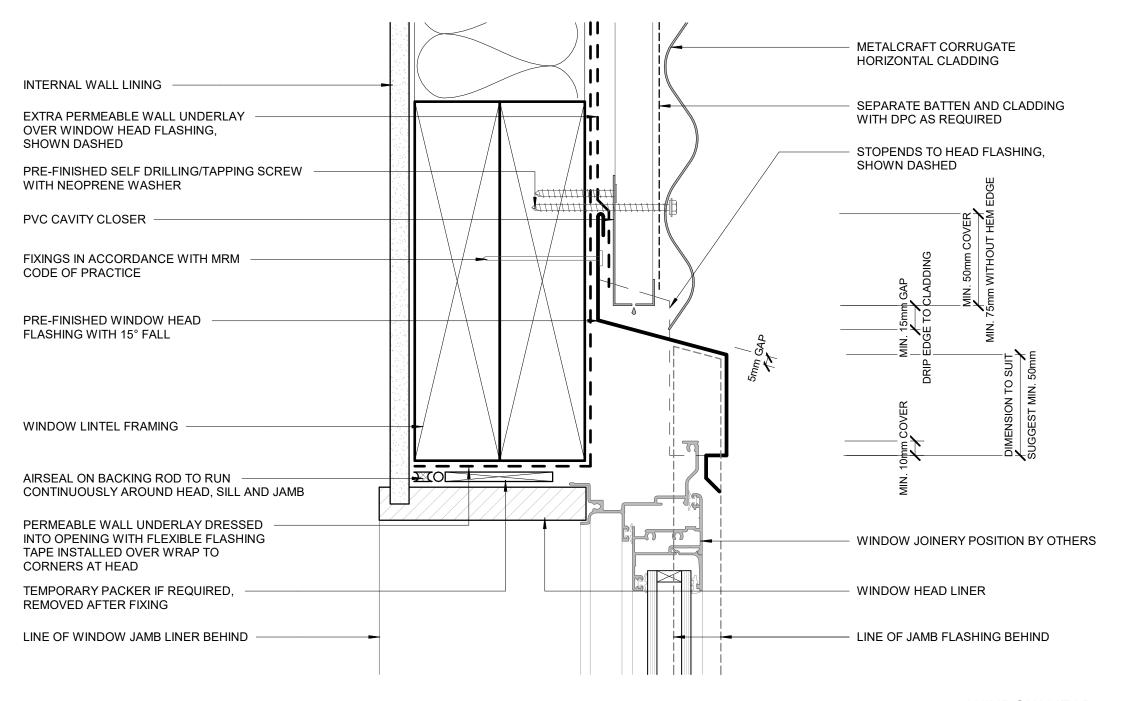
Sheet **D** 02 / 21 Date JAN 2023 Scale 1:2 Reference RHCG





		301111
Corrugate	Rev. 1.0	RESIDENTIAL HORIZONTAL CLADDING

Sheet **D** 03 / 21 Date JAN 2023 Scale 1:2 Reference RHCG





DISCLAIMER:
All details are to be used for indicative purposes only and the designer should consult both the MRM code of practice version 3.0 / 2022, E2 and all other relevant building codes

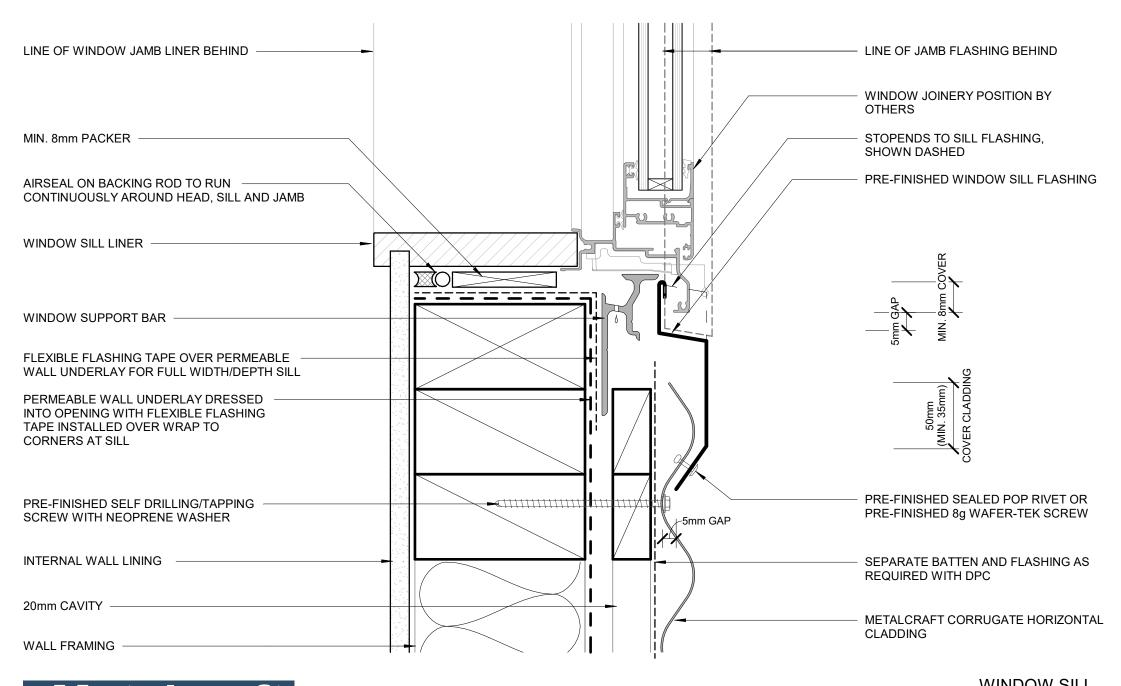
Details of the supporting mechanisms are indicative only. Compliance of the supporting mechanisms is

the responsibility of the designer. Construction detail can vary for wall cladding. The underlay is detailed as a single line for simplicity and is indicative only. Building paper type and method of installation should comply with underlay manufacturers recommendations and NZBC regulations.

WINDOW HEAD Corrugate Rev. 1.0 RESIDENTIAL HORIZONTAL CLADDING

Date JAN 2023 Scale 1:2 Reference RHCG

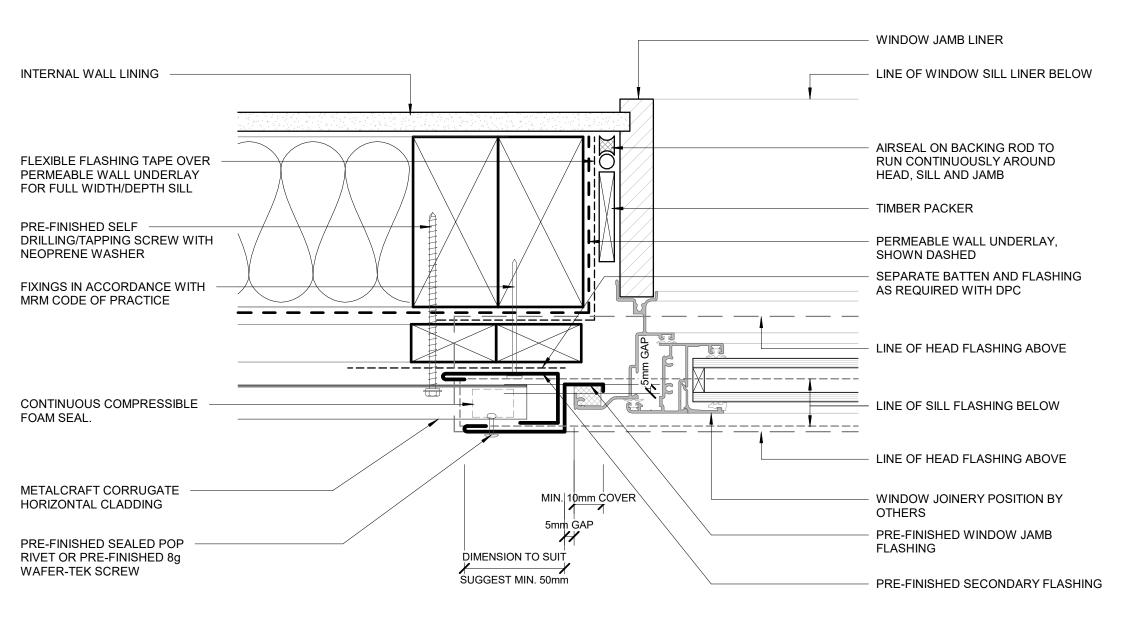
Sheet **D** 04 / 21





		WINDOW SILL
Corrugate	Rev. 1.0	RESIDENTIAL HORIZONTAL CLADDING

Sheet **D** 05 / 21 Date JAN 2023 Scale 1:2 Reference RHCG





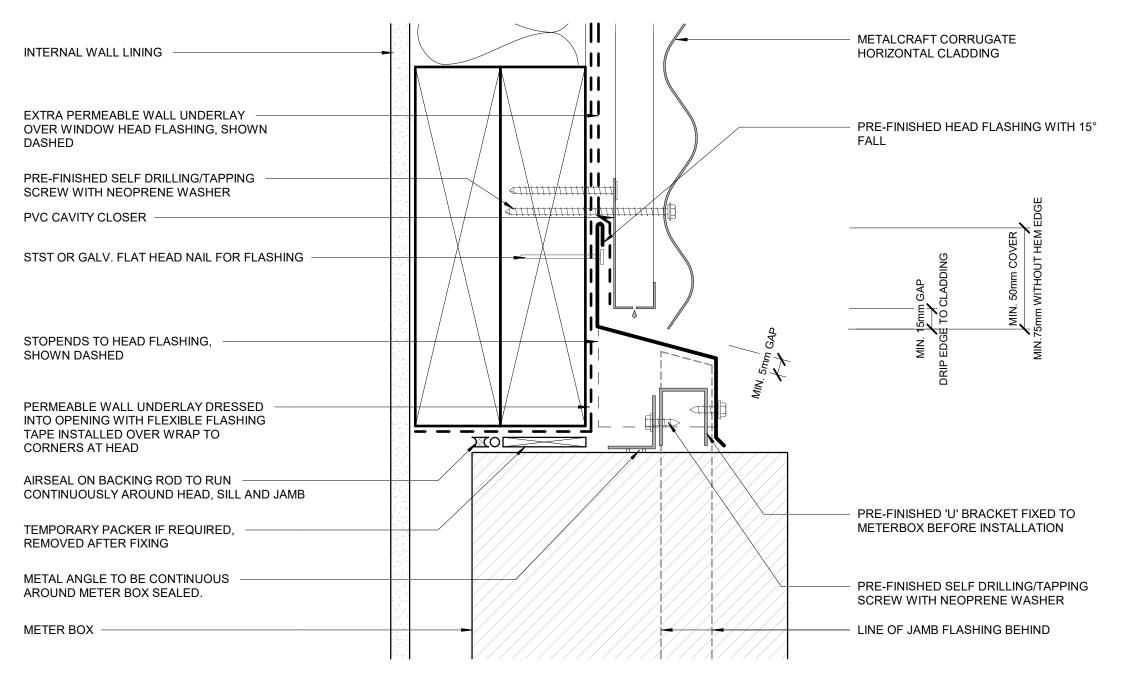
DISCLAIMER:
All details are to be used for indicative purposes only and the designer should consult both the MRM code of practice version 3.0 / 2022, E2 and all other relevant building codes

Details of the supporting mechanisms are indicative only. Compliance of the supporting mechanisms is

the responsibility of the designer. Construction detail can vary for wall cladding. The underlay is detailed as a single line for simplicity and is indicative only. Building paper type and method of installation should comply with underlay manufacturers recommendations and NZBC regulations.

WINDOW JAMB Corrugate Rev. 1.0 RESIDENTIAL HORIZONTAL CLADDING

Sheet **D** 06 / 21 Date JAN 2023 Scale 1:2 Reference RHCG

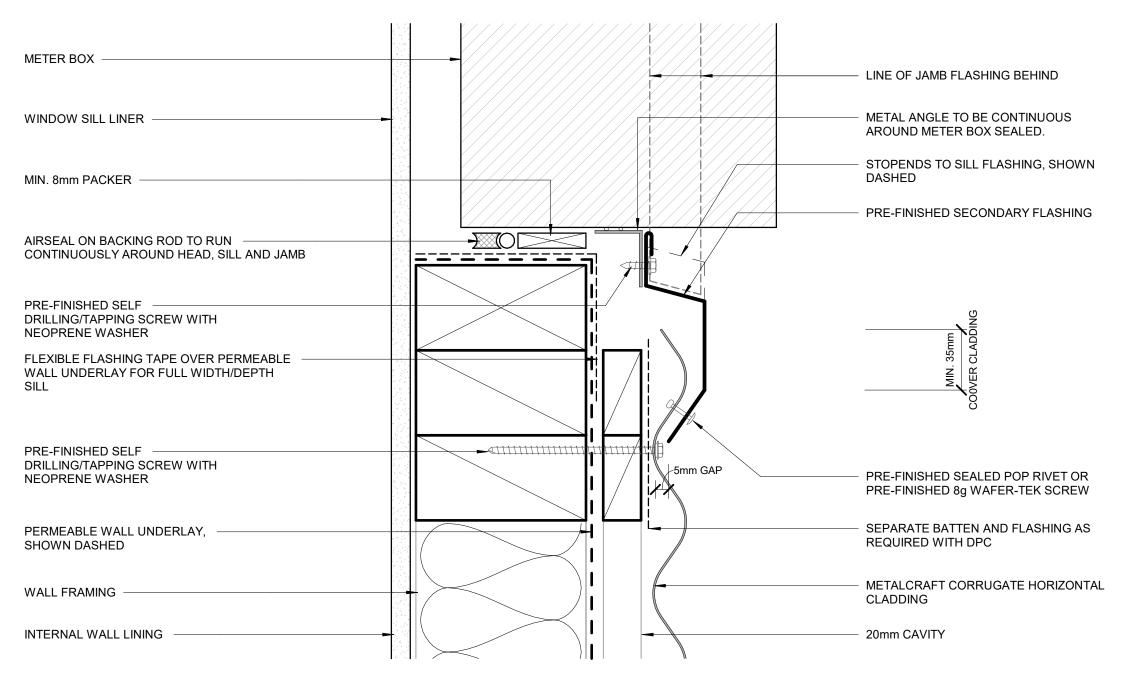




METERBOX HEAD

Corrugate Rev. 1.0 RESIDENTIAL HORIZONTAL CLADDING

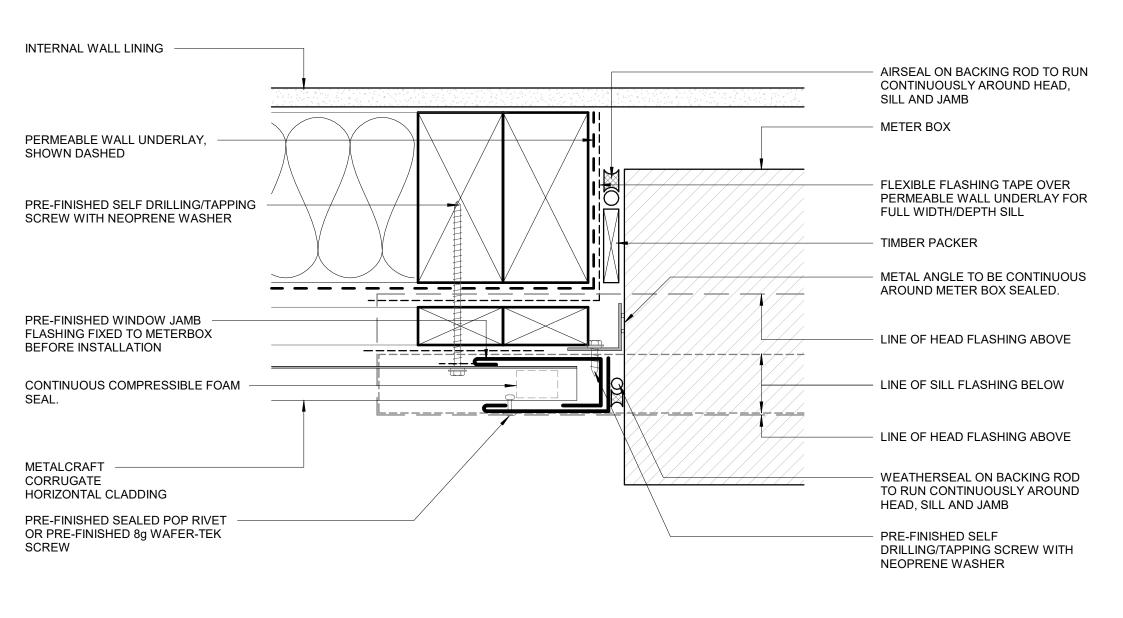
Sheet **D** 07 / 21 Date JAN 2023 Scale 1:2 Reference RHCG





		METERBOX SILL
Corrugate	Rev. 1.0	RESIDENTIAL HORIZONTAL CLADDING

Sheet **D** 08 / 21 Date JAN 2023 Scale 1:2 Reference RHCG



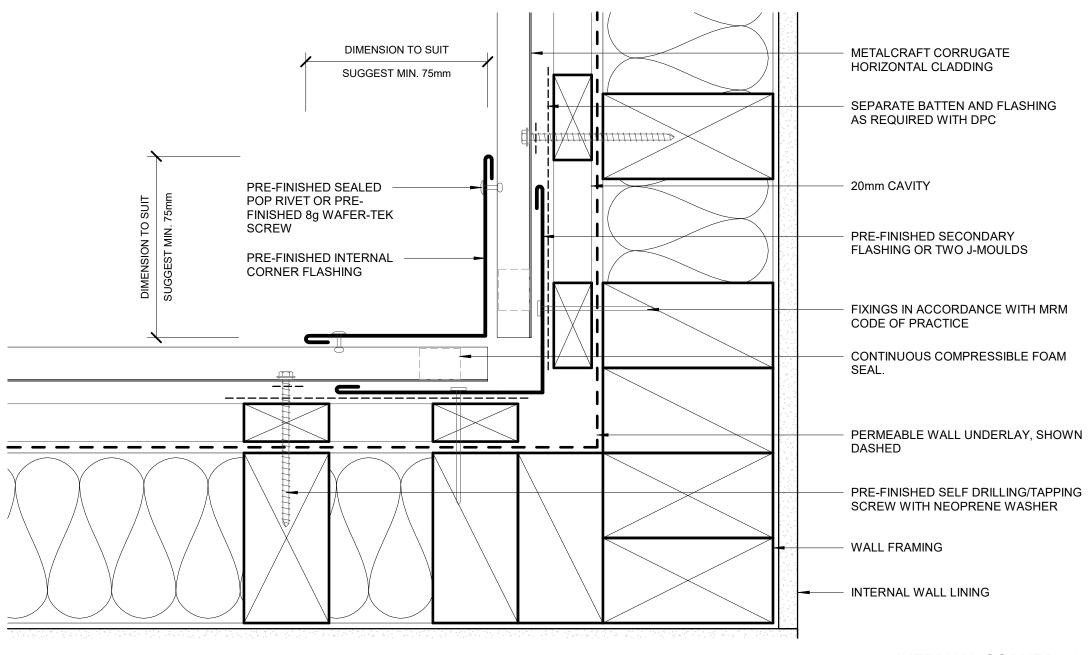


DISCLAIMER:
All details are to be used for indicative purposes only and the designer should consult both the MRM code of practice version 3.0 / 2022, E2 and all other relevant building codes

Details of the supporting mechanisms are indicative only. Compliance of the supporting mechanisms is the responsibility of the designer. Construction detail can vary for wall cladding. The underlay is detailed as a single line for simplicity and is indicative only. Building paper type and method of installation should comply with underlay manufacturers recommendations and NZBC regulations.

METERBOX JAMB Corrugate Rev. 1.0 RESIDENTIAL HORIZONTAL CLADDING

Sheet **D** 09 / 21 Date JAN 2023 Scale 1:2 Reference RHCG



Corrugate



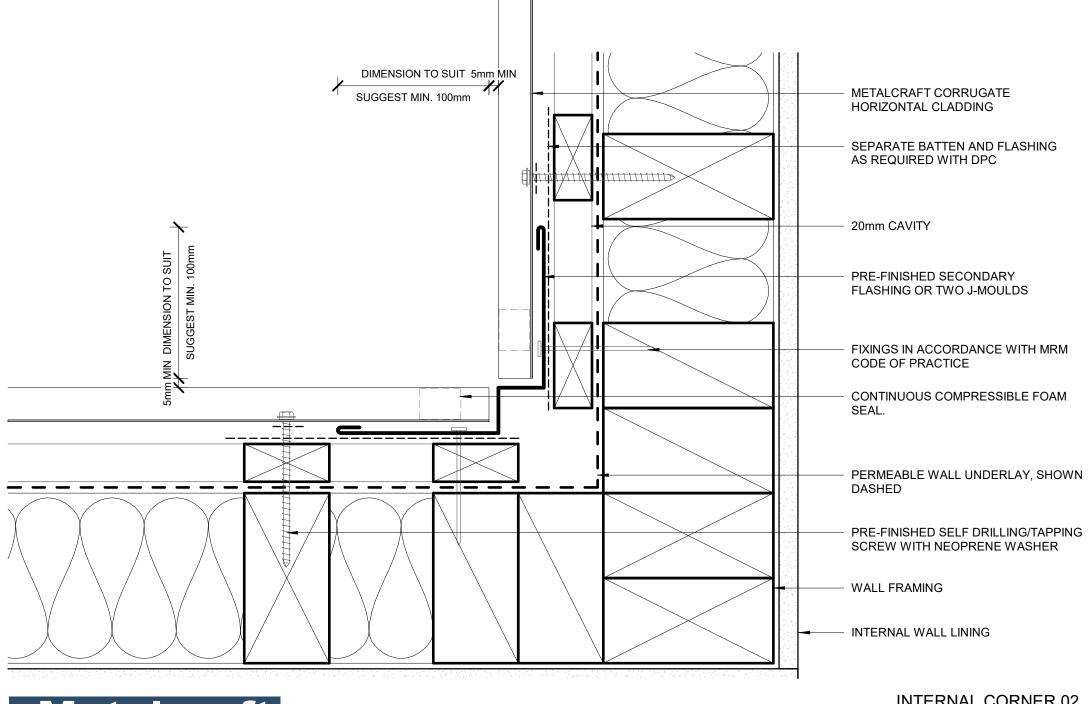
DISCLAIMER:

All details are to be used for indicative purposes only and the designer should consult both the MRM code of practice version 3.0 / 2022, E2 and all other relevant building codes

Details of the supporting mechanisms are indicative only. Compliance of the supporting mechanisms is the responsibility of the designer. Construction detail can vary for wall cladding. The underlay is detailed as a single line for simplicity and is indicative only. Building paper type and method of installation should comply with underlay manufacturers recommendations and NZBC regulations.

INTERNAL CORNER 01 Rev. 1.0 RESIDENTIAL HORIZONTAL CLADDING

Sheet **D** 10 / 21 Date JAN 2023 Reference RHCG Scale 1:2

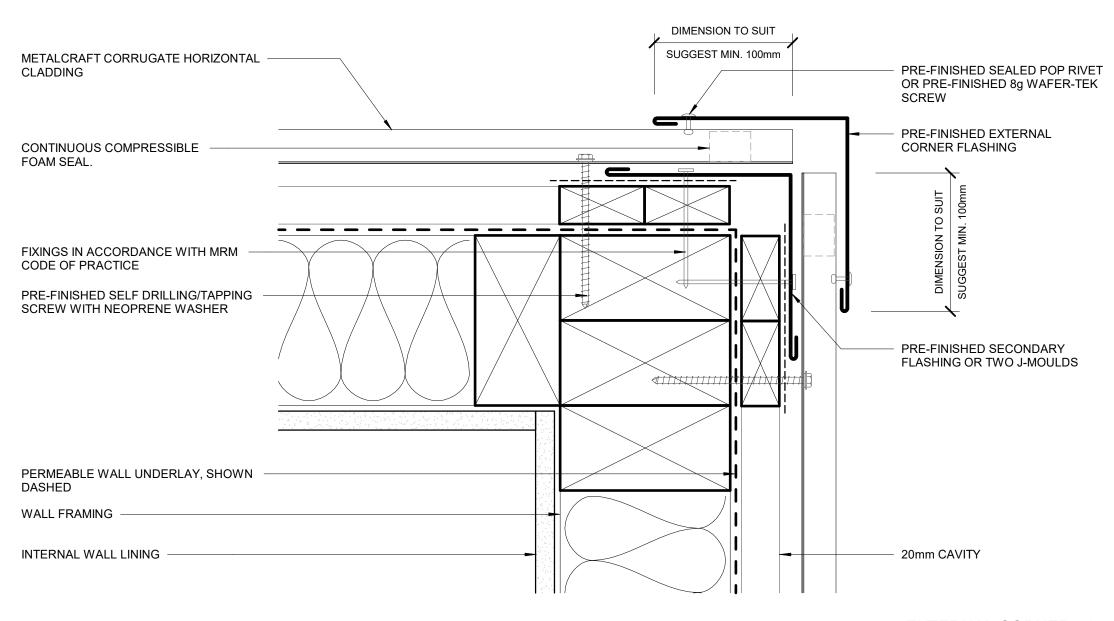




INTERNAL CORNER 02

Corrugate Rev. 1.0 RESIDENTIAL HORIZONTAL CLADDING

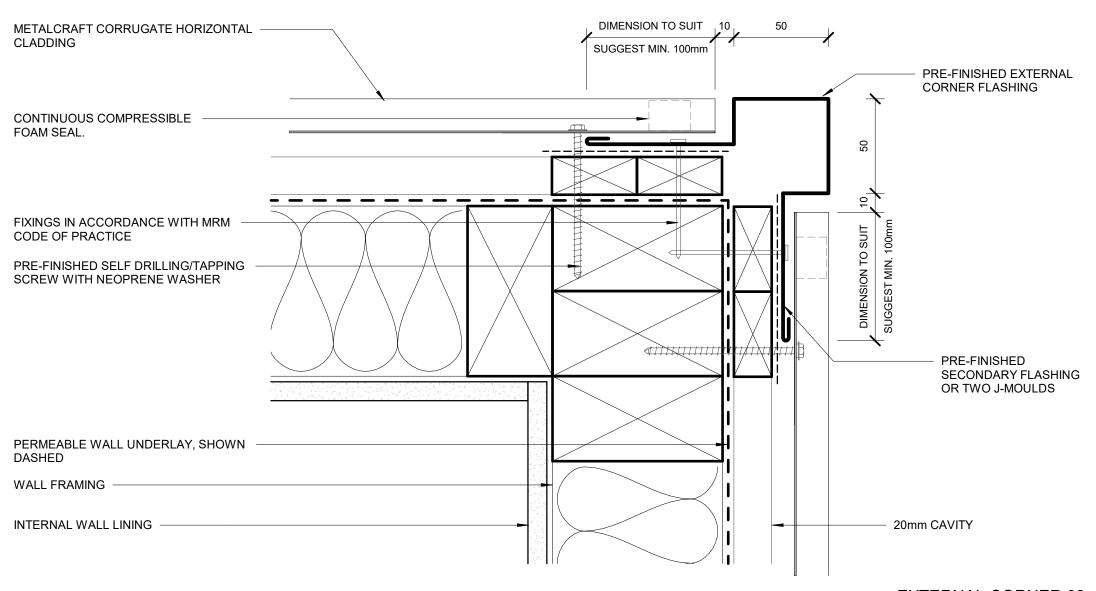
Sheet **D 11 / 21** Date JAN 2023 Reference RHCG Scale 1:2





EXTERNAL CORNER 01 Corrugate Rev. 1.0 RESIDENTIAL HORIZONTAL CLADDING

Sheet **D** 12 / 21 Date JAN 2023 Reference RHCG Scale 1:2

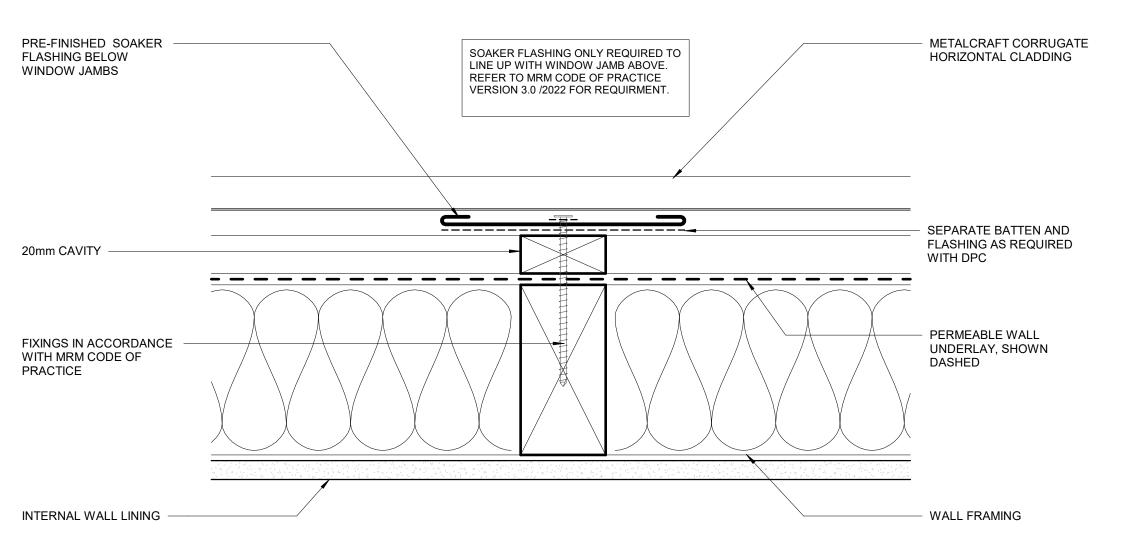


Metalcraft www.metalcraftgroup.co.nz

DISCLAIMER:
All details are to be used for indicative purposes only and the designer should consult both the MRM code of practice version 3.0 / 2022, E2 and all other relevant building codes
Details of the supporting mechanisms are indicative only. Compliance of the supporting mechanisms is the responsibility of the designer. Construction detail can vary for wall cladding. The underlay is detailed as a single line for simplicity and is indicative only. Building paper type and method of installation should comply with underlay manufacturers recommendations and NZBC regulations.

EXTERNAL CORNER 02 Corrugate Rev. 1.0 RESIDENTIAL HORIZONTAL CLADDING

Sheet **D** 14 / 21 Date JAN 2023 Scale 1:2 Reference RHCG

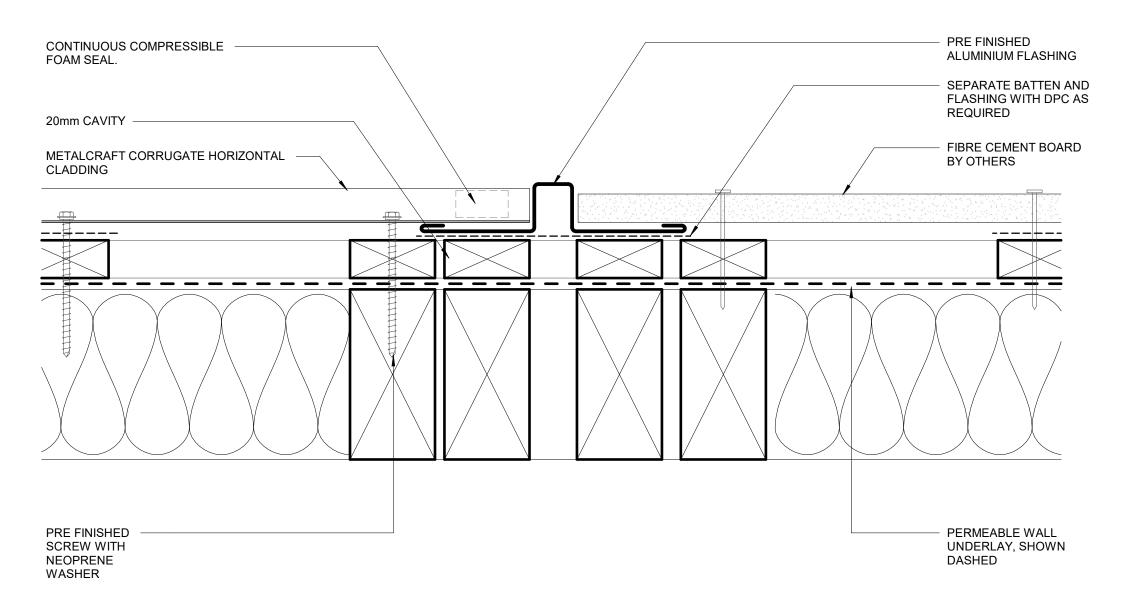




SOAKER FLASHING

Corrugate Rev. 1.0 RESIDENTIAL HORIZONTAL CLADDING

Sheet **D** 15 / 21 Date JAN 2023 Reference RHCG Scale 1:2

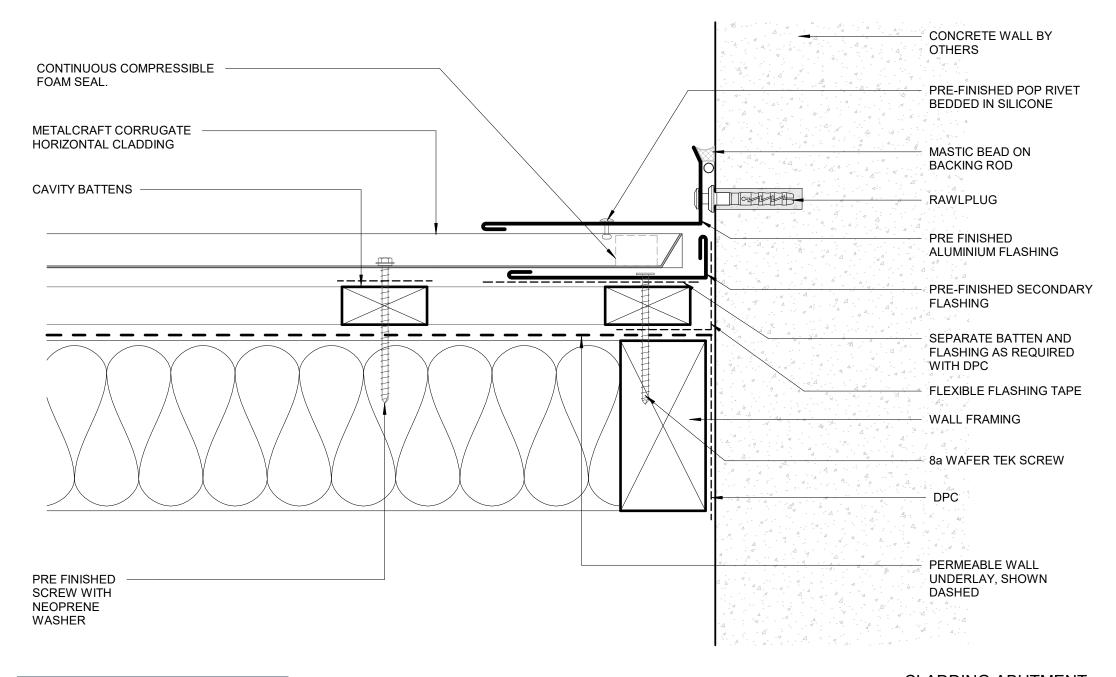




CHANGE IN CLADDING

Corrugate Rev. 1.0 RESIDENTIAL HORIZONTAL CLADDING

Sheet **D** 16 / 21 Date JAN 2023 Reference RHCG Scale 1:2

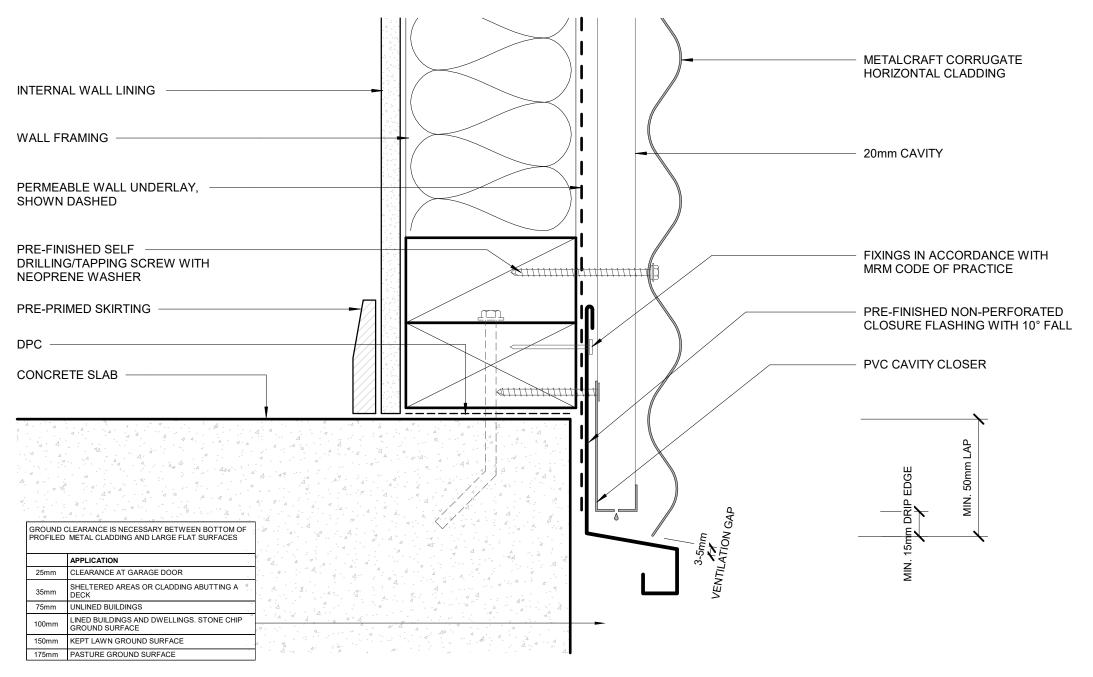




CLADDING ABUTMENT

Corrugate Rev. 1.0 RESIDENTIAL HORIZONTAL CLADDING

Sheet **D** 17 / 21 Date JAN 2023 Reference RHCG Scale 1:2



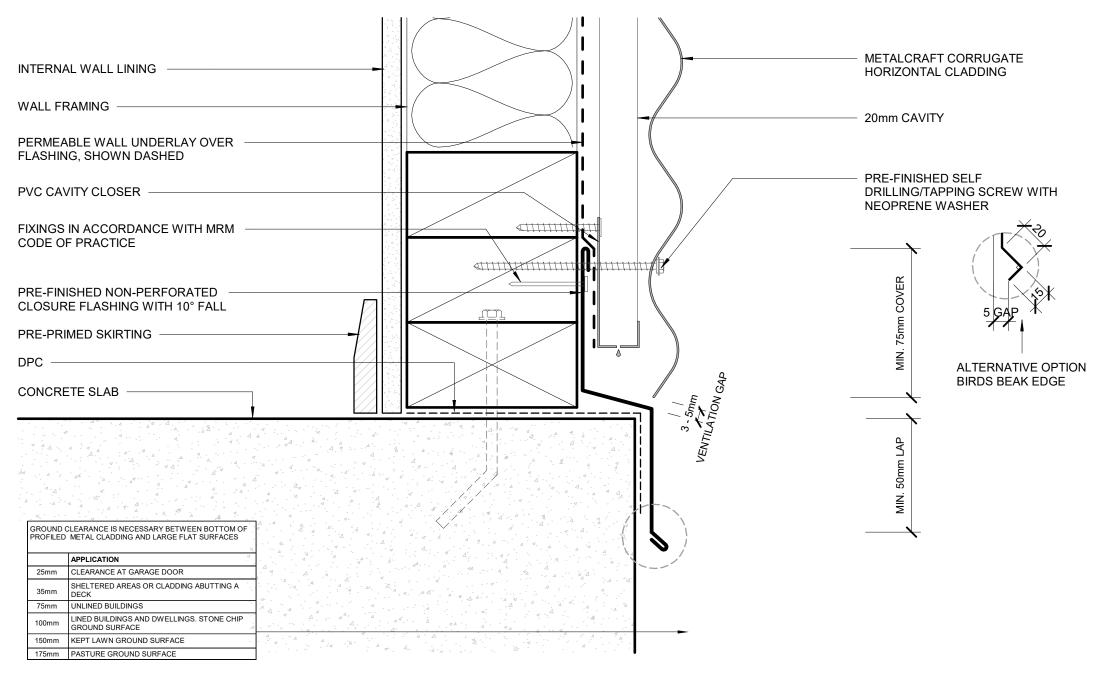
Metalcraft www.metalcraftgroup.co.nz

DISCLAIMER:
All details are to be used for indicative purposes only and the designer should consult both the MRM code of practice version 3.0 / 2022, E2 and all other relevant building codes
Details of the supporting mechanisms are indicative only. Compliance of the supporting mechanisms is the responsibility of the designer. Construction detail can vary for wall cladding. The underlay is detailed as a single line for simplicity and is indicative only. Building paper type and method of installation should comply with underlay manufacturers recommendations and NZBC regulations.

BOTTOM OF CLADDING (FLUSH)

RESIDENTIAL HORIZONTAL CLADDING Corrugate Rev. 1.0

Sheet **D** 18 / 21 Date JAN 2023 Scale 1:2 Reference RHCG

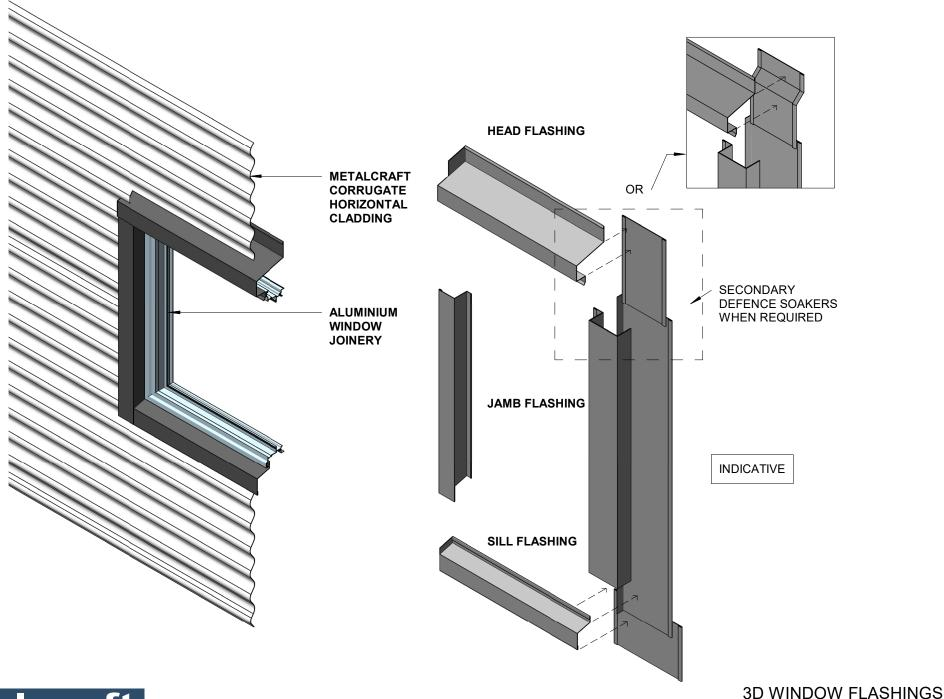




BOTTOM OF CLADDING (RECESSED)

RESIDENTIAL HORIZONTAL CLADDING Corrugate Rev. 1.0

Sheet **D** 19 / 21 Date JAN 2023 Scale 1:2 Reference RHCG





Corrugate

Rev. 1.0

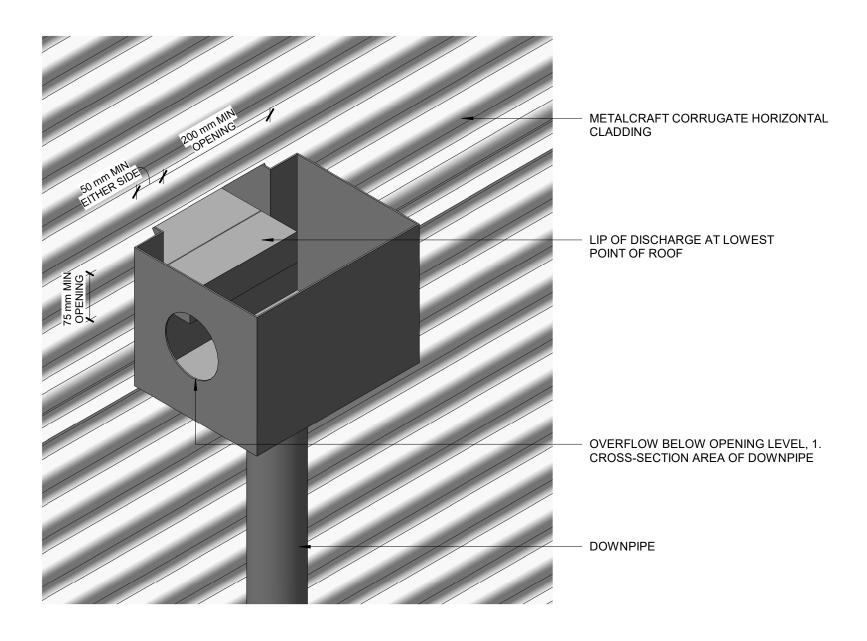
RESIDENTIAL HORIZONTAL CLADDING

Reference RHCG

Date JAN 2023

Scale

Sheet **D** 20 / 21





3D RAINWATER HEAD

Corrugate Rev. 1.0 RESIDENTIAL HORIZONTAL CLADDING

Sheet **D 21 / 21** Date JAN 2023 Reference RHCG