Espan 340[®] / 470[®]

RESIDENTIAL VERTICAL CLADDING

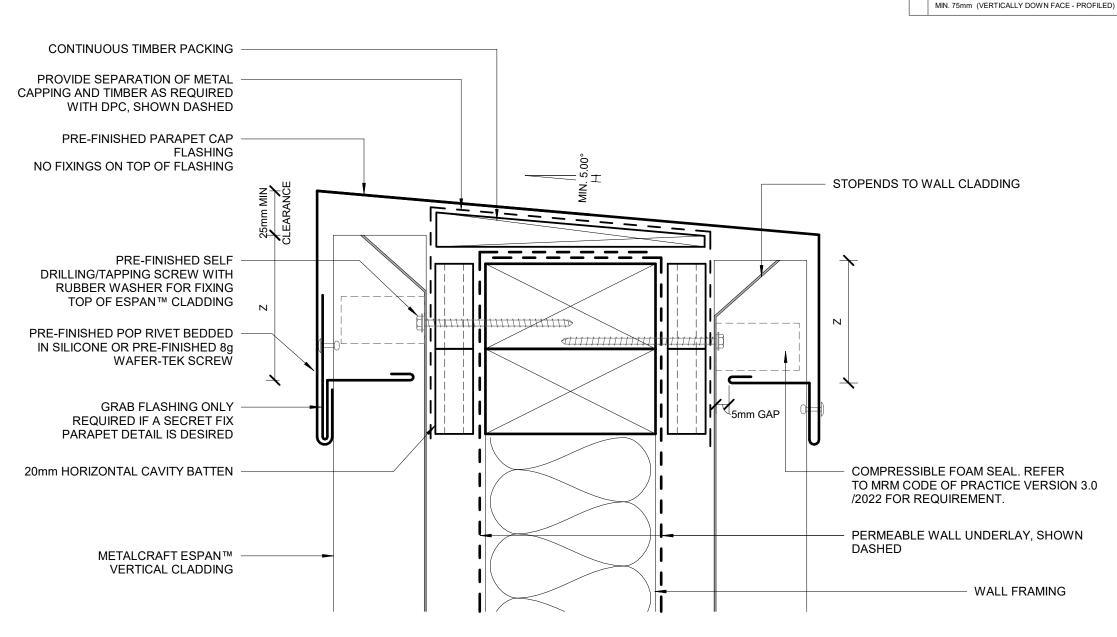
DETAIL LIST		Revision	<u>Date</u>
B 01	PARAPET AND BALUSTRADE CAPPING	2.0	JAN 2023
B 02	SCUPPER W/ RAINWATER HEAD	2.0	JAN 2023
B 03	SOFFIT	2.0	JAN 2023
B 04	BUTT WINDOW HEAD	2.0	JAN 2023
B 05	BUTT WINDOW SILL	2.0	JAN 2023
B 06	BUTT WINDOW JAMB	2.0	JAN 2023
B 07	RECESSED WINDOW HEAD	2.0	JAN 2023
B 08	RECESSED WNDOW SILL	2.0	JAN 2023
B 09	RECESSED WINDOW JAMB	2.0	JAN 2023
B 10	METERBOX HEAD	2.0	JAN 2023
B 11	METERBOX SILL	2.0	JAN 2023
B 12	METERBOX JAMB	2.0	JAN 2023
B 13	INTERNAL CORNER	2.0	JAN 2023
B 14	EXTERNAL CORNER	2.0	JAN 2023
B 15	SOAKER FLASHING	2.0	JAN 2023
B 16	CHANGE IN CLADDING	2.0	JAN 2023
B 17	CLADDING ABUTMENT	2.0	JAN 2023
B 18	BOTTOM OF CLADDING (FLUSH)	2.0	JAN 2023
B 19	BOTTOM OF CLADDING (RECESSED)	2.0	JAN 2023
B 20	3D WINDOW FLASHINGS	2.0	JAN 2023
B 21	3D RAINWATER HEAD	2.0	JAN 2023



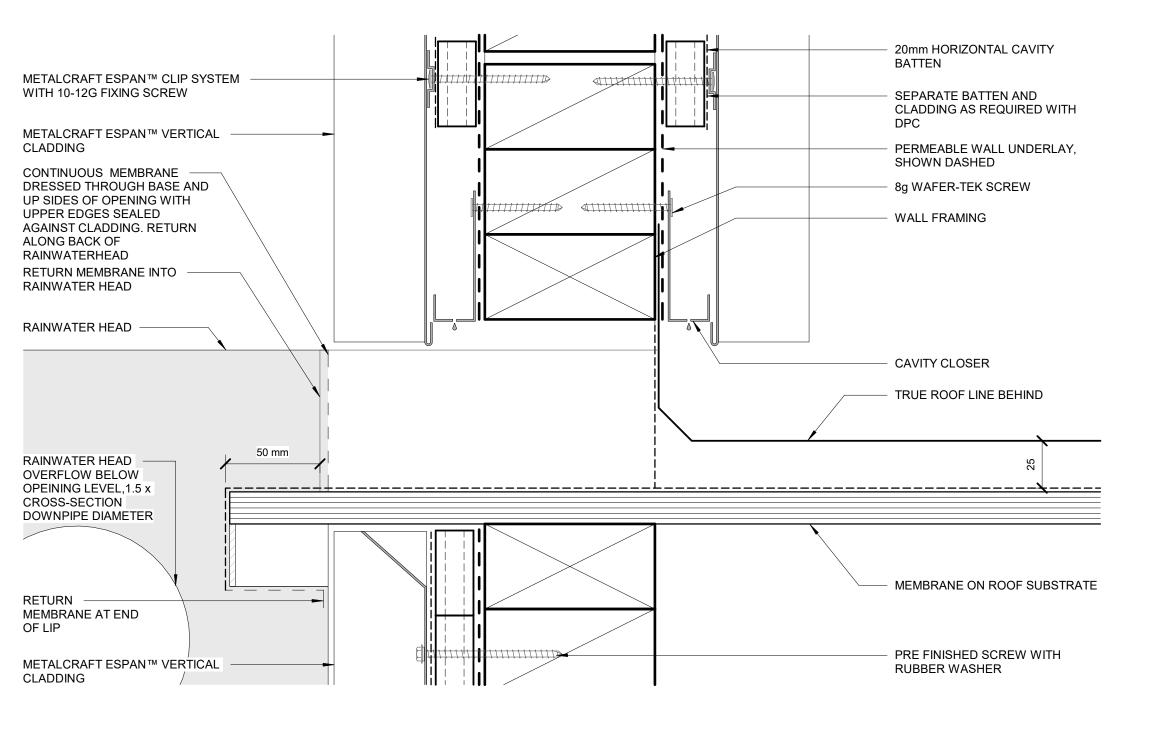


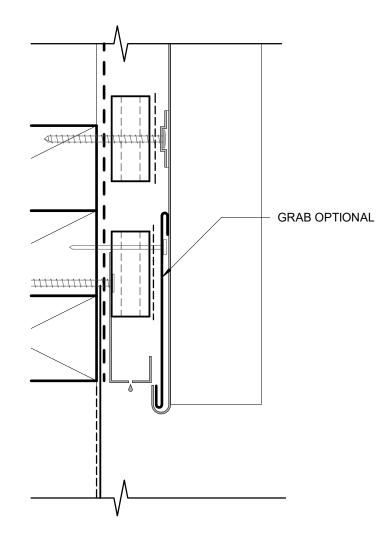
ACCEPTABLE SOLUTION AS PER E2/ASI SITUATION 3 1. FOR ALL ROOF PITCHES IN EXTRA HIGH WIND ZONES 1. LOW, MEDIUM, HIGH WIND ZONES, WHERE ROOF PITCH ≥ 10° 1. ALL ROOF PITCHES IN VERY HIGH WIND ZONE
2. LOW, MEDIUM, HIGH WIND ZONES
WHERE ROOF PITCH ≤ 10° MIN. 70mm MIN. 90mm MIN. 50mm

	ΑL	ALTERNATIVE SOLUTION AS PER MRM CODE OF PRACTICE			
		CATEGORY A	CATEGORY B		
		1. NORMAL EXPOSURE 2. ROOF PITCH >10°	1. EXPOSED (HIGHER RISK) & WIND LOAD EXCEEDS 1.5 kPa. 2. ROOF PITCH <10°		
	Z	MIN. 50mm (VERTICALLY DOWN FACE - SMOOTH)	MIN. 75mm (VERTICALLY DOWN FACE - SMOOTH)		
		MIN. 75mm (VERTICALLY DOWN FACE - PROFILED)	MIN. 100mm (VERTICALLY DOWN FACE - PROFILED)		



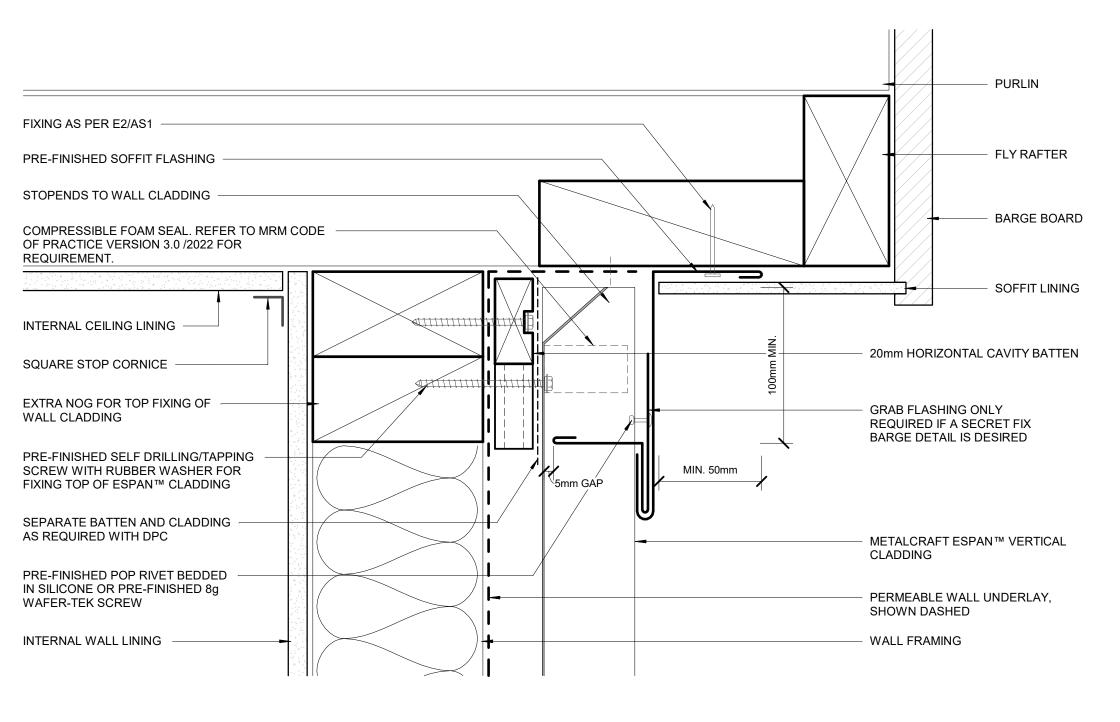
DISCLAIMER:
All details are to be used for indicative purposes only and the designer should consult both the MRM code of practice version 3.0 / 2022, E2 and all other relevant building codes
Details of the supporting mechanisms are indicative only. Compliance of the supporting mechanisms is the responsibility of the designer. Construction detail can vary for wall cladding. The underlay is detailed as a single line for simplicity and is indicative only. Building paper type and method of installation should comply with underlay manufacturers recommendations and NZBC regulations.

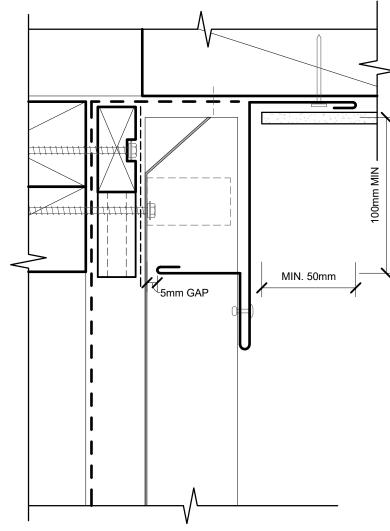






DISCLAIMER:
All details are to be used for indicative purposes only and the designer should consult both the MRM code of practice version 3.0 / 2022, E2 and all other relevant building codes
Details of the supporting mechanisms are indicative only. Compliance of the supporting mechanisms is the responsibility of the designer. Construction detail can vary for wall cladding. The underlay is detailed as a single line for simplicity and is indicative only. Building paper type and method of installation should comply with underlay manufacturers recommendations and NZBC regulations.





Metalcraft www.metalcraftgroup.co.nz

DISCLAIMER:
All details are to be used for indicative purposes only and the designer should consult both the MRM code of practice version 3.0 / 2022, E2 and all other relevant building codes
Details of the supporting mechanisms are indicative only. Compliance of the supporting mechanisms is the responsibility of the designer. Construction detail can vary for wall cladding. The underlay is detailed as a single line for simplicity and is indicative only. Building paper type and method of installation should comply with underlay manufacturers recommendations and NZBC regulations.

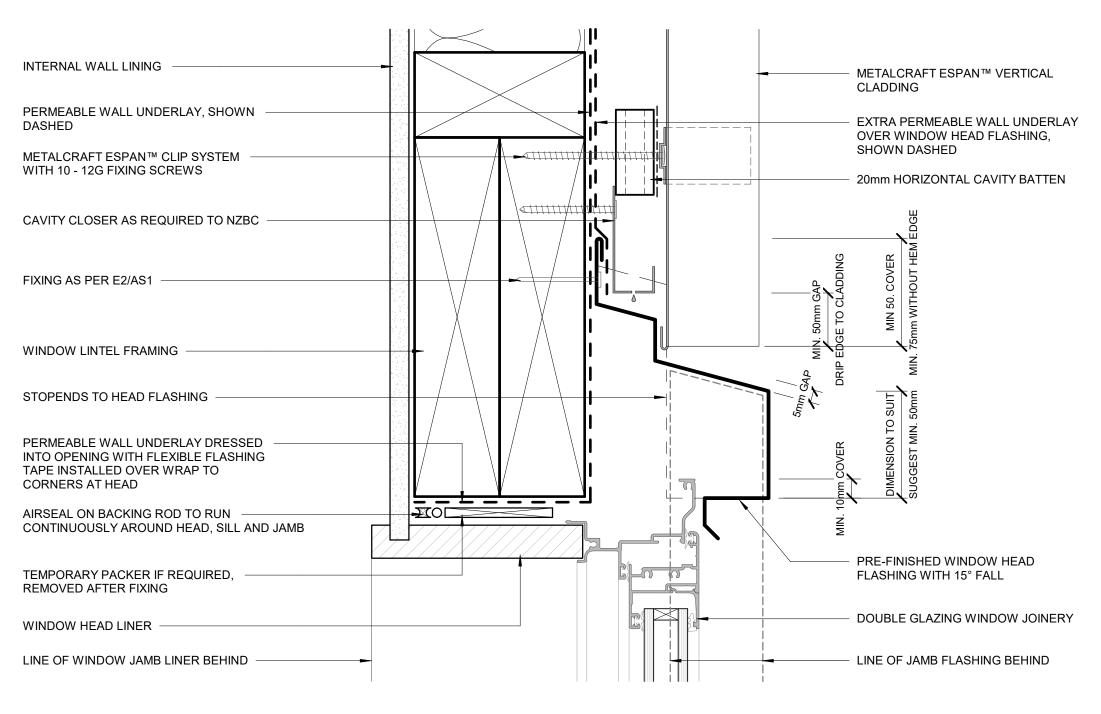
Espan 340® / 470®

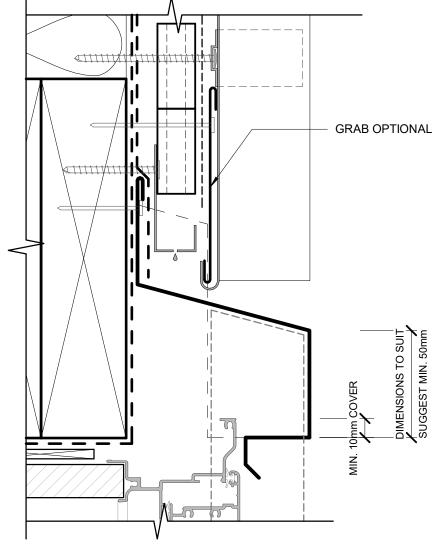
Rev. 2.0

RESIDENTIAL VERTICAL CLADDING

B 03

Reference RVEP Date JAN 2023 Scale 1:2



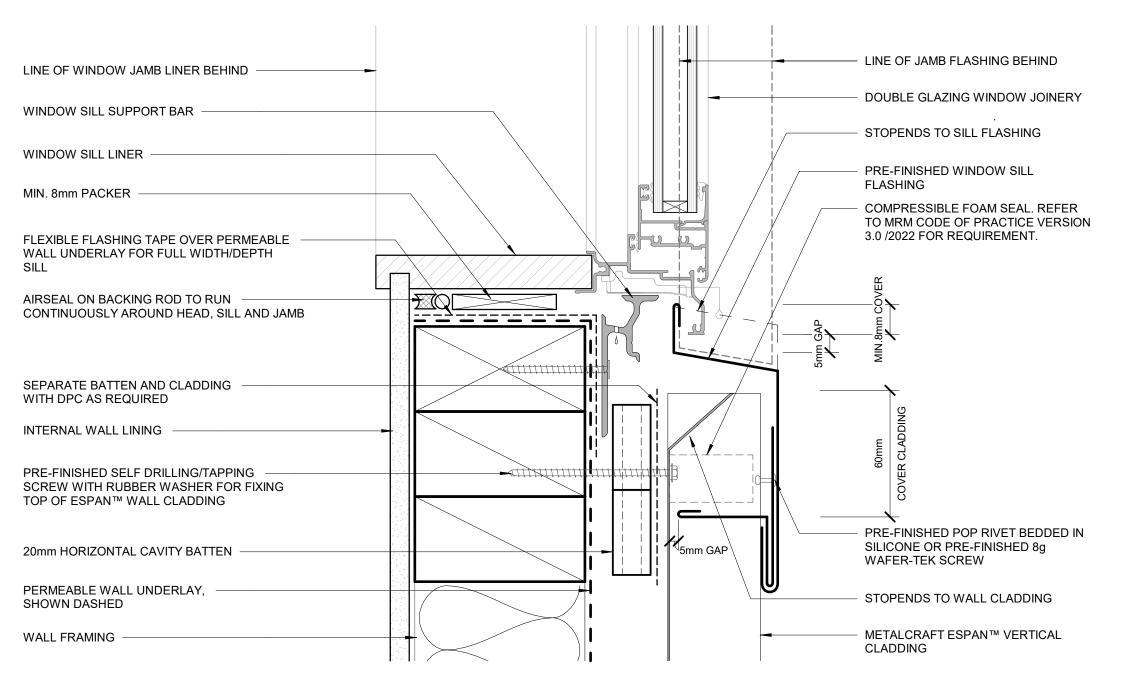


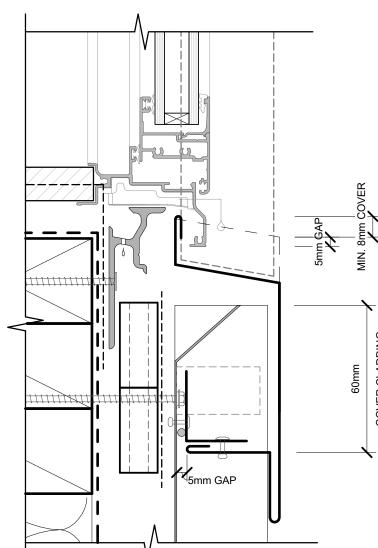
Metalcraft www.metalcraftgroup.co.nz

DISCLAIMER:
All details are to be used for indicative purposes only and the designer should consult both the MRM code of practice version 3.0 / 2022, E2 and all other relevant building codes
Details of the supporting mechanisms are indicative only. Compliance of the supporting mechanisms is the responsibility of the designer. Construction detail can vary for wall cladding. The underlay is detailed as a single line for simplicity and is indicative only. Building paper type and method of installation should comply with underlay manufacturers recommendations and NZBC regulations.

Espan 340® / 470® Rev. 2.0 RESIDENTIAL VERTICAL CLADDING

Reference RVEP Date JAN 2023 Scale 1:2





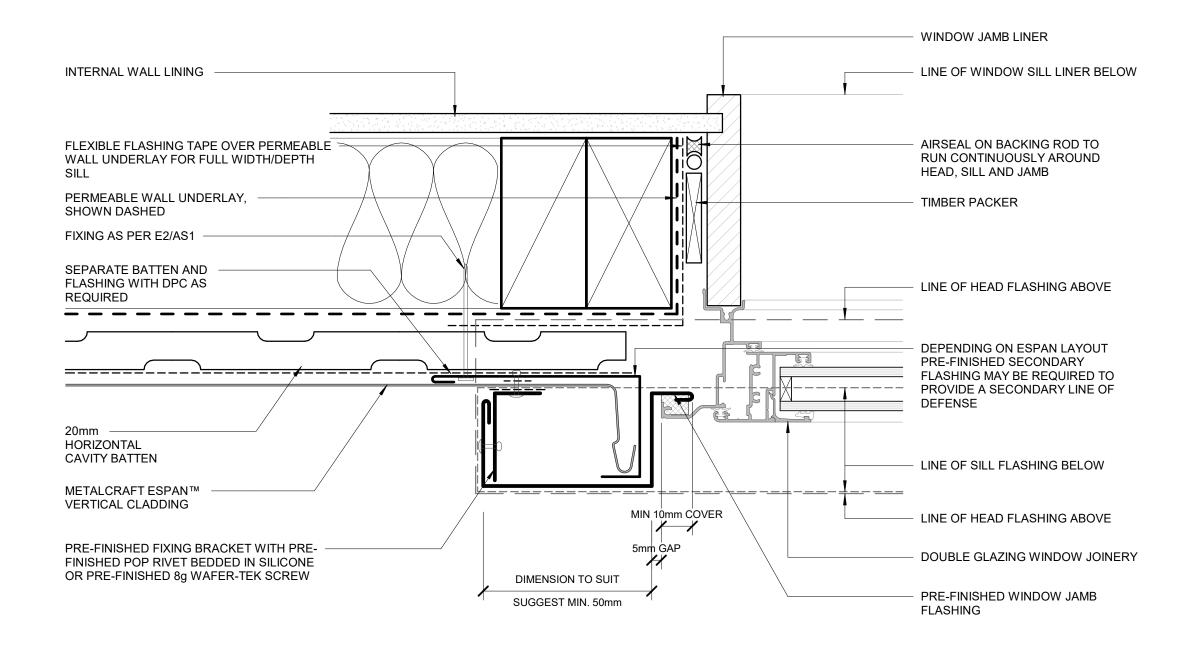


DISCLAIMER:
All details are to be used for indicative purposes only and the designer should consult both the MRM code of practice version 3.0 / 2022, E2 and all other relevant building codes
Details of the supporting mechanisms are indicative only. Compliance of the supporting mechanisms is the responsibility of the designer. Construction detail can vary for wall cladding. The underlay is detailed as a single line for simplicity and is indicative only. Building paper type and method of installation should comply with underlay manufacturers recommendations and NZBC regulations.

BUTT WINDOW SILL

Espan 340® / 470® Rev. 2.0 RESIDENTIAL VERTICAL CLADDING

Reference RVEP Date JAN 2023 Scale 1:2

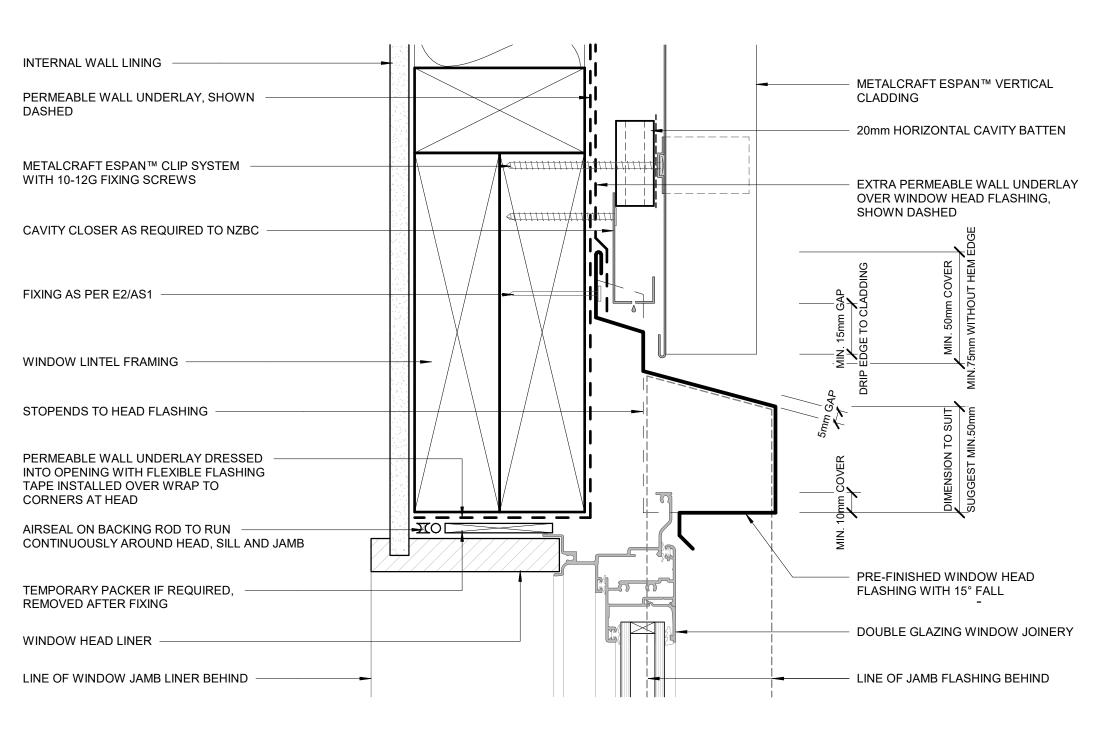


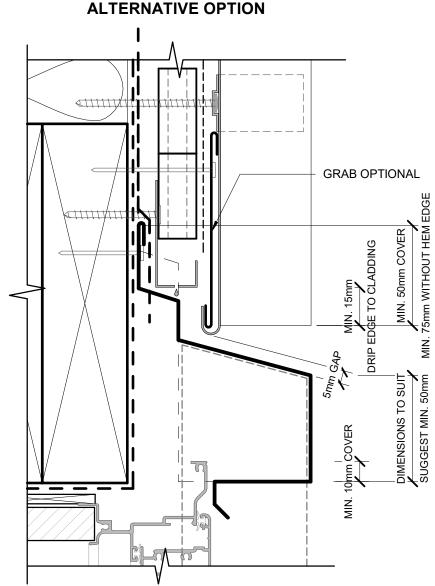


BUTT WINDOW JAMB

B 06

Date JAN 2023







DISCLAIMER:
All details are to be used for indicative purposes only and the designer should consult both the MRM code of practice version 3.0 / 2022, E2 and all other relevant building codes
Details of the supporting mechanisms are indicative only. Compliance of the supporting mechanisms is the responsibility of the designer. Construction detail can vary for wall cladding. The underlay is detailed as a single line for simplicity and is indicative only. Building paper type and method of installation should

Espan 340® / 470® Rev. 2.0

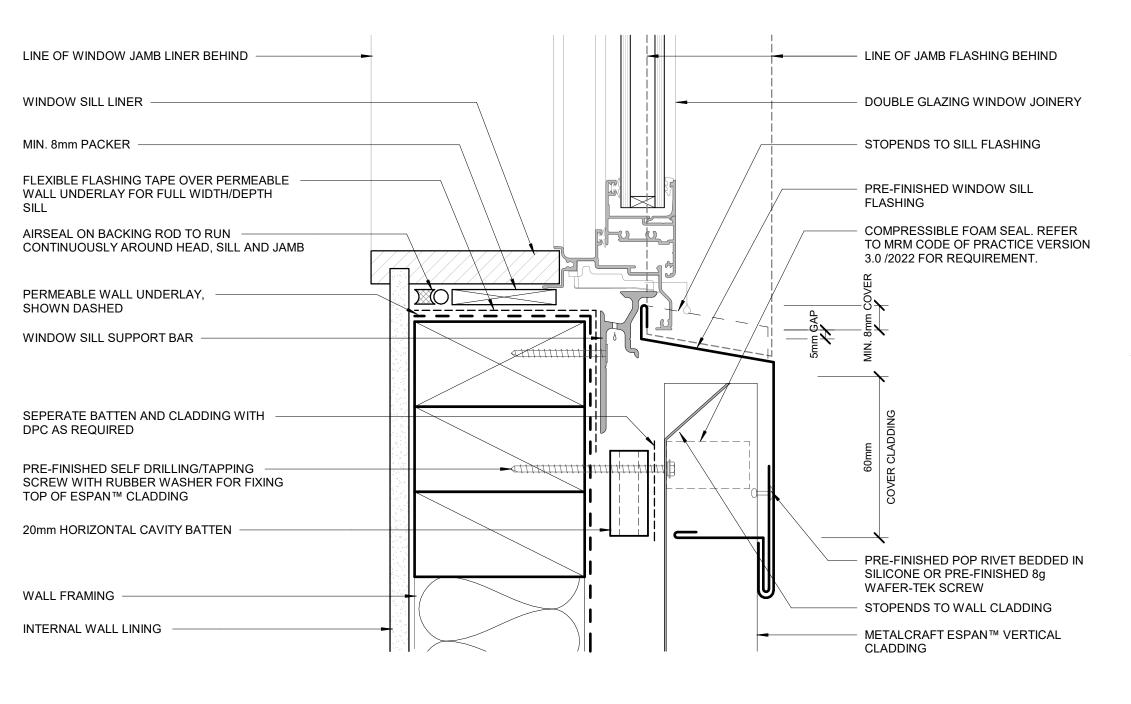
Date JAN 2023

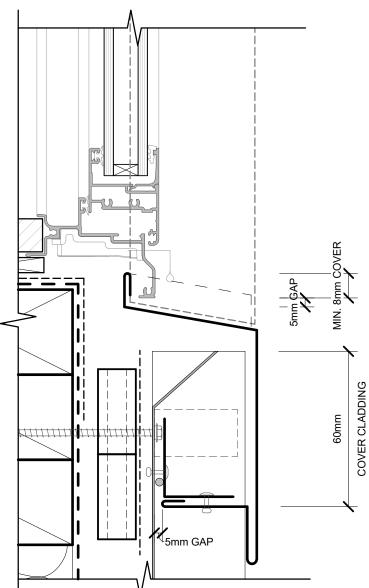
Reference RVEP

RESIDENTIAL VERTICAL CLADDING

B 07

Scale 1:2



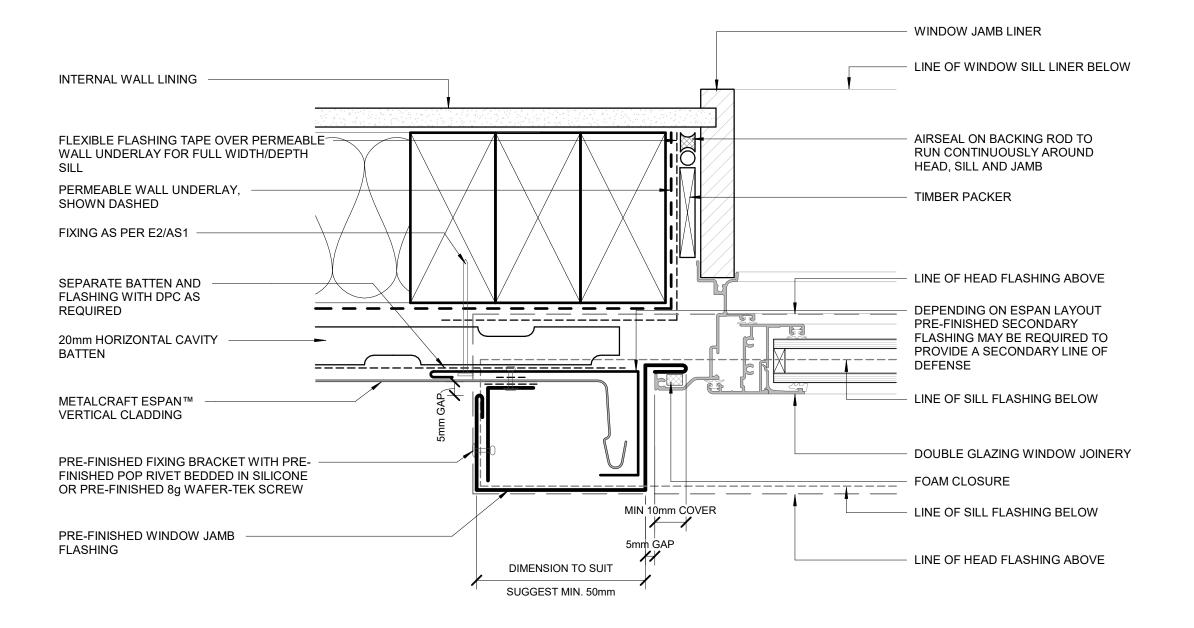




RECESSED WNDOW SILL

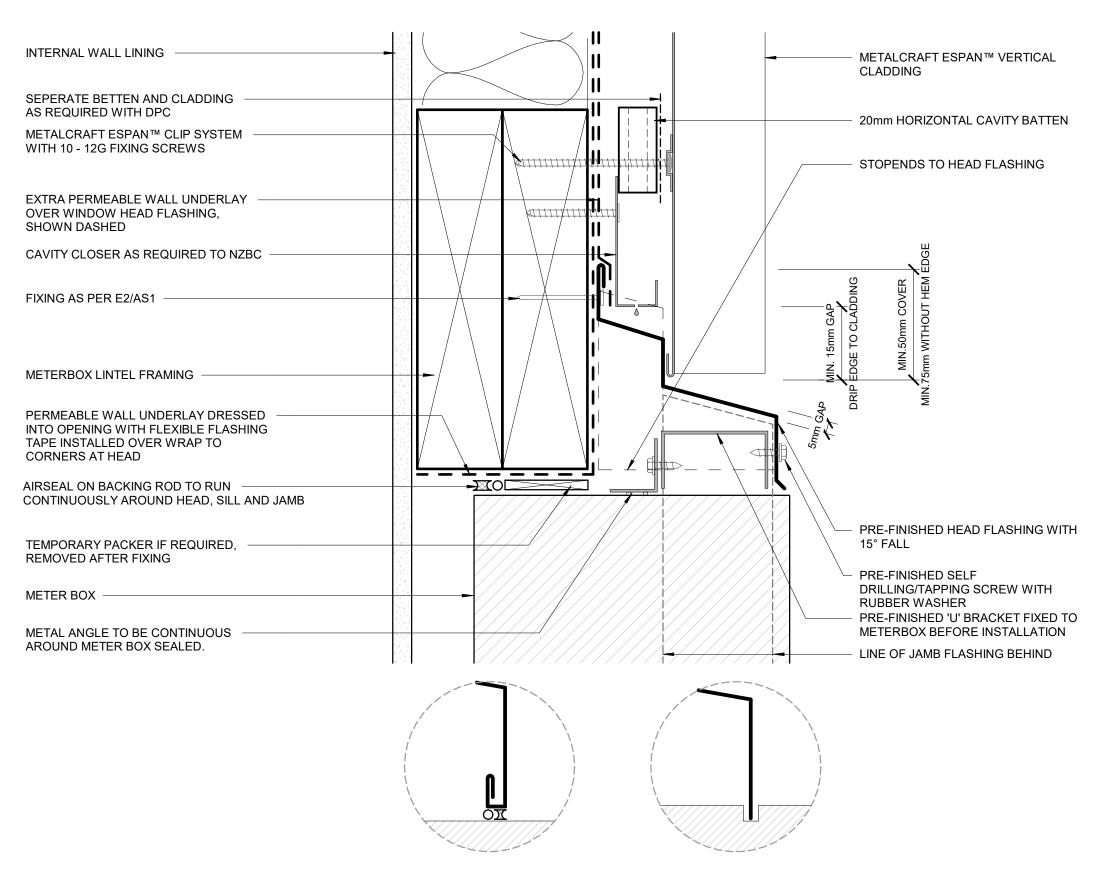
Scale 1:2

DISCLAIMER:
All details are to be used for indicative purposes only and the designer should consult both the MRM code of practice version 3.0 / 2022, E2 and all other relevant building codes
Details of the supporting mechanisms are indicative only. Compliance of the supporting mechanisms is the responsibility of the designer. Construction detail can vary for wall cladding. The underlay is detailed as a single line for simplicity and is indicative only. Building paper type and method of installation should comply with underlay manufacturers recommendations and NZBC regulations.





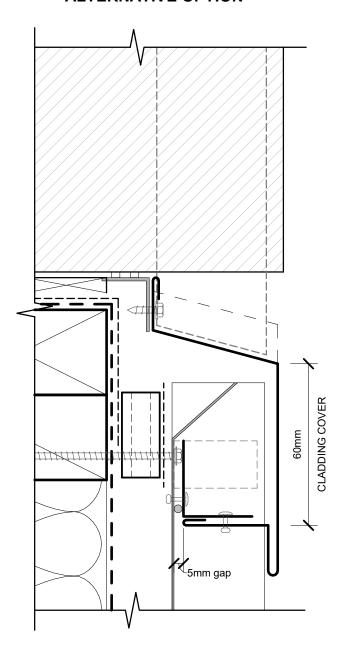
RECESSED WINDOW JAMB

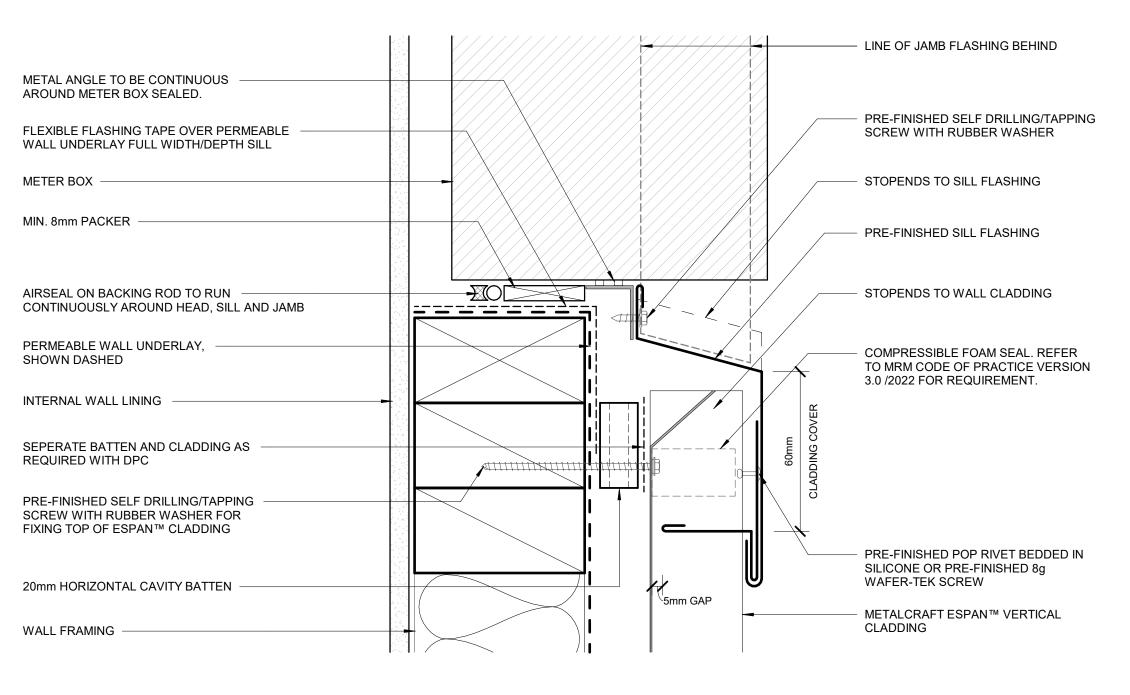


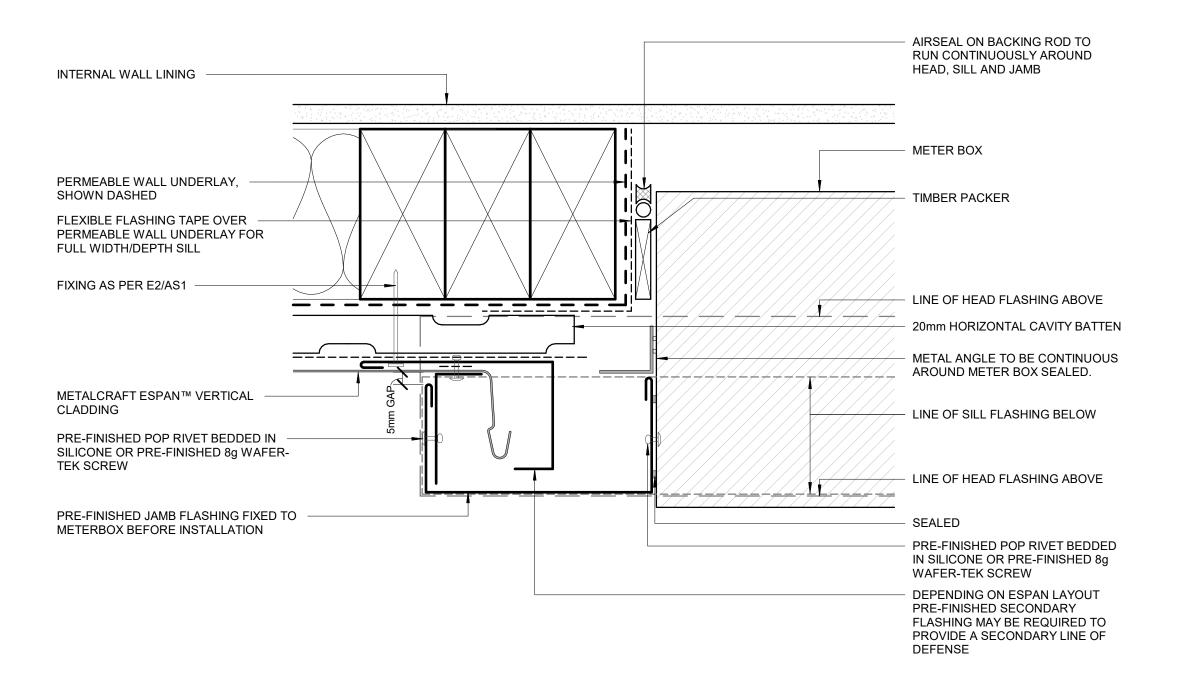


METERBOX HEAD

Date JAN 2023



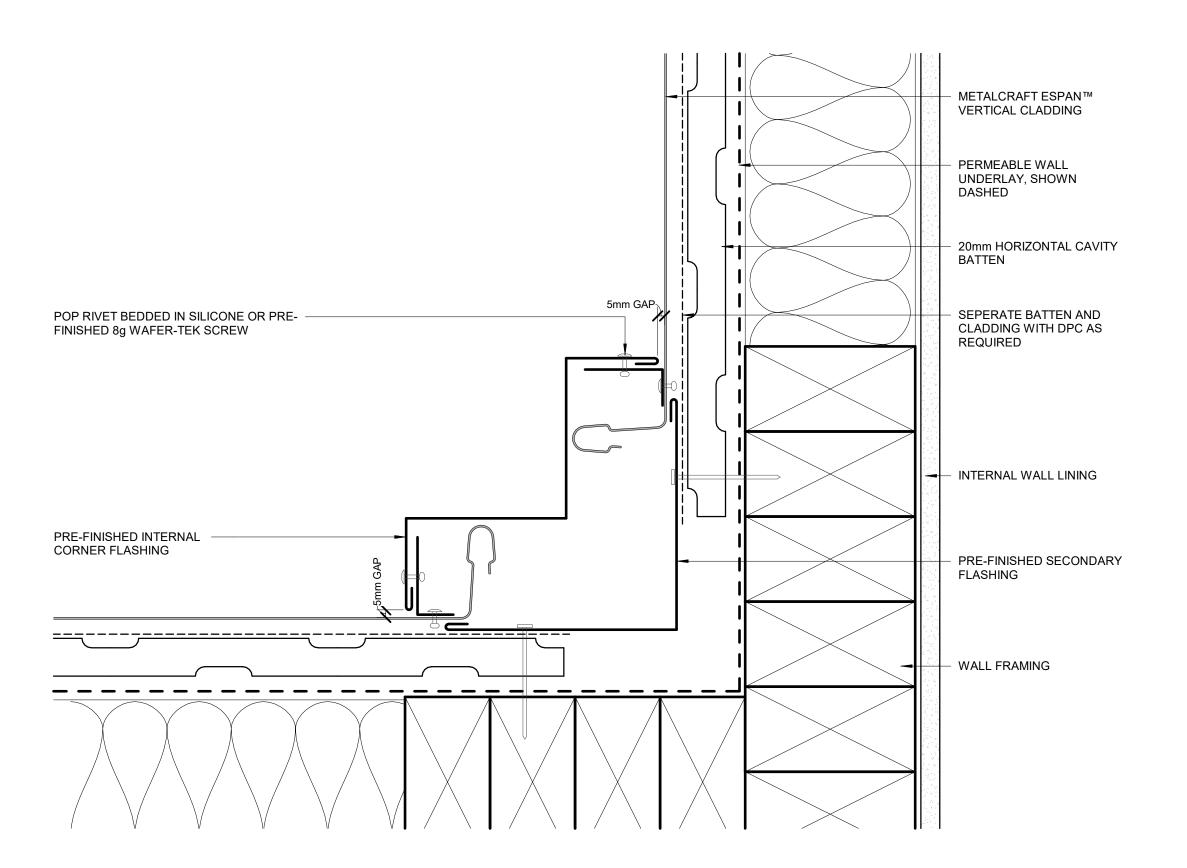






METERBOX JAMB

Date JAN 2023





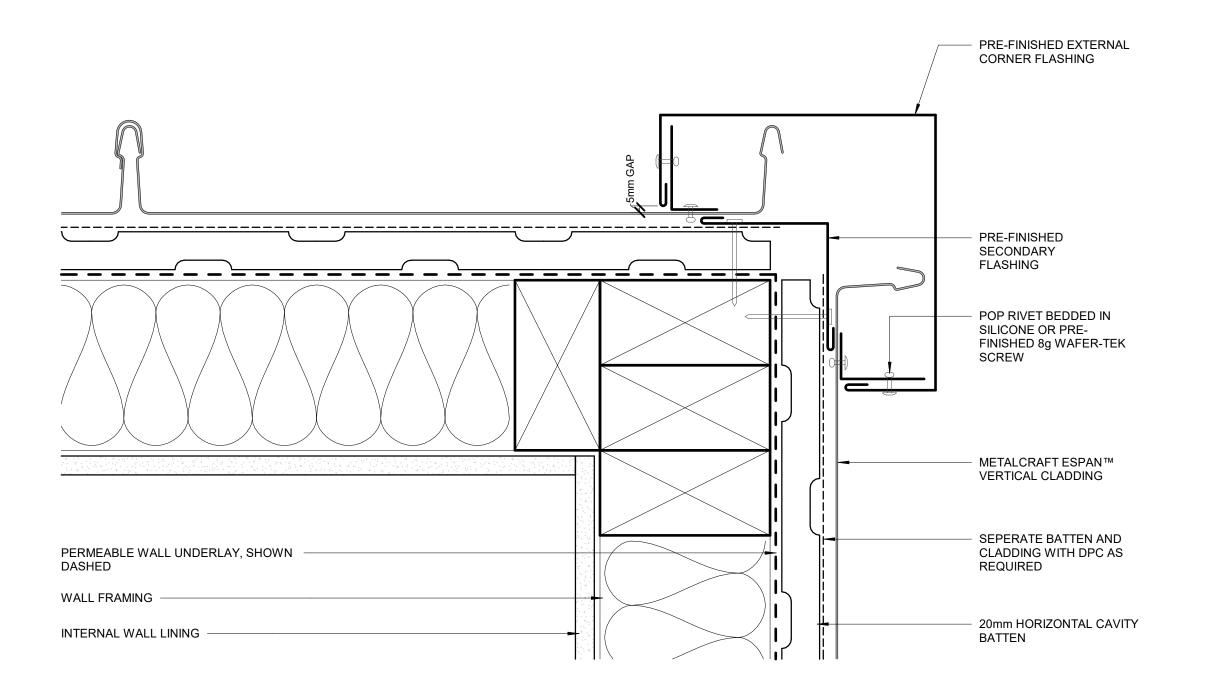
DISCLAIMER:
All details are to be used for indicative purposes only and the designer should consult both the MRM code of practice version 3.0 / 2022, E2 and all other relevant building codes
Details of the supporting mechanisms are indicative only. Compliance of the supporting mechanisms is the responsibility of the designer. Construction detail can vary for wall cladding. The underlay is detailed as a single line for simplicity and is indicative only. Building paper type and method of installation should comply with underlay manufacturers recommendations and NZBC regulations.

INTERNAL CORNER

Rev. 2.0 Espan 340® / 470®

RESIDENTIAL VERTICAL CLADDING

Reference RVEP Date JAN 2023 Scale 1:2

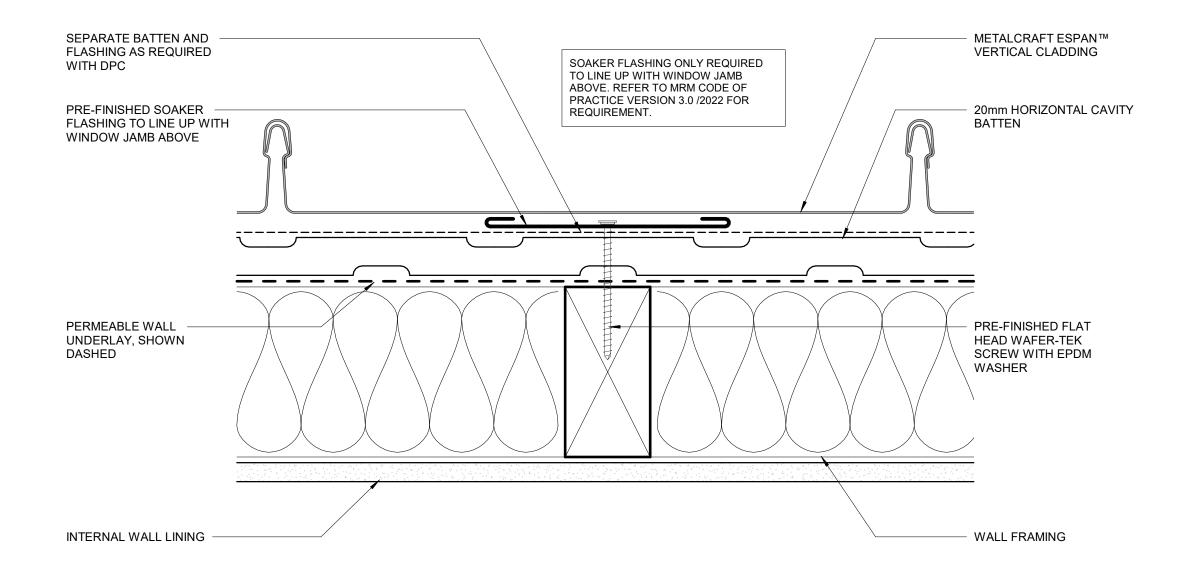




Espan 340[®] / 470[®]

Rev. 2.0

EXTERNAL CORNER RESIDENTIAL VERTICAL CLADDING

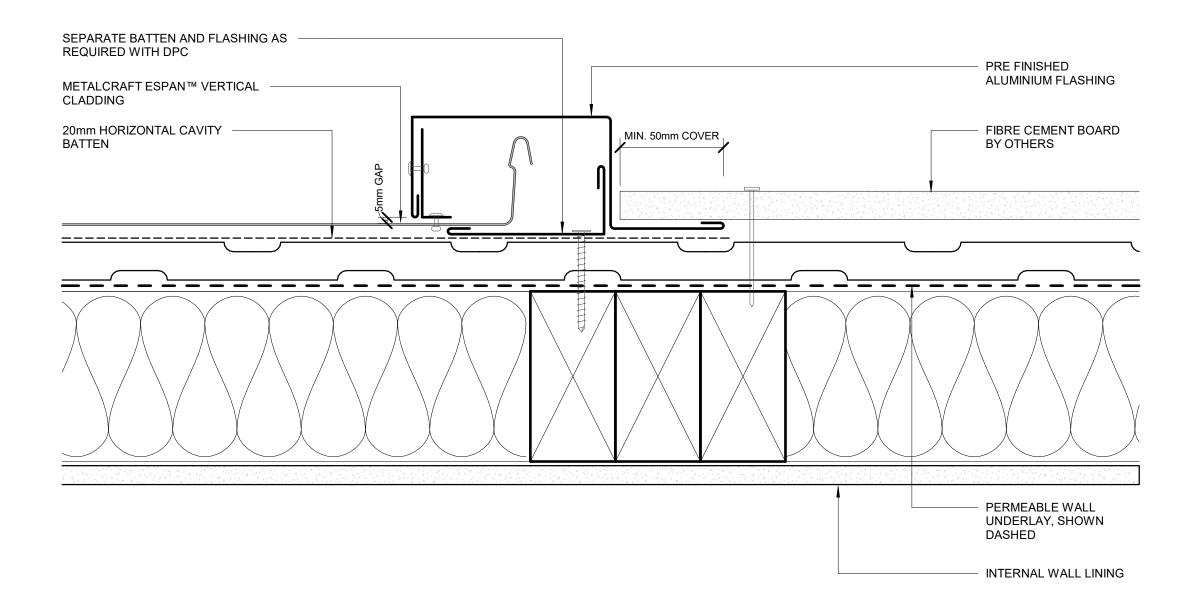




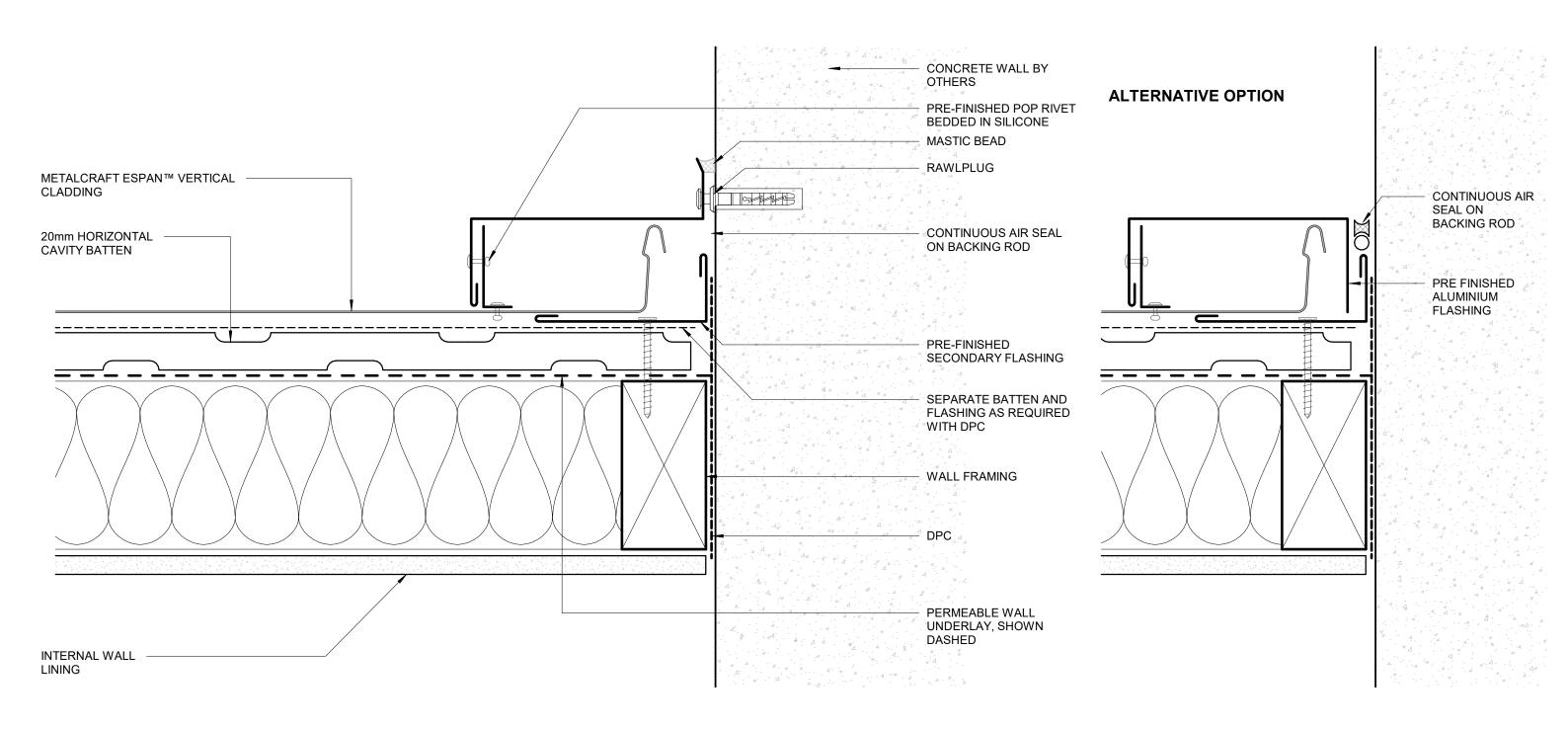
SOAKER FLASHING RESIDENTIAL VERTICAL CLADDING Rev. 2.0 Espan 340® / 470®

Scale 1:2

Reference RVEP



Date JAN 2023

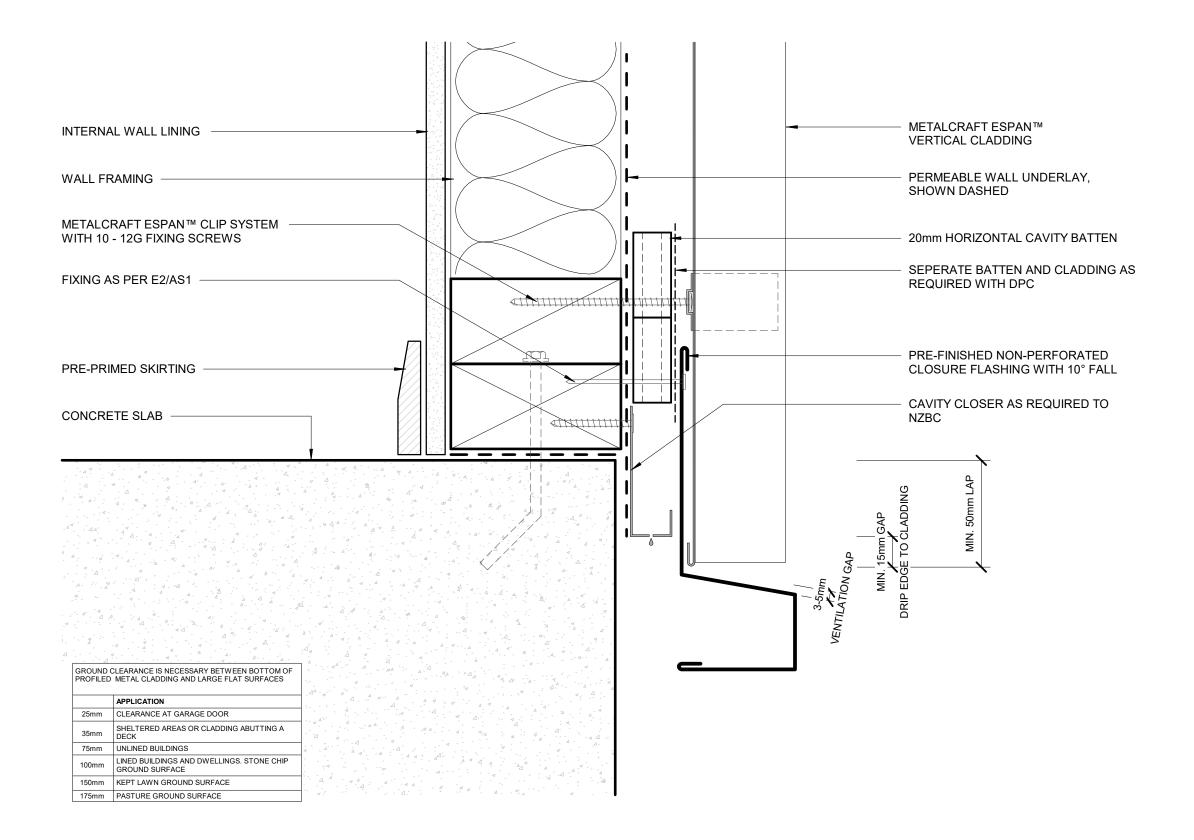




CLADDING ABUTMENT

DISCLAIMER:
All details are to be used for indicative purposes only and the designer should consult both the MRM code of practice version 3.0 / 2022, E2 and all other relevant building codes
Details of the supporting mechanisms are indicative only. Compliance of the supporting mechanisms is the responsibility of the designer. Construction detail can vary for wall cladding. The underlay is detailed as a single line for simplicity and is indicative only. Building paper type and method of installation should comply with underlay manufacturers recommendations and NZBC regulations.

Espan 340® / 470®





BOTTOM OF CLADDING (FLUSH) RESIDENTIAL VERTICAL CLADDING

Scale 1:2

B 18

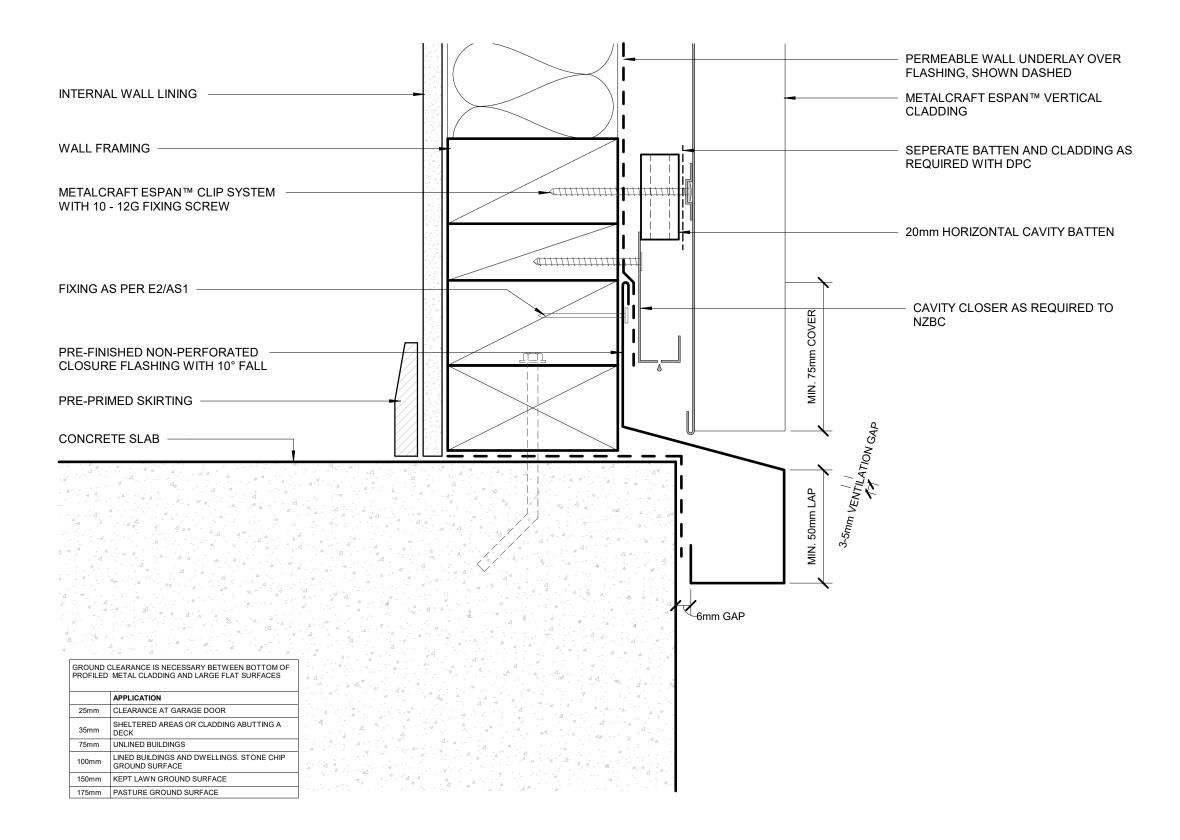
DISCLAIMER:
All details are to be used for indicative purposes only and the designer should consult both the MRM code of practice version 3.0 / 2022, E2 and all other relevant building codes
Details of the supporting mechanisms are indicative only. Compliance of the supporting mechanisms is the responsibility of the designer. Construction detail can vary for wall cladding. The underlay is detailed as a single line for simplicity and is indicative only. Building paper type and method of installation should comply with underlay manufacturers recommendations and NZBC regulations.

Date JAN 2023

Rev. 2.0

Espan 340® / 470®

Reference RVEP





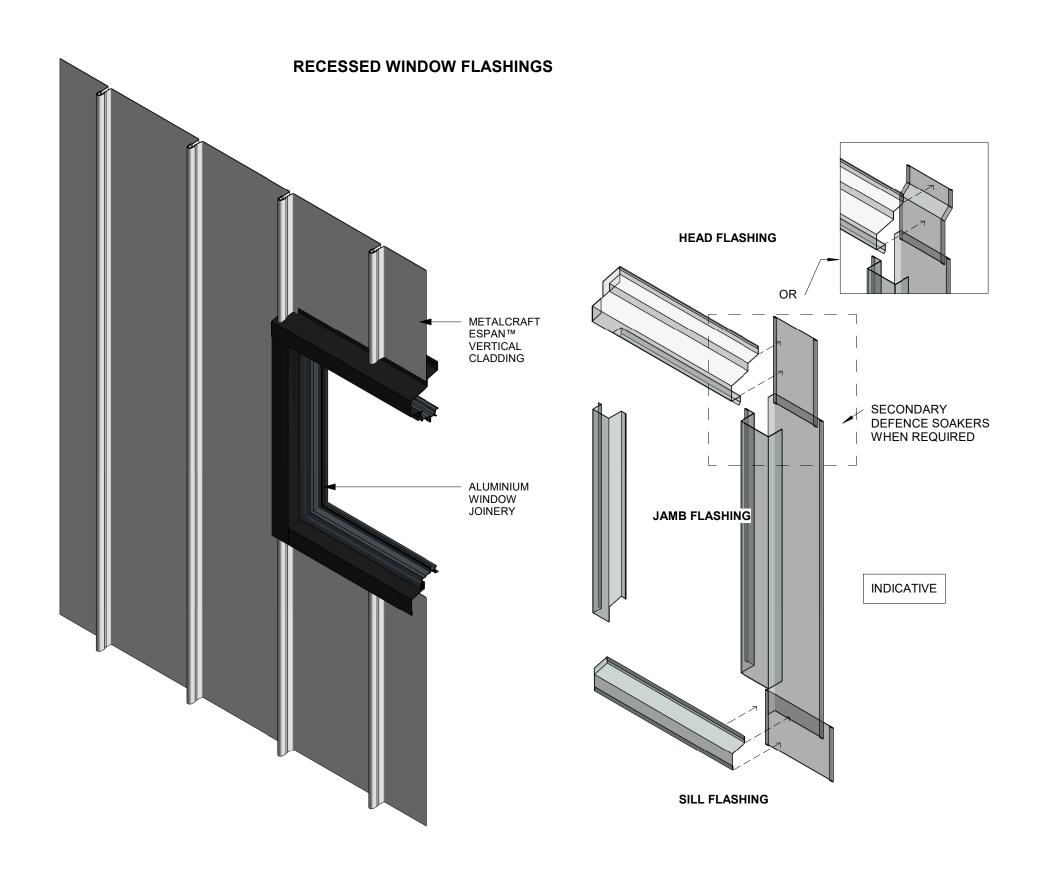
Espan 340® / 470®

BOTTOM OF CLADDING (RECESSED) Rev. 2.0

RESIDENTIAL VERTICAL CLADDING

Reference RVEP

B 19 Date JAN 2023 Scale 1 : 2

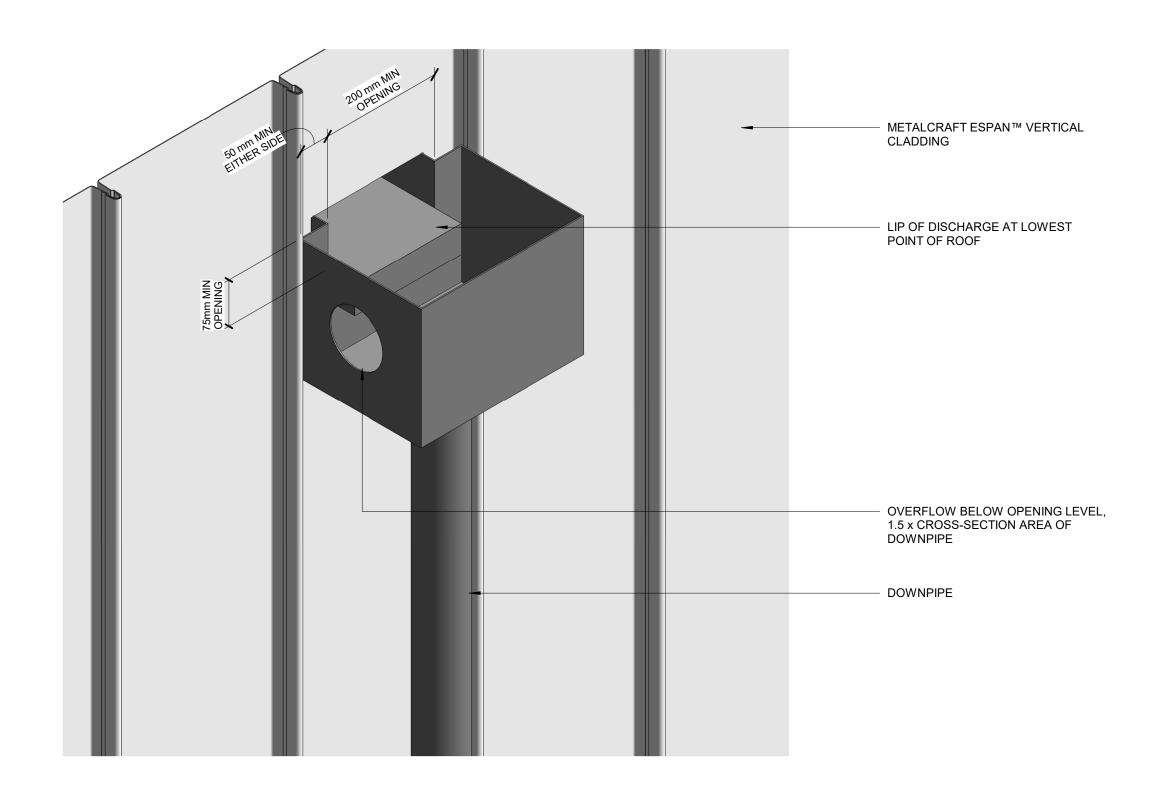




Espan 340® / 470®

Rev. 2.0

3D WINDOW FLASHINGS RESIDENTIAL VERTICAL CLADDING





DISCLAIMER:
All details are to be used for indicative purposes only and the designer should consult both the MRM code of practice version 3.0 / 2022, E2 and all other relevant building codes
Details of the supporting mechanisms are indicative only. Compliance of the supporting mechanisms is the responsibility of the designer. Construction detail can vary for wall cladding. The underlay is detailed as a single line for simplicity and is indicative only. Building paper type and method of installation should comply with underlay manufacturers recommendations and NZBC regulations.