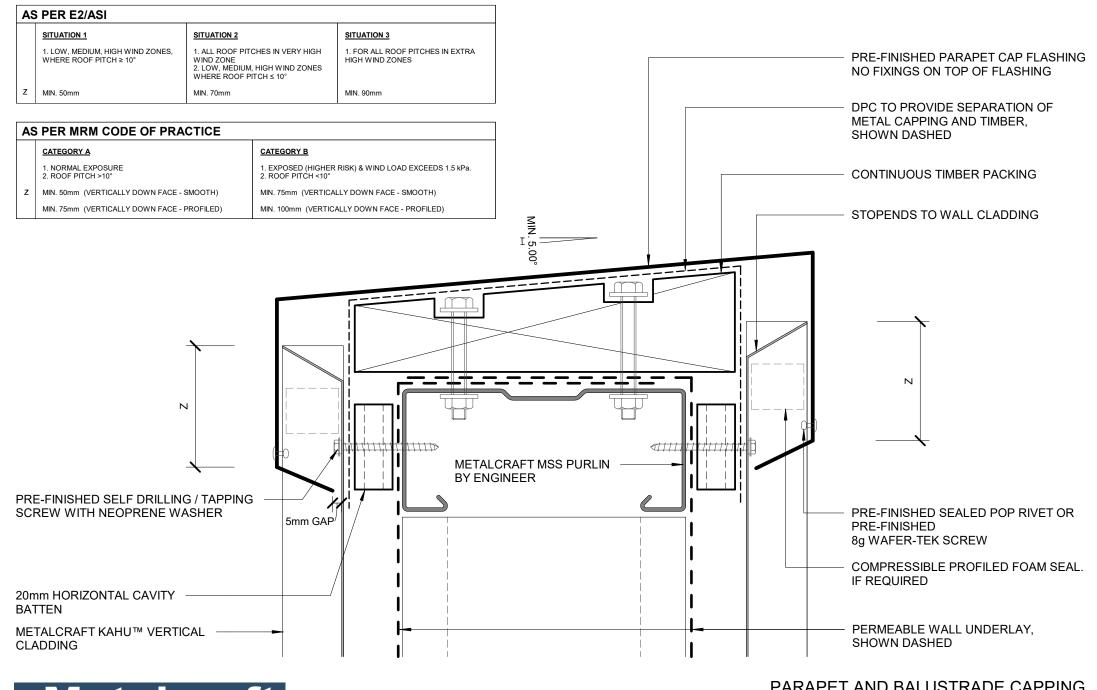
COMMERCIAL VERTICAL CLADDING

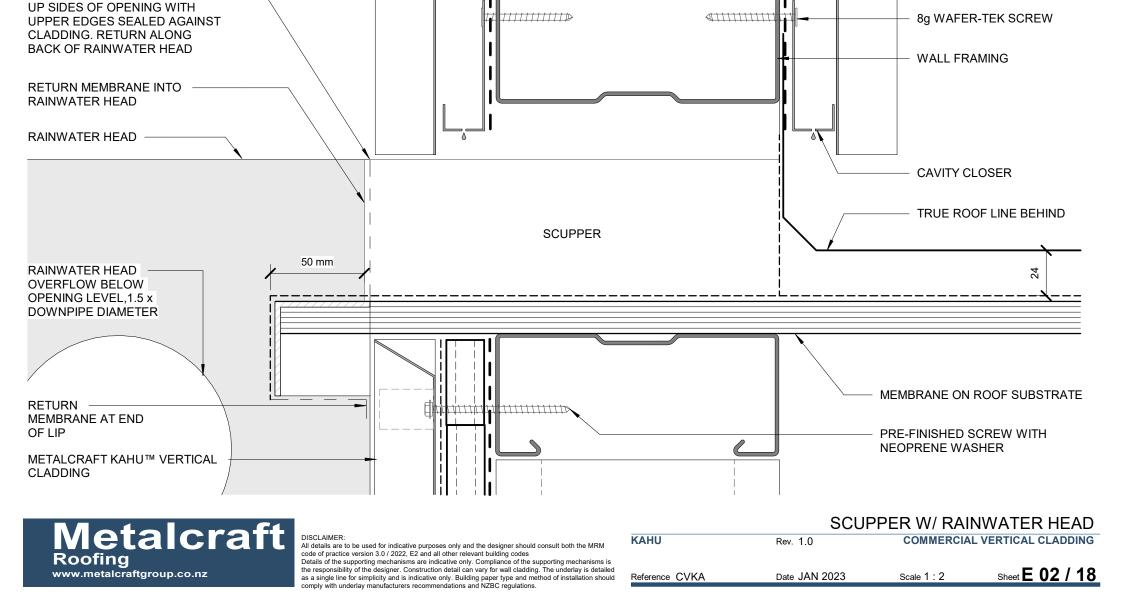
DETAIL LIST		<u>Revision</u>	Date
E 00 / 18	COVER SHEET		
E 01 / 18	PARAPET AND BALUSTRADE CAPPING	1.0	JAN 2023
E 02 / 18	SCUPPER W/ RAINWATER HEAD	1.0	JAN 2023
E 03 / 18	SOFFIT	1.0	JAN 2023
E 04 / 18	WINDOW HEAD	1.0	JAN 2023
E 05 / 18	WINDOW SILL	1.0	JAN 2023
E 06 / 18	WINDOW JAMB	1.0	JAN 2023
E 07 / 18	METERBOX HEAD	1.0	JAN 2023
E 08 / 18	METERBOX SILL	1.0	JAN 2023
E 09 / 18	METERBOX JAMB	1.0	JAN 2023
E 10 / 18	INTERNAL CORNER	1.0	JAN 2023
E 11 / 18	EXTERNAL CORNER	1.0	JAN 2023
E 12 / 18	SOAKER FLASHING	1.0	JAN 2023
E 13 / 18	CHANGE IN CLADDING	1.0	JAN 2023
E 14 / 18	CLADDING ABUTMENT	1.0	JAN 2023
E 15 / 18	BOTTOM OF CLADDING (FLUSH)	1.0	JAN 2023
E 16 / 18	BOTTOM OF CLADDING (RECESSED)	1.0	JAN 2023
E 17 / 18	3D WINDOW FLASHINGS	1.0	JAN 2023
E 18 / 18	3D RAINWATER HEAD	1.0	JAN 2023





Metalcraft Roofing www.metalcraftgroup.co.nz

KAHU	Rev. 1.0	COMMERCIA	L VERTICAL CLADDING
Reference CVKA	Date JAN 2023	Scale 1 : 2	Sheet E 01 / 18



PRE FINISHED SCREW WITH NEOPRENE WASHER

METALCRAFT KAHU™ VERTICAL

DRESSED THROUGH BASE AND

CONTINUOUS MEMBRANE

CLADDING

20mm HORIZONTAL CAVITY

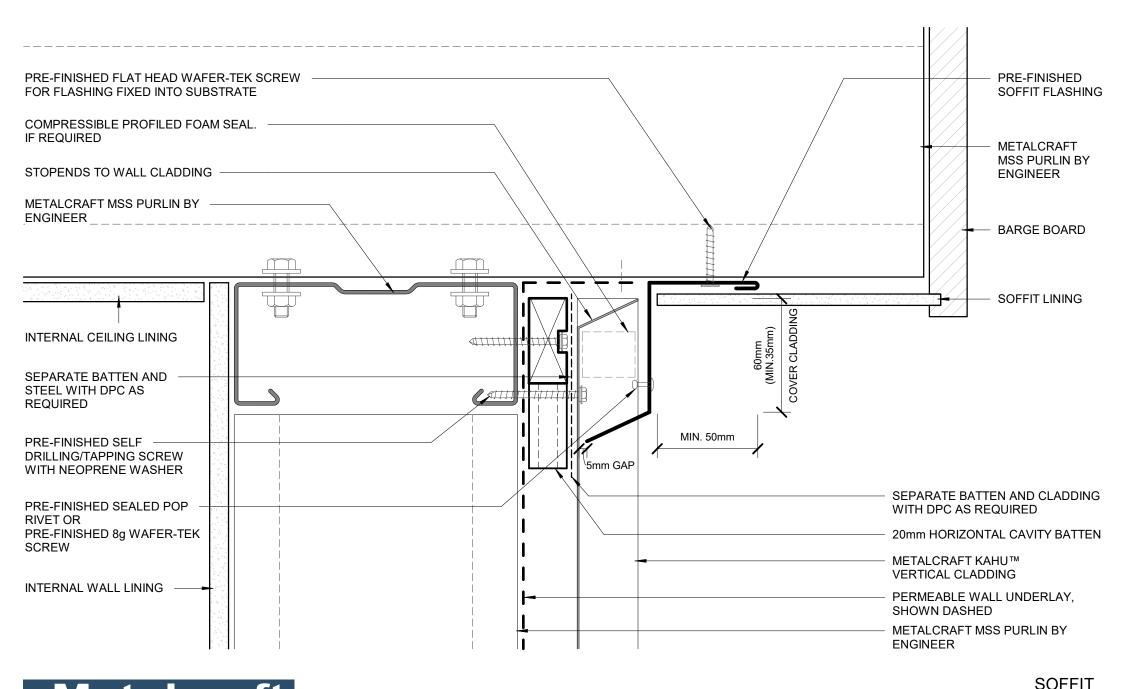
SEPARATE BATTEN AND CLADDING WITH DPC AS

PERMEABLE WALL UNDERLAY,

BATTEN

REQUIRED

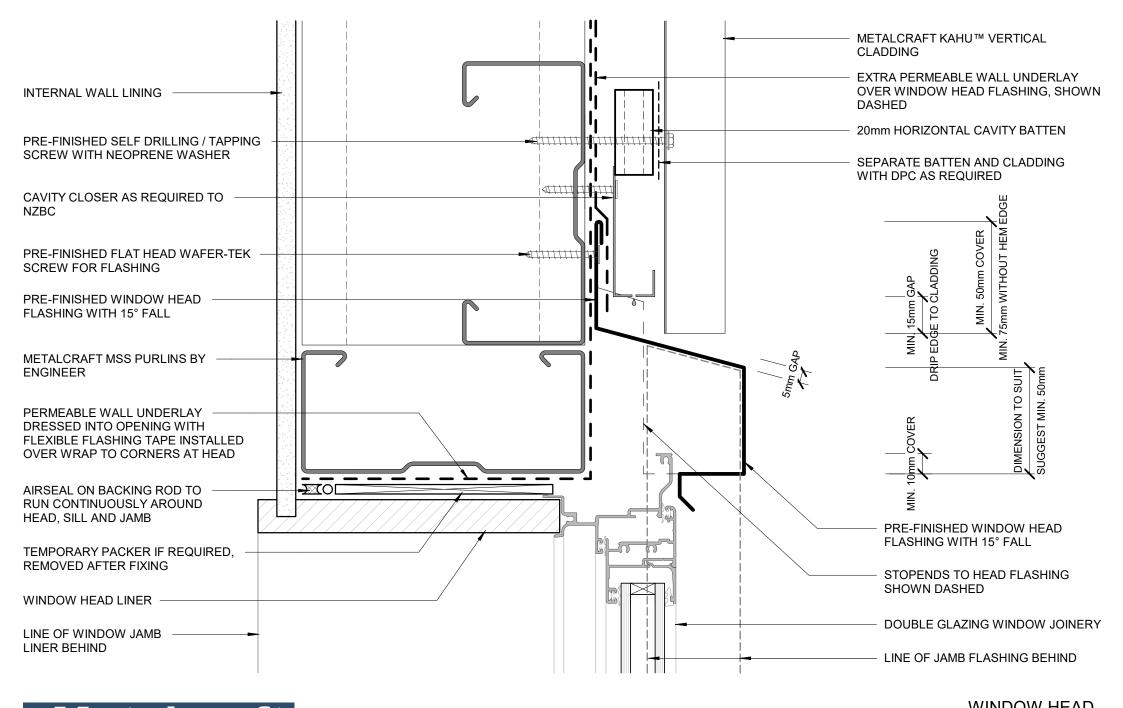
SHOWN DASHED





comply with underlay manufacturers recommendations and NZBC regulations.

KAHU	Rev. 1.0	COMMERCIAL VERTICAL CLADDING	
Reference CVKA	Date JAN 2023	Scale 1 : 2	Sheet E 03 / 18

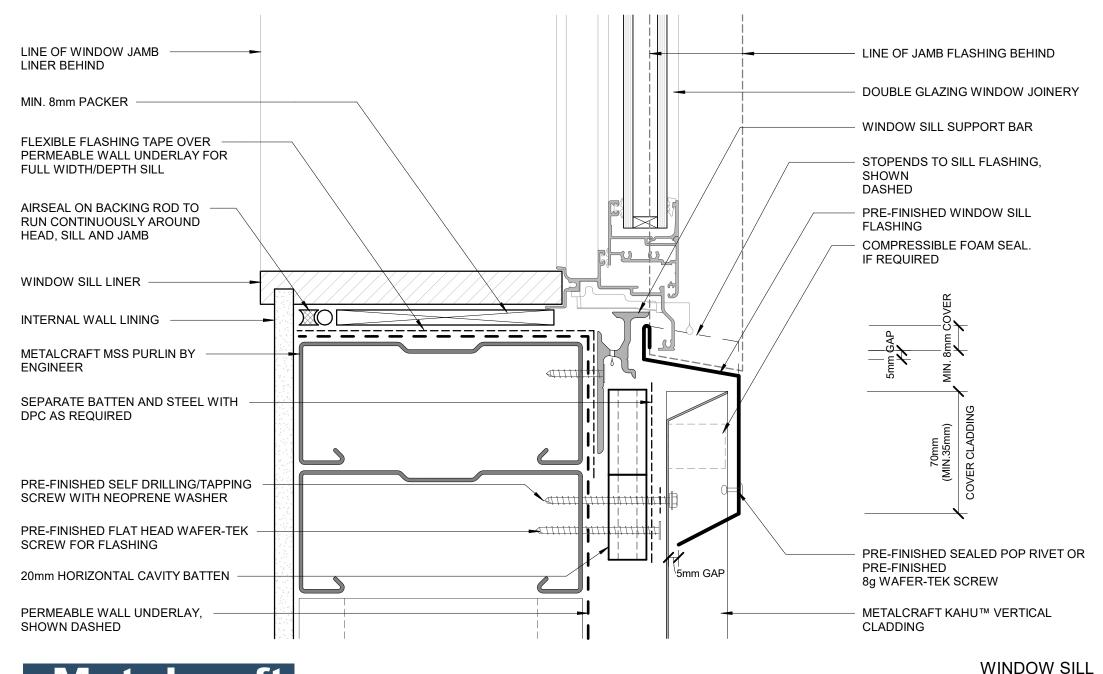




DISCLAIMER: All details are to be used for indicative purposes only and the designer should consult both the MRM code of practice version 3.0 / 2022, E2 and all other relevant building codes Details of the supporting mechanisms are indicative only. Compliance of the supporting mechanisms is

the responsibility of the designer. Construction detail can vary for wall cladding. The underlay is detailed as a single line for simplicity and is indicative only. Building paper type and method of installation should comply with underlay manufacturers recommendations and NZBC regulations.

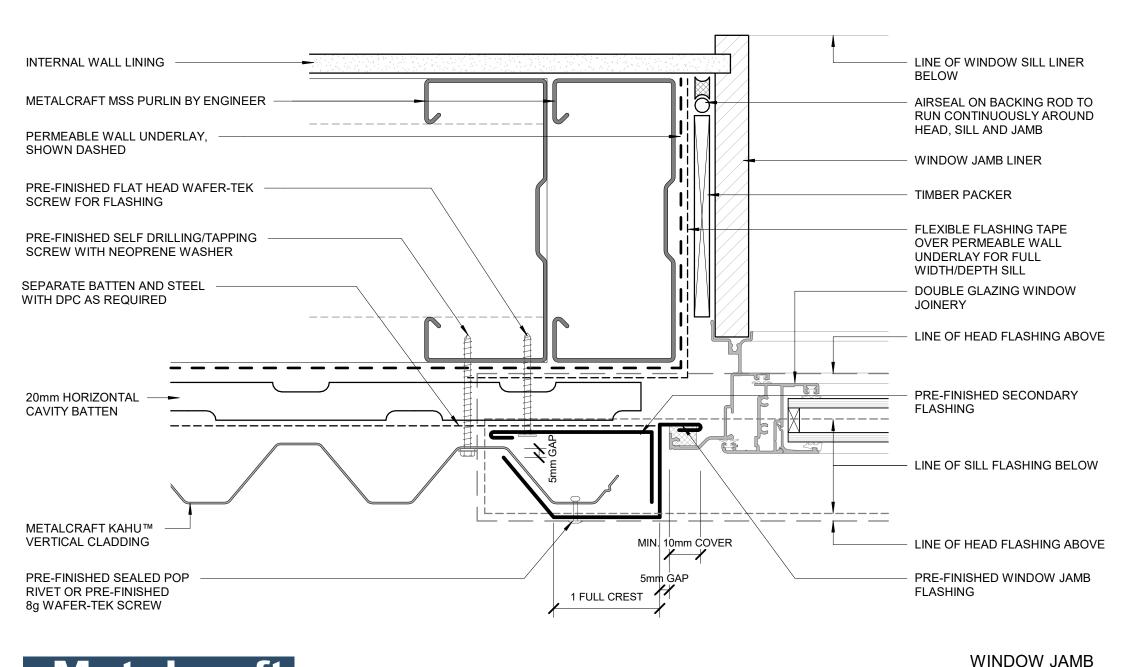
КАНИ	Rev. 10		
	Nev. 1.0	COMMERCIA	
Reference CVKA	Date JAN 2023	Scale 1 : 2	Sheet E 04 / 18





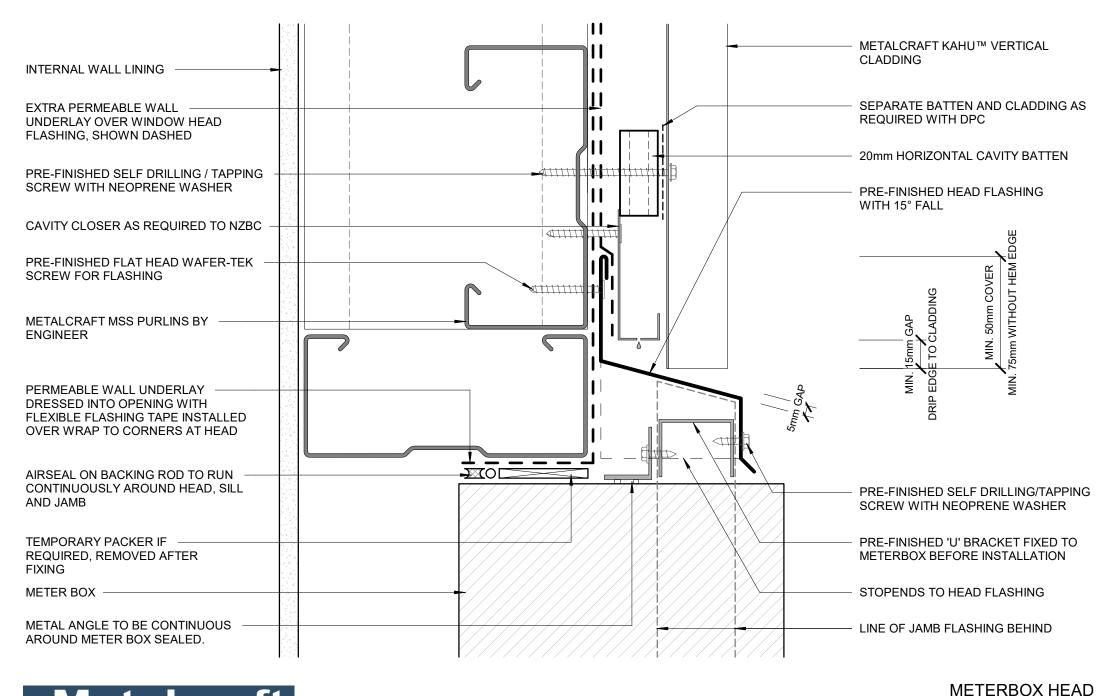
comply with underlay manufacturers recommendations and NZBC regulations.

KAHU	Rev. 1.0	COMMERCIA	L VERTICAL CLADDING
Reference CVKA	Date JAN 2023	Scale 1 : 2	Sheet E 05 / 18



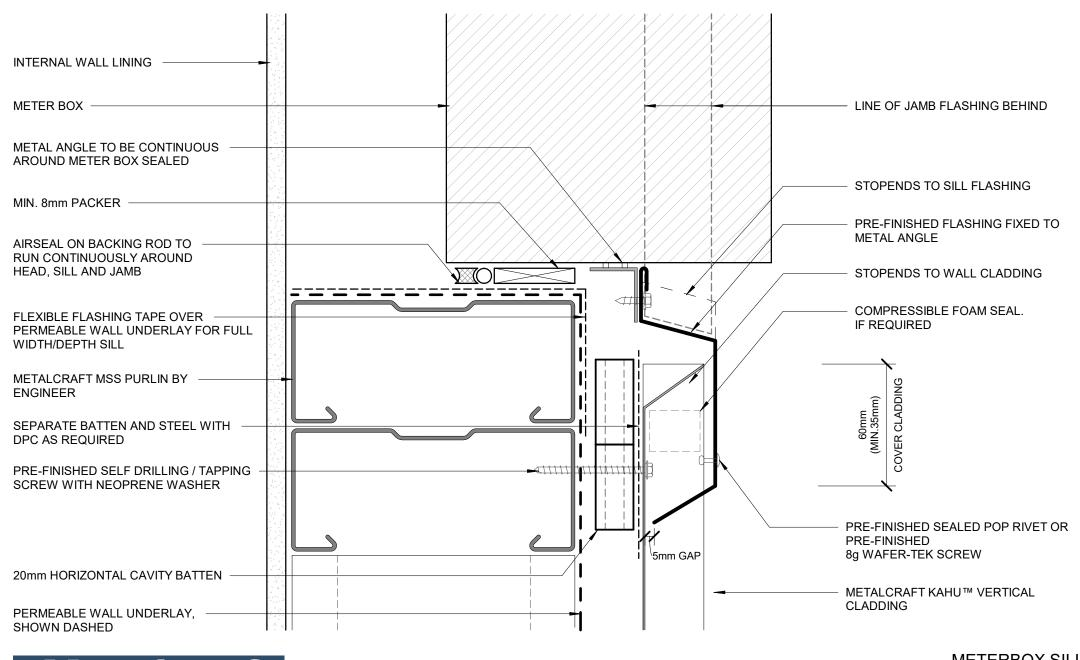


KAHU	Rev. 1.0	COMMERCIAL VERTICAL CLADDING	
Reference CVKA	Date JAN 2023	Scale 1 : 2	Sheet E 06 / 18



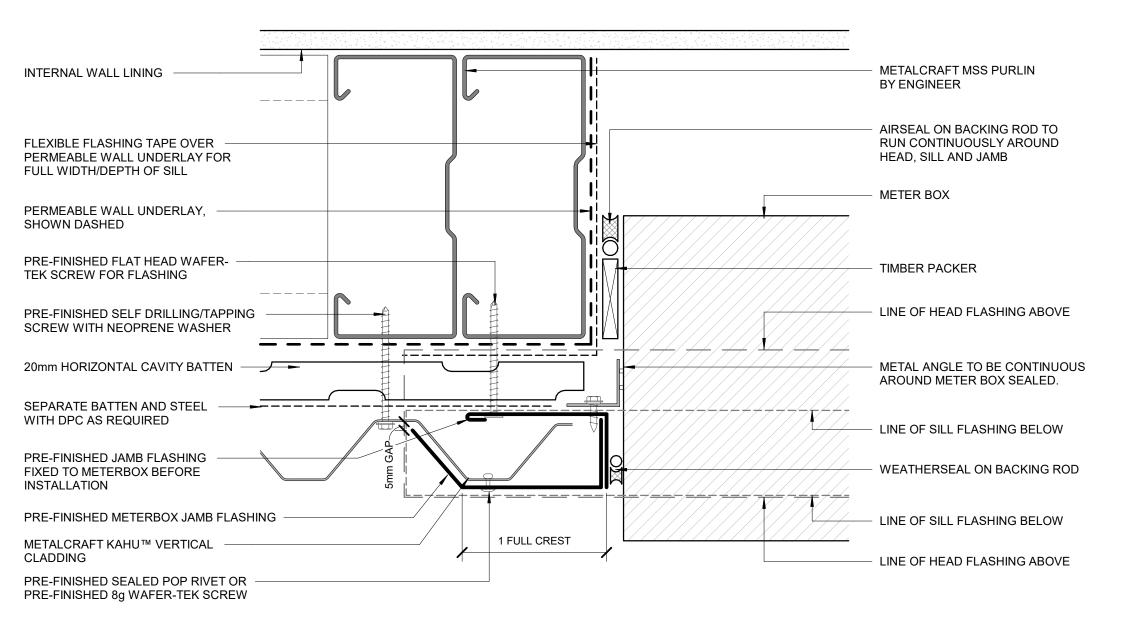


KAHU	Rev. 1.0	COMMERCIAL VERTICAL CLADDING	
Reference CVKA	Date JAN 2023	Scale 1 : 2	Sheet E 07 / 18



Metalcraft Roofing www.metalcraftgroup.co.nz

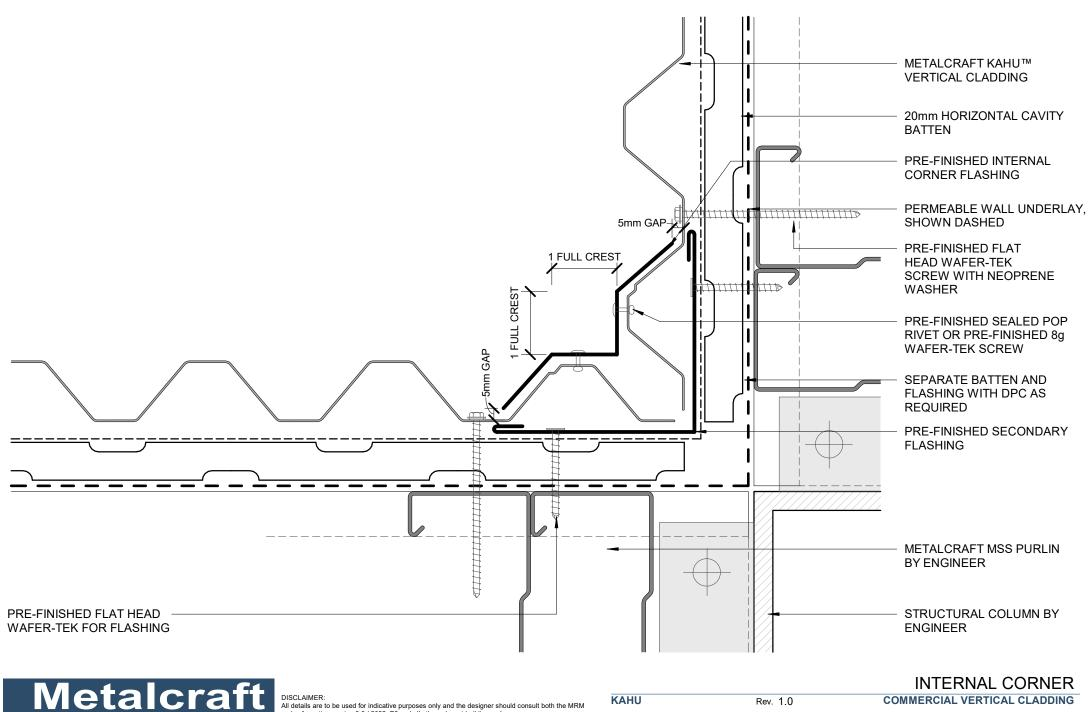
		IV	IETERBOX SILL
KAHU	Rev. 1.0	COMMERCIA	L VERTICAL CLADDING
Reference CVKA	Date JAN 2023	Scale 1 : 2	Sheet E 08 / 18
51101			





KAHU	Rev. 1.0	COMMERCIAL VERTICAL CLADDING	
Reference CVKA	Date JAN 2023	Scale 1 : 2	Sheet E 09 / 18

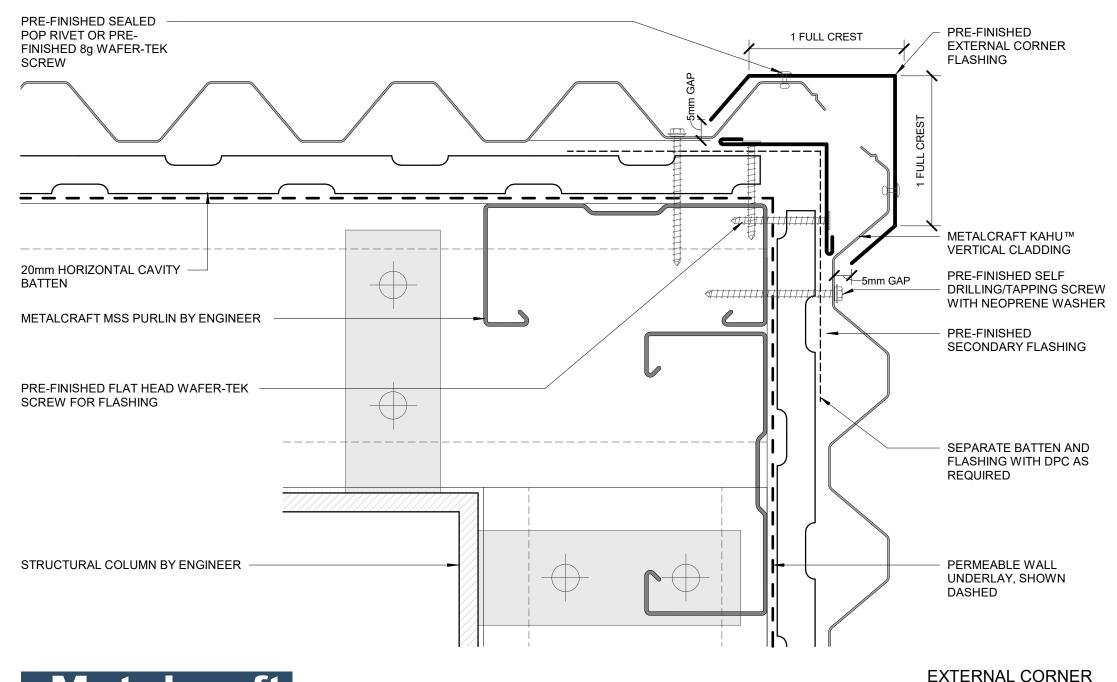
METERBOX JAMB



Roofing

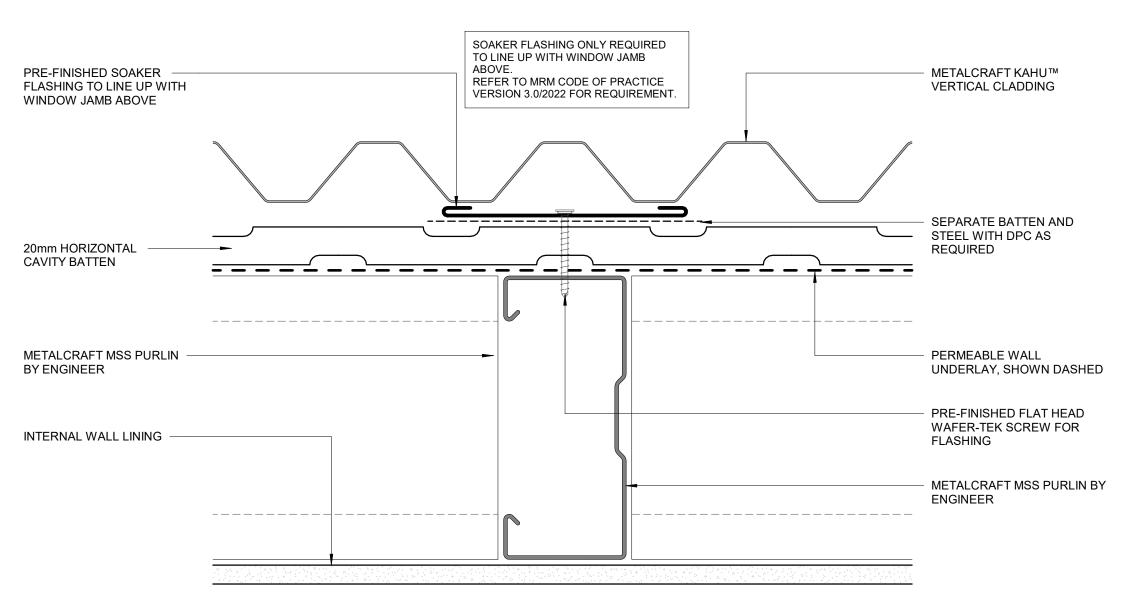
www.metalcraftgroup.co.nz

KAHU	Rev. 1.0	COMMERCIA	L VERTICAL CLADDING
Reference CVKA	Date JAN 2023	Scale 1 : 2	Sheet E 10 / 18



Metalcraft Roofing www.metalcraftgroup.co.nz

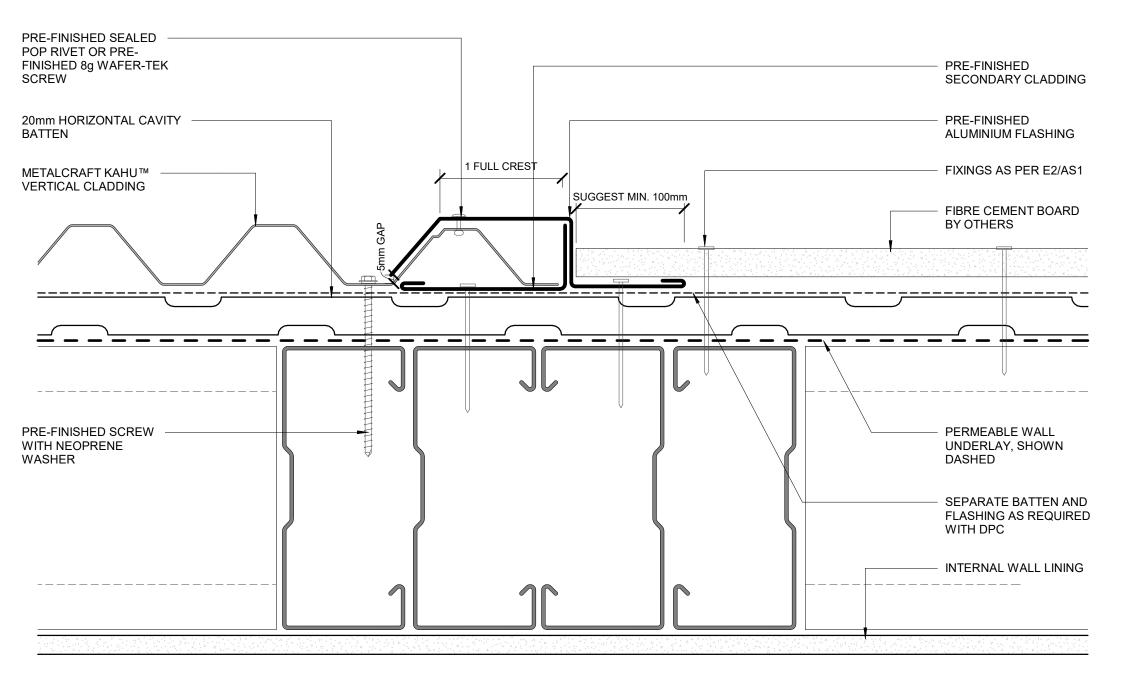
KAHU	Rev. 1.0	COMMERCIAL V	ERTICAL CLADDING
Reference CVKA	Date JAN 2023	Scale 1 : 2	Sheet E 11 / 18





KAHU	Rev. 1.0	COMMERCIA	L VERTICAL CLADDING
Reference CVKA	Date JAN 2023	Scale 1 : 2	Sheet E 12 / 18

SOAKER FLASHING

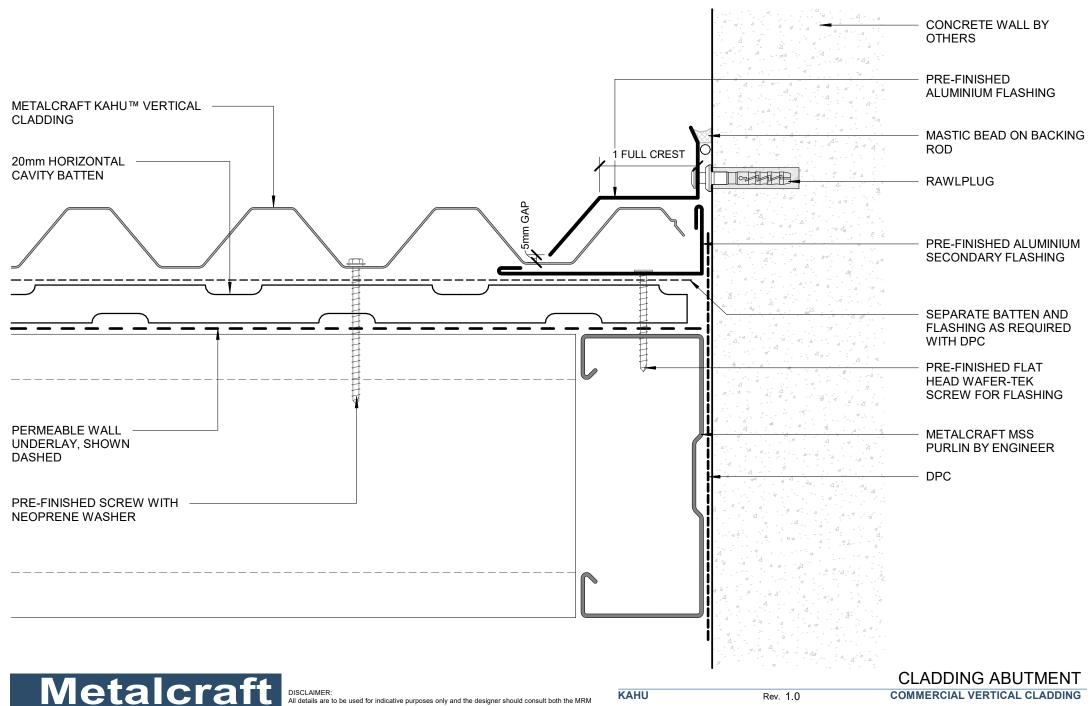


Metalcraft Roofing www.metalcraftgroup.co.nz

DISCLAIMER: All details are to be used for indicative purposes only and the designer should consult both the MRM code of practice version 3.0 / 2022, E2 and all other relevant building codes Details of the supporting mechanisms are indicative only. Compliance of the supporting mechanisms is the responsibility of the designer. Construction detail can vary for wall cladding. The underlay is detailed as a single line for simplicity and is indicative only. Building paper type and method of installation should comply with underlay manufacturers recommendations and NZBC regulations.

KAHU	Rev. 1.0	COMMERCIAI	L VERTICAL CLADDING
Reference CVKA	Date JAN 2023	Scale 1 : 2	Sheet E 13 / 18

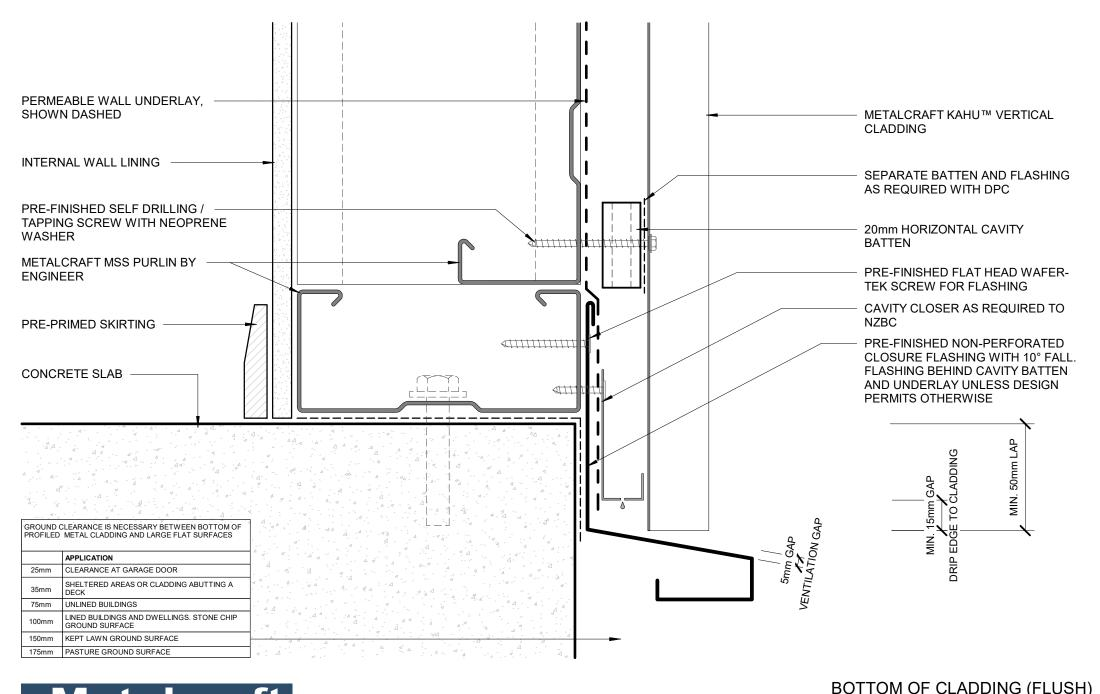
CHANGE IN CLADDING



Roofing

www.metalcraftgroup.co.nz

KAHU	Rev. 1.0	COMMERCIAL VERTICAL CLADDING	
Reference CVKA	Date JAN 2023	Scale 1 : 2	Sheet E 14 / 18



Reference CVKA



DISCLAIMER: All details are to be used for indicative purposes only and the designer should consult both the MRM code of practice version 3.0 / 2022, E2 and all other relevant building codes Details of the supporting mechanisms are indicative only. Compliance of the supporting mechanisms is the responsibility of the designer. Construction detail can vary for wall cladding. The underlay is detailed as a single line for simplicity and is indicative only. Building paper type and method of installation should

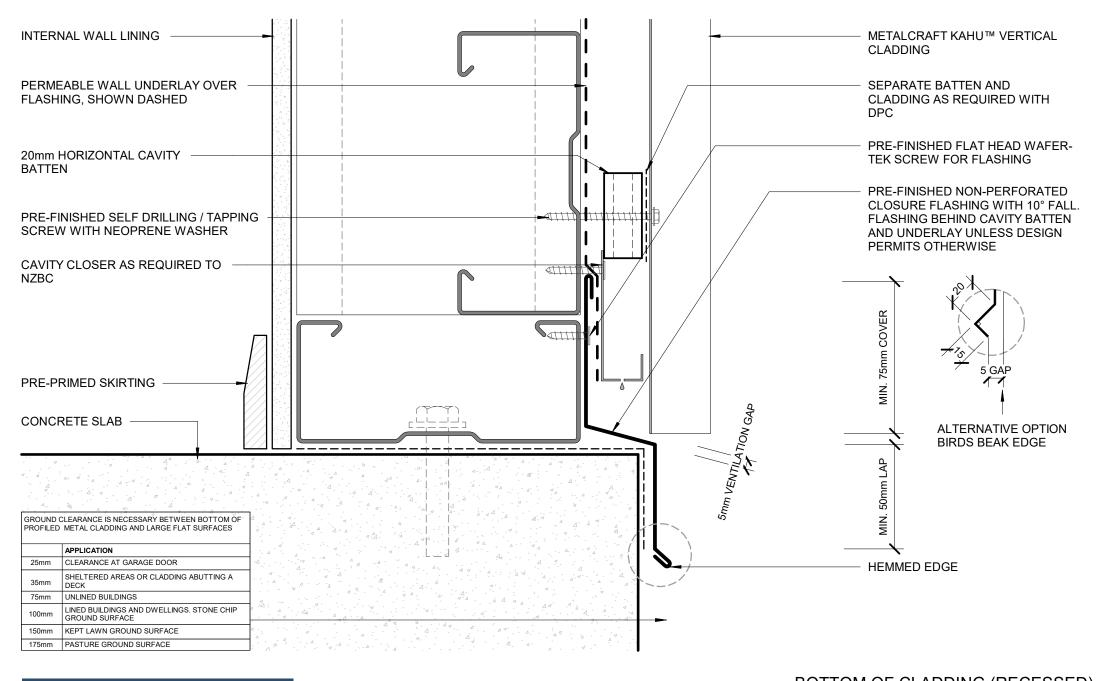
comply with underlay manufacturers recommendations and NZBC regulations.

Rev. 1.0	COMMERCIAL VERTICAL CLADDING

Scale 1:2

Date JAN 2023

Sheet E 15 / 18

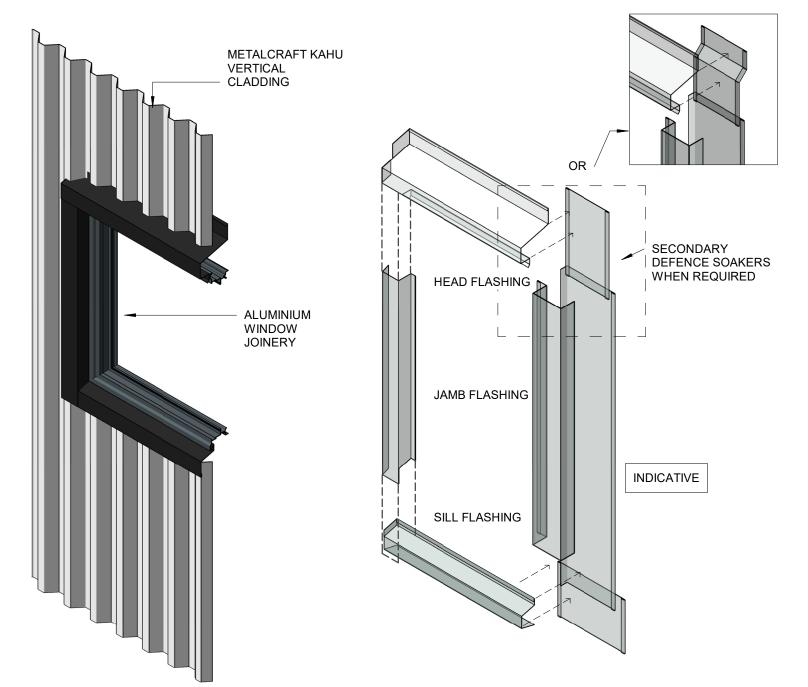


Reference CVKA

Metalcraft Roofing www.metalcraftgroup.co.nz

BOLLOWIC	OF CLADDING (RECESSED)
Rev. 1.0	COMMERCIAL VERTICAL CLADDING

Date JAN 2023	Scale 1:2	Sheet E 16 / 18



Reference CVKA

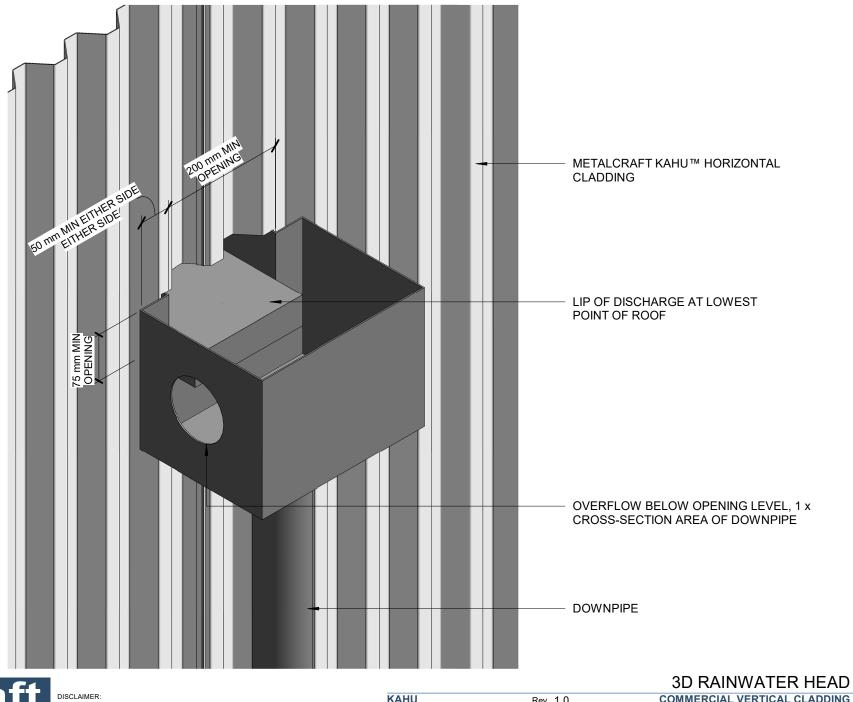
Rev. 1.0

Date JAN 2023



3D WINDOW FLASHINGS	
COMMERCIAL VERTICAL CLADDING	

Scale	Sheet E 17 / 18





Reference CVKA

KAHU

Rev. 1.0	COMMERC	IAL VERTICAL CLADDING
Date JAN 2023	Scale	Sheet E 18 / 18