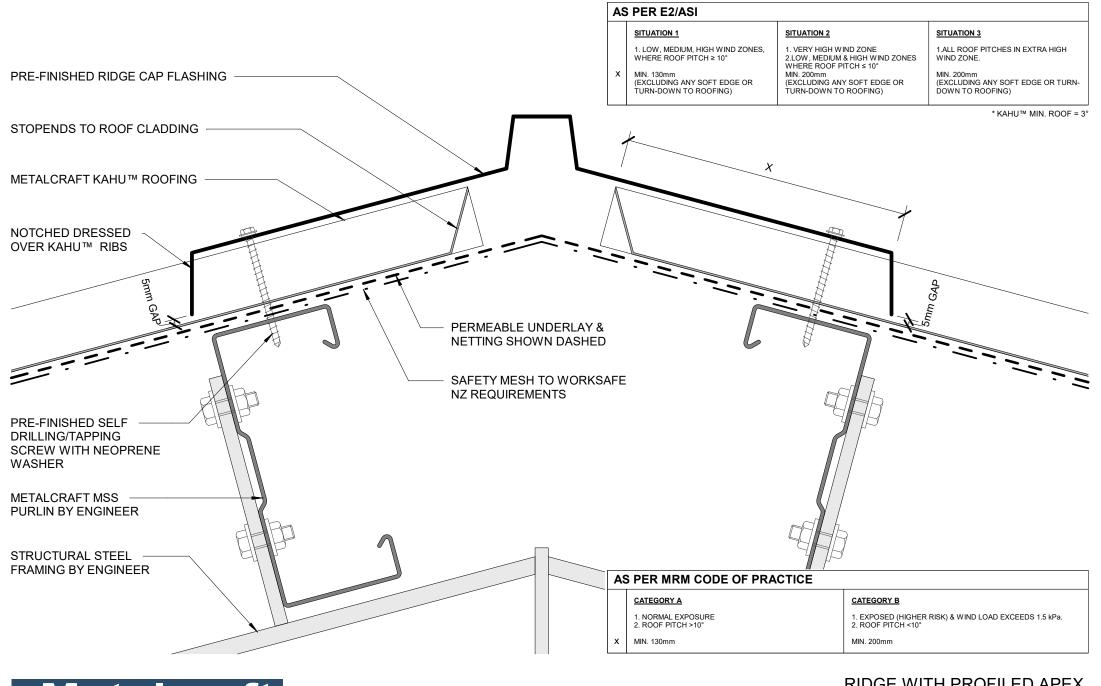
KAHU

COMMERCIAL ROOFING

DETAIL LIST		Revision	<u>Date</u>
D 00 / 17	COVER SHEET		
D 01 / 17	RIDGE WITH PROFILED APEX	1.0	JAN 2023
D 02 / 17	RIDGE WITH NON PROFILED APEX	1.0	JAN 2023
D 03 / 17	SAWTOOTH RIDGE	1.0	JAN 2023
D 04 / 17	INTERNAL GUTTER	1.0	JAN 2023
D 05 / 17	FLUSH EAVE WITH PAN FIXED GUTTER	1.0	JAN 2023
D 06 / 17	FLUSH EAVE WITH EXTERNAL GUTTER BRACKET	1.0	JAN 2023
D 07 / 17	BARGE WITH PROFILED CLADDING	1.0	JAN 2023
D 08 / 17	BARGE OVERHANG	1.0	JAN 2023
D 09 / 17	PARAPET WITH TRANSVERSE APRON	1.0	JAN 2023
D 10 / 17	TRANSVERSE APRON	1.0	JAN 2023
D 11 / 17	PARALLEL APRON	1.0	JAN 2023
D 12 / 17	PARALLEL HIDDEN GUTTER	1.0	JAN 2023
D 13 / 17	PARALLEL HIDDEN GUTTER (2 PART FLASHING)	1.0	JAN 2023
D 14 / 17	ROOF STEP	1.0	JAN 2023
D 15 / 17	TRANSLUCENT SHEETS - LONG SECTION	1.0	JAN 2023
D 16 / 17	TRANSLUCENT SHEETS - CROSS	1.0	JAN 2023
D 17 / 17	3D TRANSLUCENT SHEETS	1.0	JAN 2023







DISCLAIMER:
All details are to be used for indicative purposes only and the designer should consult both the MRM code of practice version 3.0 / 2022, E2 and all other relevant building codes

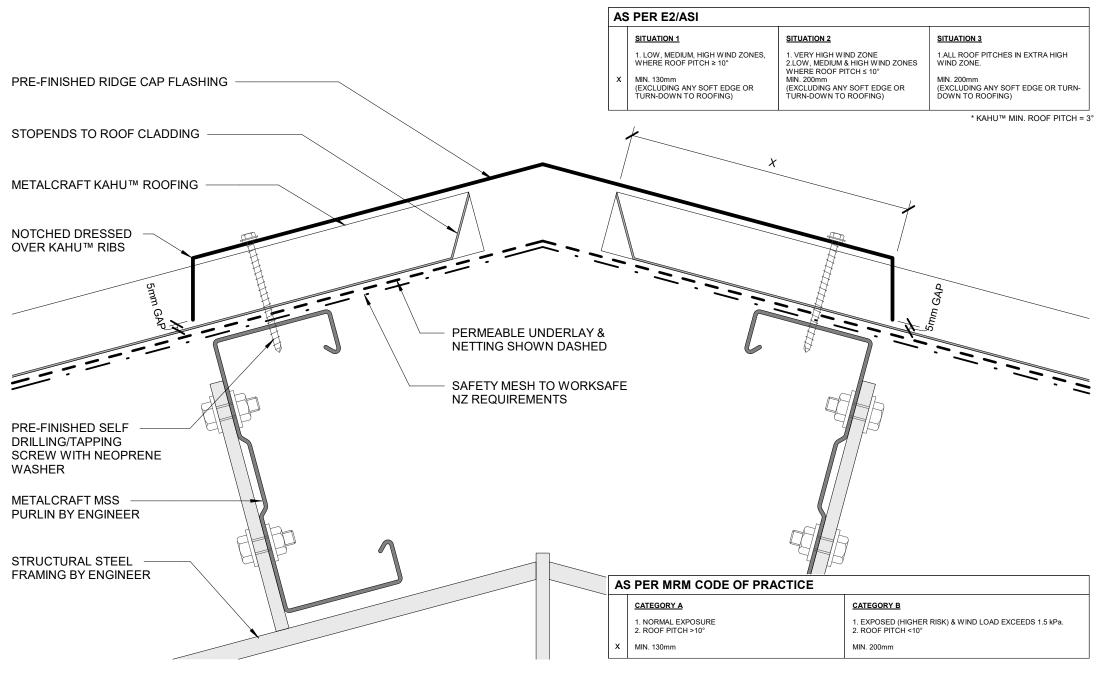
Details of the supporting mechanisms are indicative only. Compliance of the supporting mechanisms is

the responsibility of the designer. Construction detail can vary for wall cladding. The underlay is detailed as a single line for simplicity and is indicative only. Building paper type and method of installation should comply with underlay manufacturers recommendations and NZBC regulations.

RIDGE WITH PROFILED APEX

KAHU COMMERCIAL ROOFING Rev. 1.0

Sheet **D** 01 / 17 Date JAN 2023 Scale 1:2 Reference CRKA



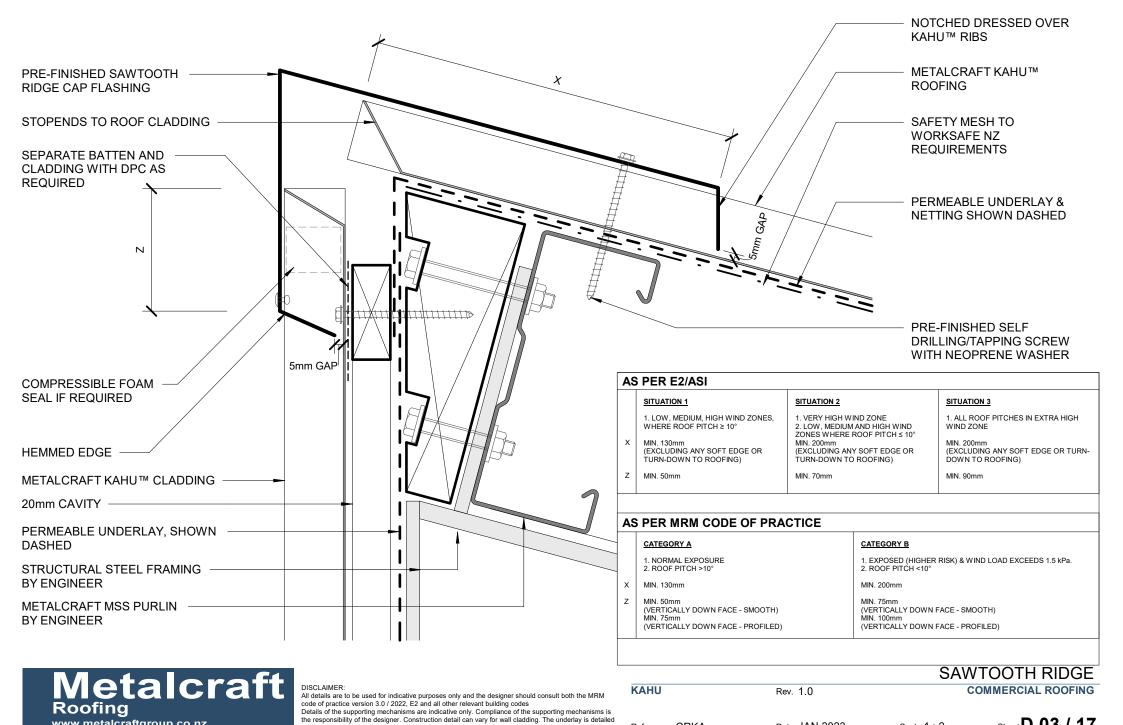


the responsibility of the designer. Construction detail can vary for wall cladding. The underlay is detailed as a single line for simplicity and is indicative only. Building paper type and method of installation should comply with underlay manufacturers recommendations and NZBC regulations.

RIDGE WITH NON PROFILED APEX

KAHU COMMERCIAL ROOFING Rev. 1.0

Sheet **D** 02 / 17 Date JAN 2023 Scale 1:2 Reference CRKA



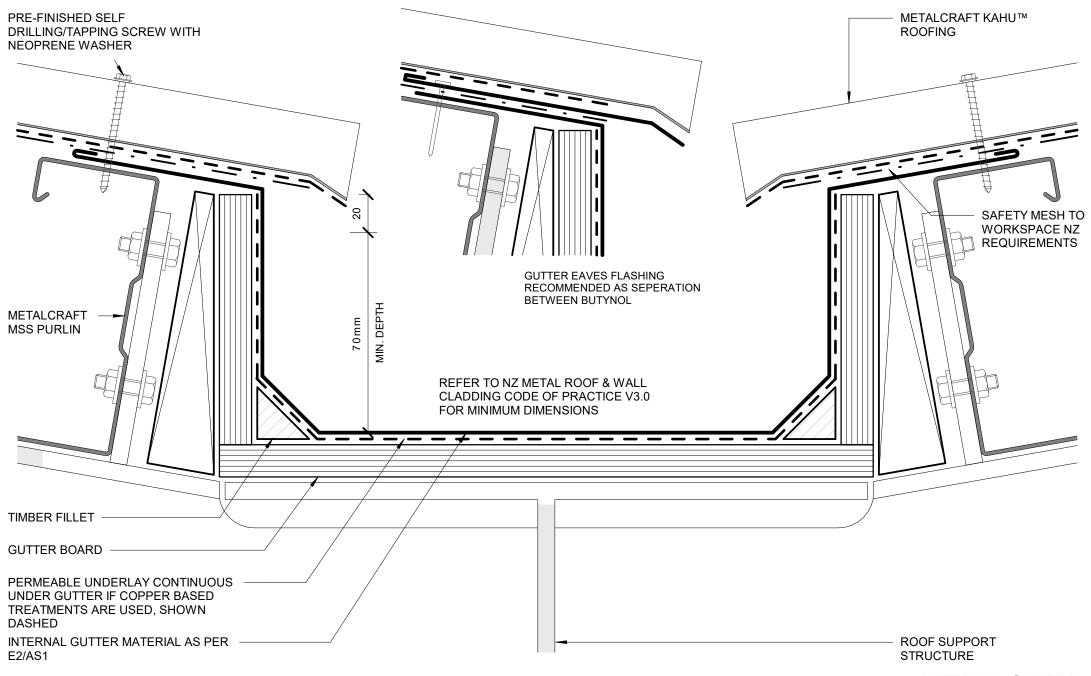
the responsibility of the designer. Construction detail can vary for wall cladding. The underlay is detailed

as a single line for simplicity and is indicative only. Building paper type and method of installation should

comply with underlay manufacturers recommendations and NZBC regulations.

www.metalcraftgroup.co.nz

Sheet **D** 03 / 17 Date JAN 2023 Scale 1:2 Reference CRKA



KAHU

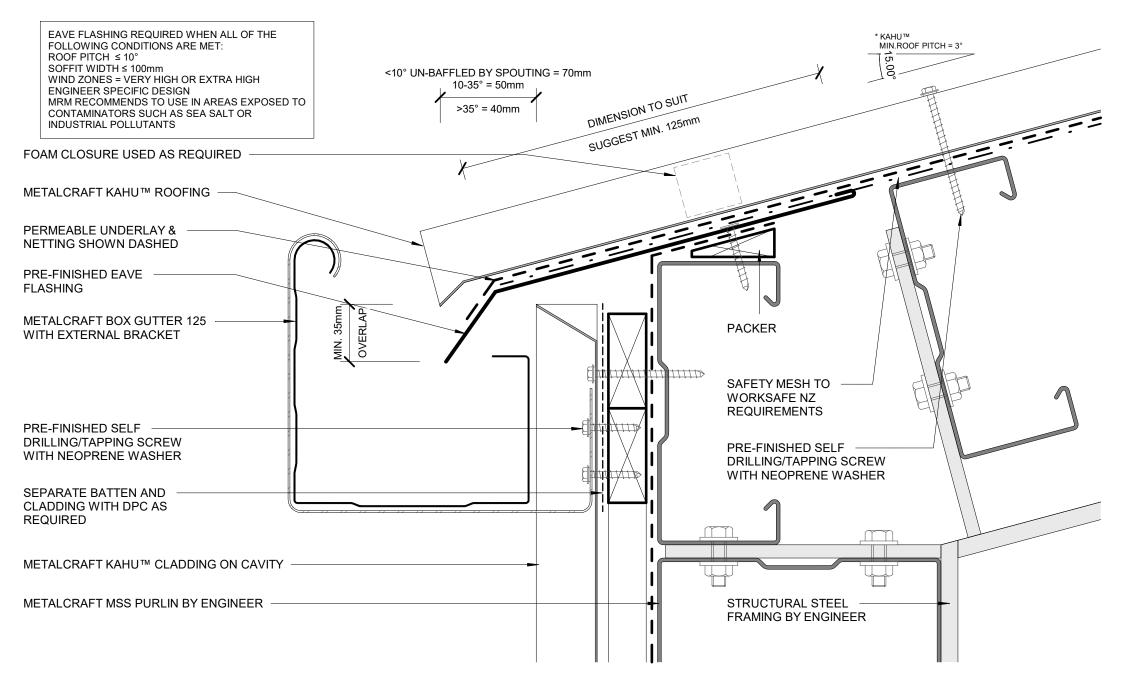


DISCLAIMER:
All details are to be used for indicative purposes only and the designer should consult both the MRM code of practice version 3.0 / 2022, E2 and all other relevant building codes
Details of the supporting mechanisms are indicative only. Compliance of the supporting mechanisms is the responsibility of the designer. Construction detail can vary for wall cladding. The underlay is detailed as a single line for simplicity and is indicative only. Building paper type and method of installation should comply with underlay manufacturers recommendations and NZBC regulations.

INTERNAL GUTTER Rev. 1.0 **COMMERCIAL ROOFING**

Date JAN 2023 Scale 1:2 Reference CRKA

Sheet **D 04 / 17**



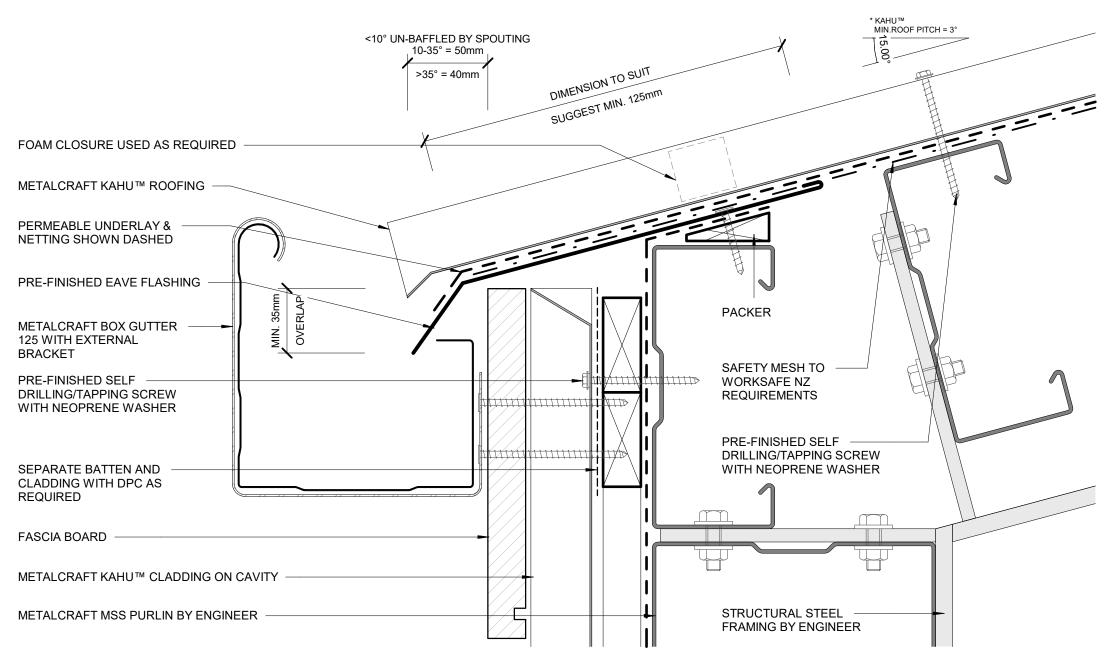


the responsibility of the designer. Construction detail can vary for wall cladding. The underlay is detailed as a single line for simplicity and is indicative only. Building paper type and method of installation should comply with underlay manufacturers recommendations and NZBC regulations.

FLUSH EAVE WITH PAN FIXED GUTTER

KAHU Rev. 1.0 **COMMERCIAL ROOFING**

Sheet **D** 05 / 17 Date JAN 2023 Scale 1:2 Reference CRKA



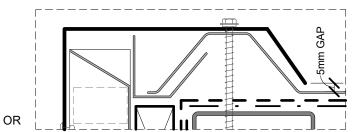


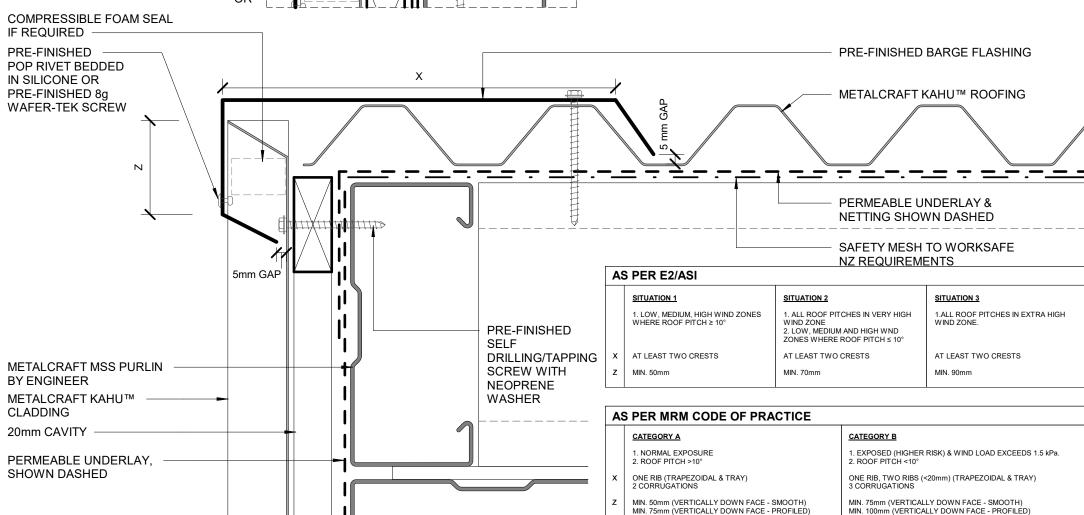
DISCLAIMER:
All details are to be used for indicative purposes only and the designer should consult both the MRM code of practice version 3.0 / 2022, E2 and all other relevant building codes
Details of the supporting mechanisms are indicative only. Compliance of the supporting mechanisms is the responsibility of the designer. Construction detail can vary for wall cladding. The underlay is detailed as a single line for simplicity and is indicative only. Building paper type and method of installation should comply with underlay manufacturers recommendations and NZBC regulations.

FLUSH EAVE WITH EXTERNAL GUTTER BRACKET

KAHU Rev. 1.0 **COMMERCIAL ROOFING**

Sheet **D** 06 / 17 Date JAN 2023 Scale 1:2 Reference CRKA





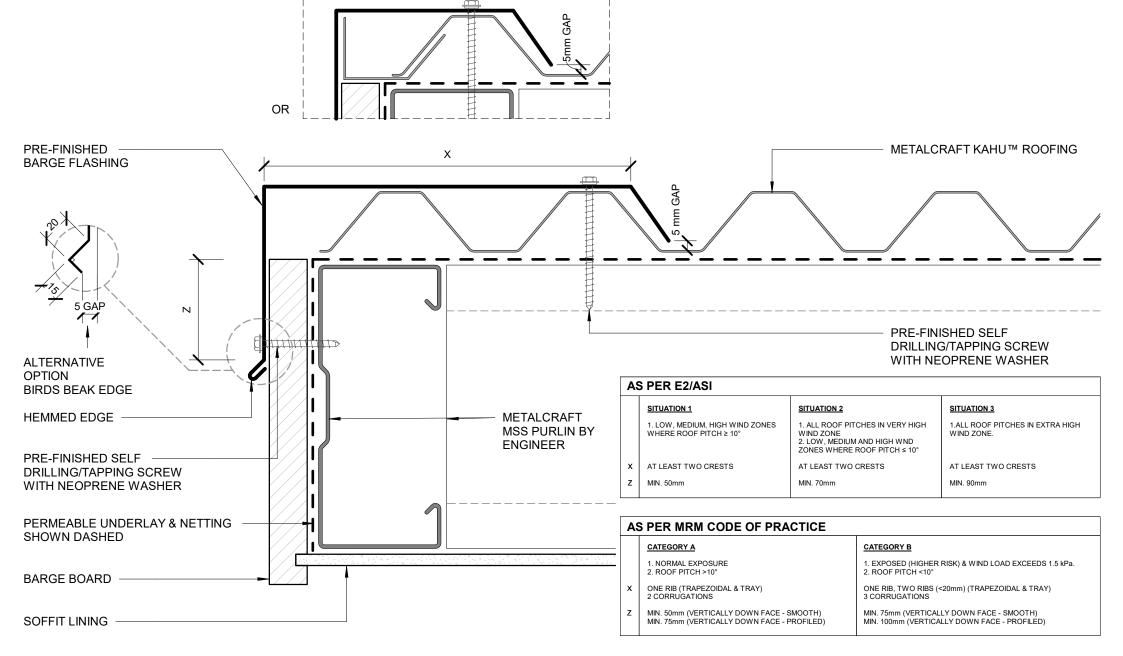
DISCLAIMER:
All details are to be used for indicative purposes only and the designer should consult both the MRM code of practice version 3.0 / 2022, E2 and all other relevant building codes
Details of the supporting mechanisms are indicative only. Compliance of the supporting mechanisms is

the responsibility of the designer. Construction detail can vary for wall cladding. The underlay is detailed as a single line for simplicity and is indicative only. Building paper type and method of installation should comply with underlay manufacturers recommendations and NZBC regulations.

BARGE WITH PROFILED CLADDING

KAHU **COMMERCIAL ROOFING** Rev. 1.0

Sheet **D** 07 / 17 Date JAN 2023 Scale 1:2 Reference CRKA



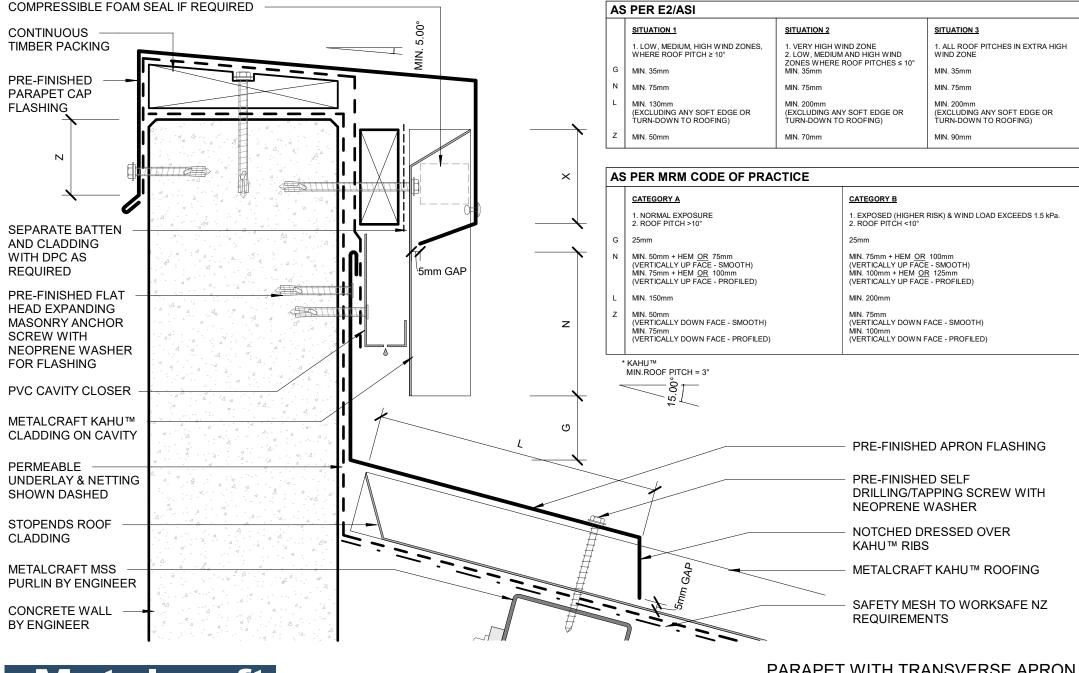
DISCLAIMER:
All details are to be used for indicative purposes only and the designer should consult both the MRM code of practice version 3.0 / 2022, E2 and all other relevant building codes
Details of the supporting mechanisms is indicative only. Compliance of the supporting mechanisms is the responsibility of the designer. Construction detail can vary for wall cladding. The underlay is detailed as a single line for simplicity and is indicative only. Building paper type and method of installation should comply with underlay manufacturers recommendations and NZBC regulations.

BARGE OVERHANG

KAHU Rev. 1.0 **COMMERCIAL ROOFING**

Date JAN 2023 Scale 1:2 Reference CRKA

Sheet **D** 08 / 17



DISCLAIMER:
All details are to be used for indicative purposes only and the designer should consult both the MRM code of practice version 3.0 / 2022, E2 and all other relevant building code to the purpose of the purp

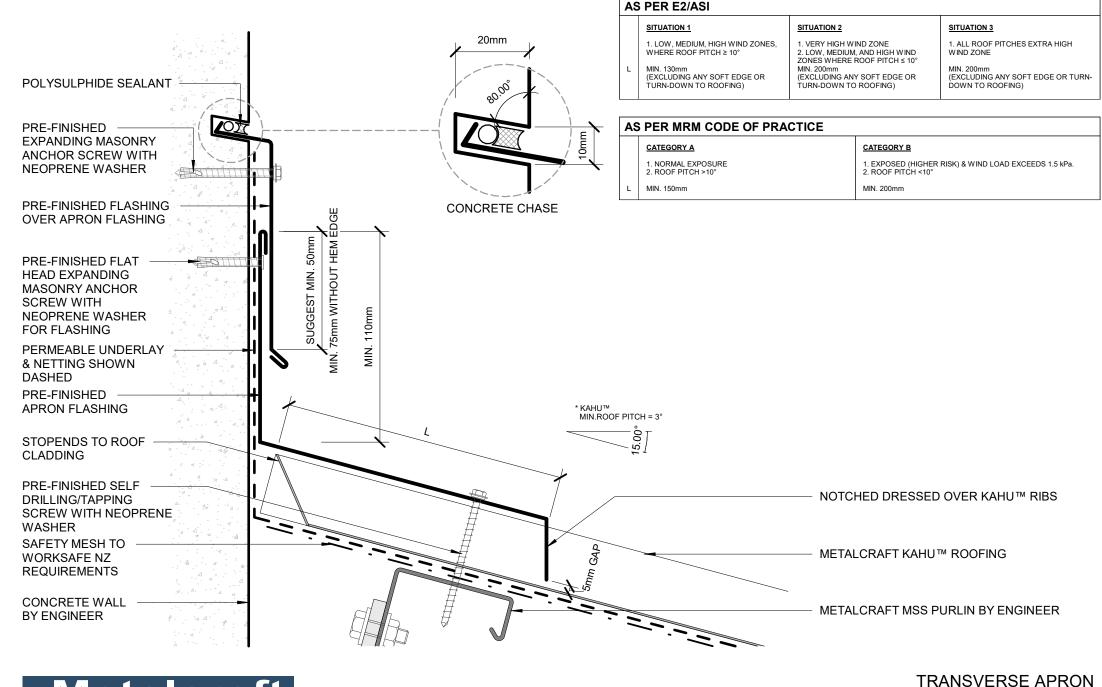
Details of the supporting mechanisms are indicative only. Compliance of the supporting mechanisms is the responsibility of the designer. Construction detail can vary for wall cladding. The underlay is detailed as a single line for simplicity and is indicative only. Building paper type and method of installation should comply with underlay manufacturers recommendations and NZBC regulations.

PARAPET WITH TRANSVERSE APRON

KAHU COMMERCIAL ROOFING Rev. 1.0

Date JAN 2023 Reference CRKA

Sheet **D** 09 / 17 Scale 1:2



All details are to be used for indicative purposes only and the designer should consult both the MRM code of practice version 3.0 / 2022, E2 and all other relevant building codes

Details of the supporting mechanisms are indicative only. Compliance of the supporting mechanisms is the responsibility of the designer. Construction detail can vary for wall cladding. The underlay is detailed as a single line for simplicity and is indicative only. Building paper type and method of installation should comply with underlay manufacturers recommendations and NZBC regulations.

KAHU

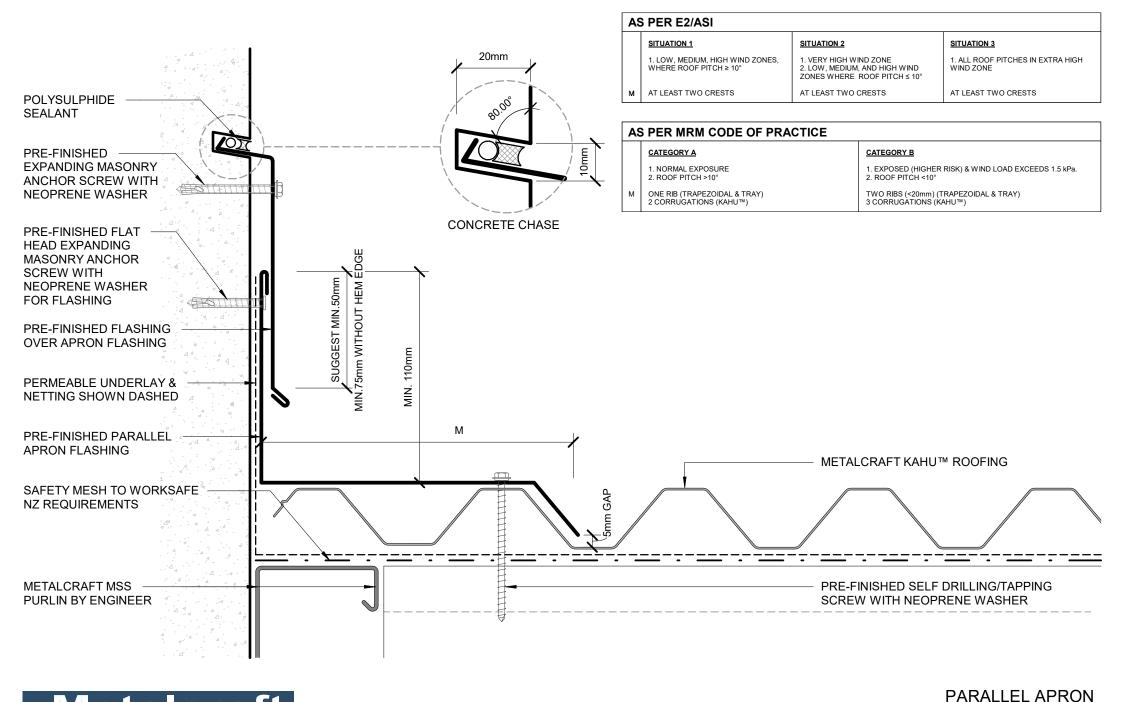
Rev. 1.0

COMMERCIAL ROOFING

Date JAN 2023 Reference CRKA

Scale 1:2

Sheet **D** 10 / 17





the responsibility of the designer. Construction detail can vary for wall cladding. The underlay is detailed as a single line for simplicity and is indicative only. Building paper type and method of installation should comply with underlay manufacturers recommendations and NZBC regulations.

KAHU

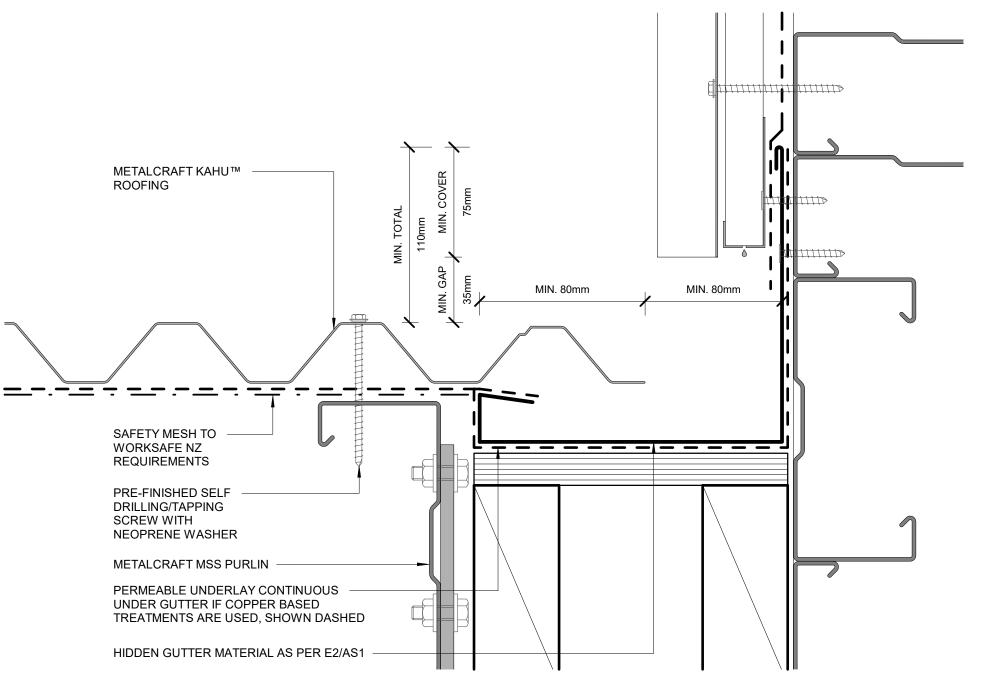
COMMERCIAL ROOFING

Date JAN 2023 Reference CRKA

Rev. 1.0

Scale 1:2

Sheet **D** 11 / 17





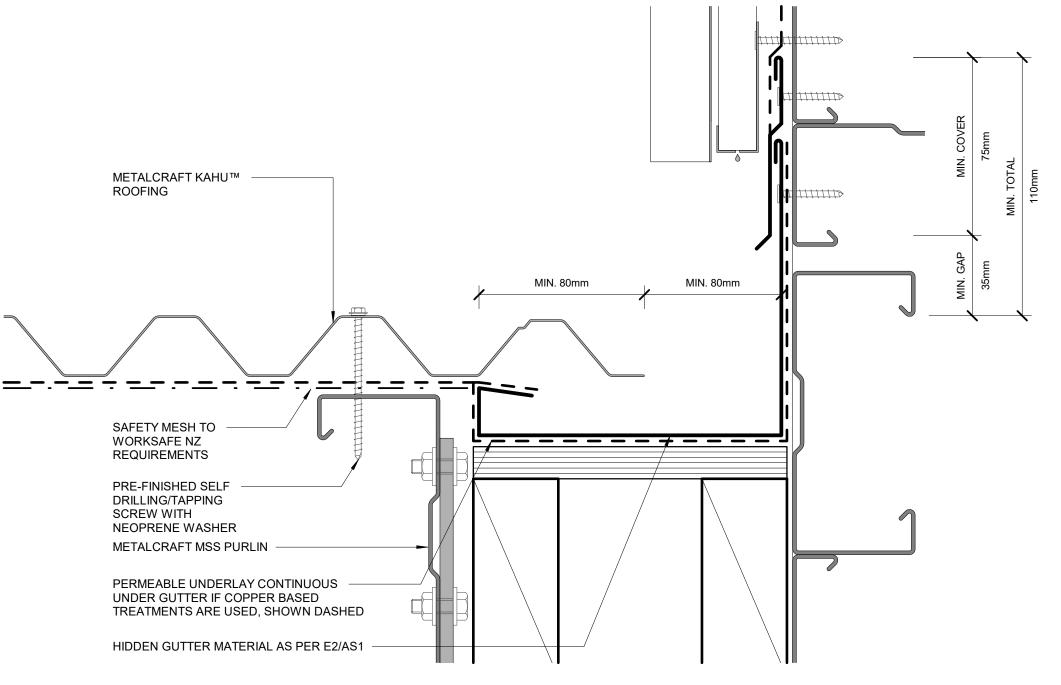
the responsibility of the designer. Construction detail can vary for wall cladding. The underlay is detailed as a single line for simplicity and is indicative only. Building paper type and method of installation should comply with underlay manufacturers recommendations and NZBC regulations.

PARALLEL HIDDEN GUTTER

KAHU Rev. 1.0 **COMMERCIAL ROOFING**

Date JAN 2023 Scale 1:2 Reference CRKA

Sheet **D** 12 / 17





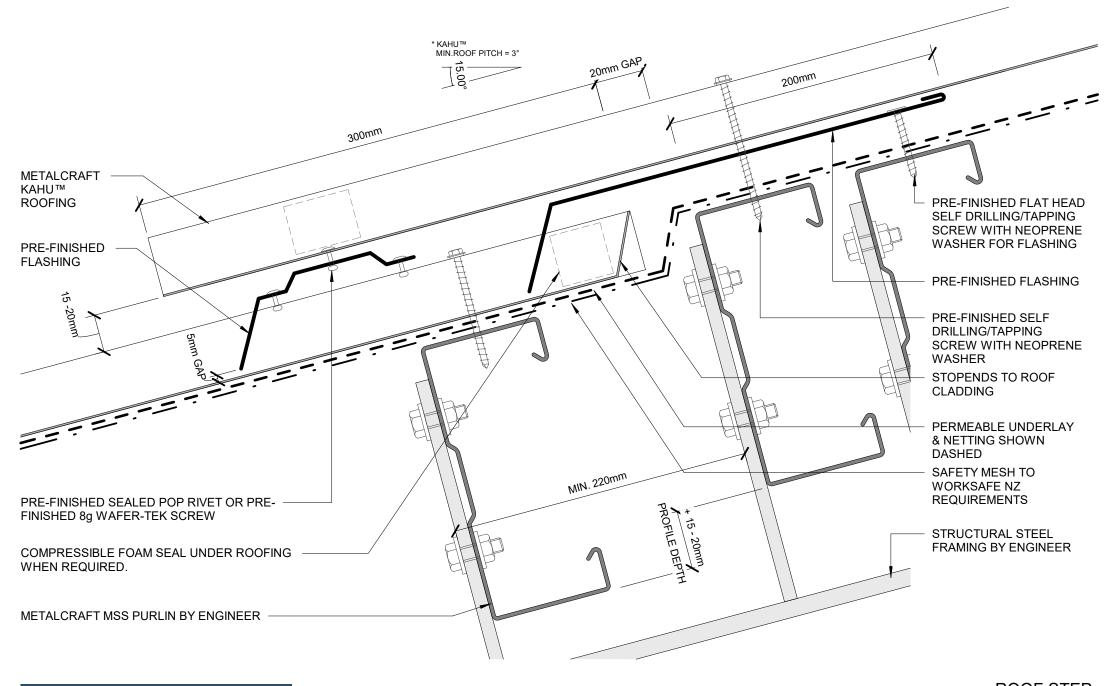
DISCLAIMER:
All details are to be used for indicative purposes only and the designer should consult both the MRM code of practice version 3.0 / 2022, E2 and all other relevant building code of the supporting mechanisms is

Details of the supporting mechanisms are indicative only. Compliance of the supporting mechanisms is the responsibility of the designer. Construction detail can vary for wall cladding. The underlay is detailed as a single line for simplicity and is indicative only. Building paper type and method of installation should comply with underlay manufacturers recommendations and NZBC regulations.

PARALLEL HIDDEN GUTTER (2 PART FLASHING)

KAHU Rev. 1.0 **COMMERCIAL ROOFING**

Sheet **D** 13 / 17 Date JAN 2023 Scale 1:2 Reference CRKA



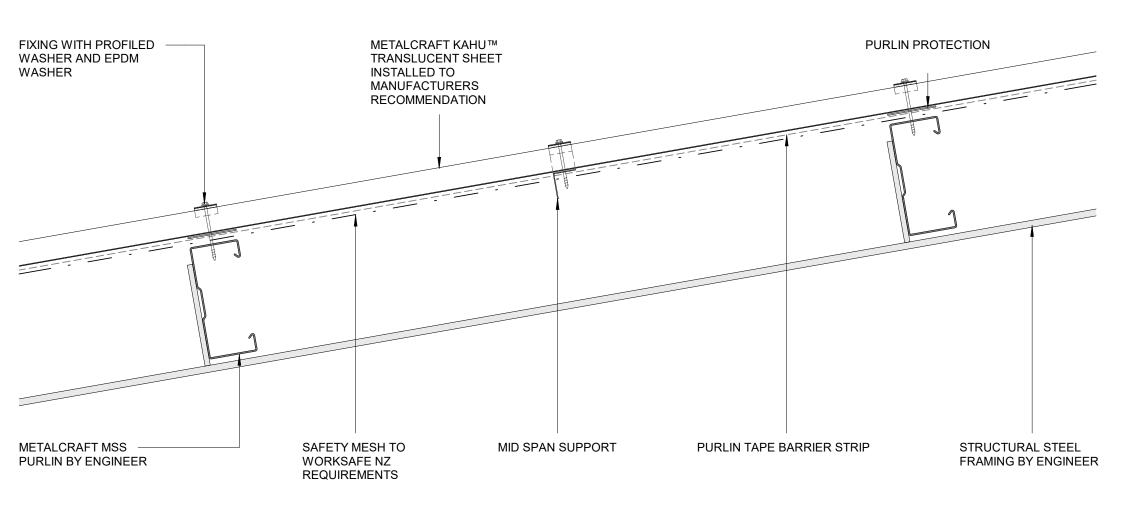


the responsibility of the designer. Construction detail can vary for wall cladding. The underlay is detailed as a single line for simplicity and is indicative only. Building paper type and method of installation should comply with underlay manufacturers recommendations and NZBC regulations.

ROOF STEP KAHU Rev. 1.0 **COMMERCIAL ROOFING**

Date JAN 2023 Scale 1:2 Reference CRKA

Sheet **D 14 / 17**





DISCLAIMER:
All details are to be used for indicative purposes only and the designer should consult both the MRM code of practice version 3.0 / 2022, E2 and all other relevant building codes
Details of the supporting mechanisms are indicative only. Compliance of the supporting mechanisms is the responsibility of the designer. Construction detail can vary for wall cladding. The underlay is detailed as a single line for simplicity and is indicative only. Building paper type and method of installation should comply with underlay manufacturers recommendations and NZBC regulations.

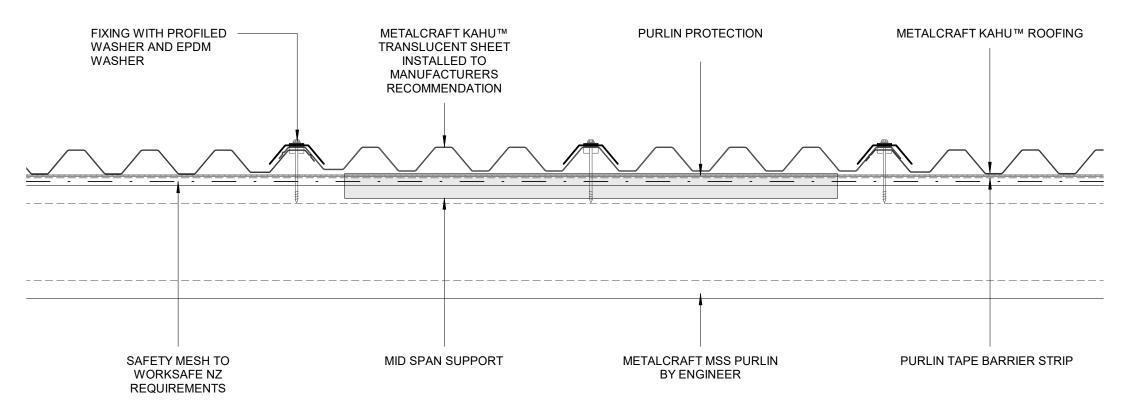
TRANSLUCENT SHEETS - LONG SECTION

KAHU Rev. 1.0 **COMMERCIAL ROOFING**

Date JAN 2023 Reference CRKA

Scale 1:5

Sheet **D** 15 / 17





DISCLAIMER:
All details are to be used for indicative purposes only and the designer should consult both the MRM code of practice version 3.0 / 2022, E2 and all other relevant building codes
Details of the supporting mechanisms are indicative only. Compliance of the supporting mechanisms is the responsibility of the designer. Construction detail can vary for wall cladding. The underlay is detailed as a single line for simplicity and is indicative only. Building paper type and method of installation should comply with underlay manufacturers recommendations and NZBC regulations.

TRANSLUCENT SHEETS - CROSS

KAHU Rev. 1.0 **COMMERCIAL ROOFING**

Date JAN 2023 Reference CRKA

Sheet **D** 16 / 17 Scale 1:5

