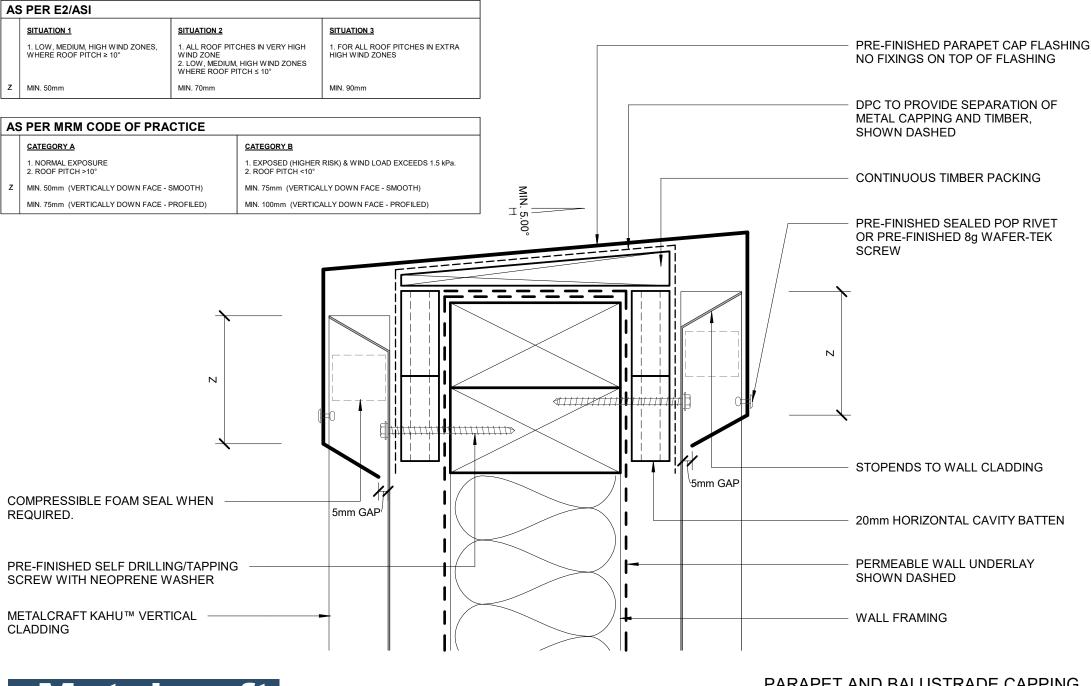
## **RESIDENTIAL VERTICAL CLADDING**

<b>DETAIL LIST</b>		<u>Revision</u>	<u>Date</u>
B 00 / 18	COVER SHEET		
B 01 / 18	PARAPET AND BALUSTRADE CAPPING	1.0	<b>JAN 2023</b>
B 02 / 18	SCUPPER W/ RAINWATER HEAD	1.0	JAN 2023
B 03 / 18	SOFFIT	1.0	JAN 2023
B 04 / 18	WINDOW HEAD	1.0	JAN 2023
B 05 / 18	WNDOW SILL	1.0	JAN 2023
B 06 / 18	WINDOW JAMB	1.0	JAN 2023
B 07 / 18	METERBOX HEAD	1.0	JAN 2023
B 08 / 18	METERBOX SILL	1.0	JAN 2023
B 09 / 18	METERBOX JAMB	1.0	JAN 2023
B 10 / 18	INTERNAL CORNER	1.0	JAN 2023
B 11 / 18	EXTERNAL CORNER	1.0	JAN 2023
B 12 / 18	SOAKER FLASHING	1.0	JAN 2023
B 13 / 18	CHANGE IN CLADDING	1.0	JAN 2023
B 14 / 18	CLADDING ABUTMENT	1.0	JAN 2023
B 15 / 18	BOTTOM OF CLADDING (FLUSH)	1.0	JAN 2023
B 16 / 18	BOTTOM OF CLADDING (RECESSED)	1.0	JAN 2023
B 17 / 18	3D WINDOW FLASHINGS	1.0	JAN 2023
B 18 / 18	3D RAINWATER HEAD	1.0	JAN 2023









DISCLAIMER:
All details are to be used for indicative purposes only and the designer should consult both the MRM code of practice version 3.0 / 2022, E2 and all other relevant building codes

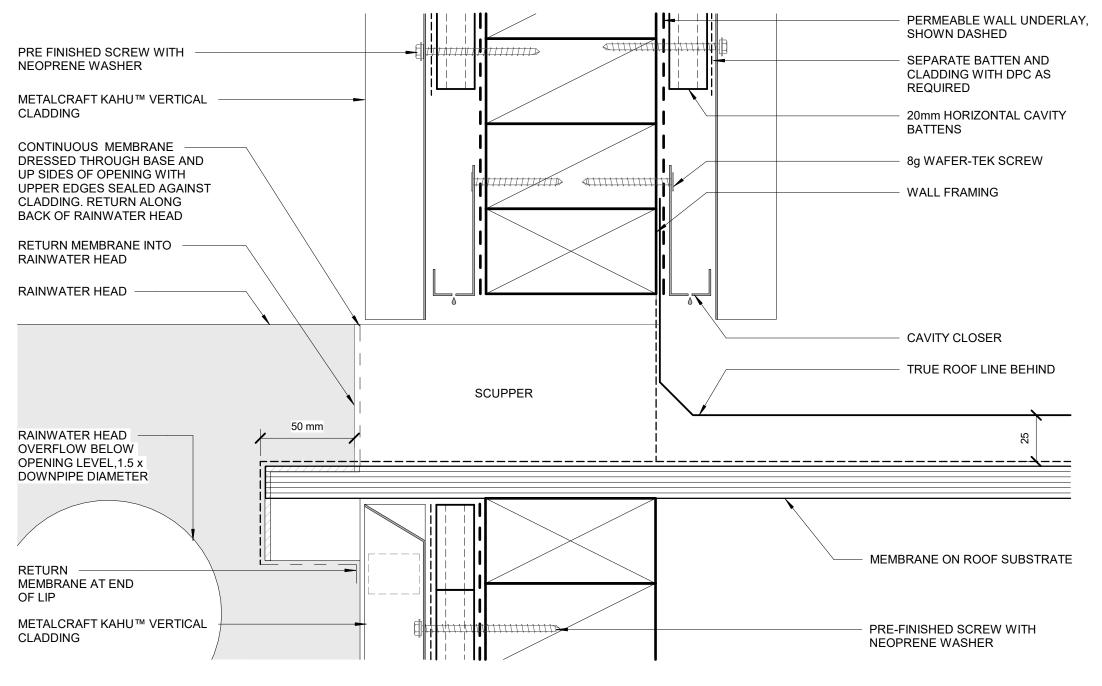
Details of the supporting mechanisms are indicative only. Compliance of the supporting mechanisms is

the responsibility of the designer. Construction detail can vary for wall cladding. The underlay is detailed as a single line for simplicity and is indicative only. Building paper type and method of installation should comply with underlay manufacturers recommendations and NZBC regulations.

#### PARAPET AND BALUSTRADE CAPPING

KAHU Rev. 1.0 RESIDENTIAL VERTICAL CLADDING

Sheet **B** 01 / 18 Date JAN 2023 Scale 1:2 Reference RVKA





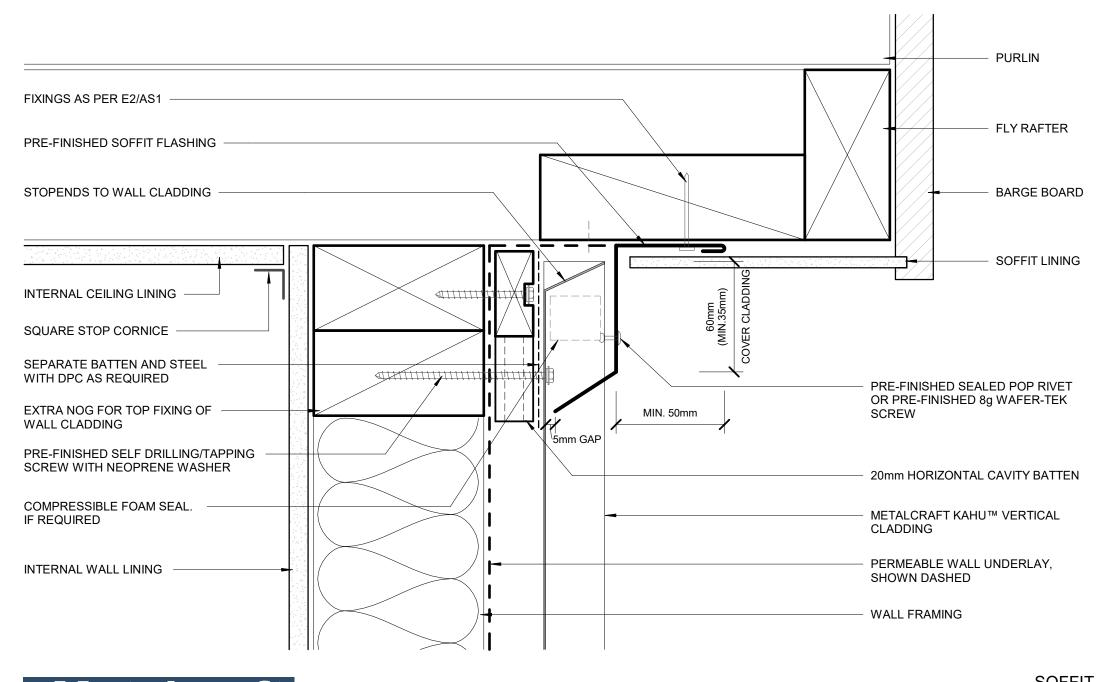
DISCLAIMER:
All details are to be used for indicative purposes only and the designer should consult both the MRM code of practice version 3.0 / 2022, E2 and all other relevant building codes
Details of the supporting mechanisms are indicative only. Compliance of the supporting mechanisms is

the responsibility of the designer. Construction detail can vary for wall cladding. The underlay is detailed as a single line for simplicity and is indicative only. Building paper type and method of installation should comply with underlay manufacturers recommendations and NZBC regulations.

### SCUPPER W/ RAINWATER HEAD

KAHU Rev. 1.0 RESIDENTIAL VERTICAL CLADDING

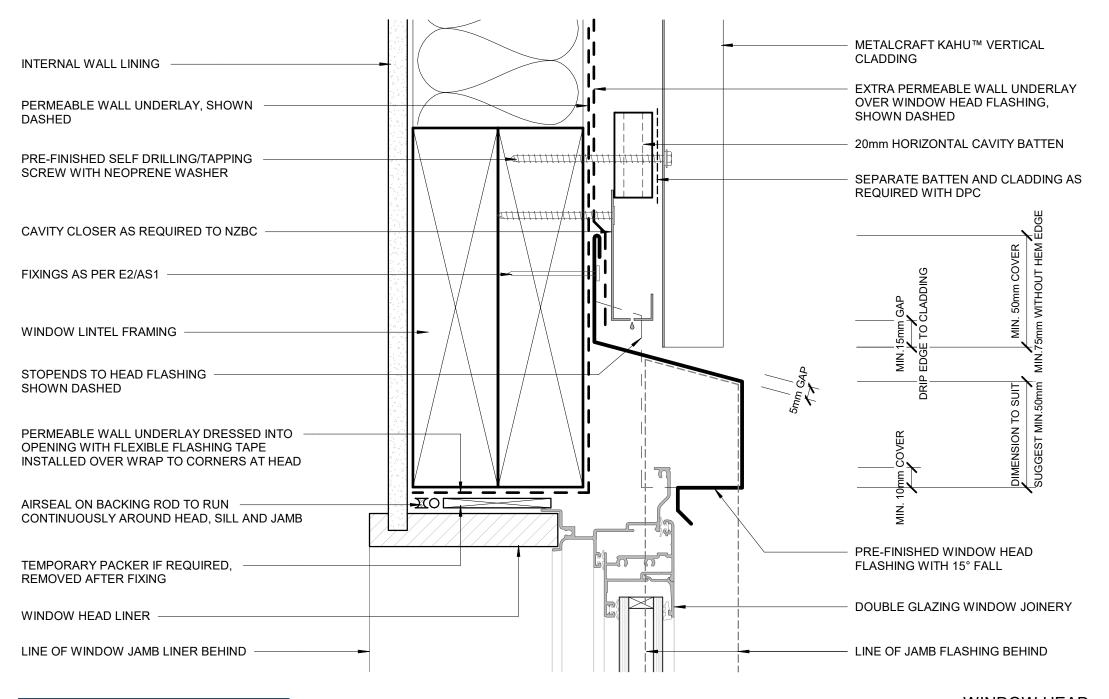
Sheet **B** 02 / 18 Date JAN 2023 Scale 1:2 Reference RVKA





		307711
KAHU	Rev. 1.0	RESIDENTIAL VERTICAL CLADDING

Sheet **B** 03 / 18 Date JAN 2023 Scale 1:2 Reference RVKA





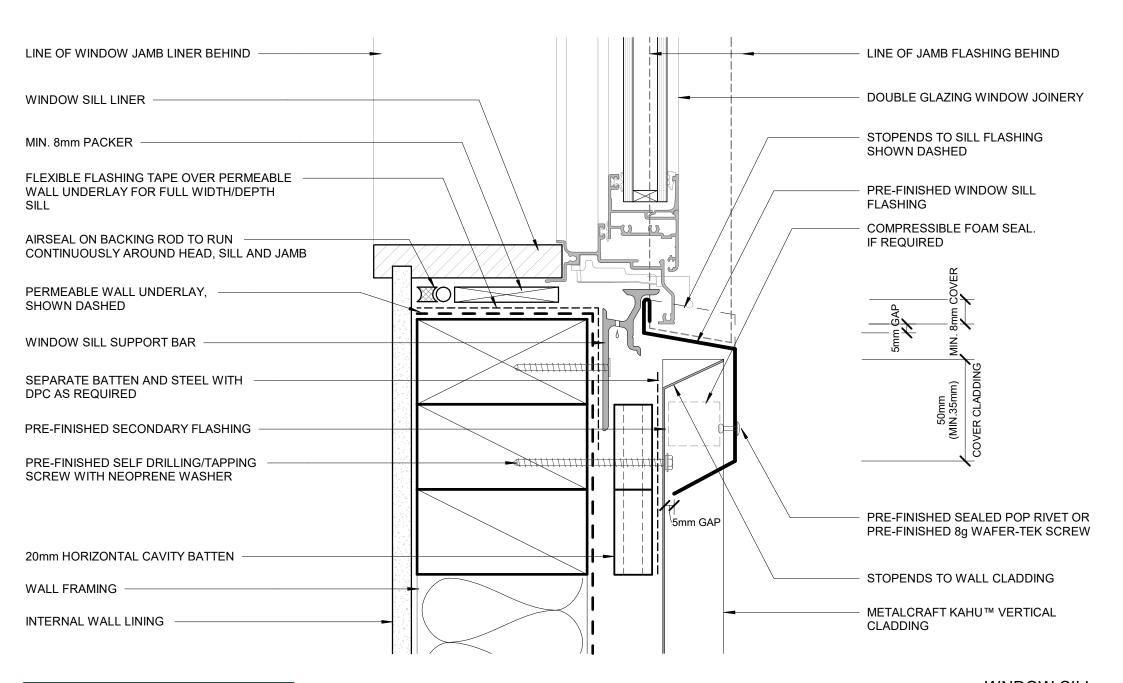
DISCLAIMER:
All details are to be used for indicative purposes only and the designer should consult both the MRM code of practice version 3.0 / 2022, E2 and all other relevant building codes

Details of the supporting mechanisms are indicative only. Compliance of the supporting mechanisms is

the responsibility of the designer. Construction detail can vary for wall cladding. The underlay is detailed as a single line for simplicity and is indicative only. Building paper type and method of installation should comply with underlay manufacturers recommendations and NZBC regulations.

WINDOW HEAD RESIDENTIAL VERTICAL CLADDING KAHU Rev. 1.0

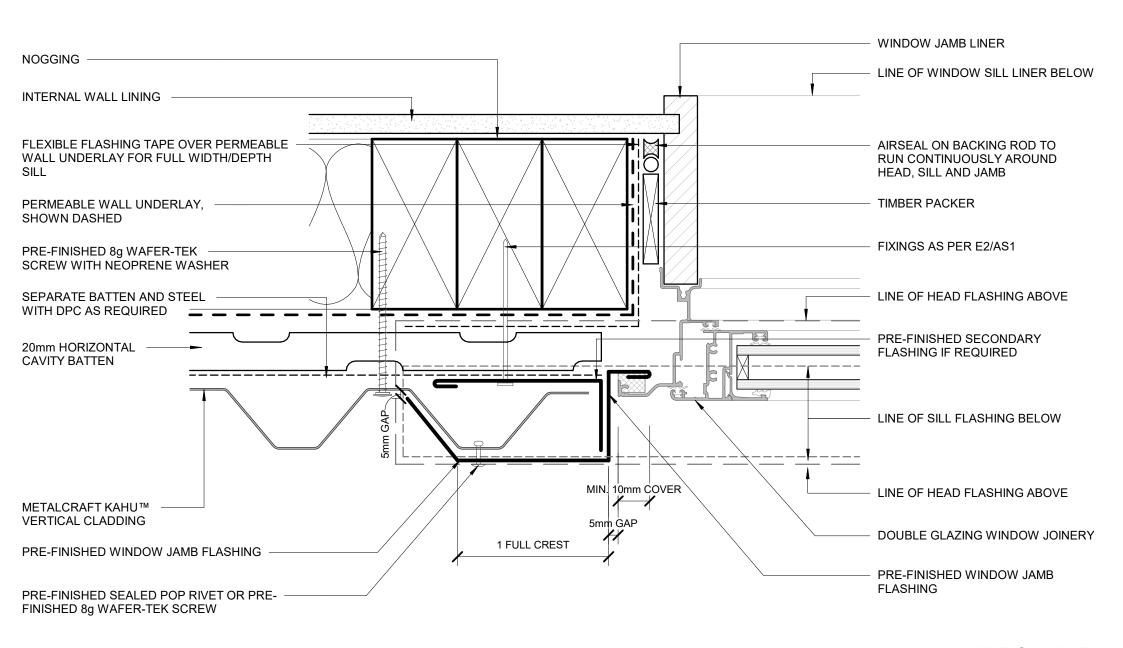
Sheet **B** 04 / 18 Date JAN 2023 Scale 1:2 Reference RVKA





WNDOW SILL KAHU Rev. 1.0 RESIDENTIAL VERTICAL CLADDING

Sheet **B** 05 / 18 Date JAN 2023 Scale 1:2 Reference RVKA





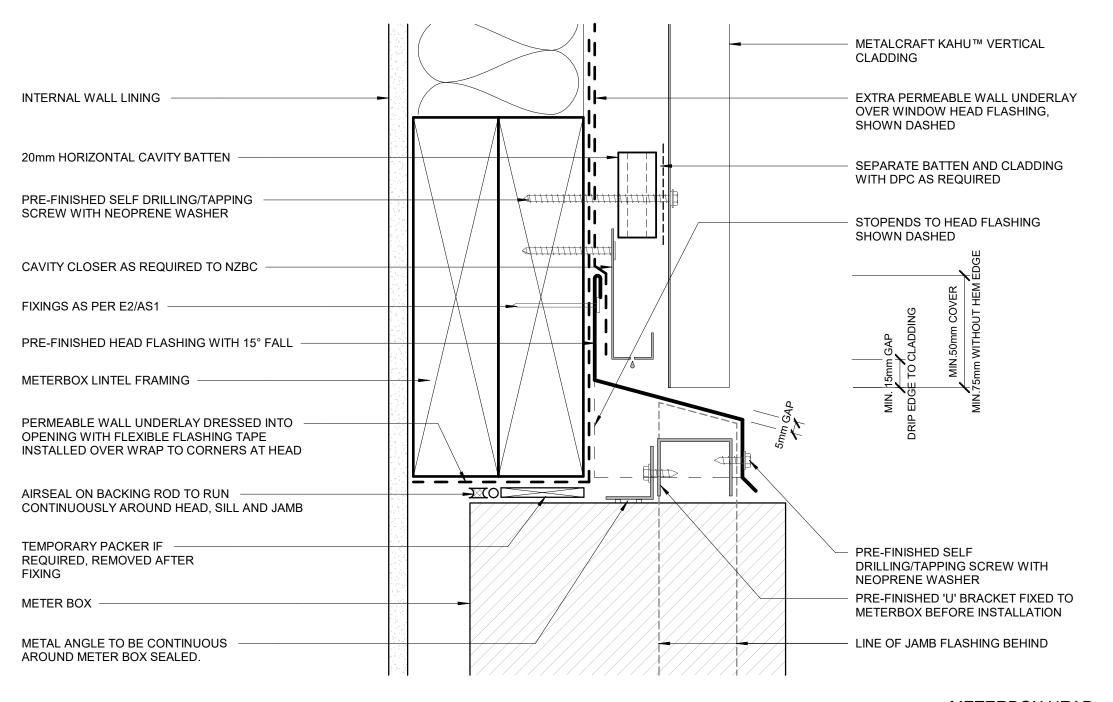
DISCLAIMER:
All details are to be used for indicative purposes only and the designer should consult both the MRM code of practice version 3.0 / 2022, E2 and all other relevant building codes

Details of the supporting mechanisms are indicative only. Compliance of the supporting mechanisms is

the responsibility of the designer. Construction detail can vary for wall cladding. The underlay is detailed as a single line for simplicity and is indicative only. Building paper type and method of installation should comply with underlay manufacturers recommendations and NZBC regulations.

**WINDOW JAMB** Rev. 1.0 RESIDENTIAL VERTICAL CLADDING

Sheet **B** 06 / 18 Date JAN 2023 Scale 1:2 Reference RVKA

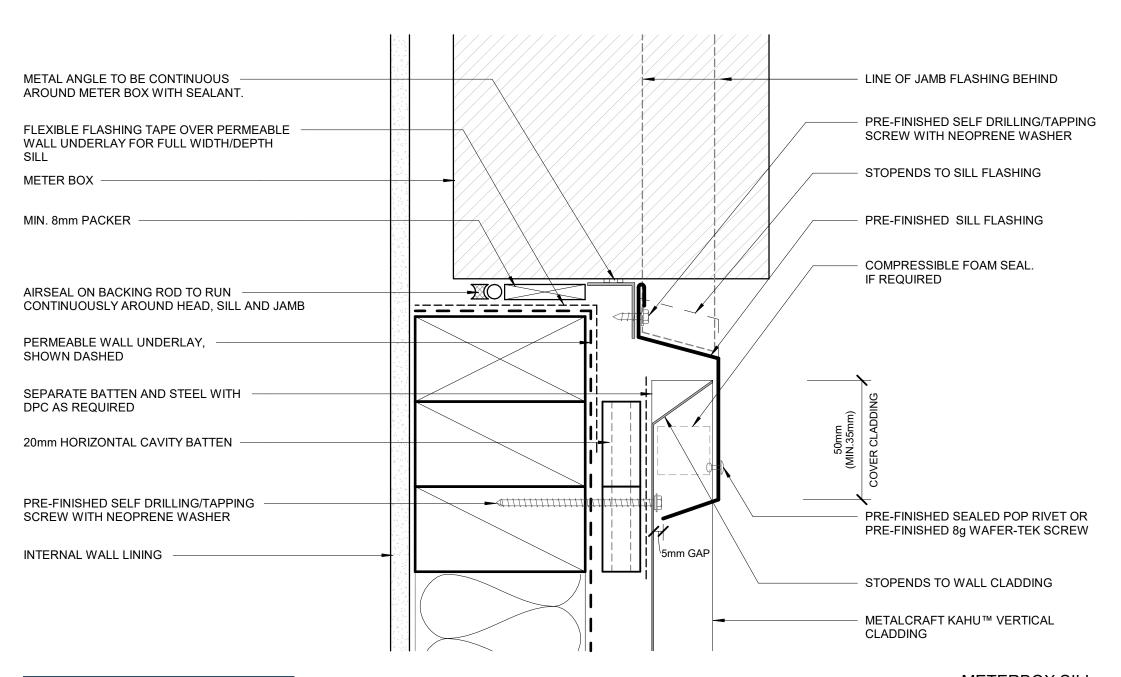




DISCLAIMER:
All details are to be used for indicative purposes only and the designer should consult both the MRM code of practice version 3.0 / 2022, E2 and all other relevant building codes Details of the supporting mechanisms are indicative only. Compliance of the supporting mechanisms is the responsibility of the designer. Construction detail can vary for wall cladding. The underlay is detailed as a single line for simplicity and is indicative only. Building paper type and method of installation should comply with underlay manufacturers recommendations and NZBC regulations.

METERBOX HEAD **RESIDENTIAL VERTICAL CLADDING** Rev. 1.0

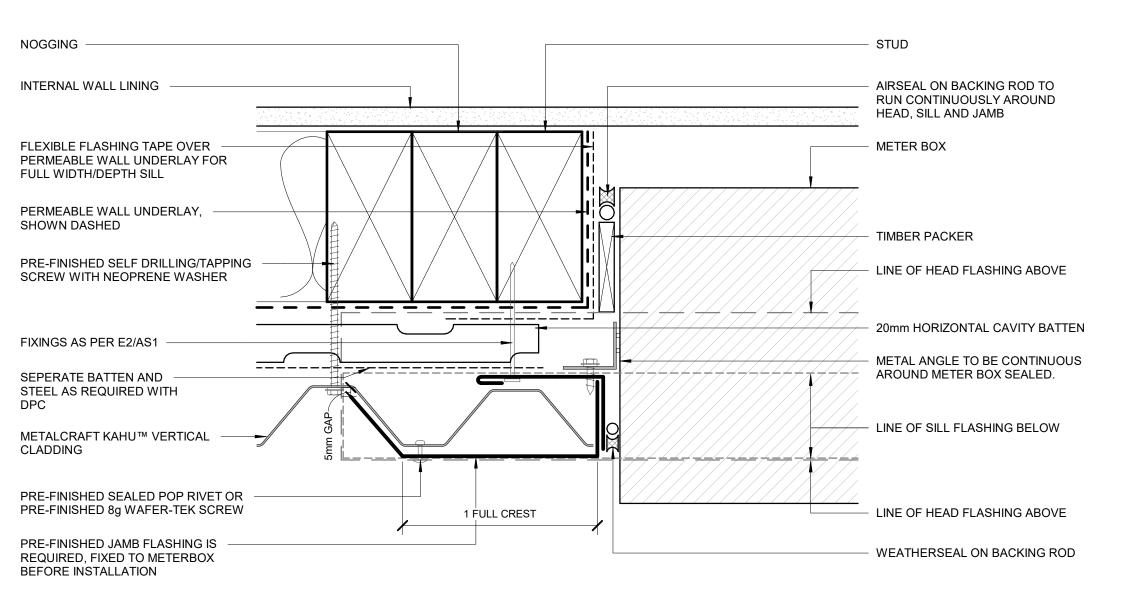
Sheet **B** 07 / 18 Date JAN 2023 Scale 1:2 Reference RVKA





**METERBOX SILL** KAHU Rev. 1.0 RESIDENTIAL VERTICAL CLADDING

Sheet **B** 08 / 18 Date JAN 2023 Scale 1:2 Reference RVKA



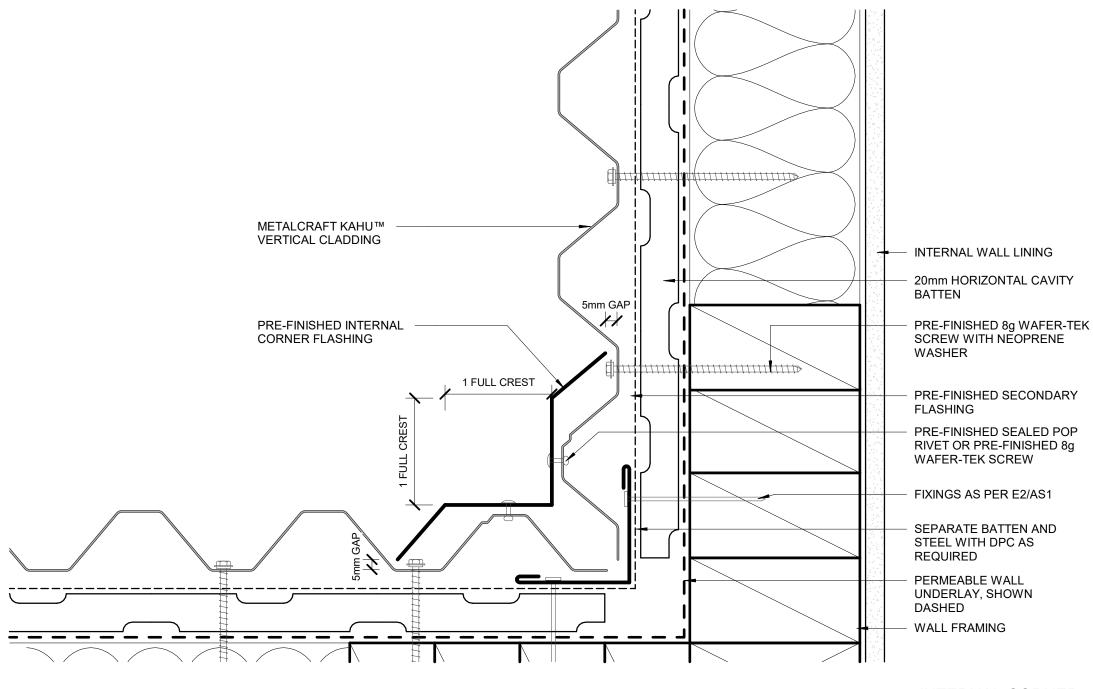


DISCLAIMER:
All details are to be used for indicative purposes only and the designer should consult both the MRM code of practice version 3.0 / 2022, E2 and all other relevant building codes
Details of the supporting mechanisms is indicative only. Compliance of the supporting mechanisms is

the responsibility of the designer. Construction detail can vary for wall cladding. The underlay is detailed as a single line for simplicity and is indicative only. Building paper type and method of installation should comply with underlay manufacturers recommendations and NZBC regulations.

**METERBOX JAMB** Rev. 1.0 RESIDENTIAL VERTICAL CLADDING

Sheet **B** 09 / 18 Date JAN 2023 Scale 1:2 Reference RVKA



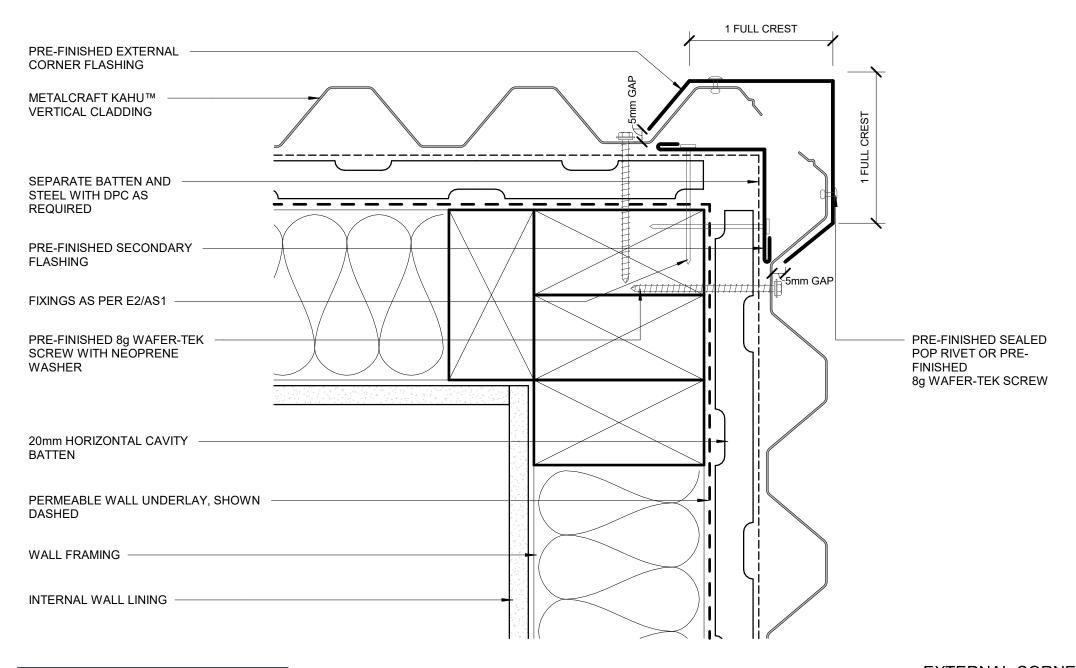


DISCLAIMER:
All details are to be used for indicative purposes only and the designer should consult both the MRM code of practice version 3.0 / 2022, E2 and all other relevant building codes
Details of the supporting mechanisms are indicative only. Compliance of the supporting mechanisms is the responsibility of the designer. Construction detail can vary for wall cladding. The underlay is detailed as a single line for simplicity and is indicative only. Building paper type and method of installation should comply with underlay manufacturers recommendations and NZBC regulations.

INTERNAL CORNER Rev. 1.0 RESIDENTIAL VERTICAL CLADDING

Date JAN 2023 Scale 1:2 Reference RVKA

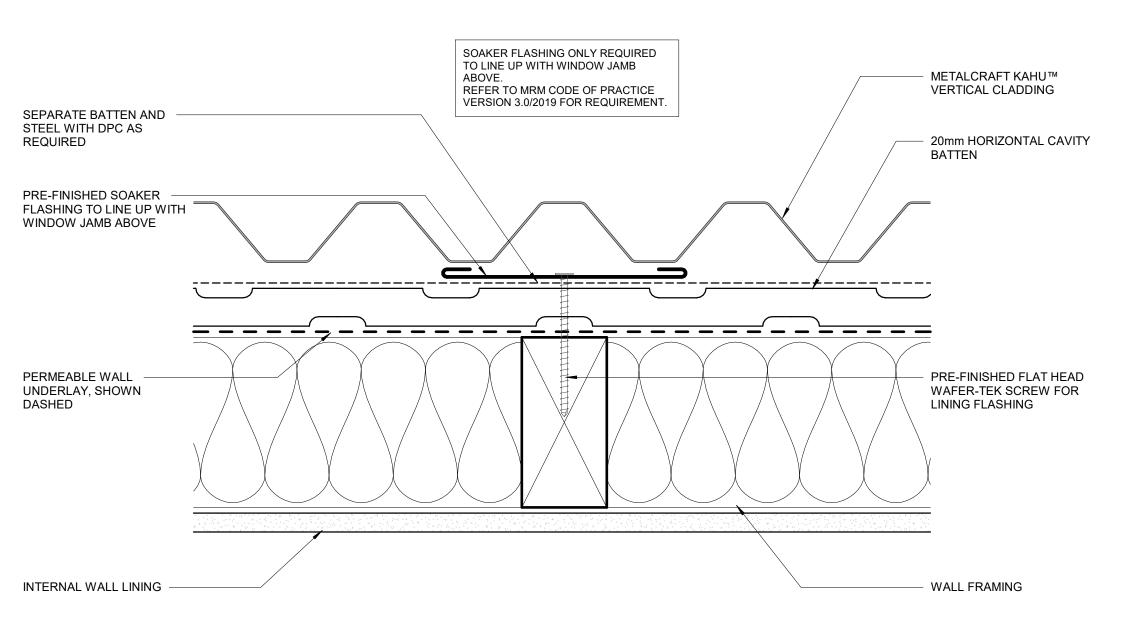
Sheet **B** 10 / 18





**EXTERNAL CORNER** KAHU Rev. 1.0 RESIDENTIAL VERTICAL CLADDING

Sheet **B** 11 / 18 Date JAN 2023 Scale 1:2 Reference RVKA



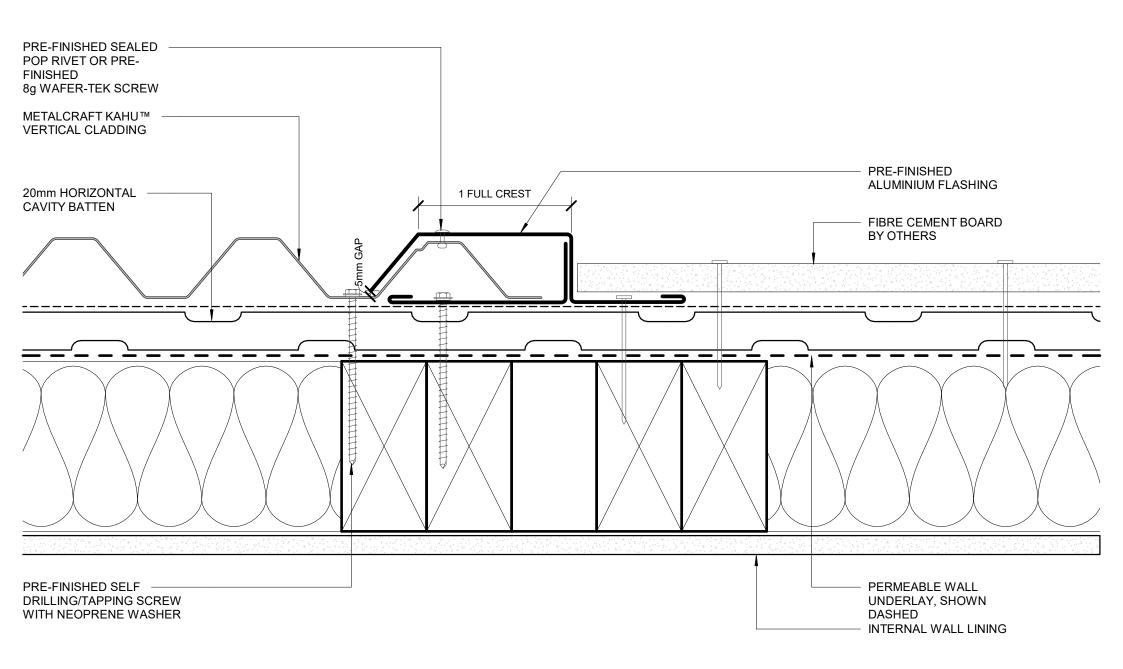


SOAKER FLASHING

KAHU Rev. 1.0 RESIDENTIAL VERTICAL CLADDING

Date JAN 2023 Scale 1:2 Reference RVKA

Sheet **B 12 / 18** 

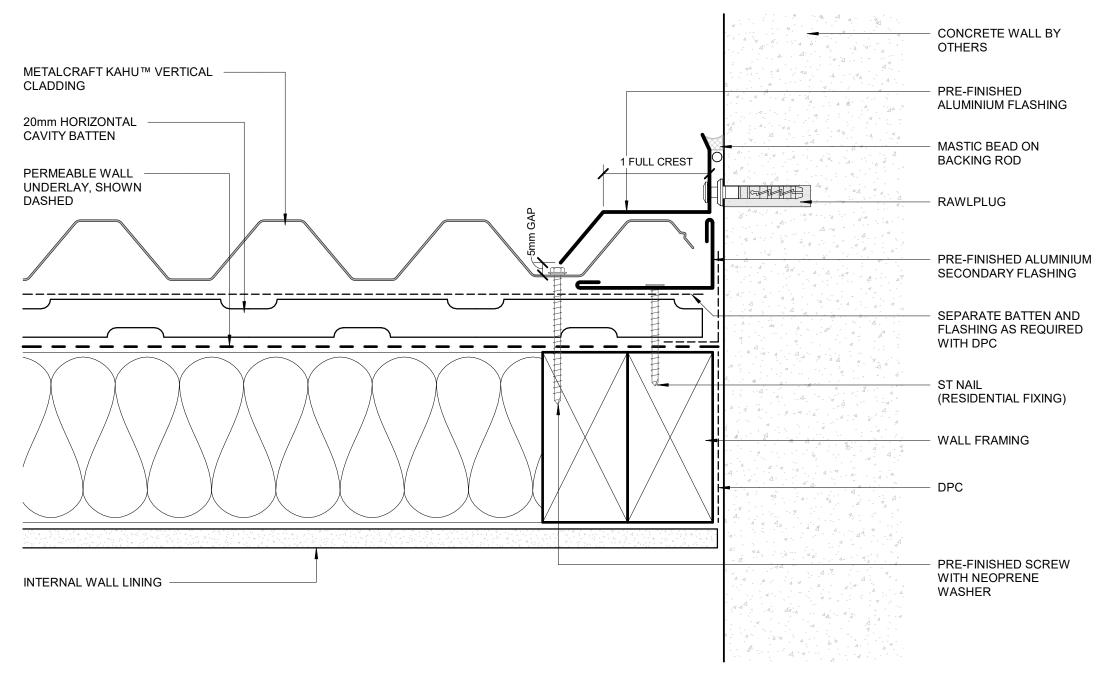




CHANGE IN CLADDING

RESIDENTIAL VERTICAL CLADDING KAHU Rev. 1.0

Sheet **B** 13 / 18 Date JAN 2023 Scale 1:2 Reference RVKA

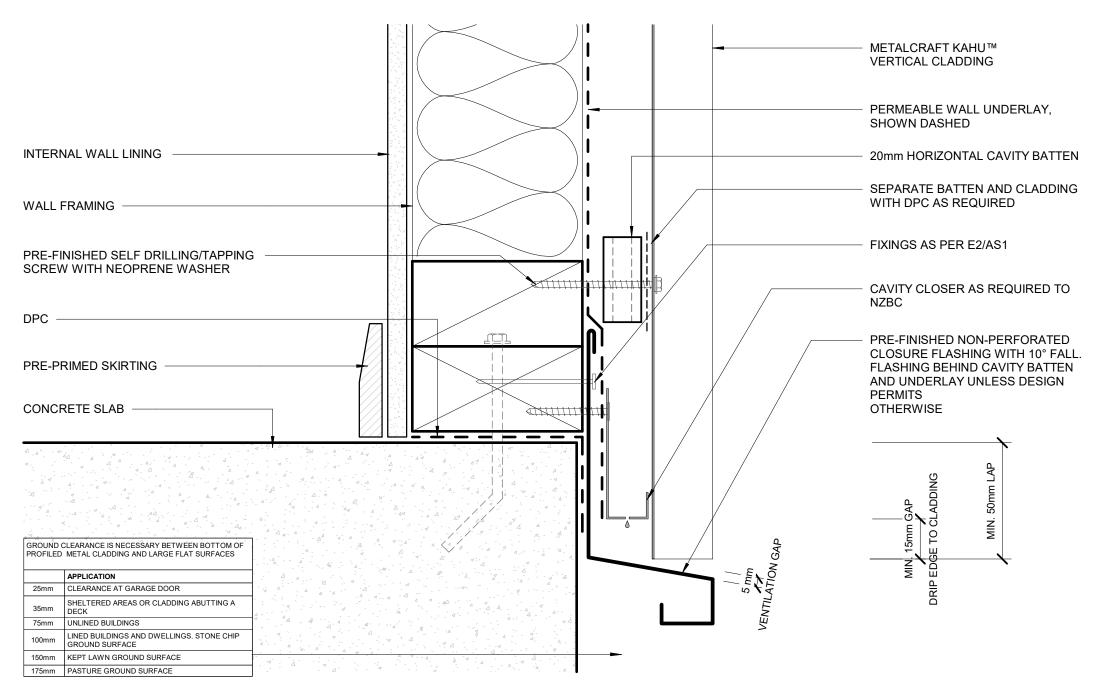




**CLADDING ABUTMENT** 

KAHU Rev. 1.0 RESIDENTIAL VERTICAL CLADDING

Sheet **B 14 / 18** Date JAN 2023 Scale 1:2 Reference RVKA





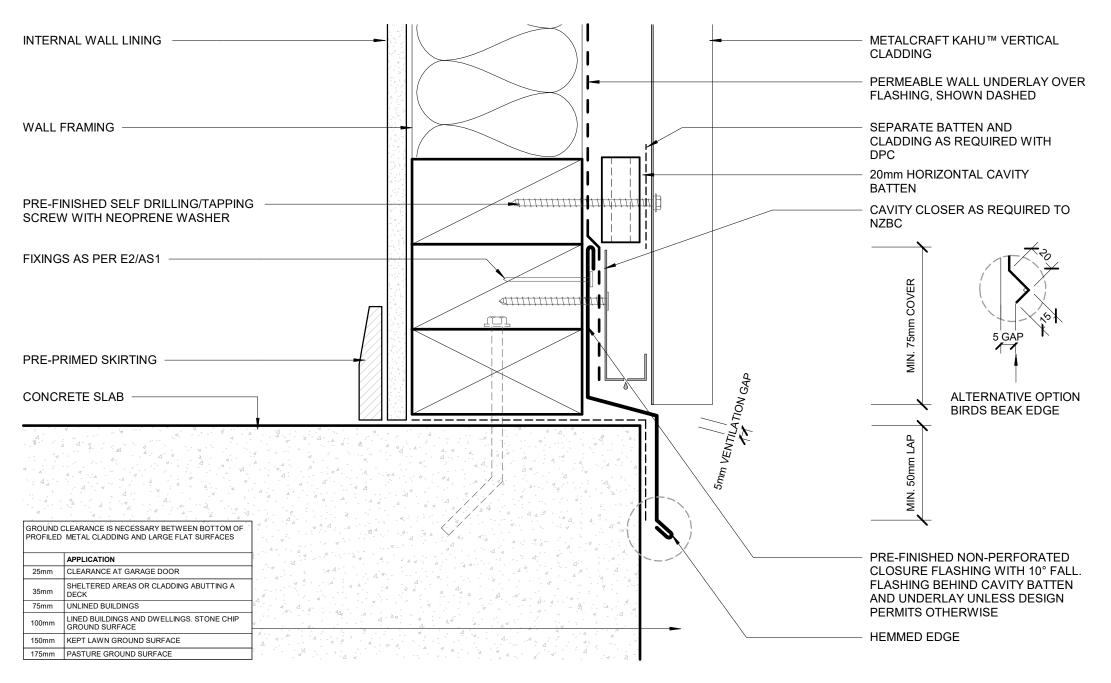
DISCLAIMER:
All details are to be used for indicative purposes only and the designer should consult both the MRM code of practice version 3.0 / 2022, E2 and all other relevant building codes
Details of the supporting mechanisms is indicative only. Compliance of the supporting mechanisms is

the responsibility of the designer. Construction detail can vary for wall cladding. The underlay is detailed as a single line for simplicity and is indicative only. Building paper type and method of installation should comply with underlay manufacturers recommendations and NZBC regulations.

**BOTTOM OF CLADDING (FLUSH)** 

KAHU Rev. 1.0 RESIDENTIAL VERTICAL CLADDING

Sheet **B** 15 / 18 Date JAN 2023 Scale 1:2 Reference RVKA





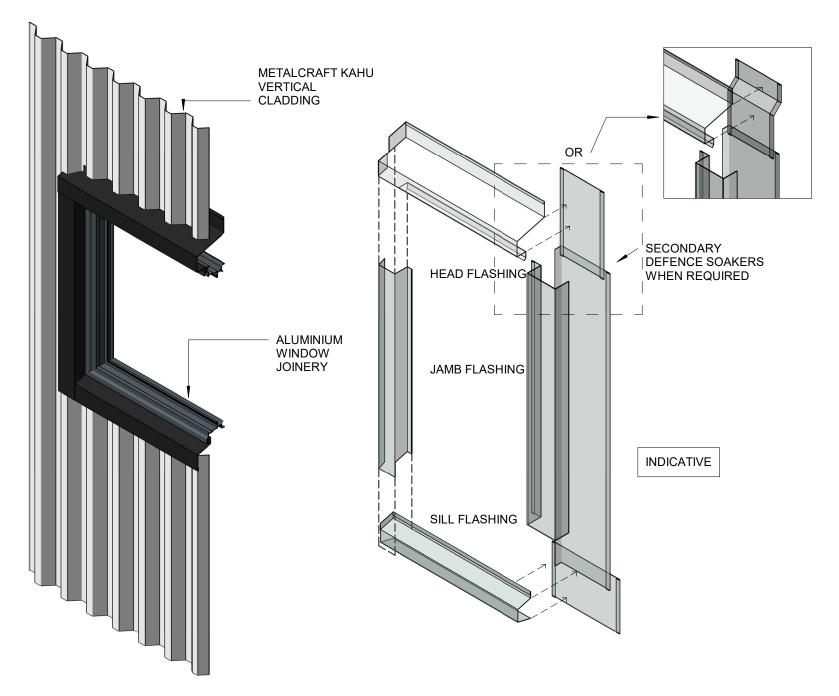
DISCLAIMER:
All details are to be used for indicative purposes only and the designer should consult both the MRM code of practice version 3.0 / 2022, E2 and all other relevant building codes
Details of the supporting mechanisms is indicative only. Compliance of the supporting mechanisms is

the responsibility of the designer. Construction detail can vary for wall cladding. The underlay is detailed as a single line for simplicity and is indicative only. Building paper type and method of installation should comply with underlay manufacturers recommendations and NZBC regulations.

#### BOTTOM OF CLADDING (RECESSED)

KAHU Rev. 1.0 RESIDENTIAL VERTICAL CLADDING

Sheet **B** 16 / 18 Date JAN 2023 Scale 1:2 Reference RVKA

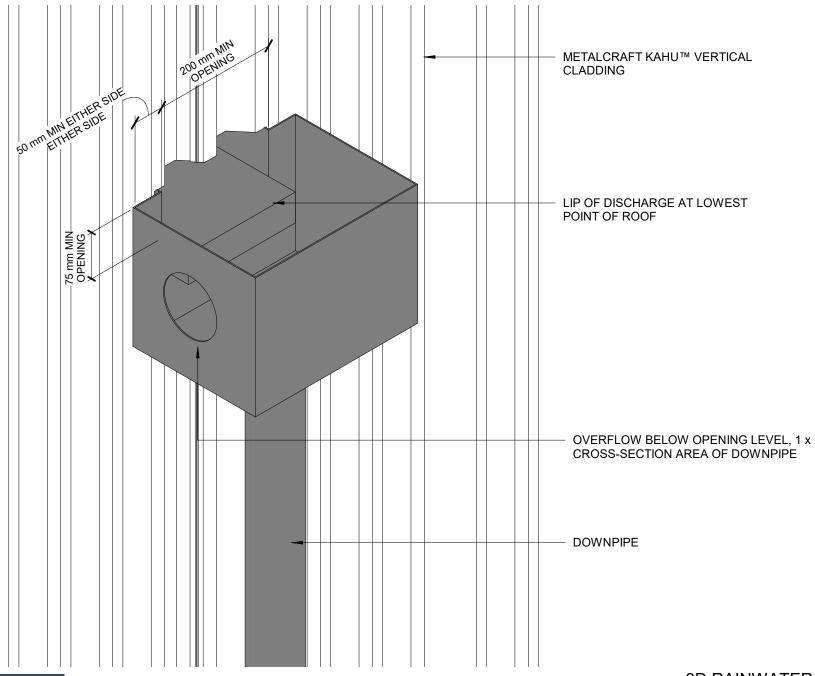




3D WINDOW FLASHINGS

KAHU Rev. 1.0 RESIDENTIAL VERTICAL CLADDING

Sheet **B** 17 / 18 Date JAN 2023 Reference RVKA Scale





DISCLAIMER:
All details are to be used for indicative purposes only and the designer should consult both the MRM code of practice version 3.0 / 2022, E2 and all other relevant building codes
Details of the supporting mechanisms are indicative only. Compliance of the supporting mechanisms is the responsibility of the designer. Construction detail can vary for wall cladding. The underlay is detailed as a single line for simplicity and is indicative only. Building paper type and method of installation should comply with underlay manufacturers recommendations and NZBC regulations.

3D RAINWATER HEAD RESIDENTIAL VERTICAL CLADDING

Sheet **B** 18 / 18 Date JAN 2023 Reference RVKA Scale

Rev. 1.0