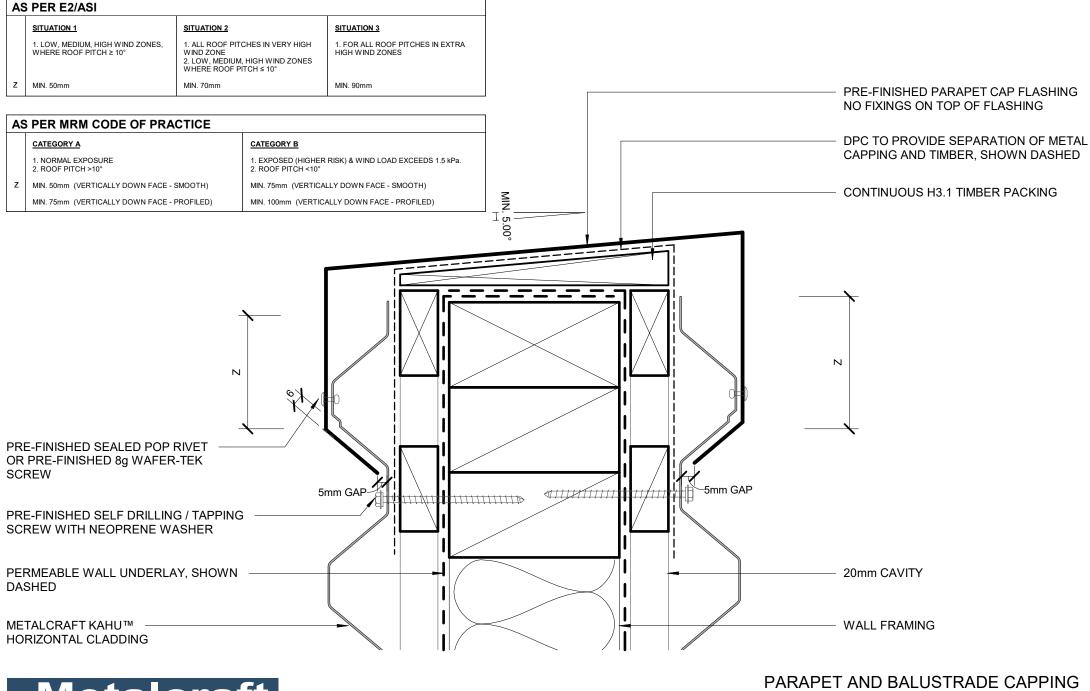
## KAHU

## RESIDENTIAL HORIZONTAL CLADDING

DETAIL LIST		Revision	<u>Date</u>
C 00 / 20	COVER SHEET		
C 01 / 20	PARAPET AND BALUSTRADE CAPPING	1.0	JAN 2023
C 02 / 20	SCUPPER W/ RAINWATER HEAD	1.0	JAN 2023
C 03 / 20	SOFFIT	1.0	JAN 2023
C 04 / 20	WINDOW HEAD	1.0	JAN 2023
C 05 / 20	WINDOW SILL	1.0	JAN 2023
C 06 / 20	WINDOW JAMB	1.0	JAN 2023
C 07 / 20	METERBOX HEAD	1.0	JAN 2023
C 08 / 20	METERBOX SILL	1.0	JAN 2023
C 09 / 20	METERBOX JAMB	1.0	JAN 2023
C 10 / 20	INTERNAL CORNER 01	1.0	JAN 2023
C 11/ 20	INTERNAL CORNER 02	1.0	JAN 2023
C 12 / 20	EXTERNAL CORNER 01	1.0	JAN 2023
C 13 / 20	EXTERNAL CORNER 02	1.0	JAN 2023
C 14 / 20	SOAKER FLASHING	1.0	JAN 2023
C 15 / 20	CHANGE IN CLADDING	1.0	JAN 2023
C 16 / 20	CLADDING ABUTMENT	1.0	JAN 2023
C 17 / 20	BOTTOM OF CLADDING (FLUSH)	1.0	JAN 2023
C 18 / 20	BOTTOM OF CLADDING (RECESSED)	1.0	JAN 2023
C 19 / 20	3D WINDOW FLASHINGS	1.0	JAN 2023
C 20 / 20	3D RAINWATER HEAD	1.0	JAN 2023









All details are to be used for indicative purposes only and the designer should consult both the MRM code of practice version 3.0 / 2022, E2 and all other relevant building codes

Details of the supporting mechanisms are indicative only. Compliance of the supporting mechanisms is the responsibility of the designer. Construction detail can vary for wall cladding. The underlay is detailed as a single line for simplicity and is indicative only. Building paper type and method of installation should comply with underlay manufacturers recommendations and NZBC regulations.

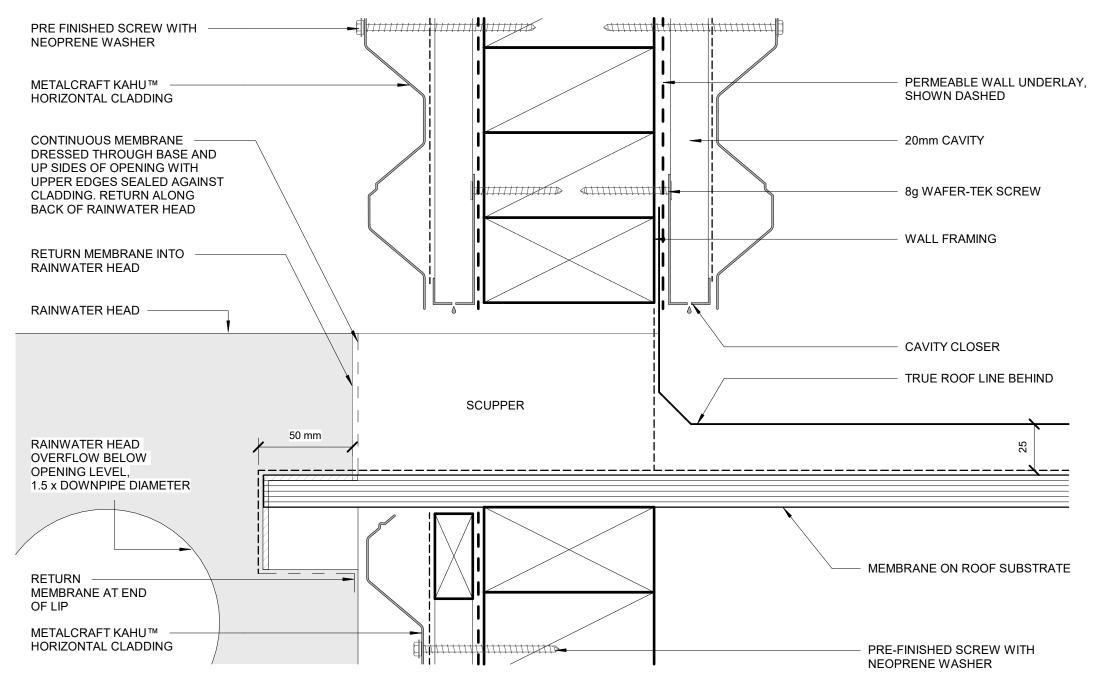
Rev. 1.0

**KAHU** 

RESIDENTIAL HORIZONTAL CLADDING

Date JAN 2023 Reference RHKA

Sheet C 01 / 20 Scale 1:2

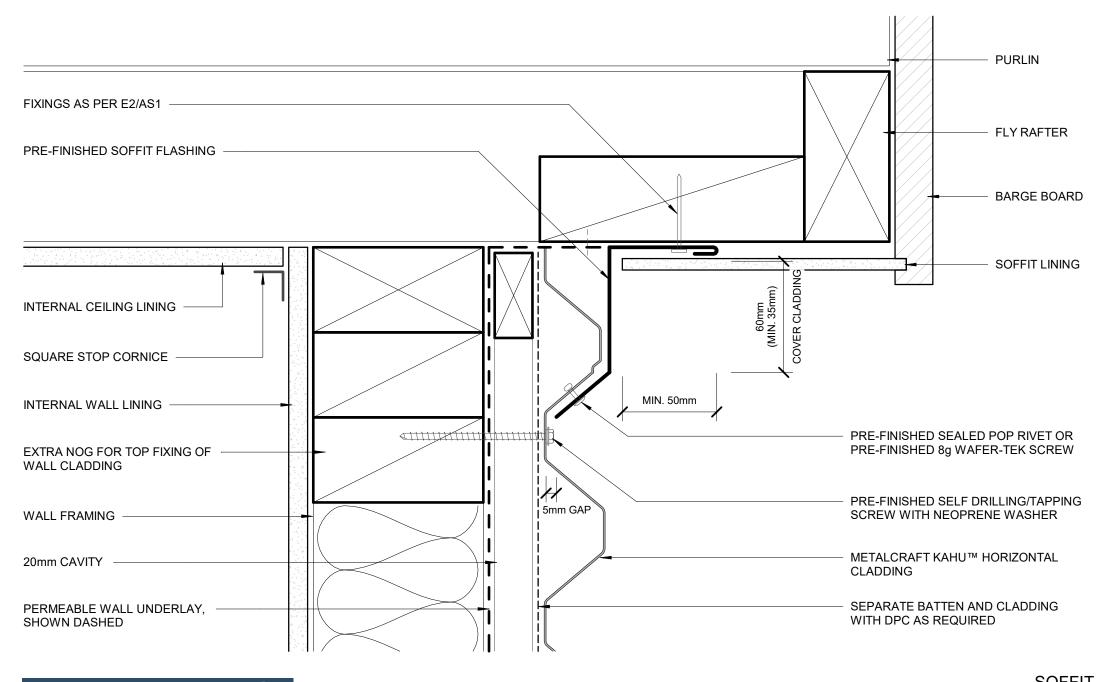




SCUPPER W/ RAINWATER HEAD

KAHU Rev. 1.0 RESIDENTIAL HORIZONTAL CLADDING

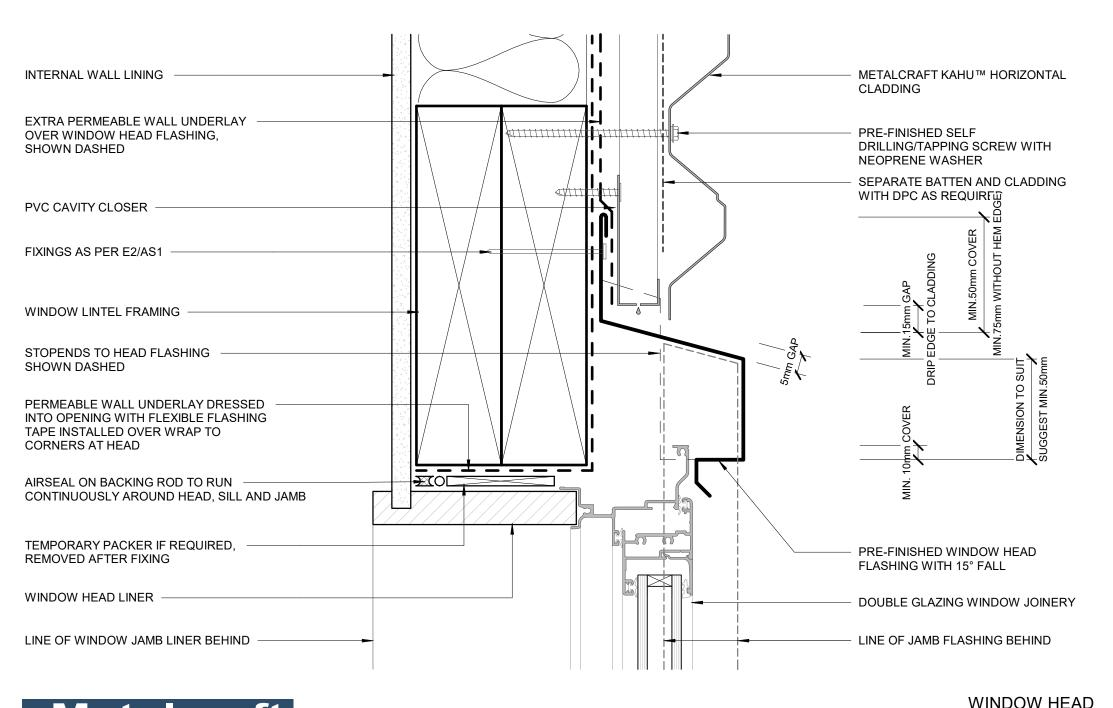
Sheet C 02 / 20 Date JAN 2023 Scale 1:2 Reference RHKA





		301111
KAHU	Rev. 1.0	RESIDENTIAL HORIZONTAL CLADDING

Sheet C 03 / 20 Date JAN 2023 Scale 1:2 Reference RHKA

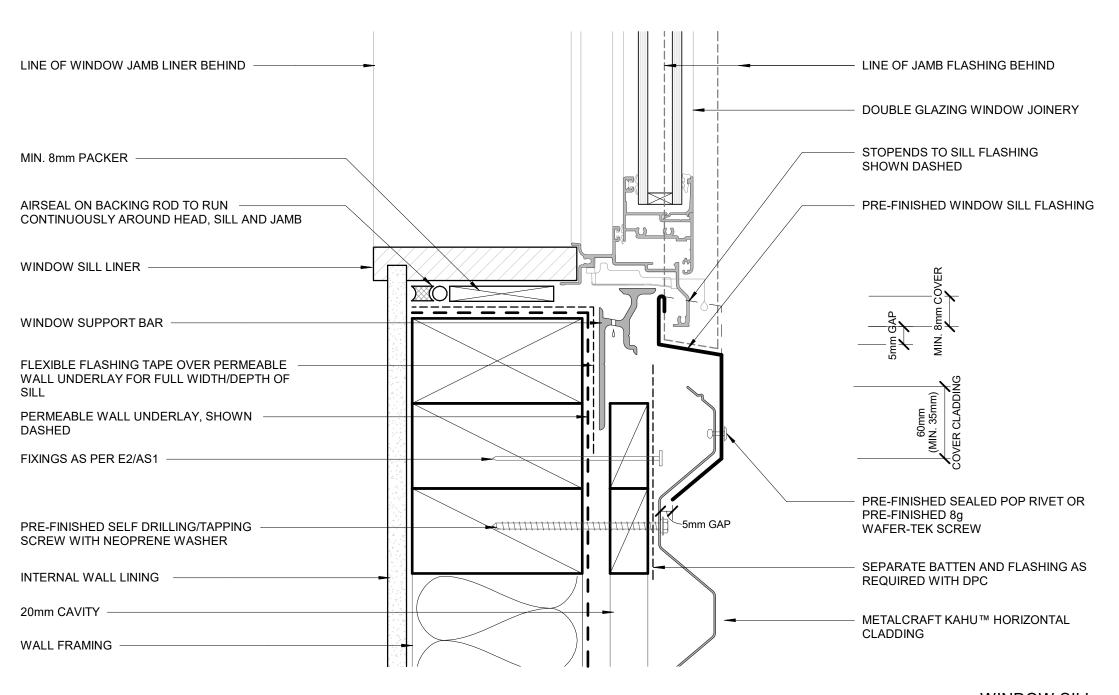




KAHU Rev. 1.0 RESIDENTIAL HORIZONTAL CLADDING

Date JAN 2023 Scale 1:2 Reference RHKA

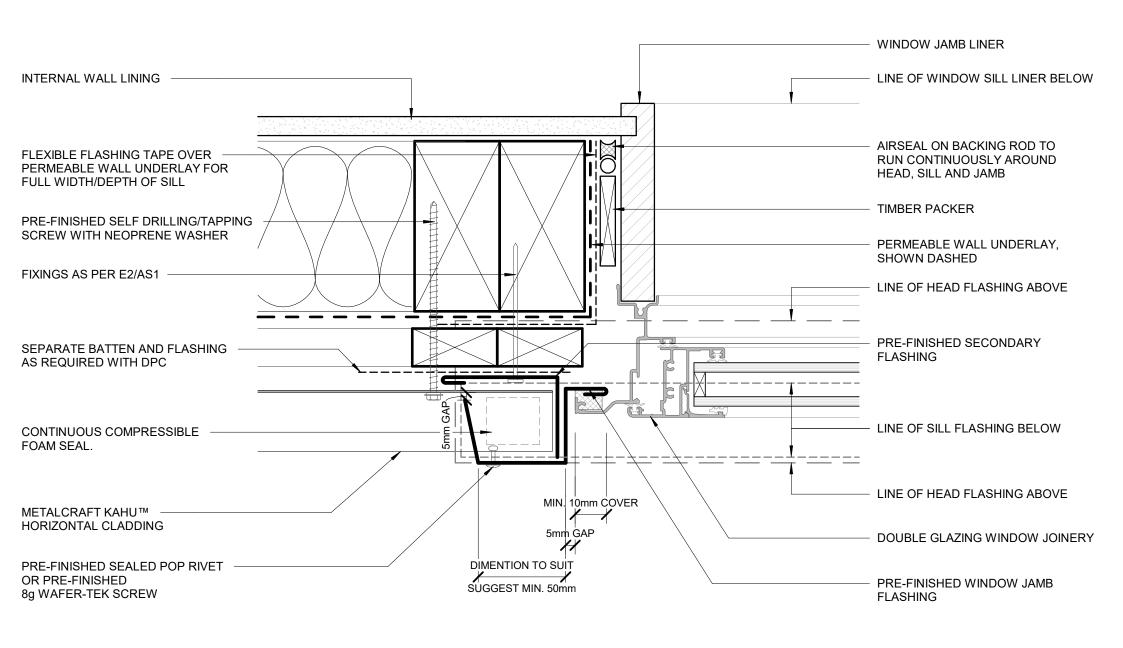
Sheet C 04 / 20





WINDOW SILL KAHU Rev. 1.0 RESIDENTIAL HORIZONTAL CLADDING

Sheet C 05 / 20 Date JAN 2023 Scale 1:2 Reference RHKA



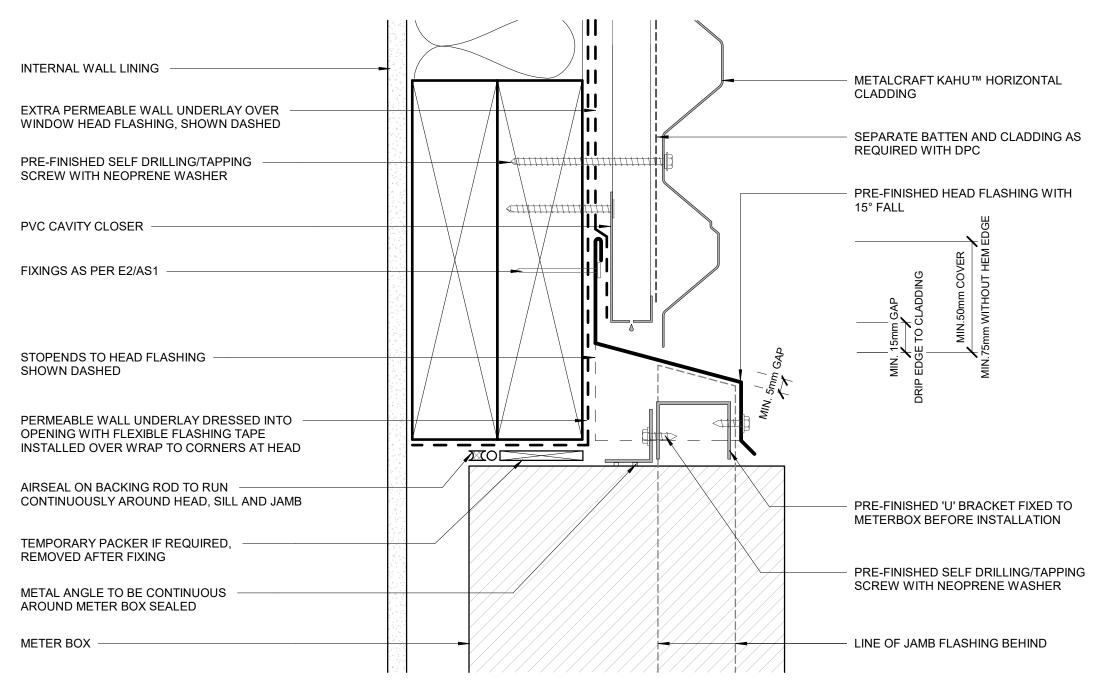


All details are to be used for indicative purposes only and the designer should consult both the MRM code of practice version 3.0 / 2022, E2 and all other relevant building codes

Details of the supporting mechanisms are indicative only. Compliance of the supporting mechanisms is the responsibility of the designer. Construction detail can vary for wall cladding. The underlay is detailed as a single line for simplicity and is indicative only. Building paper type and method of installation should comply with underlay manufacturers recommendations and NZBC regulations.

WINDOW JAMB RESIDENTIAL HORIZONTAL CLADDING KAHU Rev. 1.0

Sheet C 06 / 20 Date JAN 2023 Scale 1:2 Reference RHKA

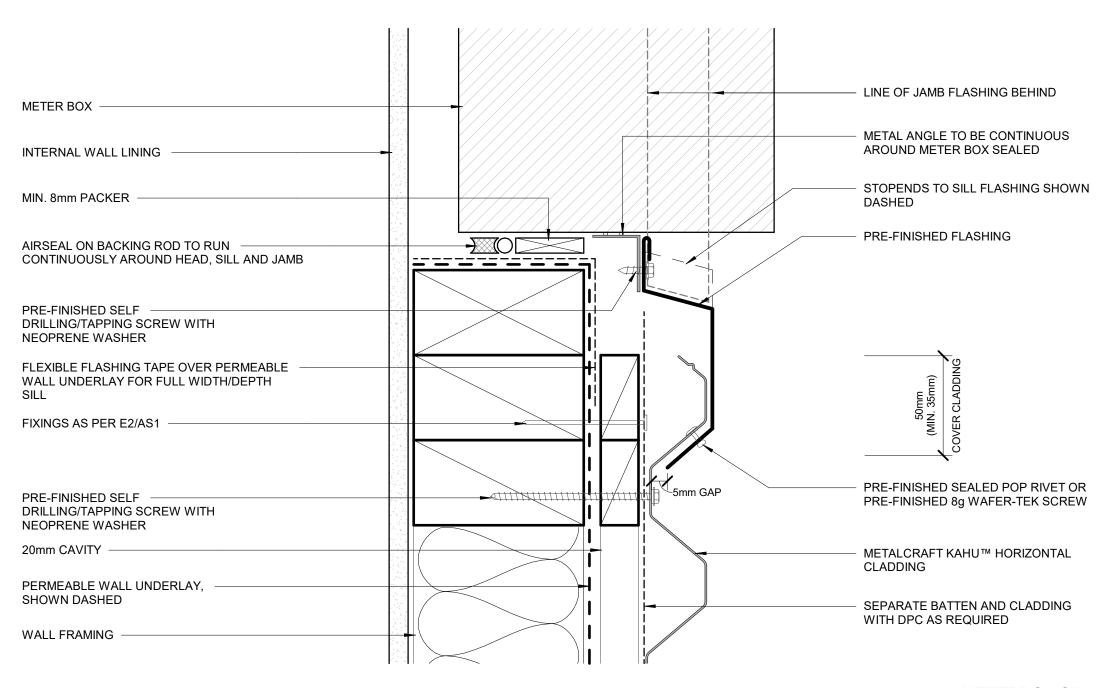




METERBOX HEAD

KAHU Rev. 1.0 RESIDENTIAL HORIZONTAL CLADDING

Sheet C 07 / 20 Date JAN 2023 Scale 1:2 Reference RHKA

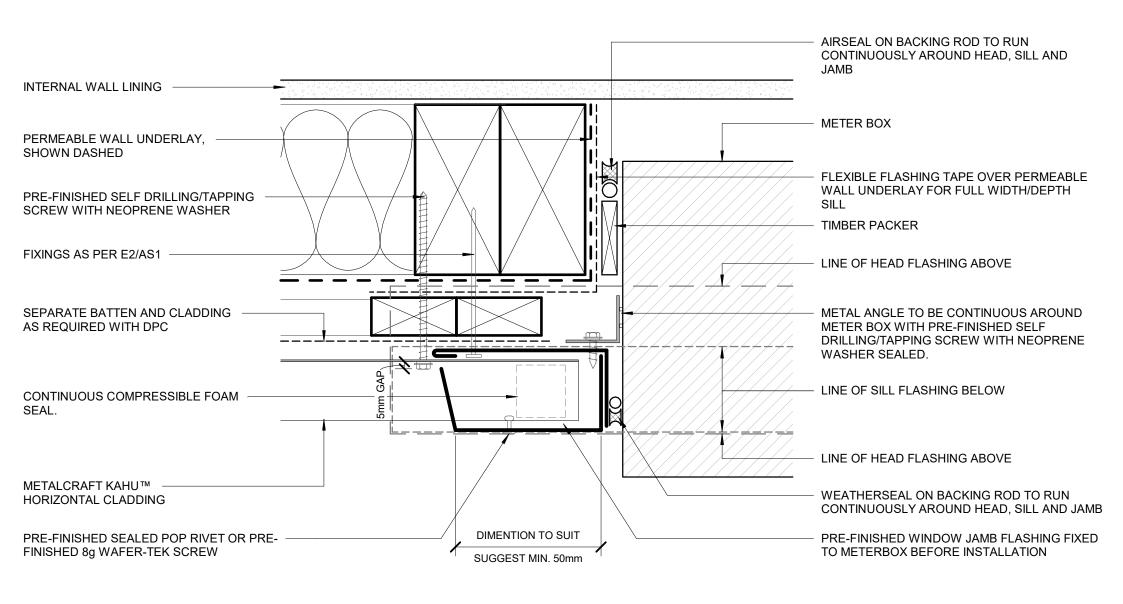




**METERBOX SILL** Rev. 1.0 RESIDENTIAL HORIZONTAL CLADDING

KAHU

Sheet C 08 / 20 Date JAN 2023 Scale 1:2 Reference RHKA



KAHU



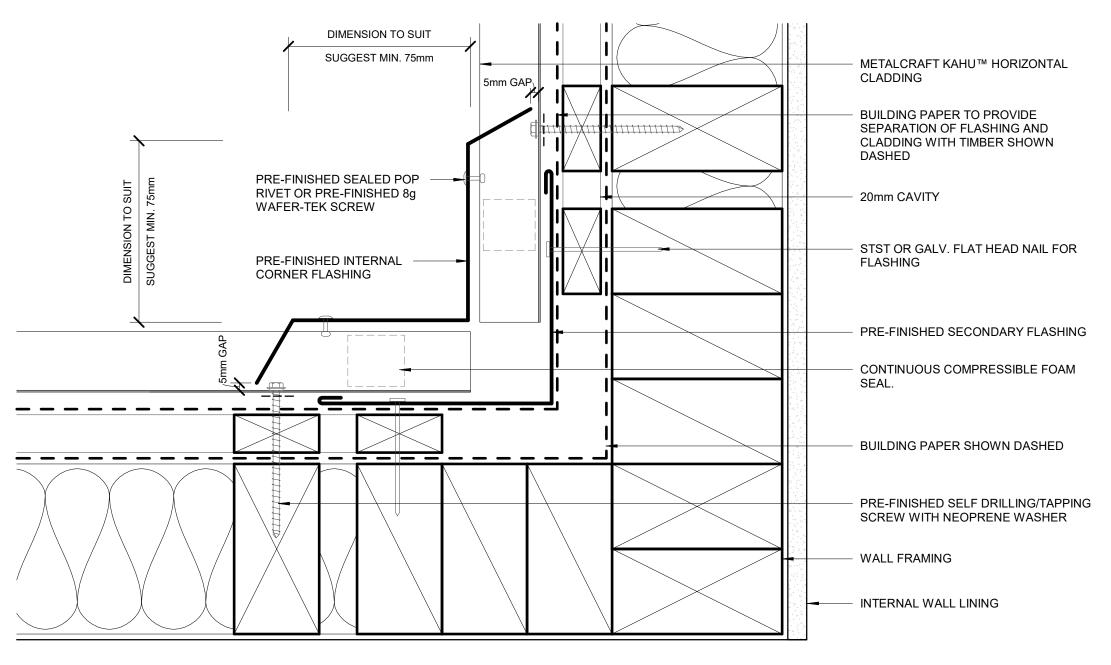
DISCLAIMER:

All details are to be used for indicative purposes only and the designer should consult both the MRM code of practice version 3.0 / 2022, E2 and all other relevant building codes

Details of the supporting mechanisms are indicative only. Compliance of the supporting mechanisms is the responsibility of the designer. Construction detail can vary for wall cladding. The underlay is detailed as a single line for simplicity and is indicative only. Building paper type and method of installation should comply with underlay manufacturers recommendations and NZBC regulations.

METERBOX JAMB
Rev. 1,0 RESIDENTIAL HORIZONTAL CLADDING

Reference RHKA Date JAN 2023 Scale 1:2 Sheet C 09 / 20

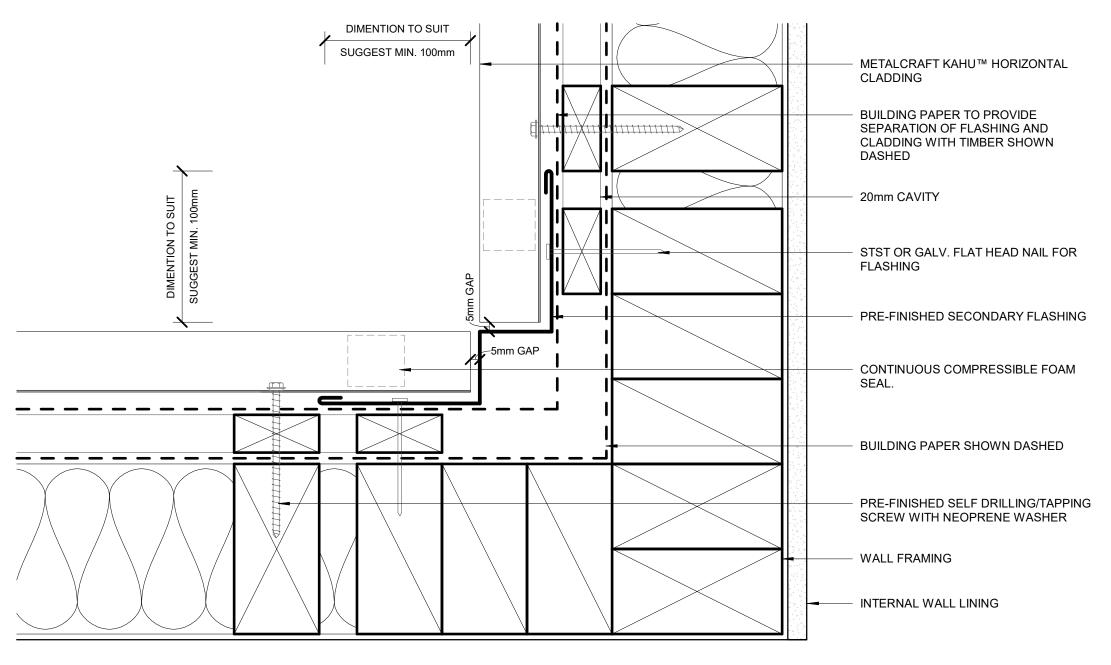




**INTERNAL CORNER 01** 

KAHU Rev. 1.0 RESIDENTIAL HORIZONTAL CLADDING

Sheet C 10 / 20 Date JAN 2023 Scale 1:2 Reference RHKA

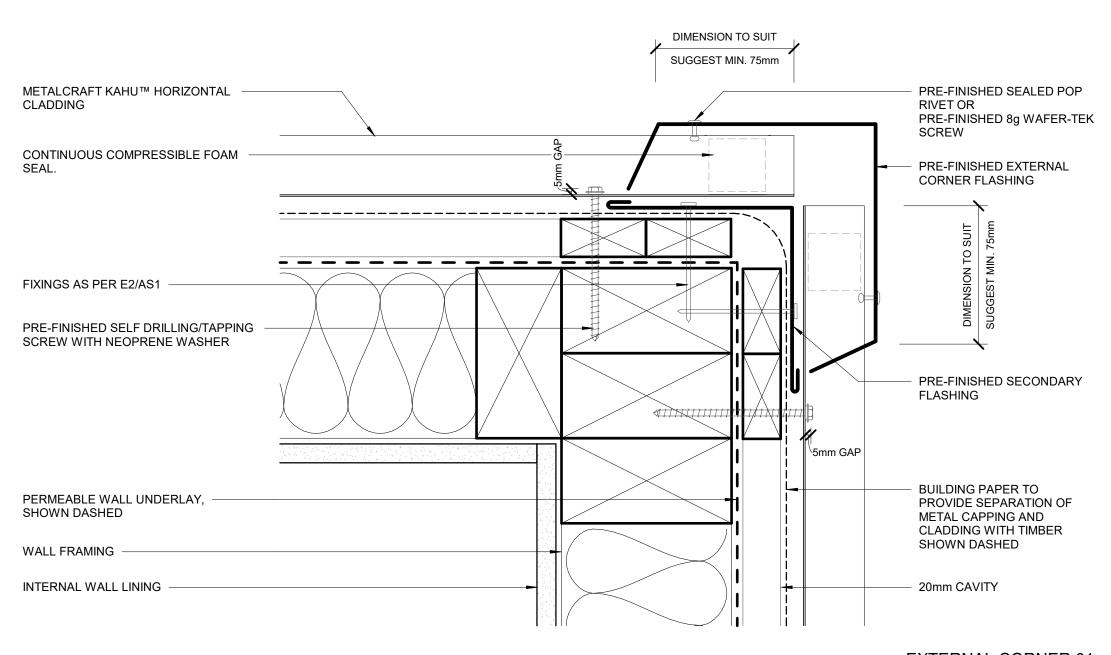




**INTERNAL CORNER 02** 

KAHU Rev. 1.0 RESIDENTIAL HORIZONTAL CLADDING

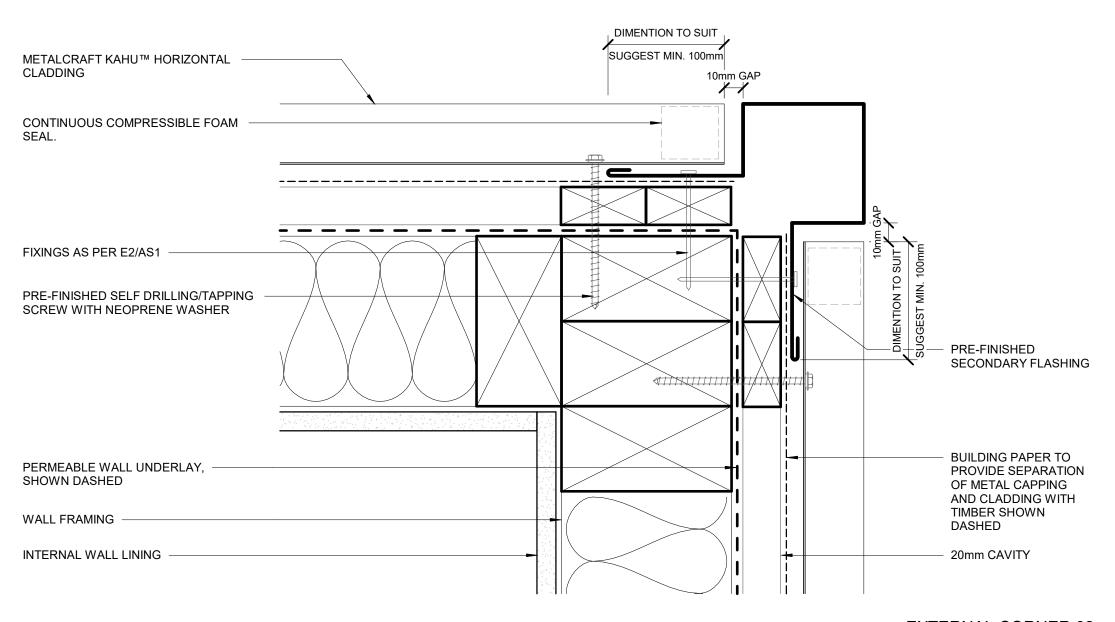
Sheet C 11/ 20 Date JAN 2023 Scale 1:2 Reference RHKA





**EXTERNAL CORNER 01** KAHU Rev. 1.0 RESIDENTIAL HORIZONTAL CLADDING

Sheet C 12 / 20 Date JAN 2023 Scale 1:2 Reference RHKA



KAHU



DISCLAIMER:
All details are to be used for indicative purposes only and the designer should consult both the MRM code of practice version 3.0 / 2022, E2 and all other relevant building codes
Details of the supporting mechanisms are indicative only. Compliance of the supporting mechanisms is the responsibility of the designer. Construction detail can vary for wall cladding. The underlay is detailed as a single line for simplicity and is indicative only. Building paper type and method of installation should comply with underlay manufacturers recommendations and NZBC regulations.

**EXTERNAL CORNER 02** Rev. 1.0 RESIDENTIAL HORIZONTAL CLADDING

Sheet C 13 / 20 Date JAN 2023 Scale 1:2 Reference RHKA

SOAKER FLASHING ONLY REQUIRED TO LINE UP WITH WINDOW JAMB ABOVE. REFER TO MRM CODE OF PRACTICE VERSION 3.0/2019 FOR REQUIREMENT. PRE-FINISHED SOAKER METALCRAFT KAHU™ **FLASHING BELOW** HORIZONTAL CLADDING WINDOW JAMBS SEPARATE BATTEN AND FLASHING WITH DPC AS 20mm CAVITY -**REQUIRED** PERMEABLE WALL PRE-FINISHED FLAT HEAD UNDERLAY, SHOWN WAFER-TEK SCREW FOR DASHED **FLASHING** INTERNAL WALL LINING WALL FRAMING

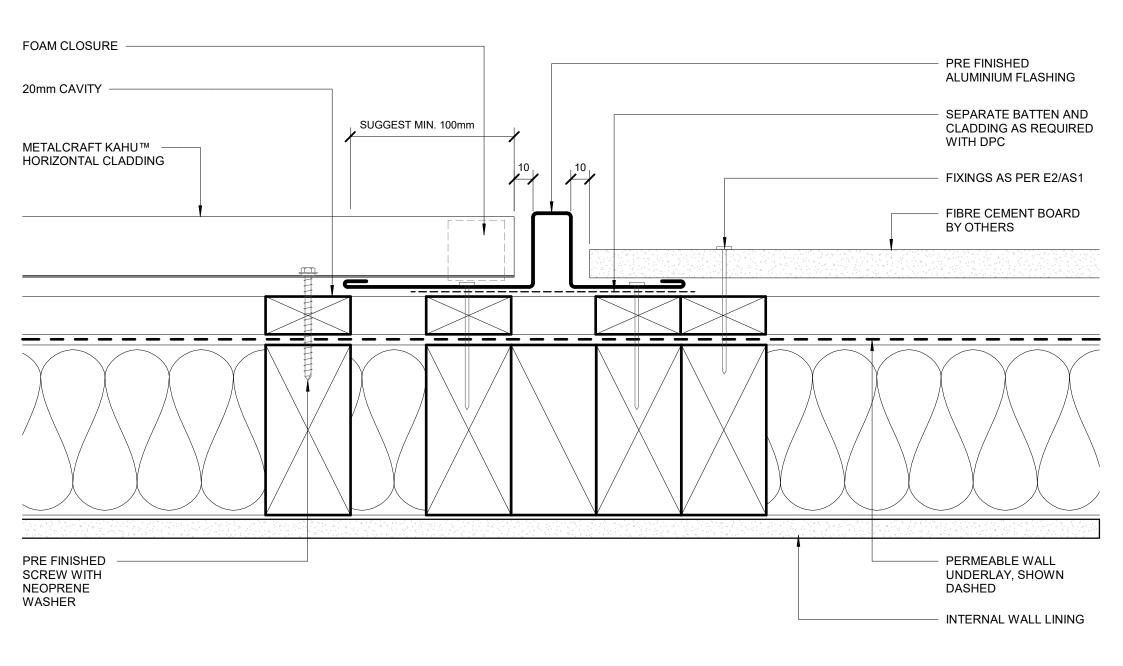


DISCLAIMER:
All details are to be used for indicative purposes only and the designer should consult both the MRM code of practice version 3.0 / 2022, E2 and all other relevant building codes Details of the supporting mechanisms are indicative only. Compliance of the supporting mechanisms is the responsibility of the designer. Construction detail can vary for wall cladding. The underlay is detailed as a single line for simplicity and is indicative only. Building paper type and method of installation should comply with underlay manufacturers recommendations and NZBC regulations.

SOAKER FLASHING

KAHU Rev. 1.0 RESIDENTIAL HORIZONTAL CLADDING

Sheet C 14 / 20 Date JAN 2023 Scale 1:2 Reference RHKA

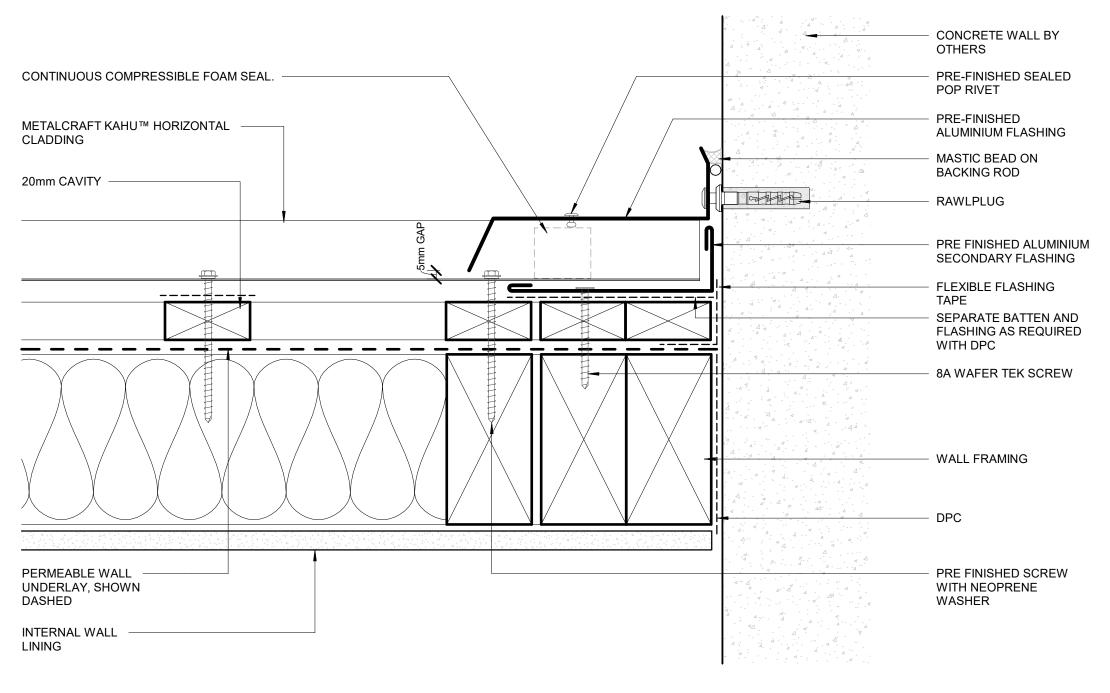




CHANGE IN CLADDING

KAHU Rev. 1.0 RESIDENTIAL HORIZONTAL CLADDING

Sheet C 15 / 20 Date JAN 2023 Reference RHKA Scale 1:2

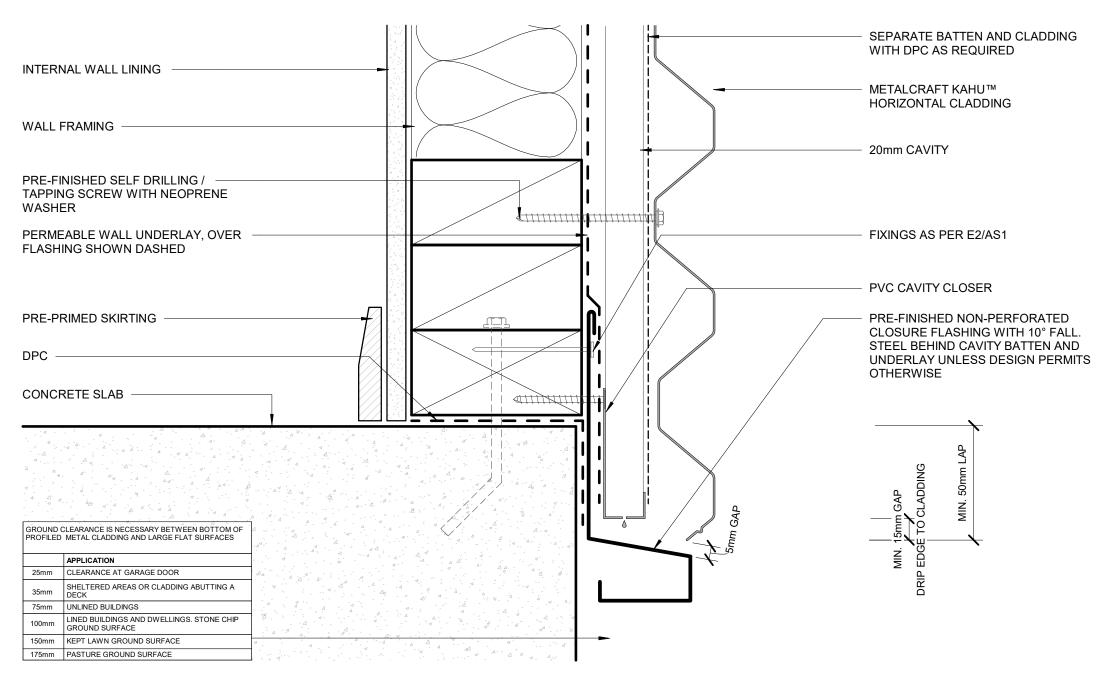




**CLADDING ABUTMENT** 

KAHU Rev. 1.0 RESIDENTIAL HORIZONTAL CLADDING

Sheet C 16 / 20 Date JAN 2023 Scale 1:2 Reference RHKA

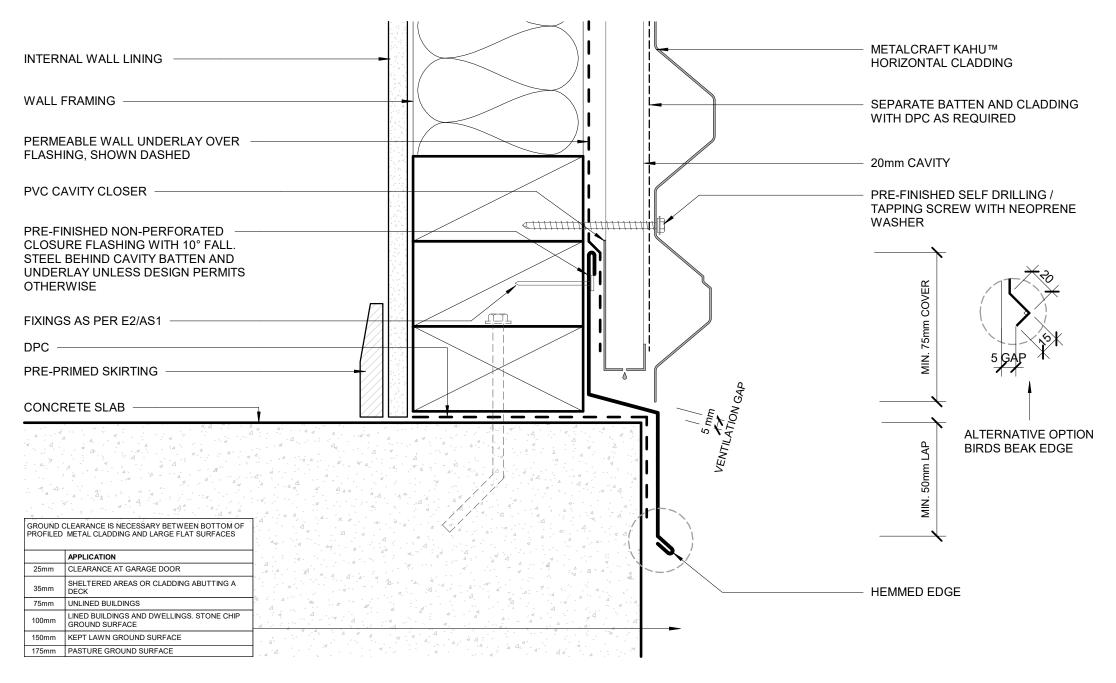




**BOTTOM OF CLADDING (FLUSH)** 

RESIDENTIAL HORIZONTAL CLADDING KAHU Rev. 1.0

Sheet C 17 / 20 Date JAN 2023 Scale 1:2 Reference RHKA

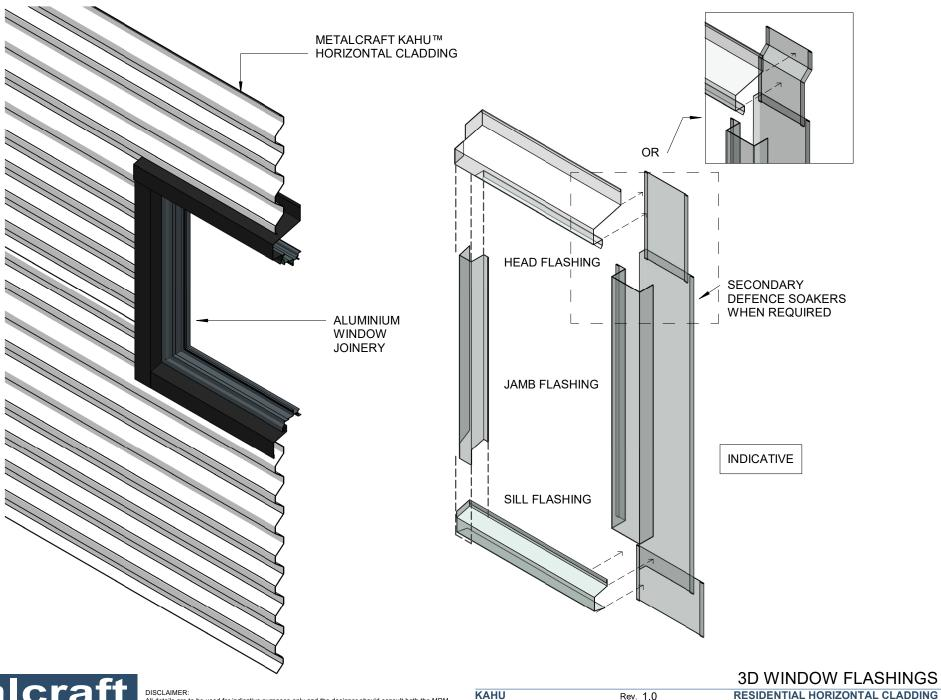




## BOTTOM OF CLADDING (RECESSED)

RESIDENTIAL HORIZONTAL CLADDING KAHU Rev. 1.0

Sheet C 18 / 20 Date JAN 2023 Scale 1:2 Reference RHKA

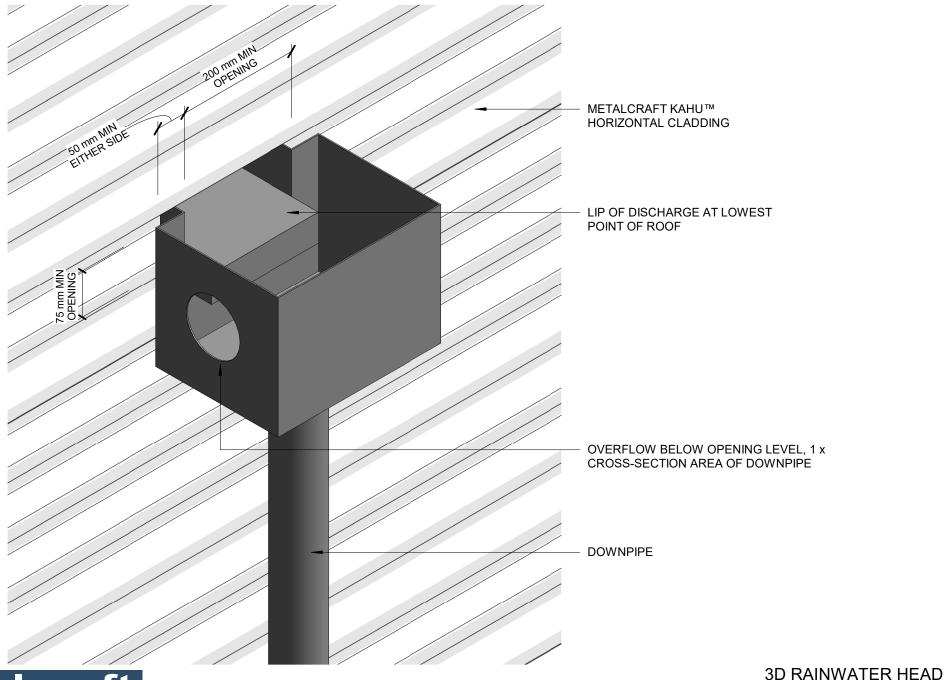


Metalcraft www.metalcraftgroup.co.nz

DISCLAIMER:
All details are to be used for indicative purposes only and the designer should consult both the MRM code of practice version 3.0 / 2022, E2 and all other relevant building codes
Details of the supporting mechanisms are indicative only. Compliance of the supporting mechanisms is the responsibility of the designer. Construction detail can vary for wall cladding. The underlay is detailed as a single line for simplicity and is indicative only. Building paper type and method of installation should comply with underlay manufacturers recommendations and NZBC regulations.

Date JAN 2023 Reference RHKA

Sheet C 19 / 20



Metalcraft www.metalcraftgroup.co.nz

DISCLAIMER:
All details are to be used for indicative purposes only and the designer should consult both the MRM code of practice version 3.0 / 2022, E2 and all other relevant building codes
Details of the supporting mechanisms are indicative only. Compliance of the supporting mechanisms is the responsibility of the designer. Construction detail can vary for wall cladding. The underlay is detailed as a single line for simplicity and is indicative only. Building paper type and method of installation should comply with underlay manufacturers recommendations and NZBC regulations.

KAHU

Rev. 1.0

RESIDENTIAL HORIZONTAL CLADDING

Date JAN 2023 Reference RHKA Scale

Sheet C 20 / 20