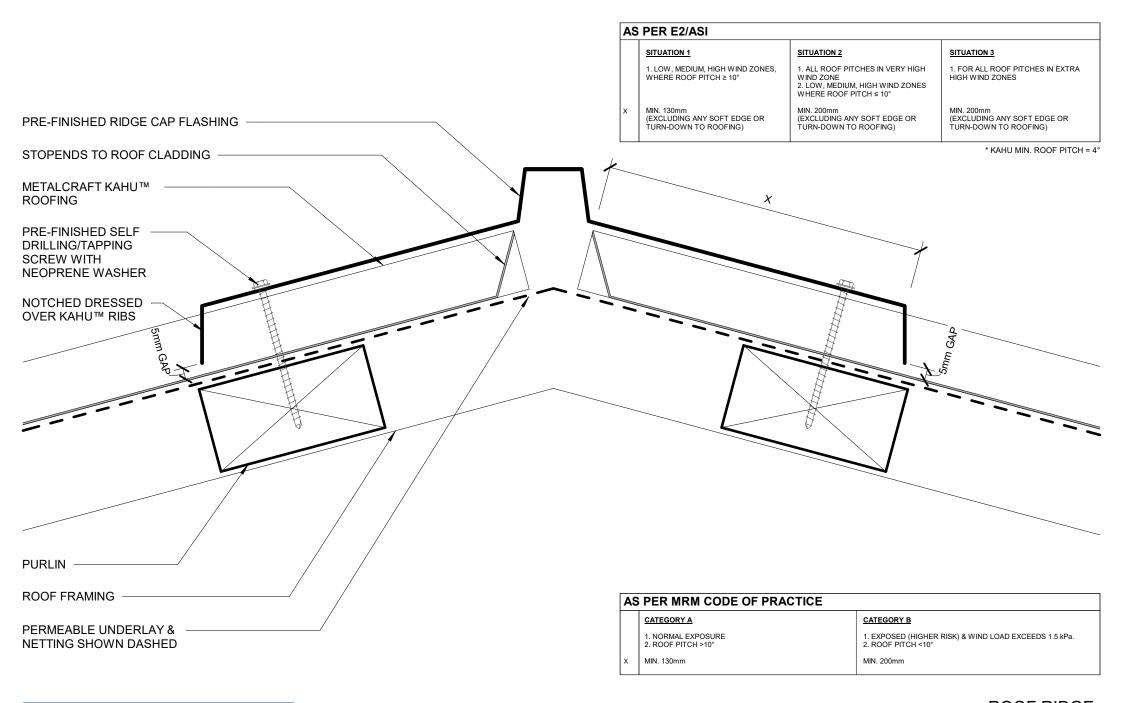
KAHU

RESIDENTIAL ROOFING

<u>DETAIL LIST</u>		Revision	<u>Date</u>	<u>DETAIL LIST</u>	<u>!</u>	<u>Revision</u>	<u>Date</u>
A 00 / 29	COVER SHEET			A 15 / 29	FLUSH EAVE WITH EXTERNAL GUTTER BRACKET	1.0	JAN 2023
A 01 / 29	ROOF RIDGE	1.0	JAN 2023	A 16 / 29	BARGE WITH PROFILED CLADDING	1.0	JAN 2023
A 02 / 29	ROOF RIDGE (ROUND)	1.0	JAN 2023	A 17 / 29	BARGE OVERHANG	1.0	JAN 2023
A 03 / 29	SAWTOOTH RIDGE	1.0	JAN 2023	A 18 / 29	PARAPET WITH TRANSVERSE APRON	1.0	JAN 2023
A 04 / 29	SAWTOOTH EAVE	1.0	JAN 2023	A 19 / 29	TRANSVERSE APRON	1.0	JAN 2023
A 05 / 29	ROOF VALLEY	1.0	JAN 2023	A 20 / 29	PARALLEL APRON	1.0	JAN 2023
A 06 / 29	ROOF VALLEY BAFFLE	1.0	JAN 2023	A 21 / 29	PIPE PENETRATION DIRECT FIXED BOOT FLASHIN	NG 1.0	JAN 2023
A 07 / 29	INTERNAL GUTTER	1.0	JAN 2023	A 22 / 29	PIPE PENETRATION BACKTRAK BOOT FLASHING	1.0	JAN 2023
A 08 / 29	PARALLEL HIDDEN GUTTER	1.0	JAN 2023	A 23 / 29	3D RIDGE TO BARGE JUNCTION	1.0	JAN 2023
A 09 / 29	PARALLEL HIDDEN GUTTER (2 PART FLASHING)	1.0	JAN 2023	A 24 / 29	3D DUTCH GABLE	1.0	JAN 2023
A 10 / 29	ROOF - CHANGE PITCH	1.0	JAN 2023	A 25 / 29	3D APRON	1.0	JAN 2023
A 11 / 29	MANSARD	1.0	JAN 2023	A 26 / 29	3D OVER 85mm DIAMETER PIPE PENETRATION	1.0	JAN 2023
A 12 / 29	EAVE WITH METALLINE FASCIA	1.0	JAN 2023	A 27 / 29	3D CHIMNEY PENETRATION	1.0	JAN 2023
A 13 / 29	EAVE WITH SNOW STRAP	1.0	JAN 2023	A 28 / 29	3D RIDGE/BARGE FLASHINGS	1.0	JAN 2023
A 14 / 29	FLUSH EAVE WITH INTERNAL GUTTER BRACKET	1.0	JAN 2023	A 29 / 29	3D DUTCH GABLE FLASHINGS	1.0	JAN 2023







KAHU



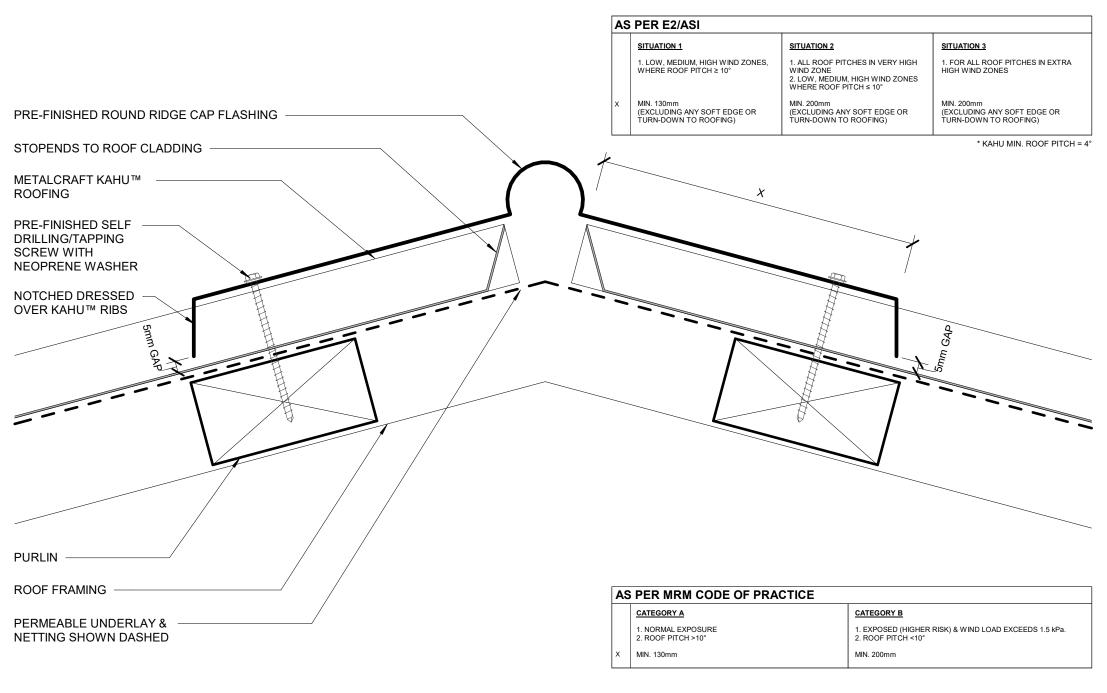
DISCLAIMER:

All details are to be used for indicative purposes only and the designer should consult both the MRM code of practice version 3.0 / 2022, E2 and all other relevant building codes

Details of the supporting mechanisms are indicative only. Compliance of the supporting mechanisms is the responsibility of the designer. Construction detail can vary for wall cladding. The underlay is detailed as a single line for simplicity and is indicative only. Building paper type and method of installation should comply with underlay manufacturers recommendations and NZBC regulations.

ROOF RIDGE Rev. 1.0 **RESIDENTIAL ROOFING**

Sheet A 01 / 29 Date JAN 2023 Scale 1:2 Reference RRKA





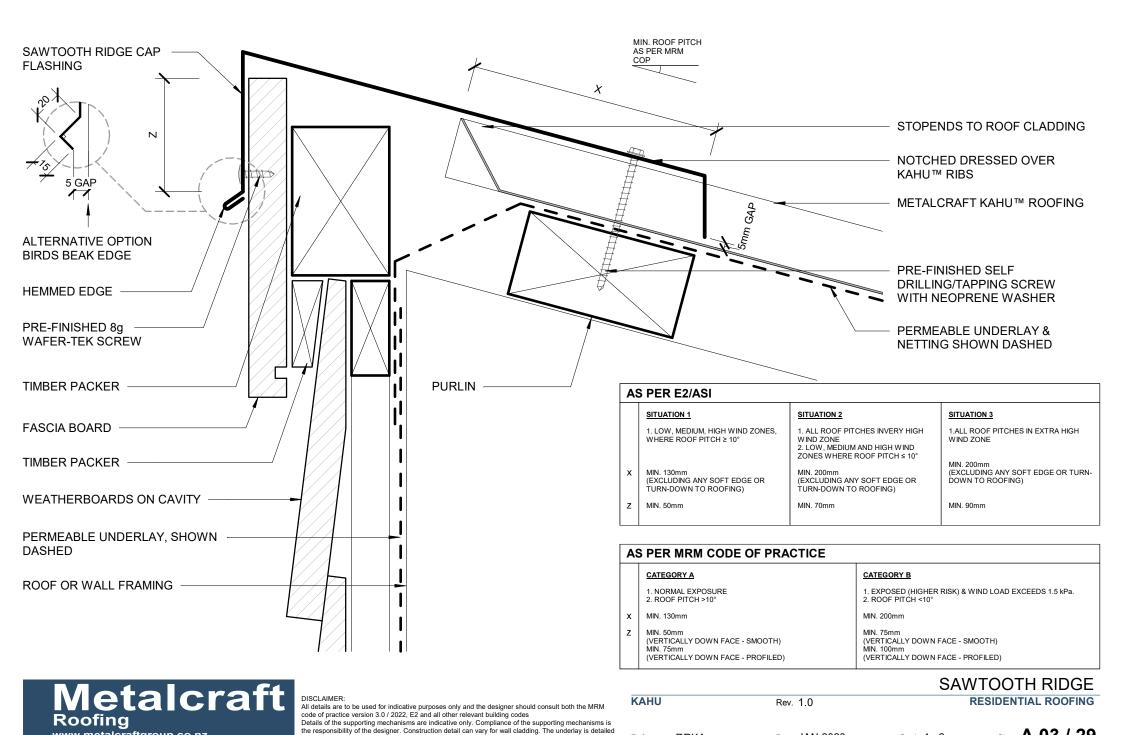
ROOF RIDGE (ROUND)

KAHU Rev. 1.0 RESIDENTIAL ROOFING

Date JAN 2023 Reference RRKA

Scale 1:2

Sheet A 02 / 29

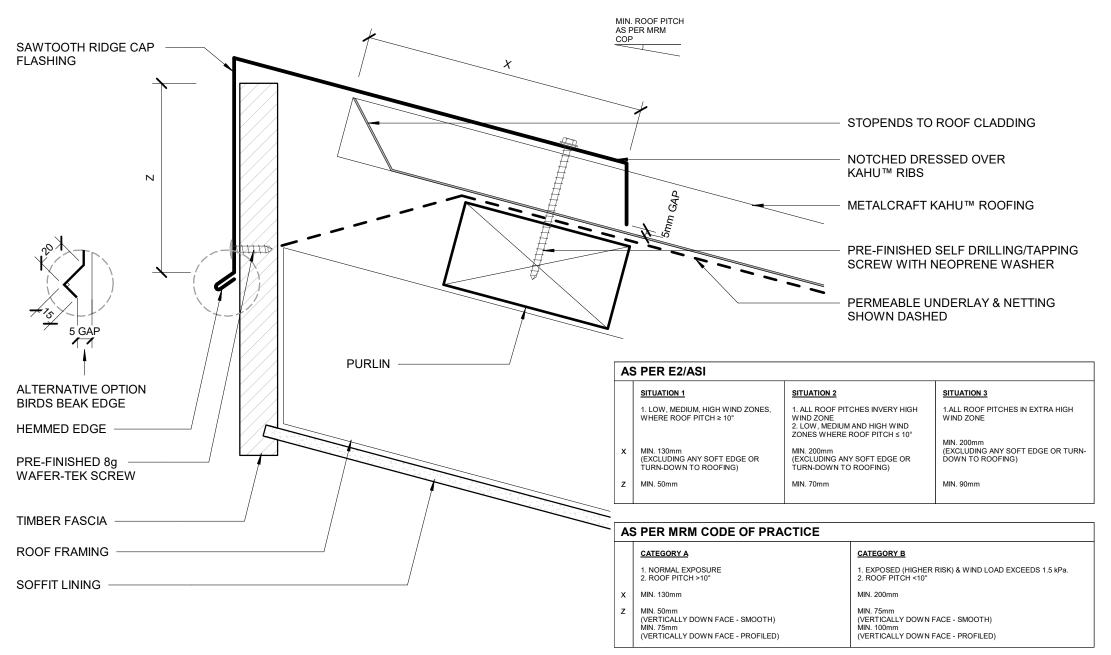


as a single line for simplicity and is indicative only. Building paper type and method of installation should

comply with underlay manufacturers recommendations and NZBC regulations.

www.metalcraftgroup.co.nz

Sheet A 03 / 29 Date JAN 2023 Scale 1:2 Reference RRKA



DISCLAIMER:
All details are to be used for indicative purposes only and the designer should consult both the MRM code of practice version 3.0 / 2022, E2 and all other relevant building codes
Details of the supporting mechanisms is indicative only. Compliance of the supporting mechanisms is

the responsibility of the designer. Construction detail can vary for wall cladding. The underlay is detailed as a single line for simplicity and is indicative only. Building paper type and method of installation should comply with underlay manufacturers recommendations and NZBC regulations.

SAWTOOTH EAVE

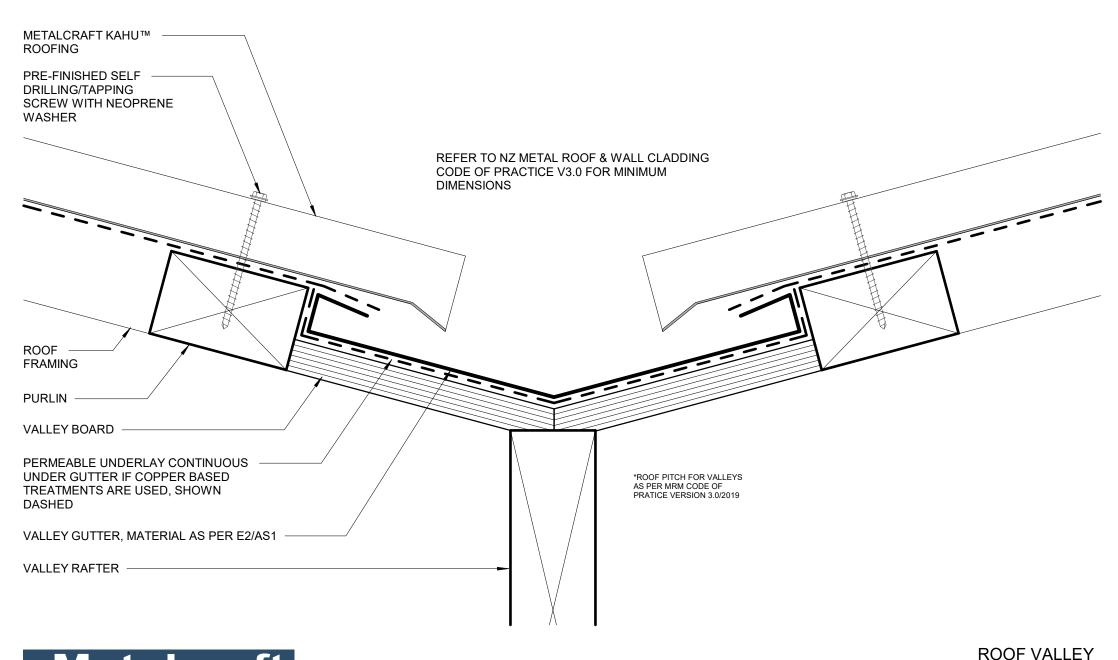
Date JAN 2023 Reference RRKA

Rev. 1.0

KAHU

Sheet A 04 / 29 Scale 1:2

RESIDENTIAL ROOFING



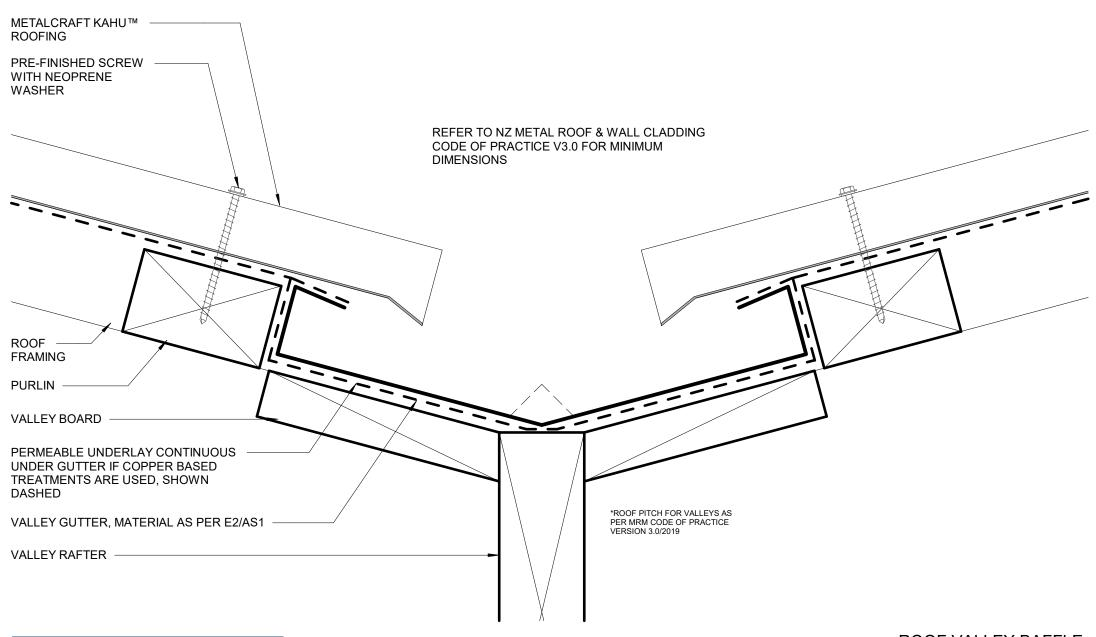


KAHU Rev. 1.0 RESIDENTIAL ROOFING

Date JAN 2023 Reference RRKA

Scale 1:2

Sheet A 05 / 29



KAHU

Metalcraft www.metalcraftgroup.co.nz

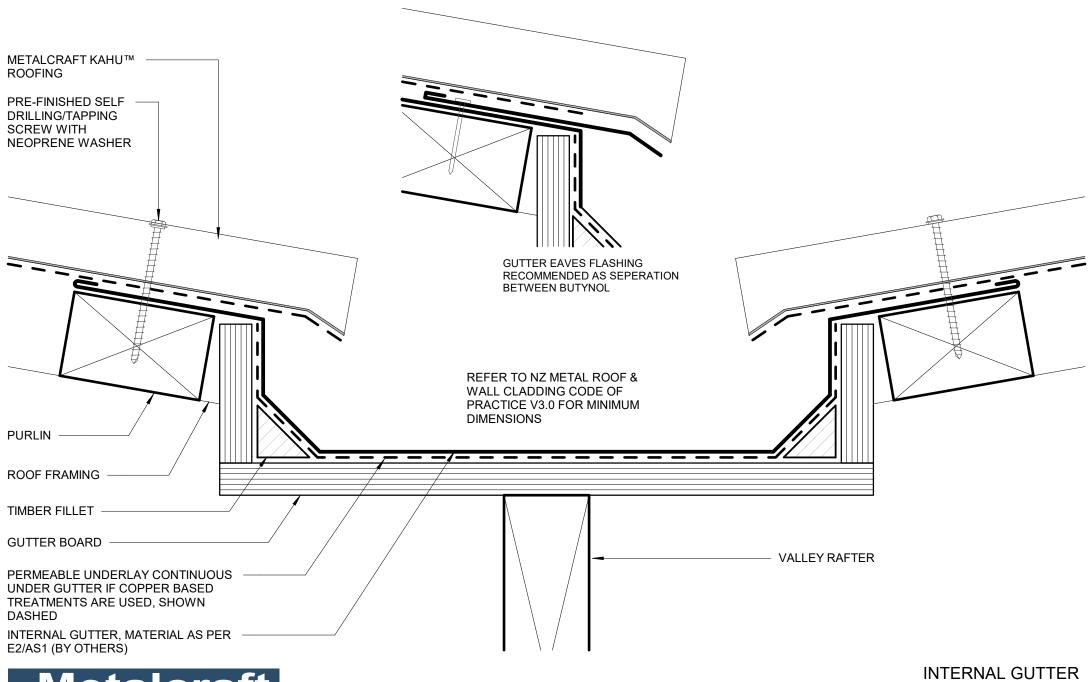
DISCLAIMER:
All details are to be used for indicative purposes only and the designer should consult both the MRM code of practice version 3.0 / 2022, E2 and all other relevant building codes Details of the supporting mechanisms are indicative only. Compliance of the supporting mechanisms is the responsibility of the designer. Construction detail can vary for wall cladding. The underlay is detailed as a single line for simplicity and is indicative only. Building paper type and method of installation should comply with underlay manufacturers recommendations and NZBC regulations.

ROOF VALLEY BAFFLE RESIDENTIAL ROOFING

Date JAN 2023 Scale 1:2 Reference RRKA

Rev. 1.0

Sheet A 06 / 29



DISCLAIMER:
All details are to be used for indicative purposes only and the designer should consult both the MRM code of practice version 3.0 / 2022, E2 and all other relevant building codes Details of the supporting mechanisms are indicative only. Compliance of the supporting mechanisms is the responsibility of the designer. Construction detail can vary for wall cladding. The underlay is detailed as a single line for simplicity and is indicative only. Building paper type and method of installation should comply with underlay manufacturers recommendations and NZBC regulations.

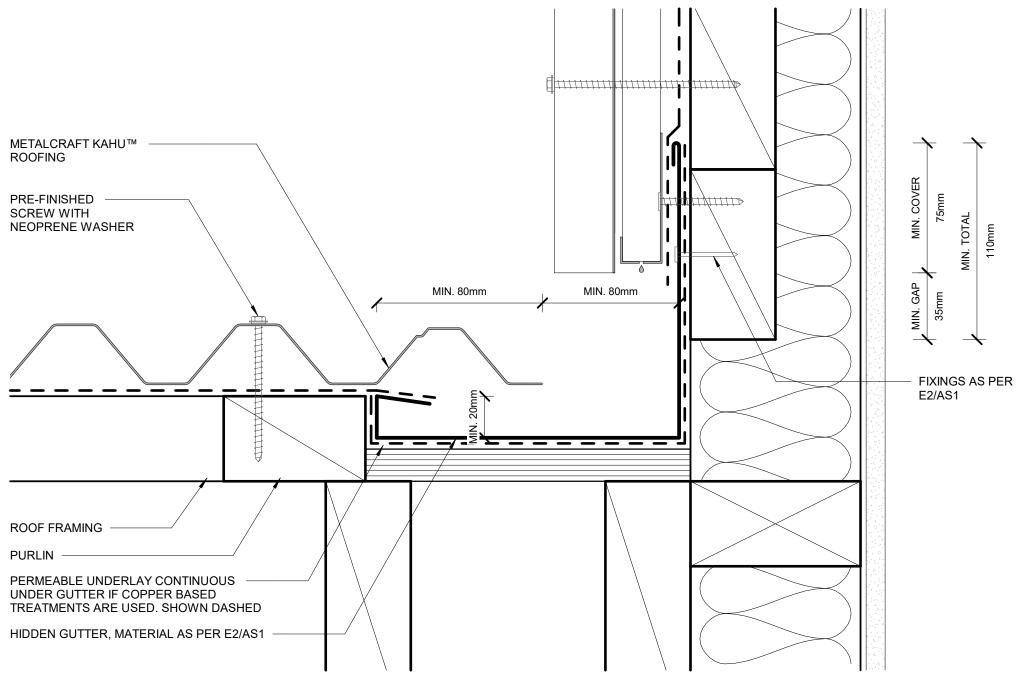
KAHU

Rev. 1.0 RESIDENTIAL ROOFING

Date JAN 2023 Reference RRKA

Scale 1:2

Sheet A 07 / 29

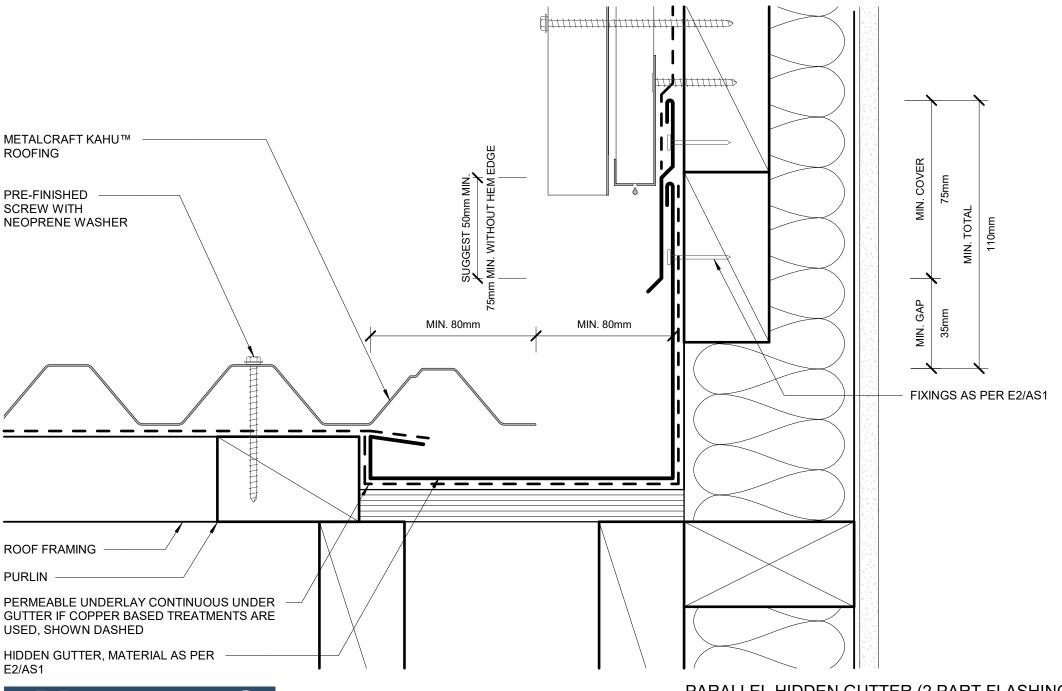


DISCLAIMER:
All details are to be used for indicative purposes only and the designer should consult both the MRM code of practice version 3.0 / 2022, E2 and all other relevant building codes
Details of the supporting mechanisms are indicative only. Compliance of the supporting mechanisms is the responsibility of the designer. Construction detail can vary for wall cladding. The underlay is detailed as a single line for simplicity and is indicative only. Building paper type and method of installation should comply with underlay manufacturers recommendations and NZBC regulations.

PARALLEL HIDDEN GUTTER

KAHU Rev. 1.0 RESIDENTIAL ROOFING

Sheet A 08 / 29 Date JAN 2023 Scale 1:2 Reference RRKA

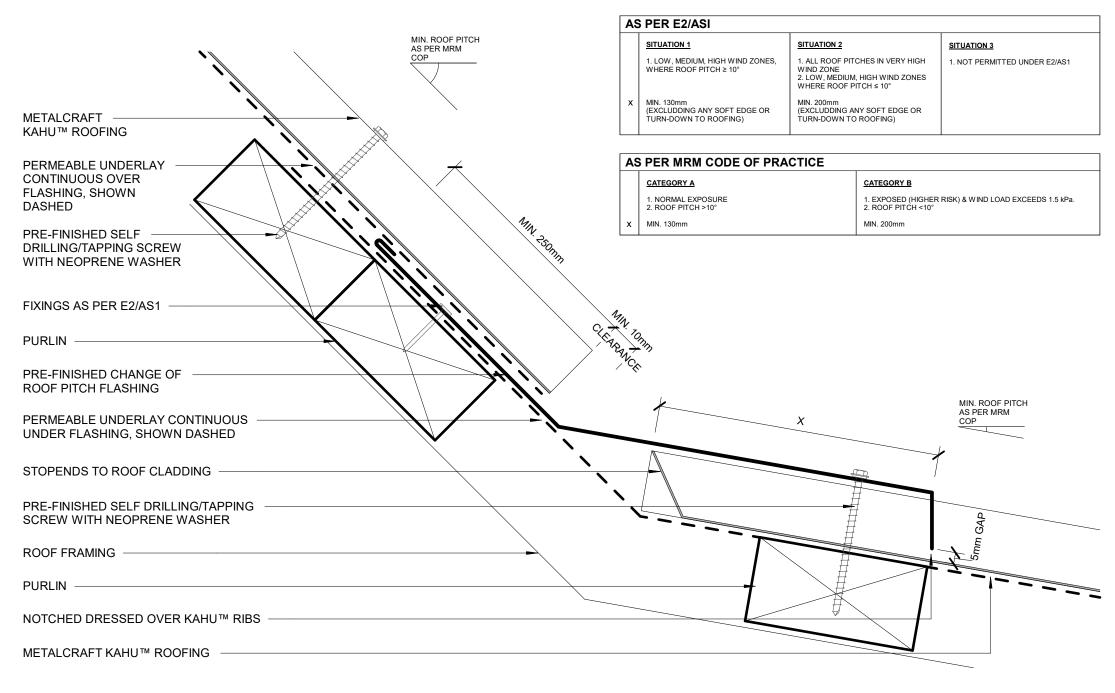


DISCLAIMER:
All details are to be used for indicative purposes only and the designer should consult both the MRM code of practice version 3.0 / 2022, E2 and all other relevant building codes Details of the supporting mechanisms are indicative only. Compliance of the supporting mechanisms is the responsibility of the designer. Construction detail can vary for wall cladding. The underlay is detailed as a single line for simplicity and is indicative only. Building paper type and method of installation should comply with underlay manufacturers recommendations and NZBC regulations.

PARALLEL HIDDEN GUTTER (2 PART FLASHING)

KAHU Rev. 1.0 RESIDENTIAL ROOFING

Sheet A 09 / 29 Date JAN 2023 Reference RRKA Scale 1:2

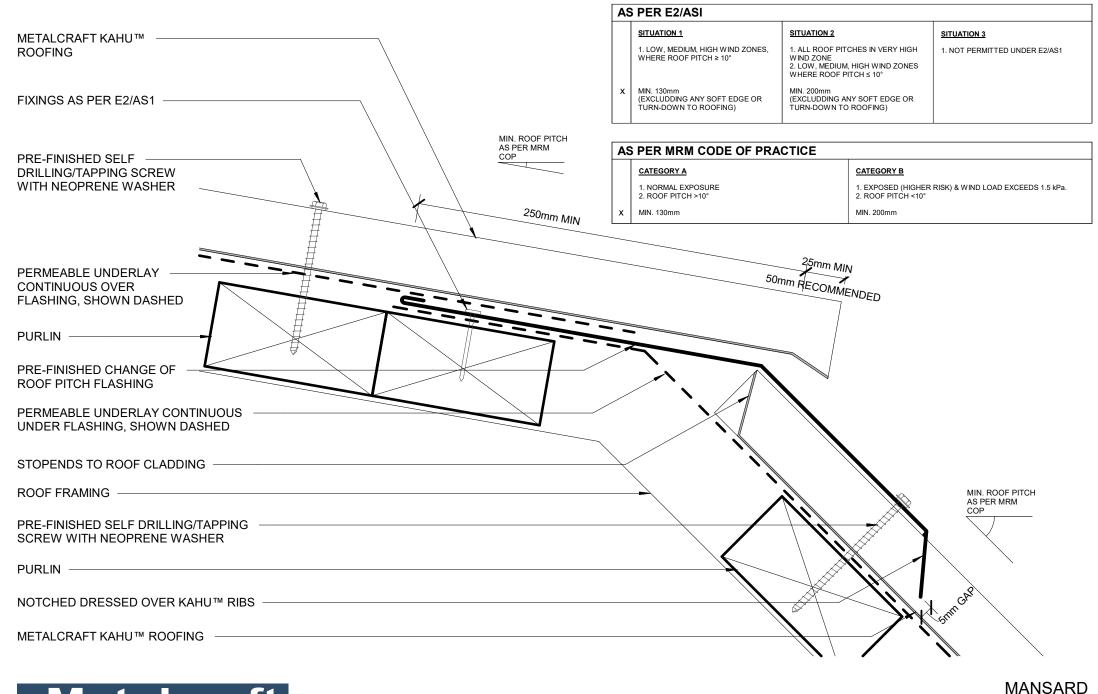




ROOF - CHANGE PITCH

KAHU Rev. 1.0 **RESIDENTIAL ROOFING**

Sheet A 10 / 29 Date JAN 2023 Scale 1:2 Reference RRKA





KAHU

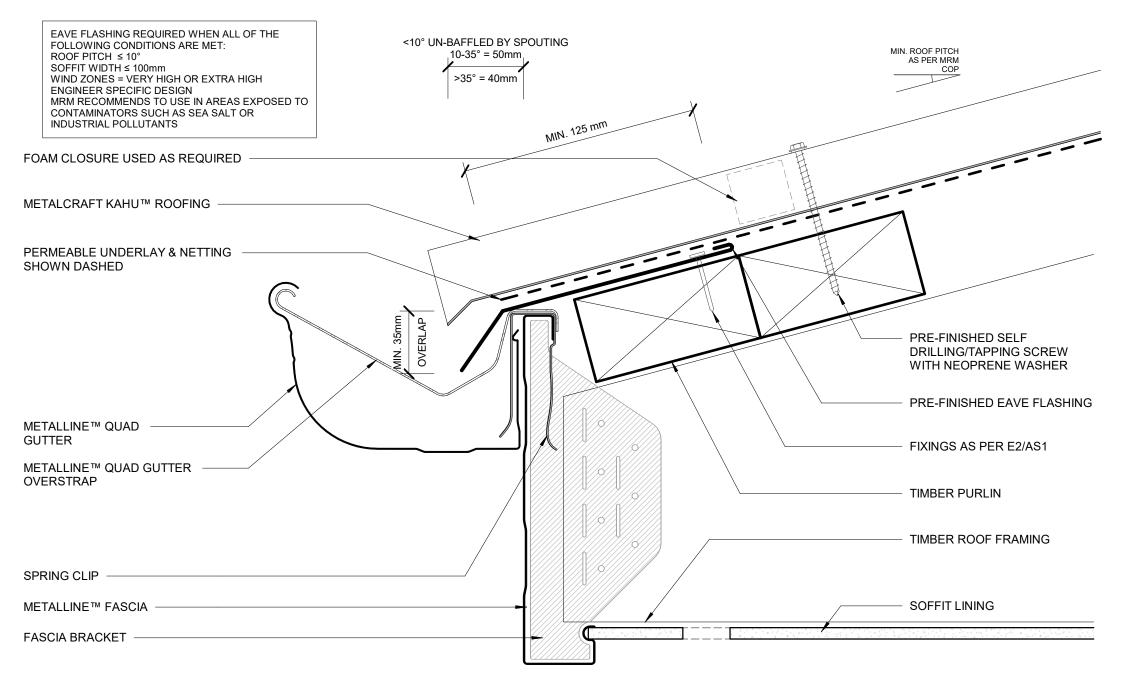
RESIDENTIAL ROOFING

Date JAN 2023 Reference RRKA

Rev. 1.0

Sheet A 11 / 29

Scale 1:2





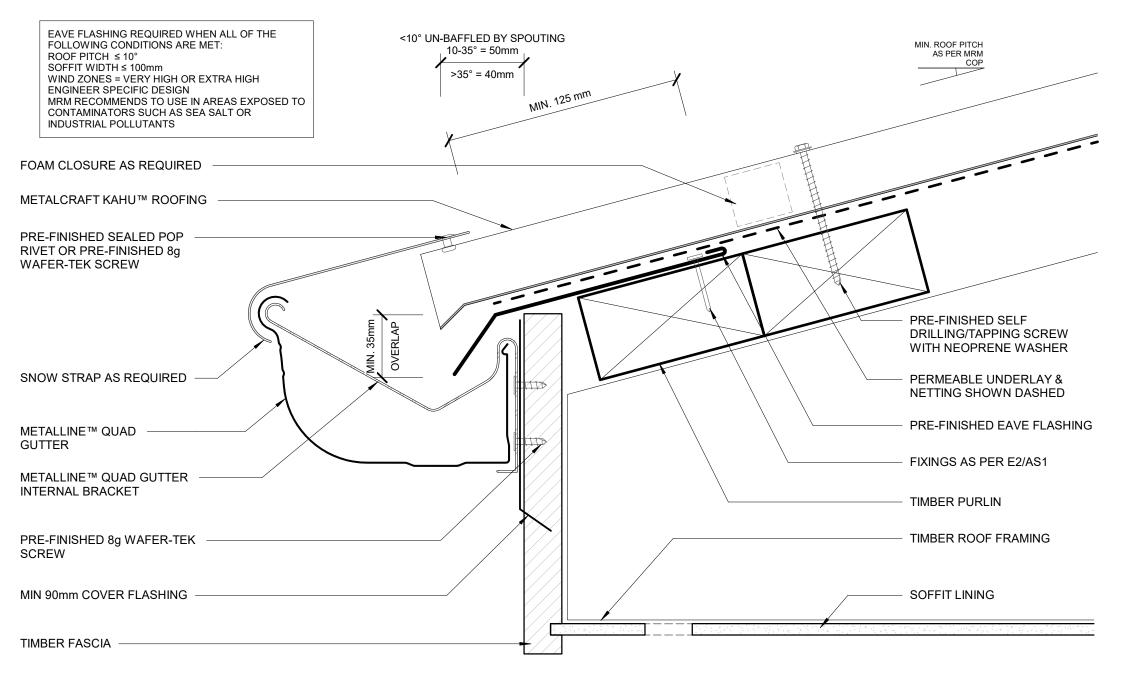
EAVE WITH METALLINE FASCIA

KAHU Rev. 1.0 RESIDENTIAL ROOFING

Date JAN 2023 Reference RRKA

Scale 1:2

Sheet A 12 / 29

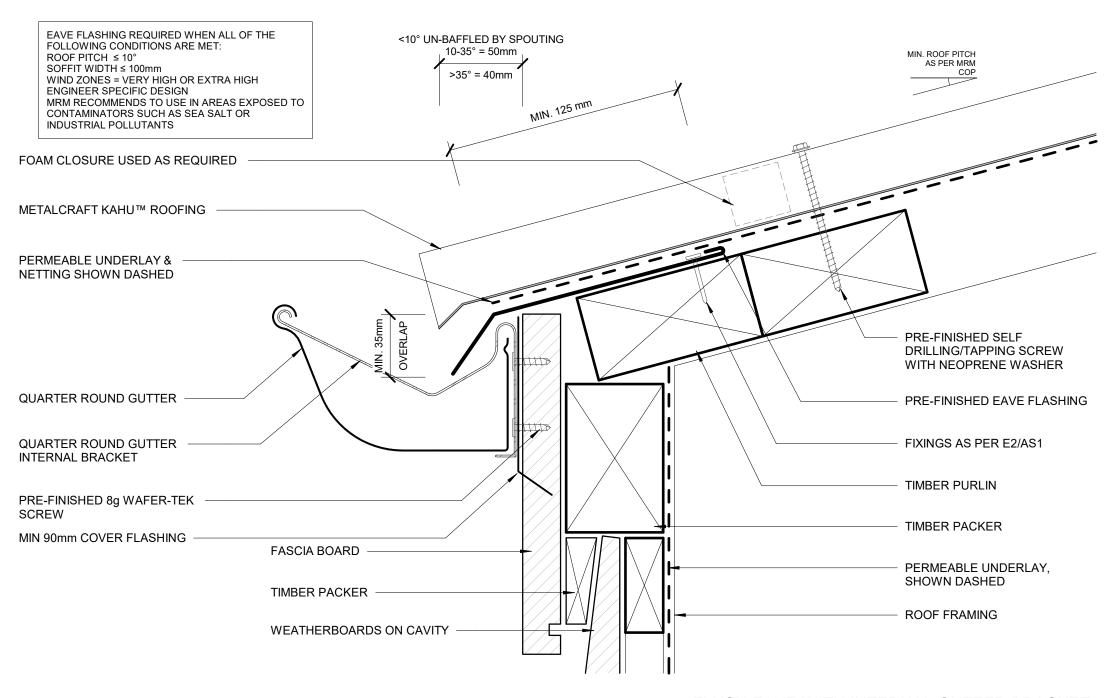




EAVE WITH SNOW STRAP

KAHU **RESIDENTIAL ROOFING** Rev. 1.0

Sheet A 13 / 29 Date JAN 2023 Scale 1:2 Reference RRKA

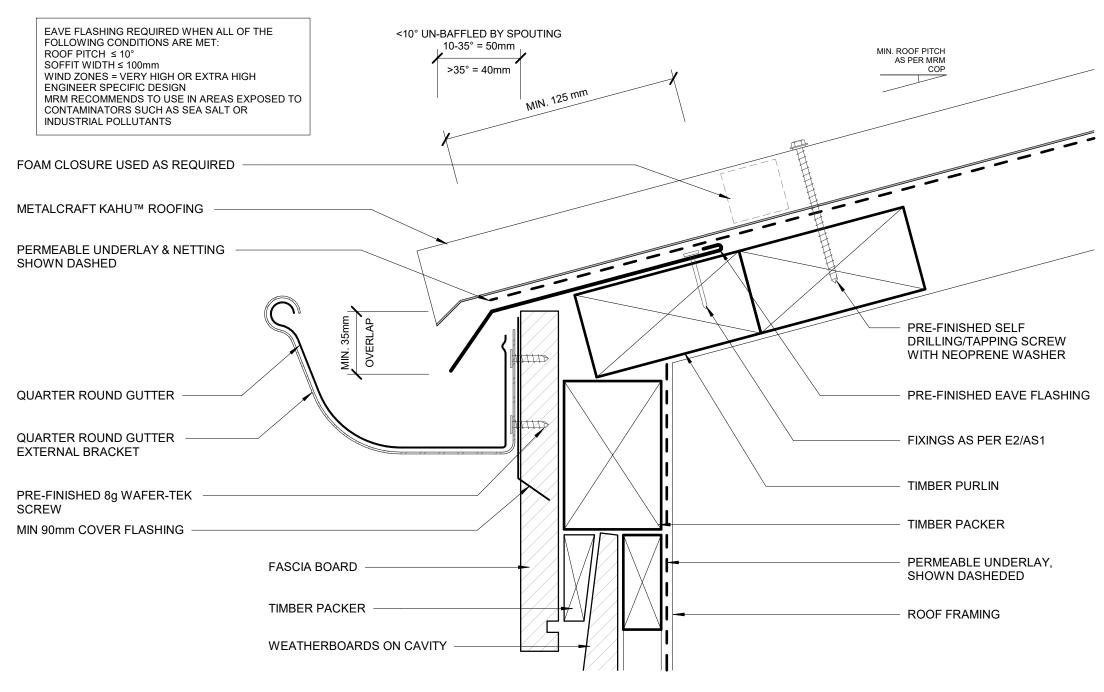




FLUSH EAVE WITH INTERNAL GUTTER BRACKET

KAHU Rev. 1.0 RESIDENTIAL ROOFING

Sheet A 14 / 29 Date JAN 2023 Scale 1:2 Reference RRKA

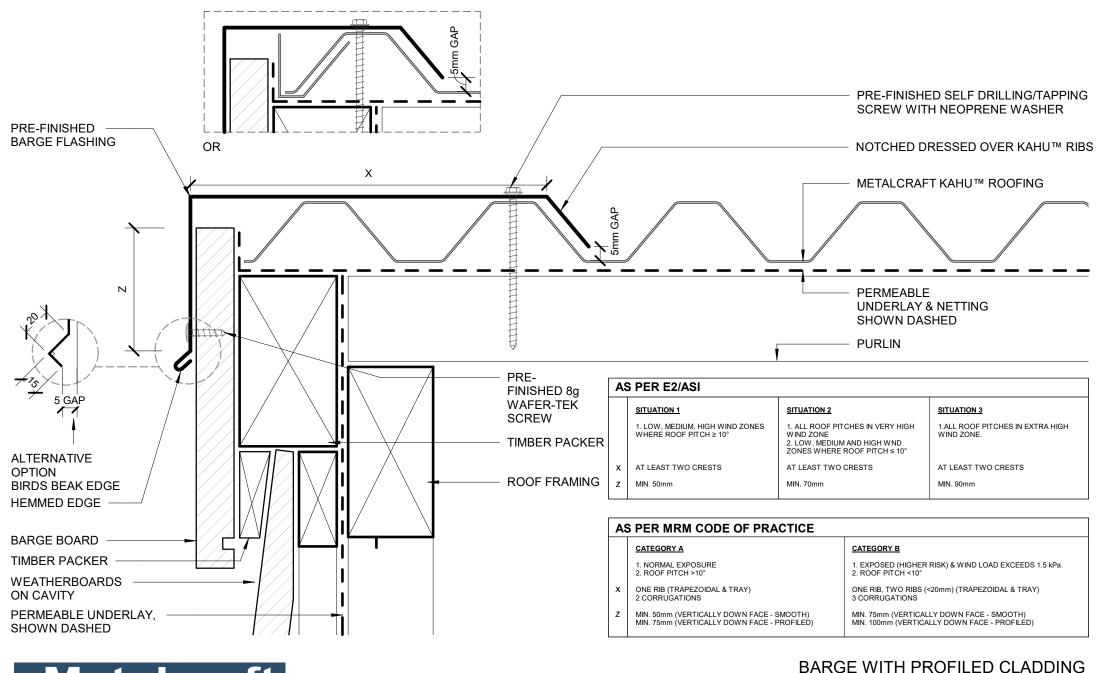




FLUSH EAVE WITH EXTERNAL GUTTER BRACKET

KAHU RESIDENTIAL ROOFING Rev. 1.0

Sheet A 15 / 29 Date JAN 2023 Scale 1:2 Reference RRKA

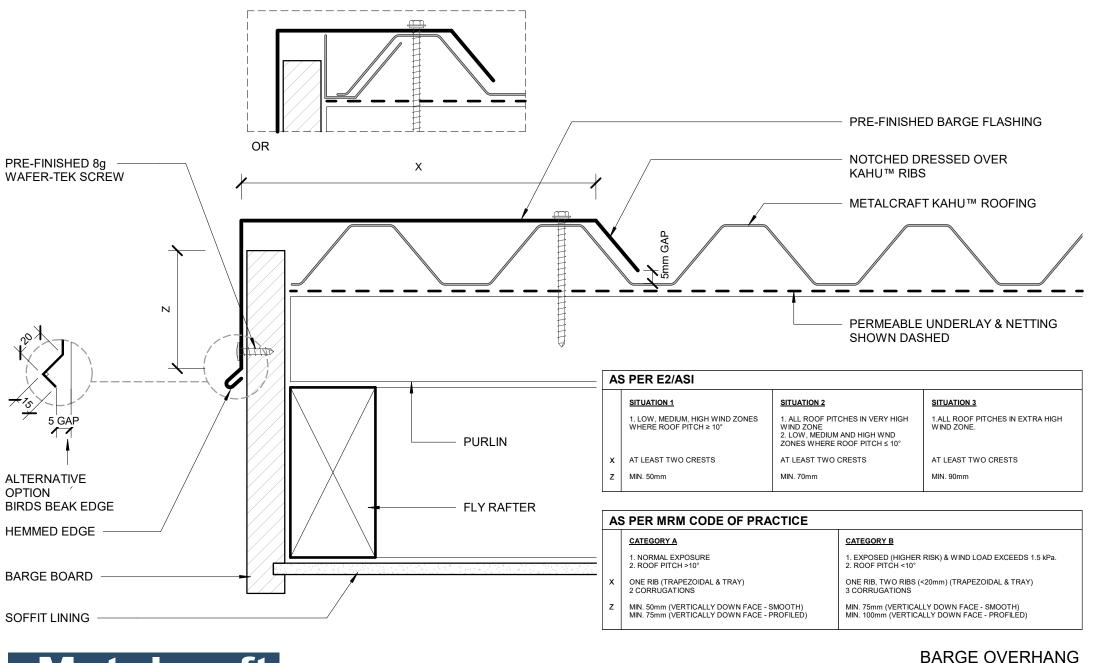


DISCLAIMER:
All details are to be used for indicative purposes only and the designer should consult both the MRM code of practice version 3.0 / 2022, E2 and all other relevant building codes

Details of the supporting mechanisms are indicative only. Compliance of the supporting mechanisms is the responsibility of the designer. Construction detail can vary for wall cladding. The underlay is detailed as a single line for simplicity and is indicative only. Building paper type and method of installation should comply with underlay manufacturers recommendations and NZBC regulations.

KAHU RESIDENTIAL ROOFING Rev. 1.0

Sheet A 16 / 29 Date JAN 2023 Reference RRKA Scale 1:2



DISCLAIMER:
All details are to be used for indicative purposes only and the designer should consult both the MRM code of practice version 3.0 / 2022, E2 and all other relevant building codes
Details of the supporting mechanisms is indicative only. Compliance of the supporting mechanisms is

the responsibility of the designer. Construction detail can vary for wall cladding. The underlay is detailed as a single line for simplicity and is indicative only. Building paper type and method of installation should comply with underlay manufacturers recommendations and NZBC regulations.

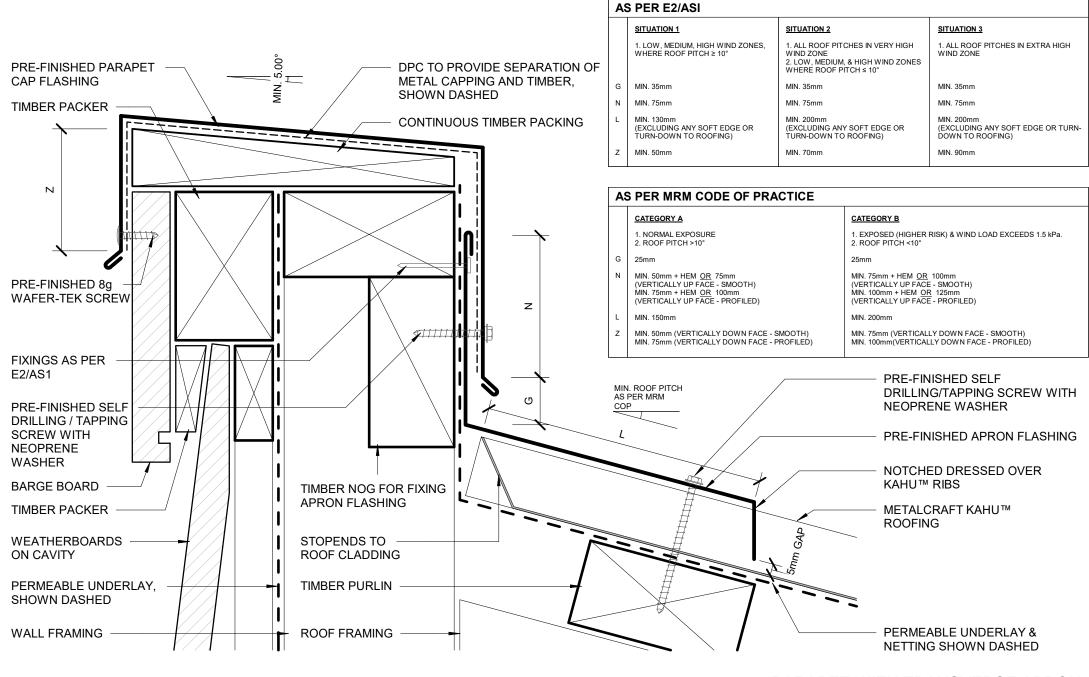
Date JAN 2023 Reference RRKA

Rev. 1.0

KAHU

Sheet A 17 / 29 Scale 1:2

RESIDENTIAL ROOFING



All details are to be used for indicative purposes only and the designer should consult both the MRM code of practice version 3.0 / 2022, E2 and all other relevant building codes

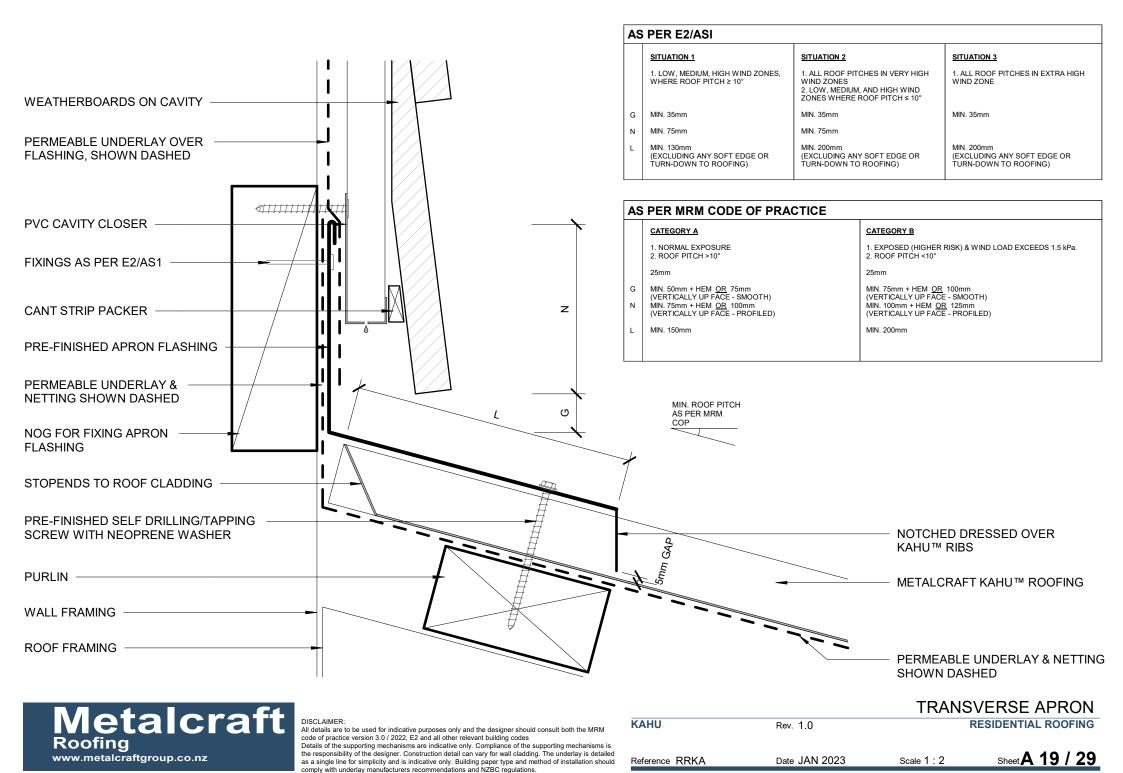
Details of the supporting mechanisms are indicative only. Compliance of the supporting mechanisms is

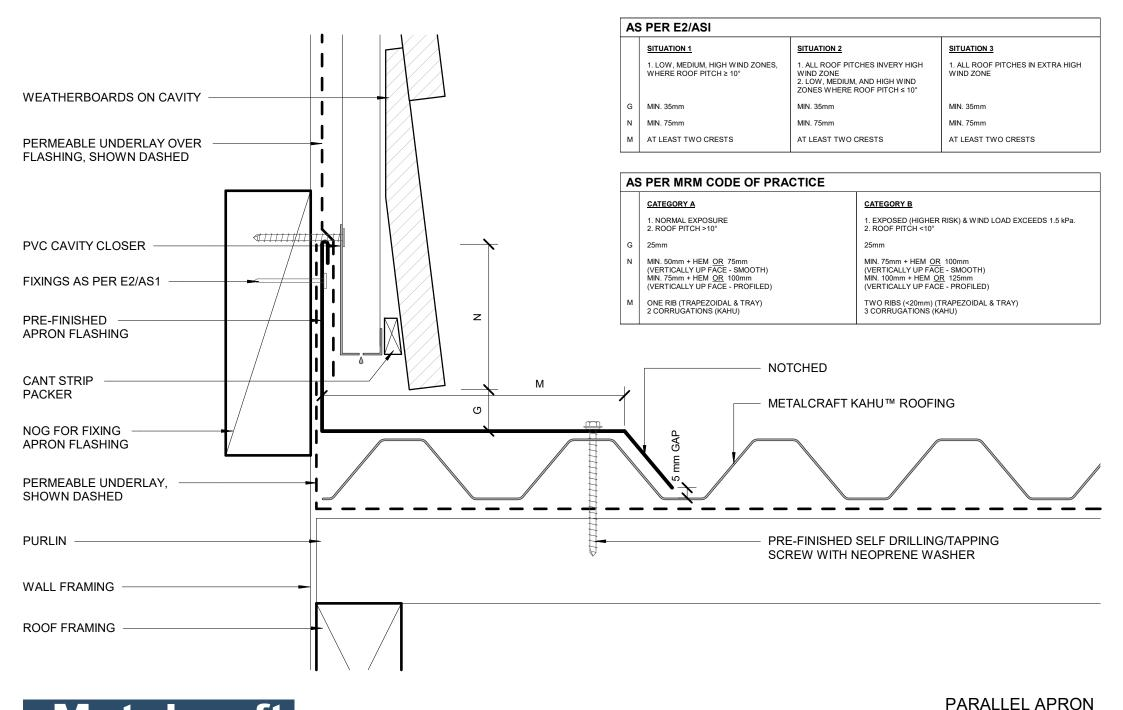
the responsibility of the designer. Construction detail can vary for wall cladding. The underlay is detailed as a single line for simplicity and is indicative only. Building paper type and method of installation should comply with underlay manufacturers recommendations and NZBC regulations.

PARAPET WITH TRANSVERSE APRON

KAHU **RESIDENTIAL ROOFING** Rev. 1.0

Sheet A 18 / 29 Date JAN 2023 Scale 1:2 Reference RRKA







DISCLAIMER:
All details are to be used for indicative purposes only and the designer should consult both the MRM code of practice version 3.0 / 2022, E2 and all other relevant building codes
Details of the supporting mechanisms are indicative only. Compliance of the supporting mechanisms is

the responsibility of the designer. Construction detail can vary for wall cladding. The underlay is detailed as a single line for simplicity and is indicative only. Building paper type and method of installation should comply with underlay manufacturers recommendations and NZBC regulations.

KAHU Rev. 1.0 **RESIDENTIAL ROOFING**

Sheet A 20 / 29

Date JAN 2023 Reference RRKA

Scale 1:2

* MIN. 10° FOR PIPE PENETRATION. DIRECT FIX BOOT FLASHING IS APPLICABLE FOR WHEN LESS THAN 50% BLOCKAGE OCCURS. WHEN EXCEEDING 50% BLOCKAGE, REFER TO BACK TRAY BOOT FLASHING REFER MRM CODE OF PRACTICE MIN. ROOF PITCH NEOPRENE FLEXIBLE CONE SLEEVE AS PER MRM METALCRAFT KAHU™ ROOFING PERMEABLE UNDERLAY & NETTING SHOWN DASHED **ROOF FRAMING** PRE-FINISHED SELF DRILLING/TAPPING MALLEABLE FLANGE. SCREW OR **SCREW WITH** RIVET FIXED, AND SEALED TO **NEOPRENE WASHER** ROOFING PROFILE. FIT NEOPRENE WASHERS TO ALL TIMBER PURLIN SCREW FIXINGS, FITTED ON 45° ANGLE IN PLAN. REFER TO MRM CODE OF PRACTICE VERSION PIPF 3.0/2019. NEOPRENE FLEXIBLE CONE SLEEVE MALLEABLE FLANGE, SCREW OR RIVET FIXED, AND SEALED TO ROOFING PROFILE. FIT NEOPRENE METALCRAFT KAHU™ ROOFING WASHERS TO ALL SCREW FIXINGS. FITTED ON 45° ANGLE IN PLAN. PERMEABLE UNDERLAY & NETTING REFER TO MRM CODE OF PRACTICE SHOWN DASHED VERSION 3.0/2019. TIMBER PURLIN **ROOF FRAMING**



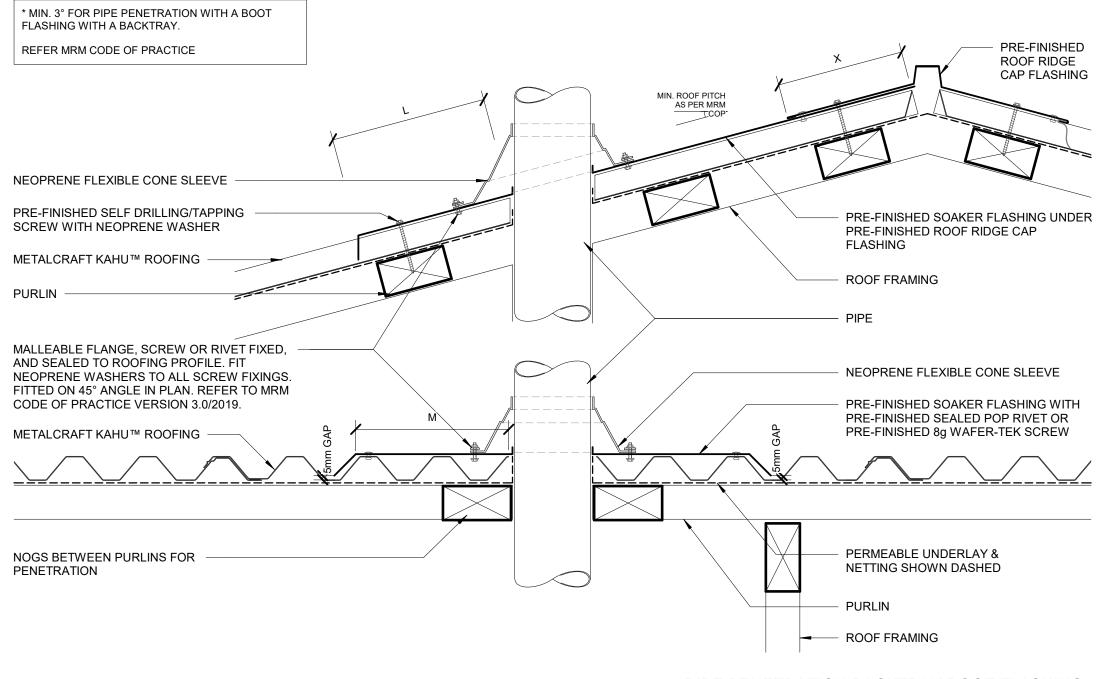
All details are to be used for indicative purposes only and the designer should consult both the MRM code of practice version 3.0 / 2022, E2 and all other relevant building codes

Details of the supporting mechanisms are indicative only. Compliance of the supporting mechanisms is the responsibility of the designer. Construction detail can vary for wall cladding. The underlay is detailed as a single line for simplicity and is indicative only. Building paper type and method of installation should comply with underlay manufacturers recommendations and NZBC regulations.

PIPE PENETRATION DIRECT FIXED BOOT FLASHING

KAHU RESIDENTIAL ROOFING Rev. 1.0

Sheet A 21 / 29 Date JAN 2023 Scale 1:5 Reference RRKA

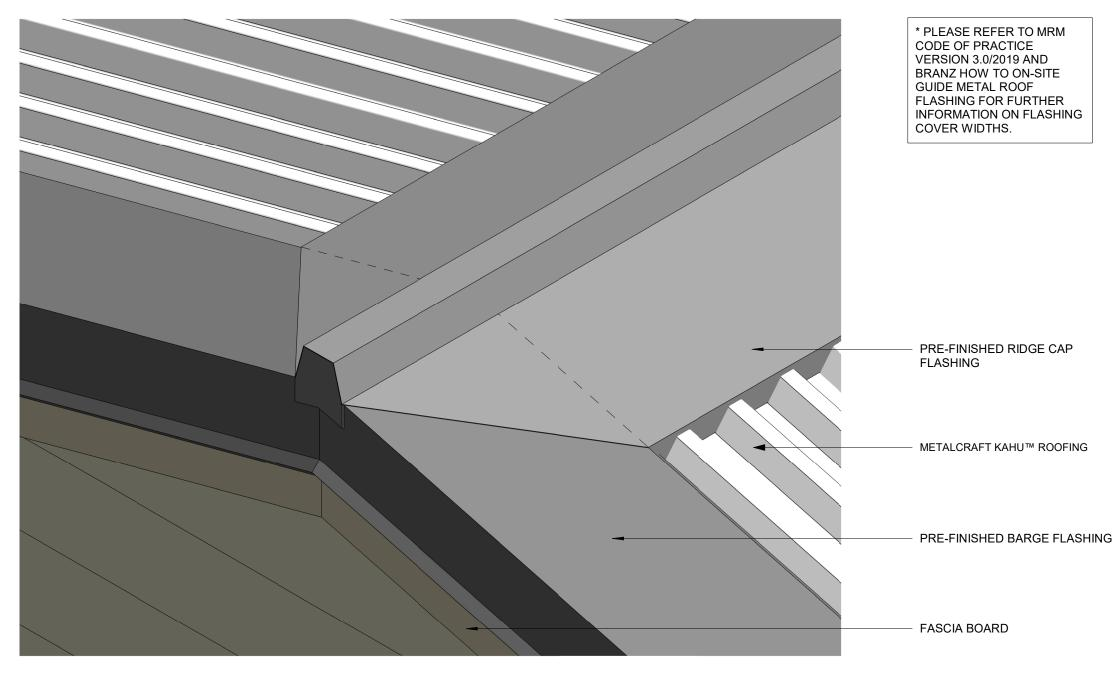


DISCLAIMER:
All details are to be used for indicative purposes only and the designer should consult both the MRM code of practice version 3.0 / 2022, E2 and all other relevant building codes
Details of the supporting mechanisms are indicative only. Compliance of the supporting mechanisms is the responsibility of the designer. Construction detail can vary for wall cladding. The underlay is detailed as a single line for simplicity and is indicative only. Building paper type and method of installation should comply with underlay manufacturers recommendations and NZBC regulations.

PIPE PENETRATION BACKTRAK BOOT FLASHING

KAHU Rev. 1.0 RESIDENTIAL ROOFING

Sheet A 22 / 29 Date JAN 2023 Scale 1:5 Reference RRKA

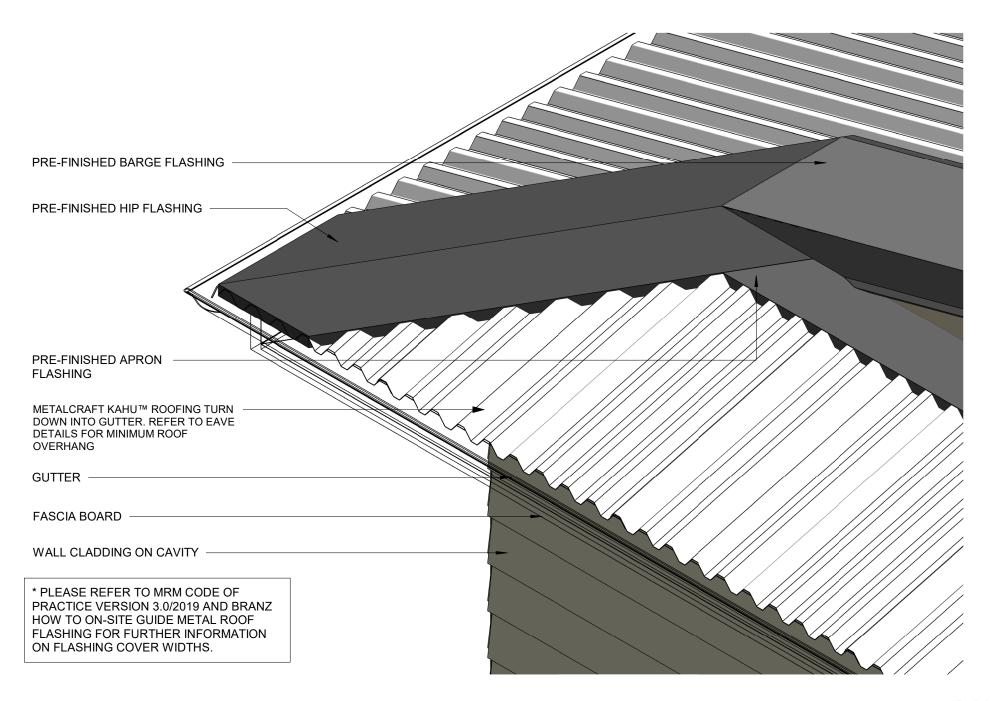




3D RIDGE TO BARGE JUNCTION

KAHU Rev. 1.0 **RESIDENTIAL ROOFING**

Sheet A 23 / 29 Date JAN 2023 Reference RRKA






3D DUTCH GABLE Rev. 1.0 RESIDENTIAL ROOFING

Date JAN 2023 Reference RRKA

KAHU

Sheet A 24 / 29



DISCLAIMER:

All details are to be used for indicative purposes only and the designer should consult both the MRM code of practice version 3.0 / 2022, E2 and all other relevant building codes

Details of the supporting mechanisms are indicative only. Compliance of the supporting mechanisms is the responsibility of the designer. Construction detail can vary for wall cladding. The underlay is detailed as a single line for simplicity and is indicative only. Building paper type and method of installation should comply with underlay manufacturers recommendations and NZBC regulations.

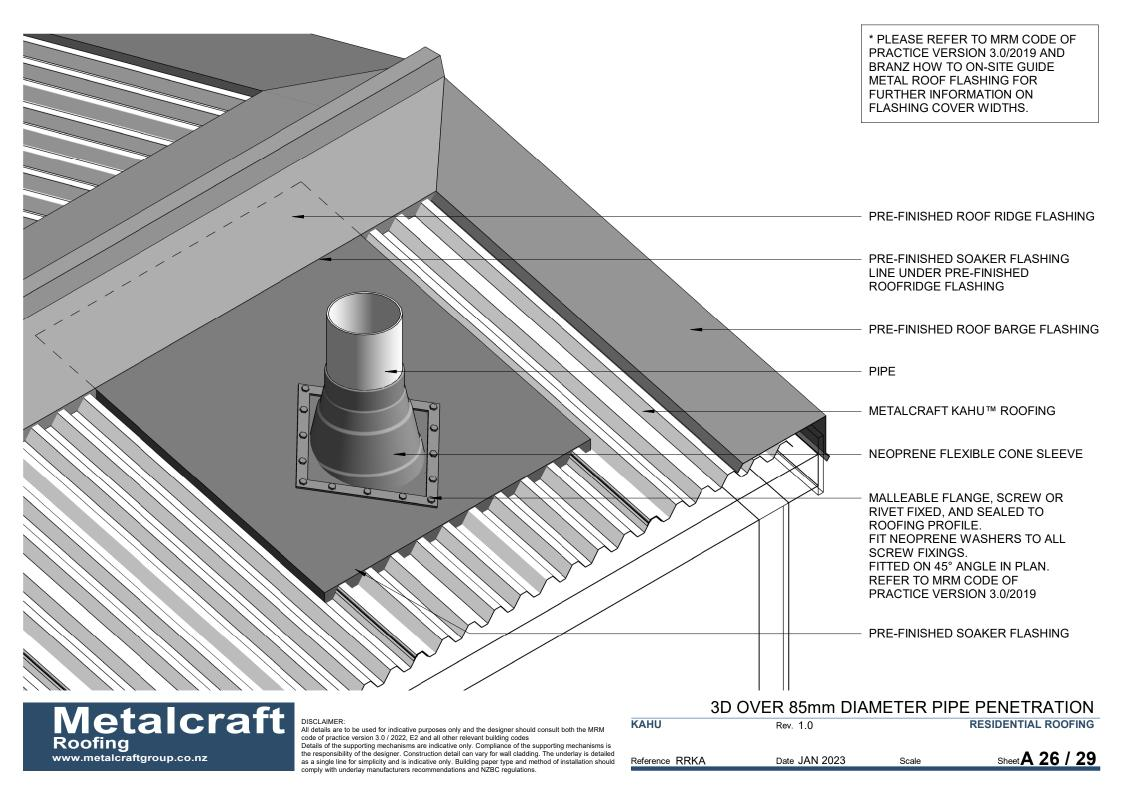
KAHU

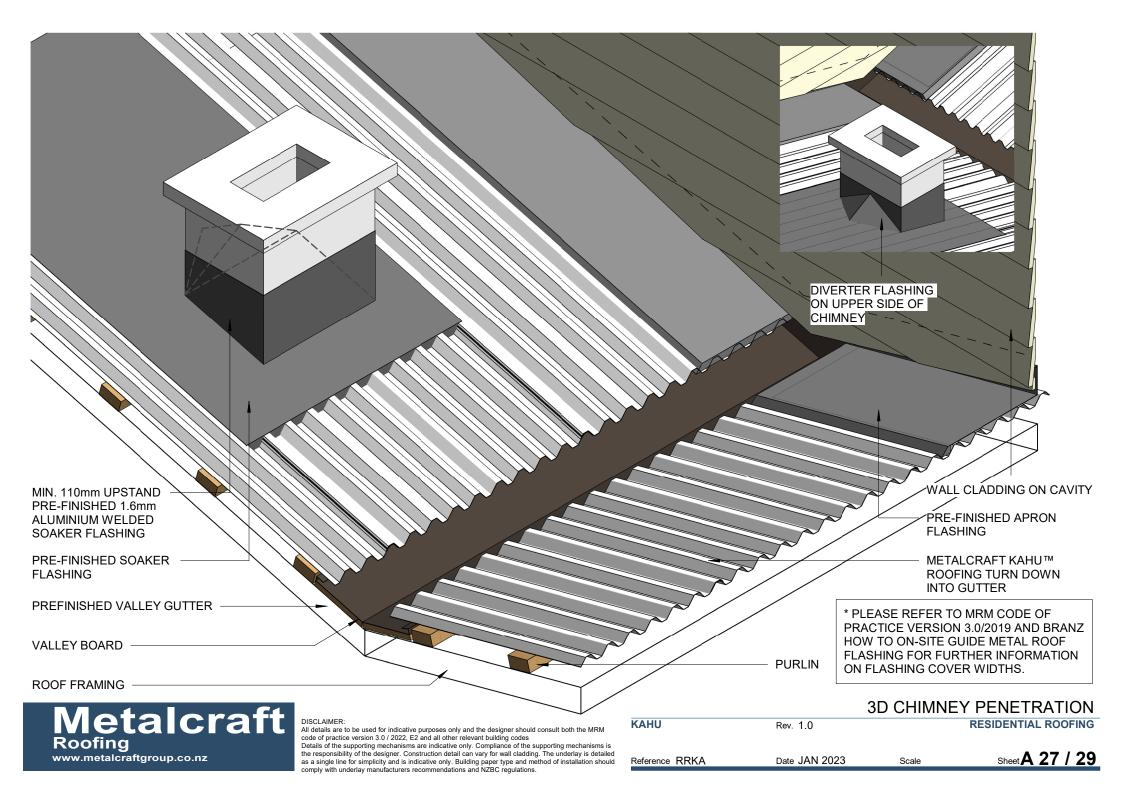
RESIDENTIAL ROOFING

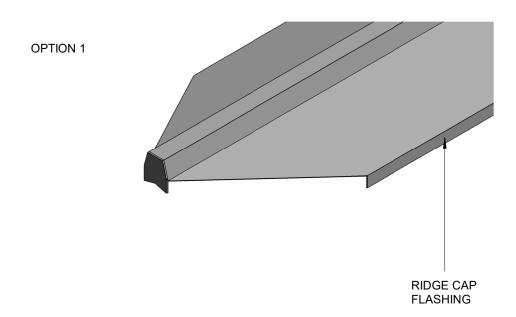
Date JAN 2023 Reference RRKA


Rev. 1.0

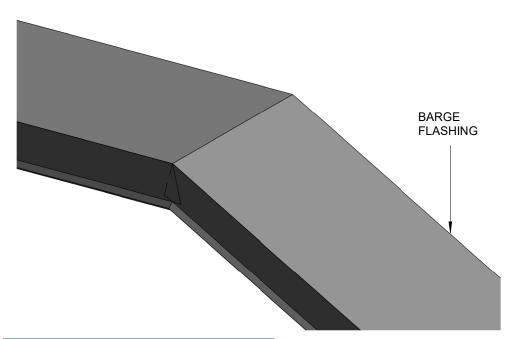
Sheet A 25 / 29

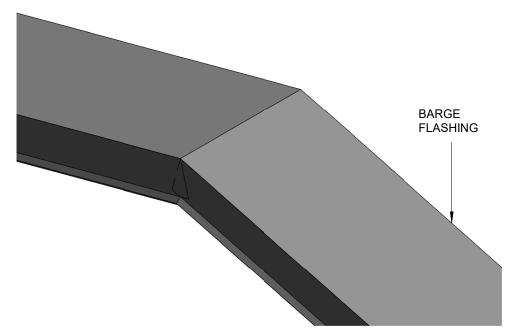












DISCLAIMER:
All details are to be used for indicative purposes only and the designer should consult both the MRM code of practice version 3.0 / 2022, E2 and all other relevant building codes
Details of the supporting mechanisms are indicative only. Compliance of the supporting mechanisms is the responsibility of the designer. Construction detail can vary for wall cladding. The underlay is detailed as a single line for simplicity and is indicative only. Building paper type and method of installation should comply with underlay manufacturers recommendations and NZBC regulations.

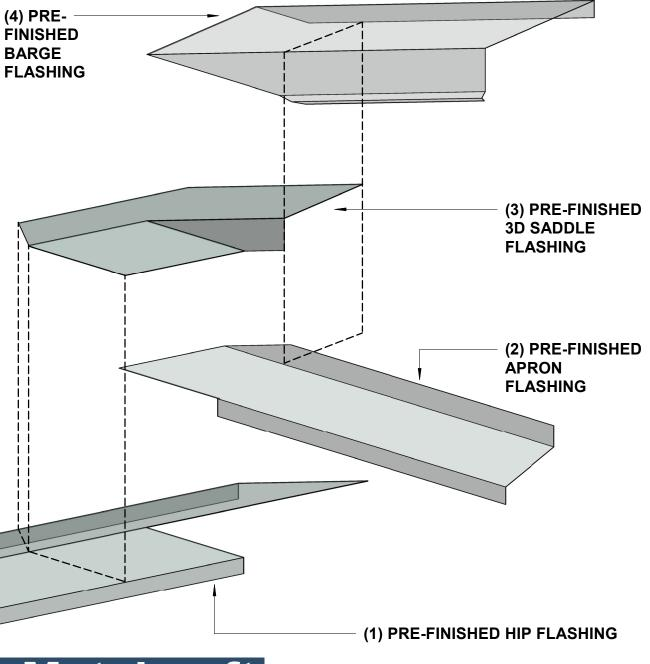
KAHU

3D RIDGE/BARGE FLASHINGS

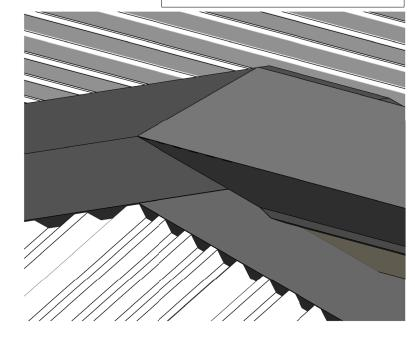
RESIDENTIAL ROOFING

Rev. 1.0

Sheet A 28 / 29 Date JAN 2023 Reference RRKA Scale



* PLEASE REFER TO MRM CODE OF PRACTICE VERSION 3.0/2019 AND BRANZ HOW TO ON-SITE GUIDE METAL ROOF FLASHINGS FOR FURTHER INFORMATION ON FLASHING COVER WIDTHS.



Metalcraft www.metalcraftgroup.co.nz

DISCLAIMER:
All details are to be used for indicative purposes only and the designer should consult both the MRM code of practice version 3.0 / 2022, E2 and all other relevant building codes

Details of the supporting mechanisms are indicative only. Compliance of the supporting mechanisms is

the responsibility of the designer. Construction detail can vary for wall cladding. The underlay is detailed as a single line for simplicity and is indicative only. Building paper type and method of installation should comply with underlay manufacturers recommendations and NZBC regulations.

3D DUTCH GABLE FLASHINGS

KAHU Rev. 1.0 RESIDENTIAL ROOFING

Date JAN 2023 Reference RRKA

Sheet A 29 / 29