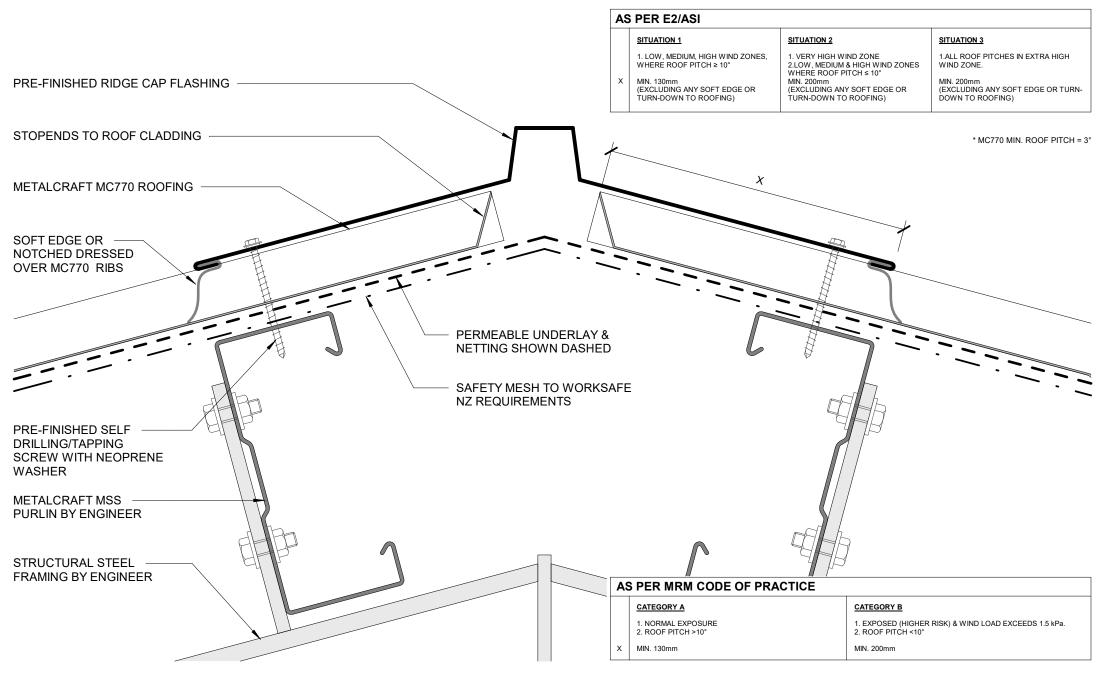
# **MC770**

# **COMMERCIAL ROOFING**

| DETAIL LIST |                                          | <b>Revision</b> | <u>Date</u> |
|-------------|------------------------------------------|-----------------|-------------|
| D 00 / 17   | COVER SHEET                              |                 |             |
| D 01 / 17   | RIDGE WITH PROFILED APEX                 | 1.0             | JAN 2023    |
| D 02 / 17   | RIDGE WITH NON PROFILED APEX             | 1.0             | JAN 2023    |
| D 03 / 17   | SAWTOOTH RIDGE                           | 1.0             | JAN 2023    |
| D 04 / 17   | INTERNAL GUTTER                          | 1.0             | JAN 2023    |
| D 05 / 17   | FLUSH EAVE WITH PAN FIXED GUTTER         | 1.0             | JAN 2023    |
| D 06 / 17   | FLUSH EAVE WITH EXTERNAL GUTTER BRACKET  | 1.0             | JAN 2023    |
| D 07 / 17   | BARGE WITH PROFILED CLADDING             | 1.0             | JAN 2023    |
| D 08 / 17   | BARGE OVERHANG                           | 1.0             | JAN 2023    |
| D 09 / 17   | PARAPET WITH TRANSVERSE APRON            | 1.0             | JAN 2023    |
| D 10 / 17   | TRANSVERSE APRON                         | 1.0             | JAN 2023    |
| D 11 / 17   | PARALLEL APRON                           | 1.0             | JAN 2023    |
| D 12 / 17   | PARALLEL HIDDEN GUTTER                   | 1.0             | JAN 2023    |
| D 13 / 17   | PARALLEL HIDDEN GUTTER (2 PART FLASHING) | 1.0             | JAN 2023    |
| D 14 / 17   | ROOF STEP                                | 1.0             | JAN 2023    |
| D 15 / 17   | TRANSLUCENT SHEETS - LONG SECTION        | 1.0             | JAN 2023    |
| D 16 / 17   | TRANSLUCENT SHEETS - CROSS               | 1.0             | JAN 2023    |
| D 17 / 17   | 3D TRANSLUCENT SHEETS                    | 1.0             | JAN 2023    |



# **CRMC770**

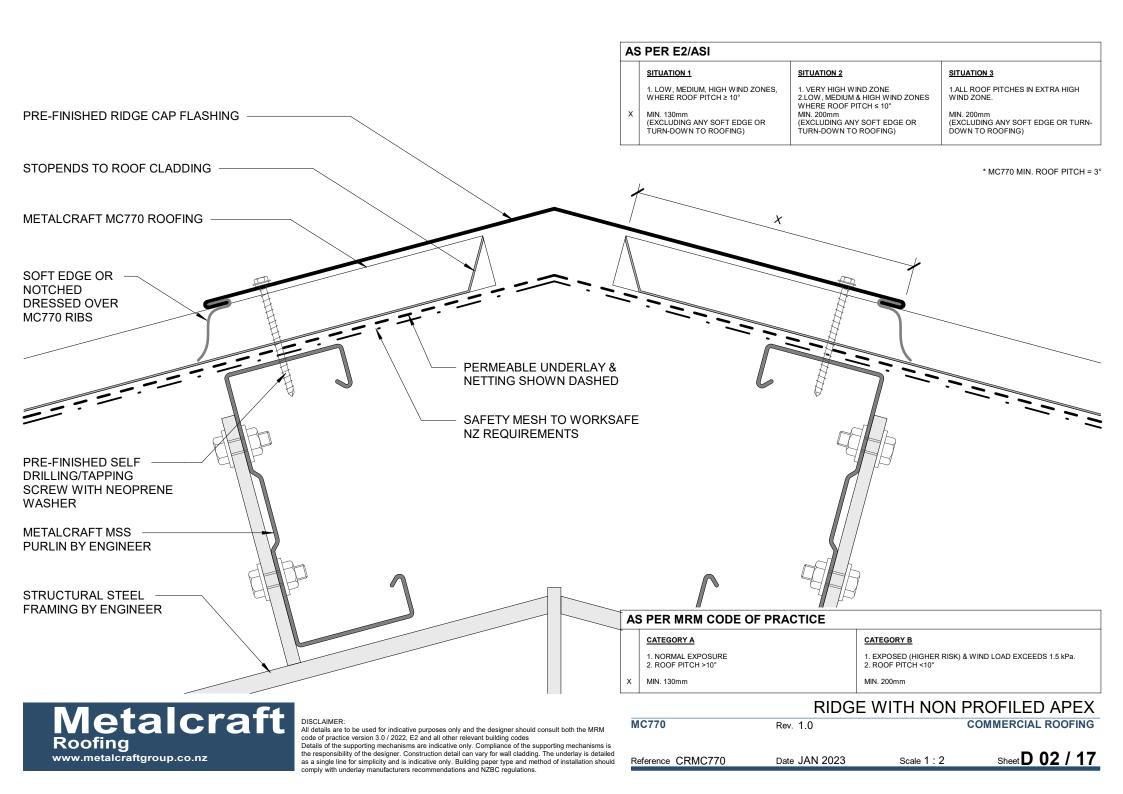


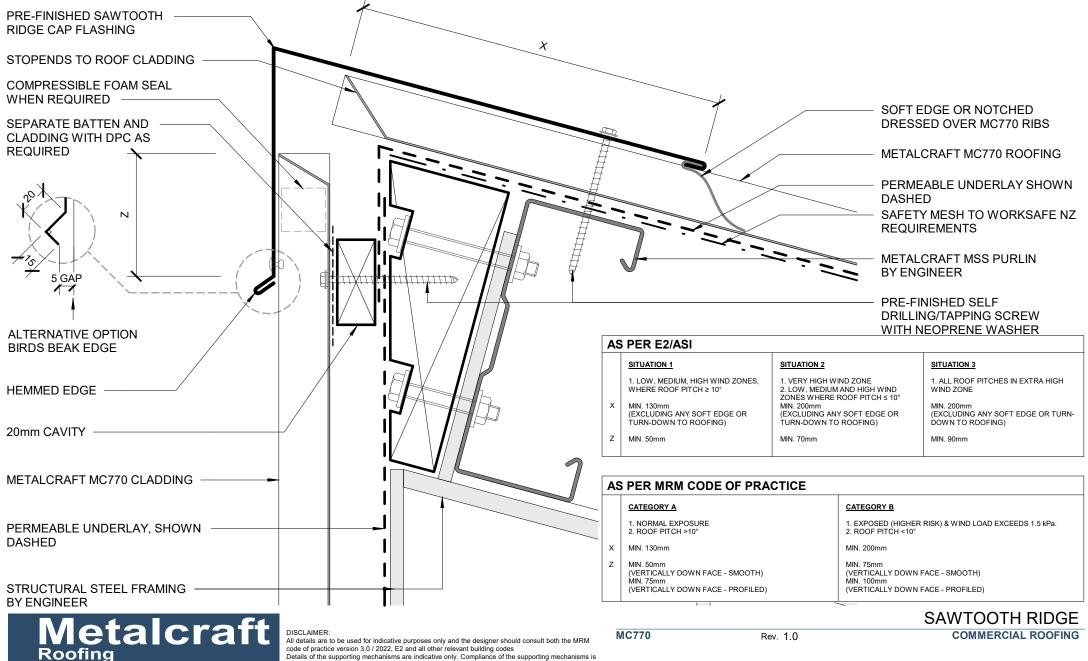
# **Metalcraft** Roofing www.metalcraftgroup.co.nz

DISCLAIMER: All details are to be used for indicative purposes only and the designer should consult both the MRM code of practice version 3.0 / 2022, E2 and all other relevant building codes Details of the supporting mechanisms are indicative only. Compliance of the supporting mechanisms is the responsibility of the designer. Construction detail can vary for wall cladding. The underlay is detailed as a single line for simplicity and is indicative only. Building paper type and method of installation should comply with underlay manufacturers recommendations and NZBC regulations.

#### **RIDGE WITH PROFILED APEX**

| MC770             | Rev. 1.0      |             | COMMERCIAL ROOFING |
|-------------------|---------------|-------------|--------------------|
| Reference CRMC770 | Date JAN 2023 | Scale 1 : 2 | Sheet D 01 / 17    |



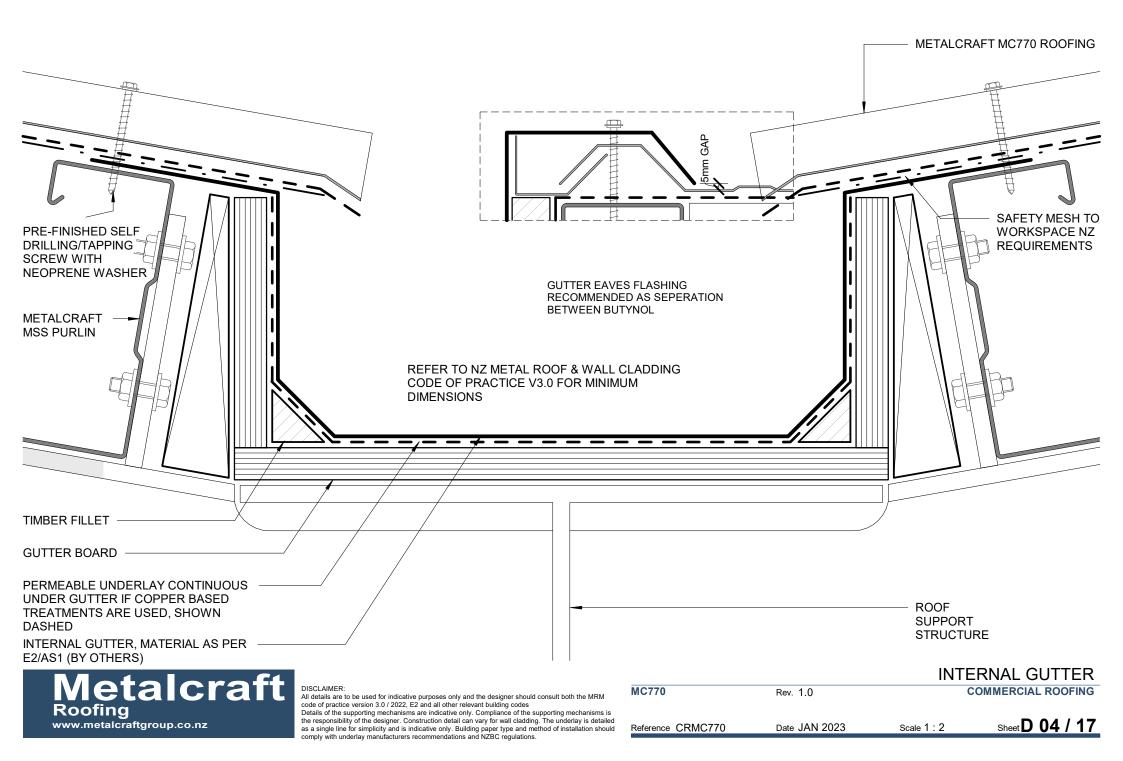


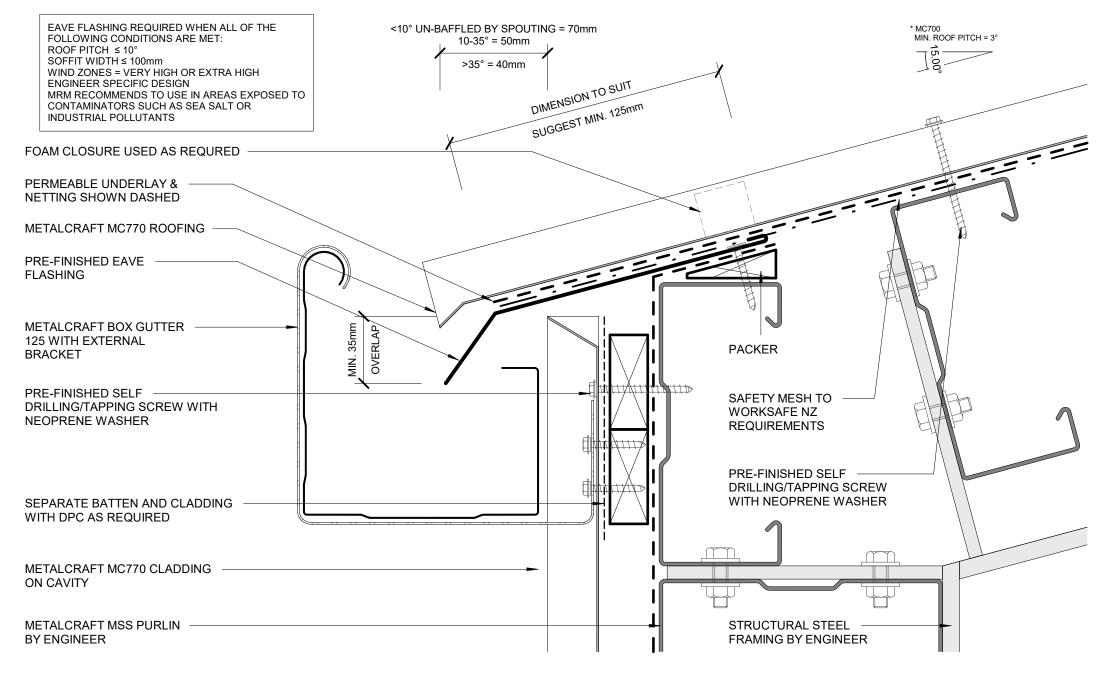
Reference CRMC770

Because of the Bupting mechanisms the microsoftee timp: complaned on the septencing indications the the responsibility of the designer. Construction detail can vary for wall cladding. The underlay is detailed as a single line for simplicity and is indicative only. Building paper type and method of installation should comply with underlay manufacturers recommendations and NZBC regulations.

www.metalcraftgroup.co.nz

| ) [ | Date JAN 2023 | Scale 1 : 2 | Sheet D 03 / 17 |
|-----|---------------|-------------|-----------------|
|     |               |             |                 |







DISCLAIMER: All details are to be used for indicative purposes only and the designer should consult both the MRM code of practice version 3.0 / 2022, E2 and all other relevant building codes Details of the supporting mechanisms are indicative only. Compliance of the supporting mechanisms is the responsibility of the designer. Construction detail can vary for wall cladding. The underlay is detailed as a single line for simplicity and is indicative only. Building paper type and method of installation should comply with underlay manufacturers recommendations and NZBC regulations.

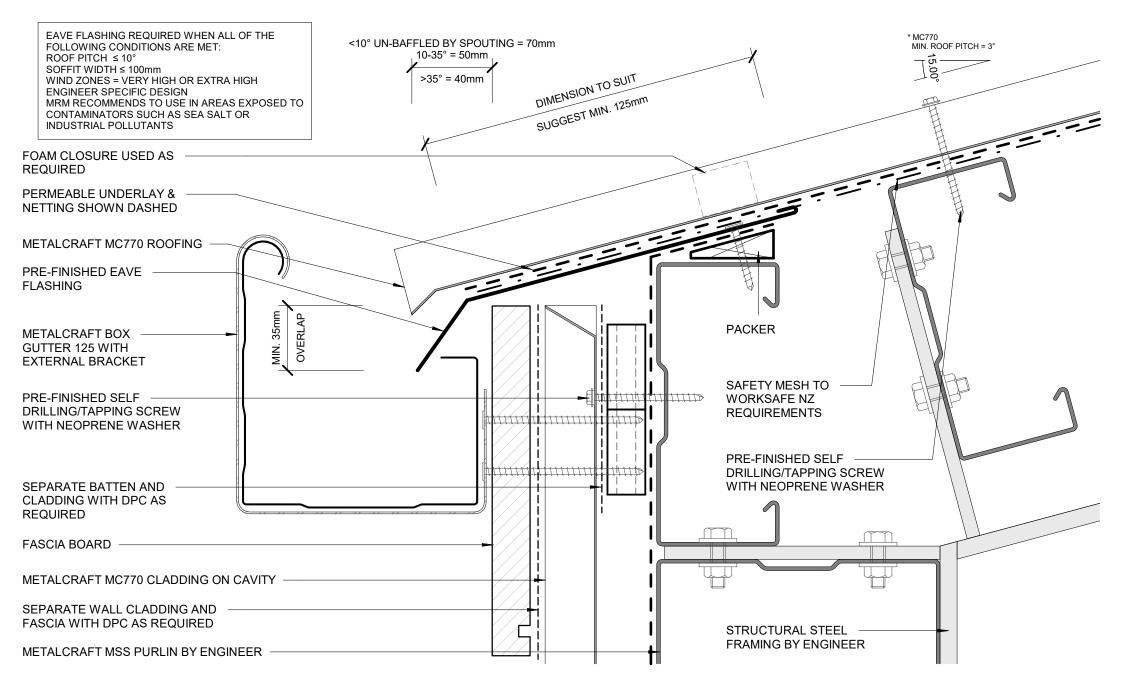
#### FLUSH EAVE WITH PAN FIXED GUTTER Rev. 1.0 COMMERCIAL ROOFING

Reference CRMC770 Date JAN 2023

MC770

Scale 1 : 2 Shee

Sheet D 05 / 17

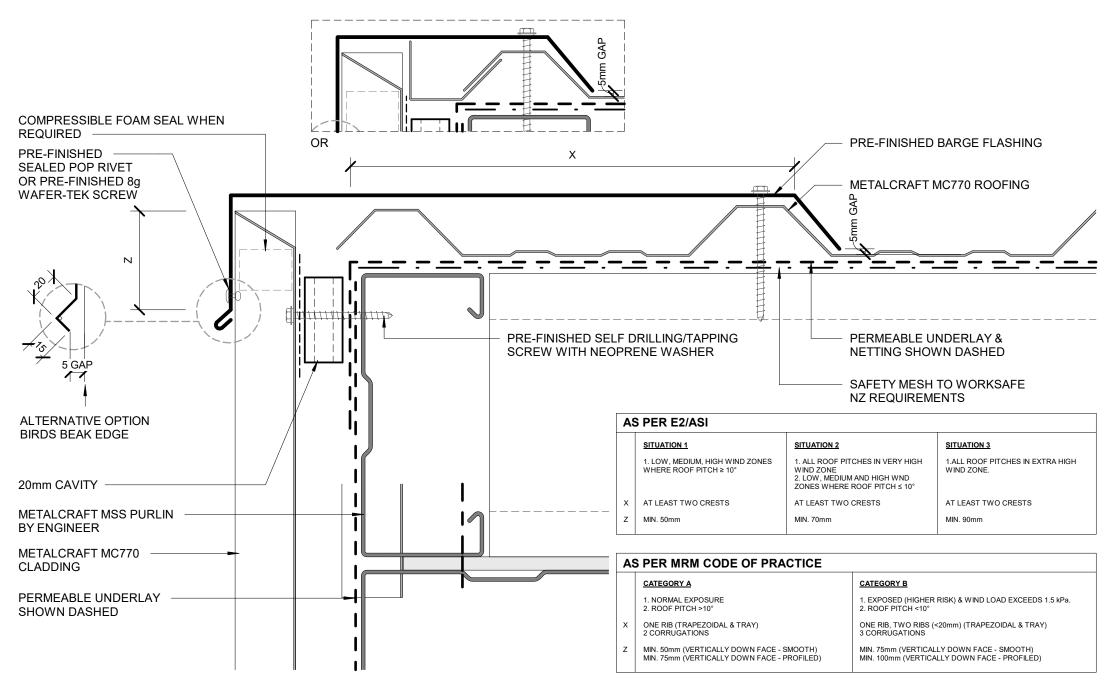


# **Metalcraft** Roofing www.metalcraftgroup.co.nz

DISCLAIMER: All details are to be used for indicative purposes only and the designer should consult both the MRM code of practice version 3.0 / 2022, E2 and all other relevant building codes Details of the supporting mechanisms are indicative only. Compliance of the supporting mechanisms is a standard and the supporting mechanisms are indicative only. the responsibility of the designer. Construction detail can vary for wall cladding. The underlay is detailed as a single line for simplicity and is indicative only. Building paper type and method of installation should comply with underlay manufacturers recommendations and NZBC regulations.

#### FLUSH EAVE WITH EXTERNAL GUTTER BRACKET

| MC770             | Rev. 1.0      |             | COMMERCIAL ROOFING |
|-------------------|---------------|-------------|--------------------|
| Reference CRMC770 | Date JAN 2023 | Scale 1 : 2 | Sheet D 06 / 17    |



M

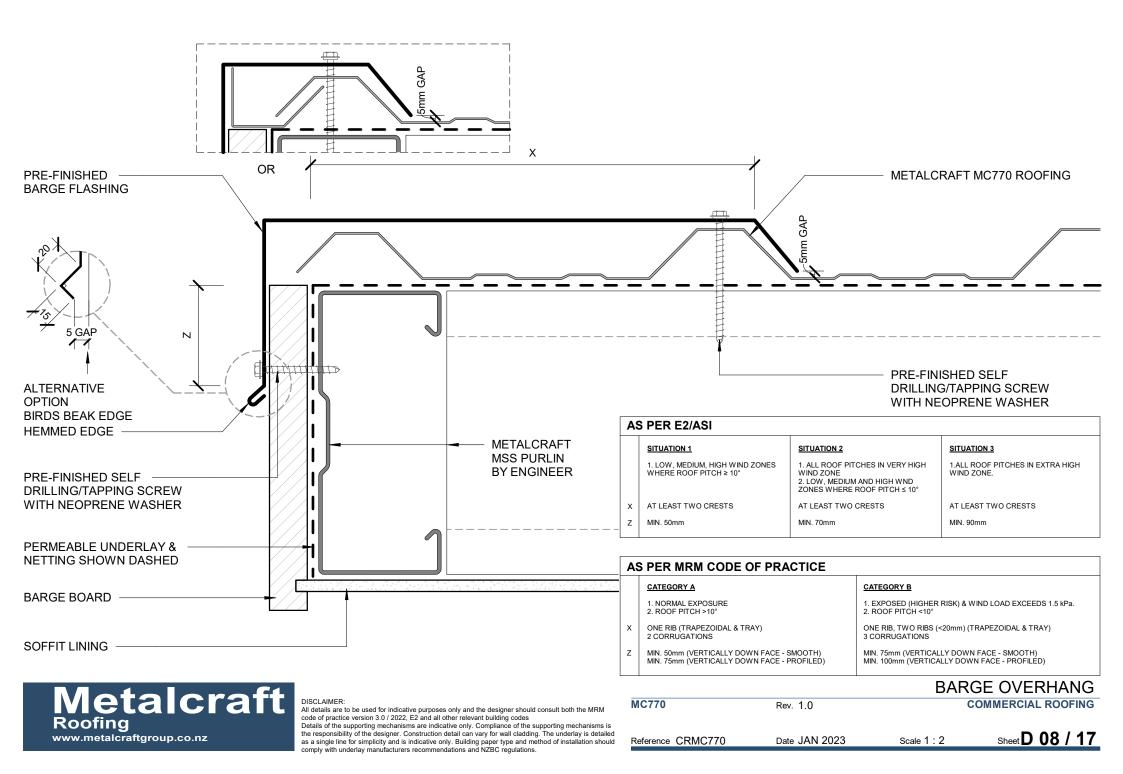


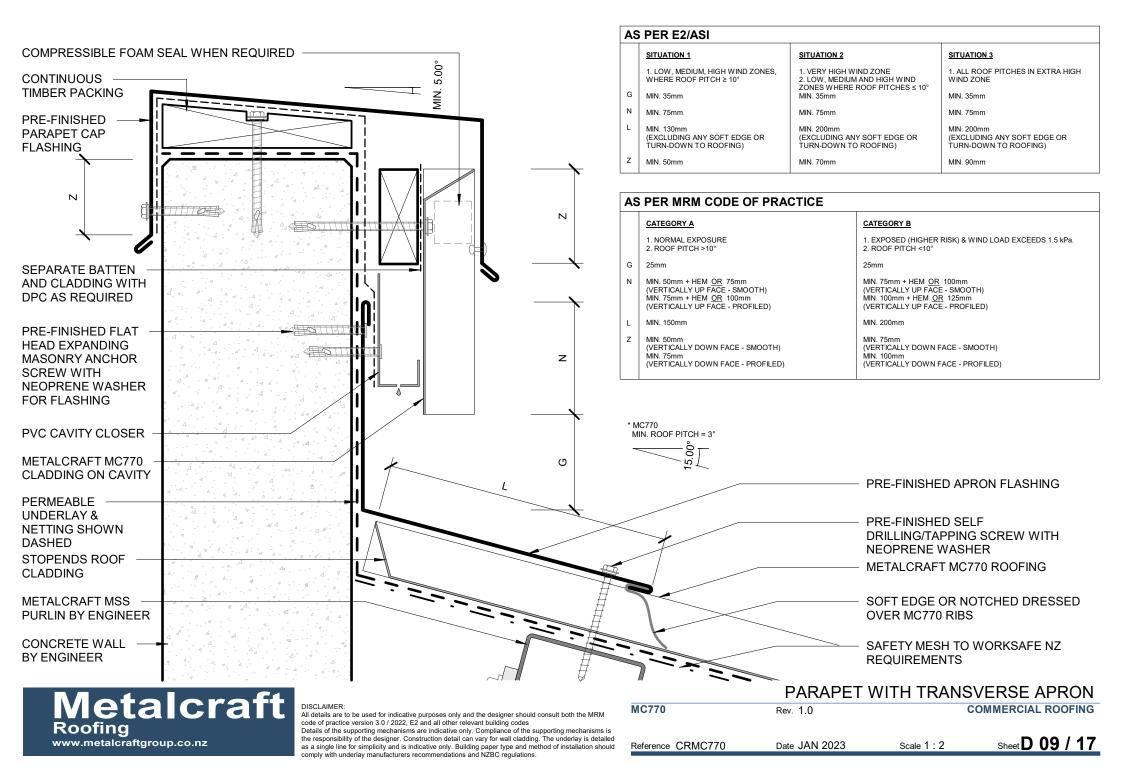
DISCLAIMER: All details are to be used for indicative purposes only and the designer should consult both the MRM code of practice version 3.0 / 2022, E2 and all other relevant building codes Details of the supporting mechanisms are indicative only. Compliance of the supporting mechanisms is

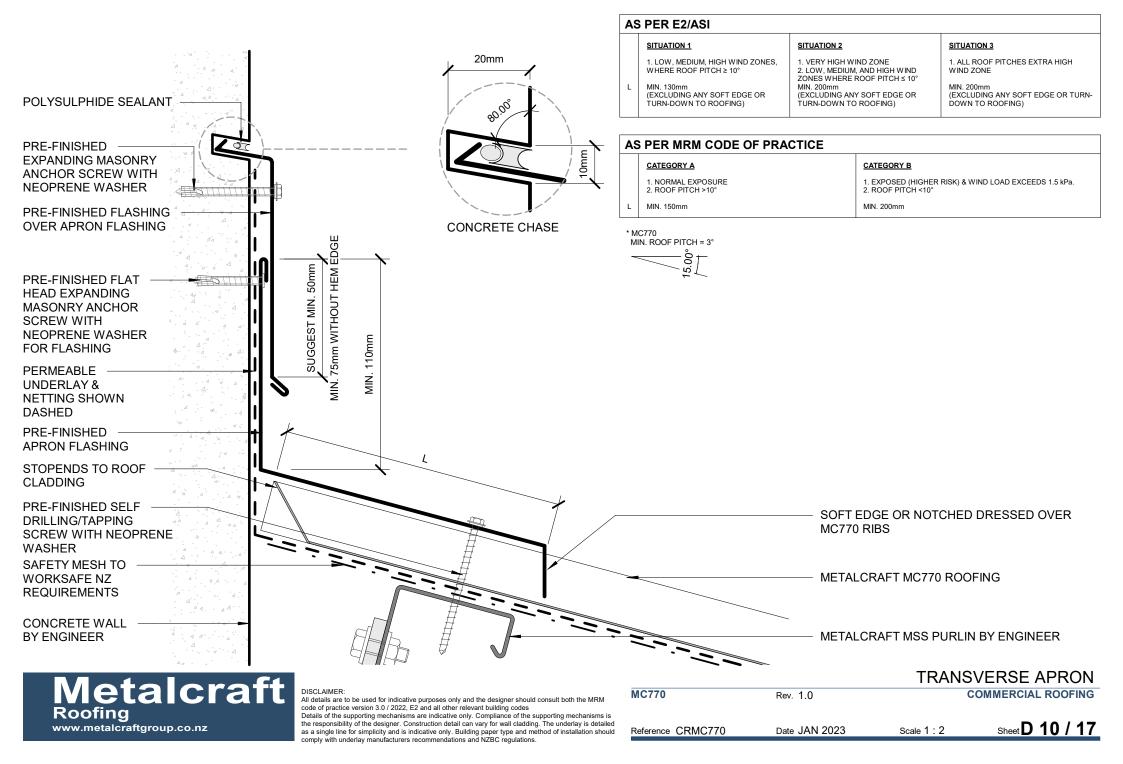
the responsibility of the designer. Construction detail can vary for wall cladding. The underlay is detailed as a single line for simplicity and is indicative only. Building paper type and method of installation should comply with underlay manufacturers recommendations and NZBC regulations.

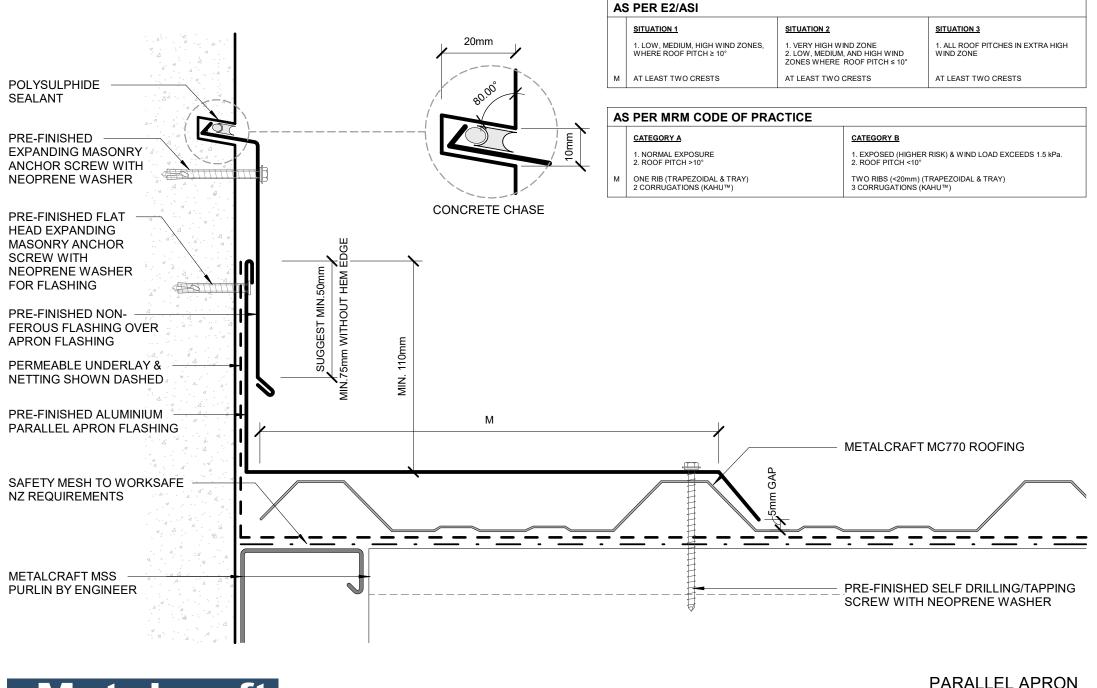
#### BARGE WITH PROFILED CLADDING

| MC770             | Rev. 1.0      |             | COMMERCIAL ROOFING |
|-------------------|---------------|-------------|--------------------|
| Reference CRMC770 | Date JAN 2023 | Scale 1 : 2 | Sheet D 07 / 17    |







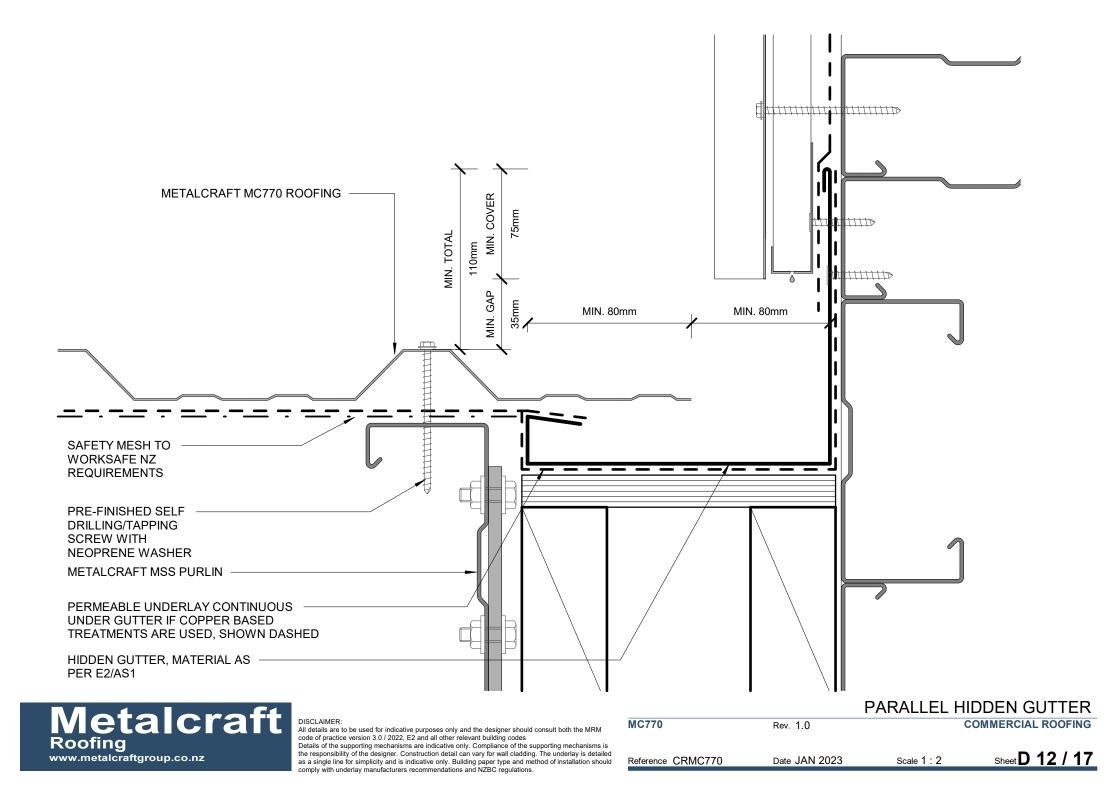


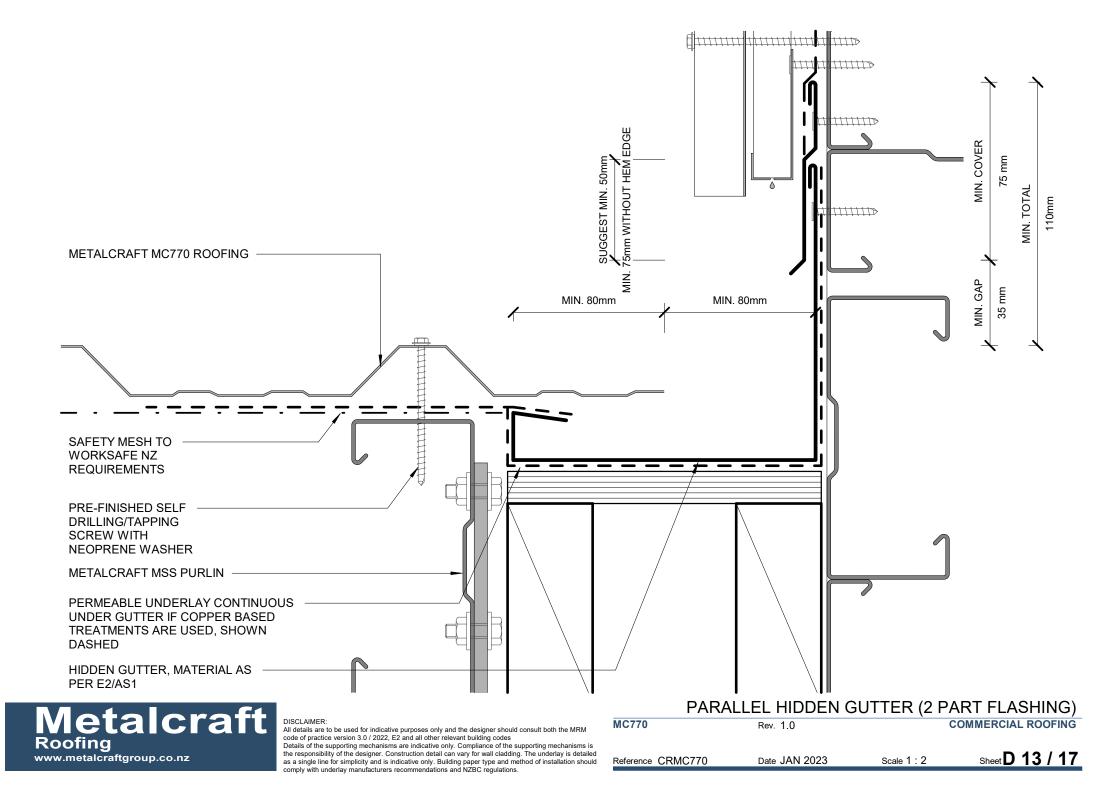
# Metalcraft Roofing www.metalcraftgroup.co.nz

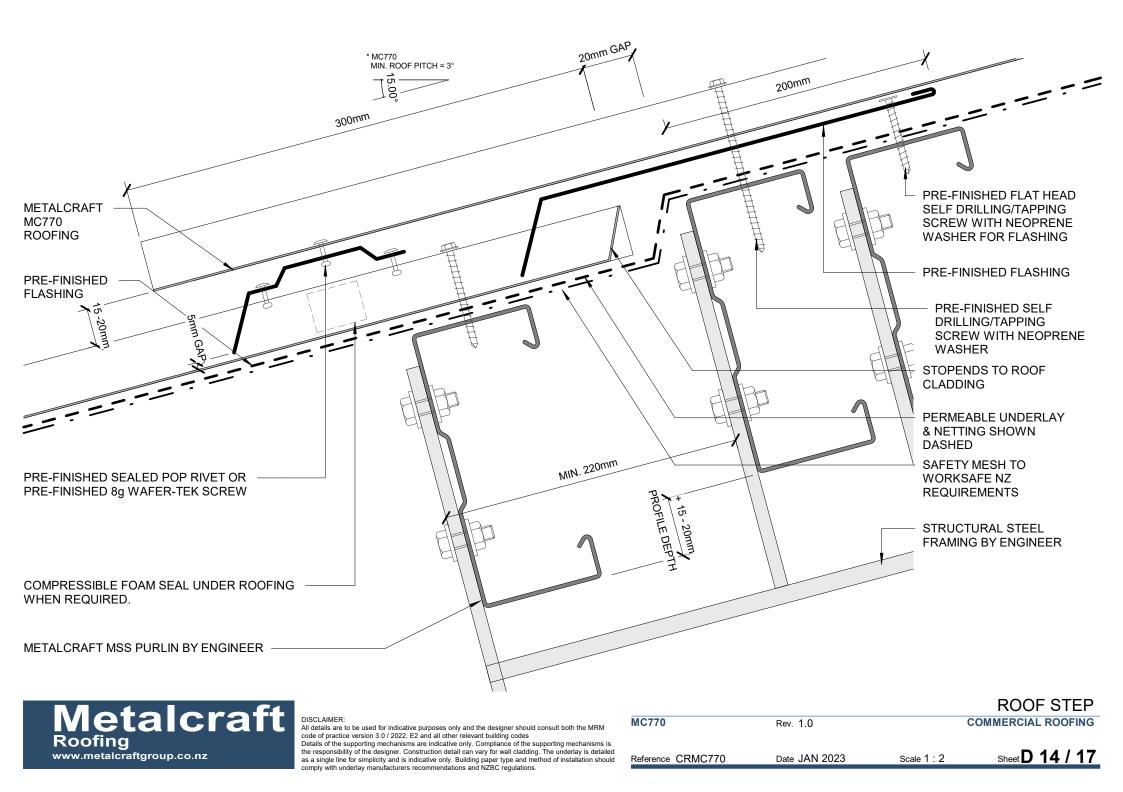
DISCLAIMER: All details are to be used for indicative purposes only and the designer should consult both the MRM code of practice version 3.0 / 2022, E2 and all other relevant building codes Details of the supporting mechanisms are indicative only. Compliance of the supporting mechanisms is the responsibility of the designer. Construction detail can vary for wall cladding. The underlay is detailed as a single line for simplicity and is indicative only. Building paper type and method of installation should

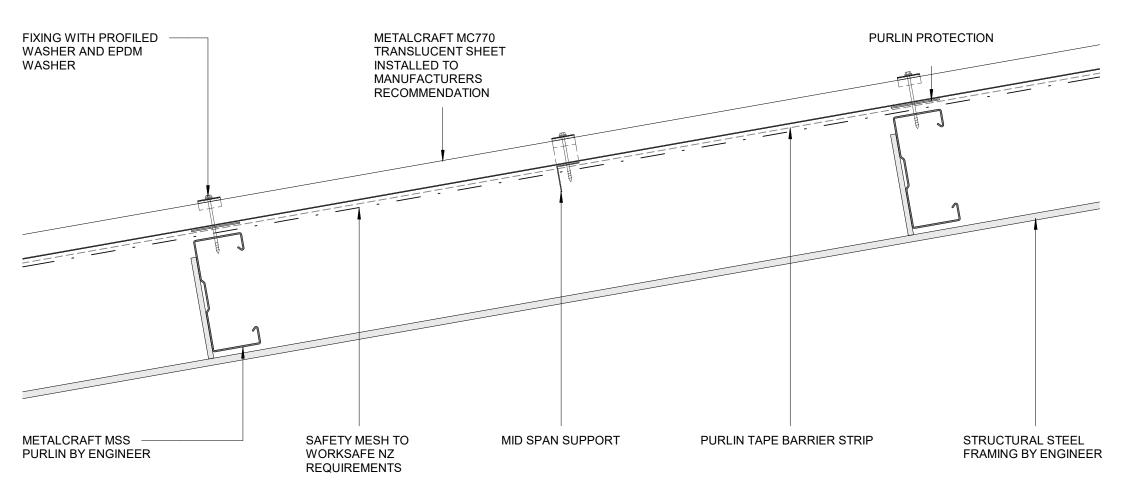
comply with underlay manufacturers recommendations and NZBC regulations.

| MC770             | Rev. 1.0      |             | COMMERCIAL ROOFING |
|-------------------|---------------|-------------|--------------------|
| Reference CRMC770 | Date JAN 2023 | Scale 1 : 2 | Sheet D 11 / 17    |







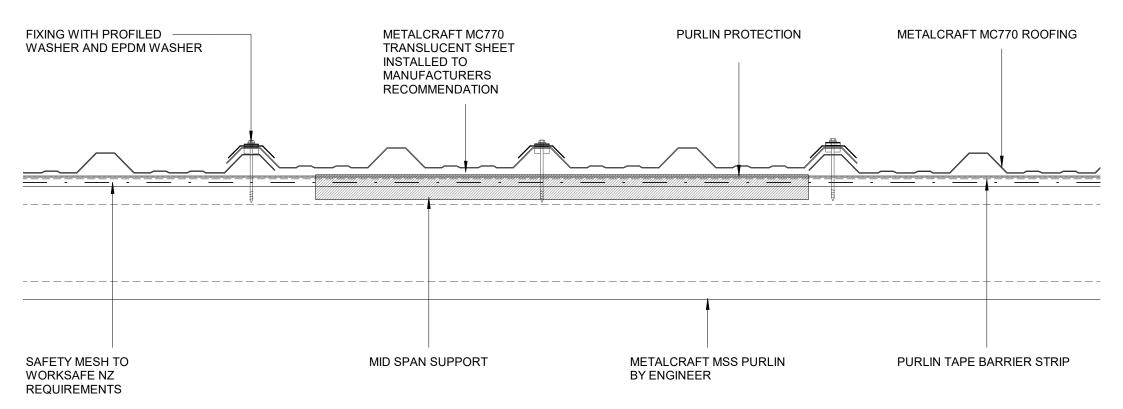




DISCLAIMER: All details are to be used for indicative purposes only and the designer should consult both the MRM code of practice version 3.0 / 2022, E2 and all other relevant building codes Details of the supporting mechanisms are indicative only. Compliance of the supporting mechanisms is the responsibility of the designer. Construction detail can vary for wall cladding. The underlay is detailed as a single line for simplicity and is indicative only. Building paper type and method of installation should comply with underlay manufacturers recommendations and NZBC regulations. MC770 Reference CRMC7

| TRANSLUCENT S | SHEETS - LONG SECTION |
|---------------|-----------------------|
| Rev. 1.0      | COMMERCIAL ROOFING    |

| 70 | Date JAN 2023 | Scale 1 : 5 | Sheet D | 15 / 1 | 17 |
|----|---------------|-------------|---------|--------|----|
|    |               |             |         |        |    |



# Metalcraft Roofing www.metalcraftgroup.co.nz

DISCLAIMER: All details are to be used for indicative purposes only and the designer should consult both the MRM code of practice version 3.0 / 2022, E2 and all other relevant building codes Details of the supporting mechanisms are indicative only. Compliance of the supporting mechanisms is the responsibility of the designer. Construction detail can vary for wall cladding. The underlay is detailed as a single line for simplicity and is indicative only. Building paper type and method of installation should comply with underlay manufacturers recommendations and NZBC regulations.

### **TRANSLUCENT SHEETS - CROSS**

| MC770             | Rev. 1.0      |             | COMMERCIAL ROOFING |
|-------------------|---------------|-------------|--------------------|
| Reference CRMC770 | Date JAN 2023 | Scale 1 : 5 | Sheet D 16 / 17    |

