MC770

RESIDENTIAL HORIZONTAL CLADDING

DETAIL LIST		Revision	<u>Date</u>
C 00 / 20	COVER SHEET		
C 01 / 20	PARAPET AND BALUSTRADE CAPPING	1.0	JAN 2023
C 02 / 20	SCUPPER W/ RAINWATER HEAD	1.0	JAN 2023
C 03 / 20	SOFFIT	1.0	JAN 2023
C 04 / 20	WINDOW HEAD	1.0	JAN 2023
C 05 / 20	WINDOW SILL	1.0	JAN 2023
C 06 / 20	WINDOW JAMB	1.0	JAN 2023
C 07 / 20	METERBOX HEAD	1.0	JAN 2023
C 08 / 20	METERBOX SILL	1.0	JAN 2023
C 09 / 20	METERBOX JAMB	1.0	JAN 2023
C 10 / 20	INTERNAL CORNER 01	1.0	JAN 2023
C 11 / 20	INTERNAL CORNER 02	1.0	JAN 2023
C 12 / 20	EXTERNAL CORNER 01	1.0	JAN 2023
C 13 / 20	EXTERNAL CORNER 02	1.0	JAN 2023
C 14 / 20	SOAKER FLASHING	1.0	JAN 2023
C 15 / 20	CHANGE IN CLADDING	1.0	JAN 2023
C 16 / 20	CLADDING ABUTMENT	1.0	JAN 2023
C 17 / 20	BOTTOM OF CLADDING (FLUSH)	1.0	JAN 2023
C 18 / 20	BOTTOM OF CLADDING (RECESSED)	1.0	JAN 2023
C 19 / 20	3D WINDOW FLASHINGS	1.0	JAN 2023
C 20 / 20	3D RAINWATER HEAD	1.0	JAN 2023



AS PER E2/ASI SITUATION 2 SITUATION 1 **SITUATION 3** 1. FOR ALL ROOF PITCHES IN EXTRA HIGH WIND ZONES 1. LOW, MEDIUM, HIGH WIND ZONES, 1. ALL ROOF PITCHES IN VERY HIGH WHERE ROOF PITCH ≥ 10° WIND ZONE 2. LOW, MEDIUM, HIGH WIND ZONES PRE-FINISHED PARAPET CAP WHERE ROOF PITCH ≤ 10° FLASHING NO FIXINGS ON TOP MIN. 50mm MIN. 70mm MIN. 90mm OF FLASHING AS PER MRM CODE OF PRACTICE SEPARATE TIMBER AND METAL CAPPING AS REQUIRED WITH **CATEGORY A CATEGORY B** DPC 1. EXPOSED (HIGHER RISK) & WIND LOAD EXCEEDS 1.5 kPa. 1. NORMAL EXPOSURE 2. ROOF PITCH >10° 2. ROOF PITCH <10° **CONTINUOUS H3.1 TIMBER** MIN. 50mm (VERTICALLY DOWN FACE - SMOOTH) MIN. 75mm (VERTICALLY DOWN FACE - SMOOTH) **PACKING** MIN. 75mm (VERTICALLY DOWN FACE - PROFILED) MIN. 100mm (VERTICALLY DOWN FACE - PROFILED) Ν PRE-FINISHED SEALED POP RIVET 5mm GAP OR PRE-FINISHED 8g WAFER-TEK 5mm GAP **SCRFW** 20mm CAVITY PRE-FINISHED SELF DRILLING / TAPPING SCREW WITH NEOPRENE WASHER PERMEABLE WALL UNDERLAY, SHOWN WALL FRAMING DASHED METALCRAFT MC770 HORIZONTAL PERMEABLE WALL CLADDING UNDERLAY, SHOWN DASHED PARAPET AND BALUSTRADE CAPPING Metalcraft MC770 RESIDENTIAL HORIZONTAL CLADDING Rev. 1.0 All details are to be used for indicative purposes only and the designer should consult both the MRM code of practice version 3.0 / 2022, E2 and all other relevant building codes

Sheet C 01 / 20

Date JAN 2023

Reference RHMC770

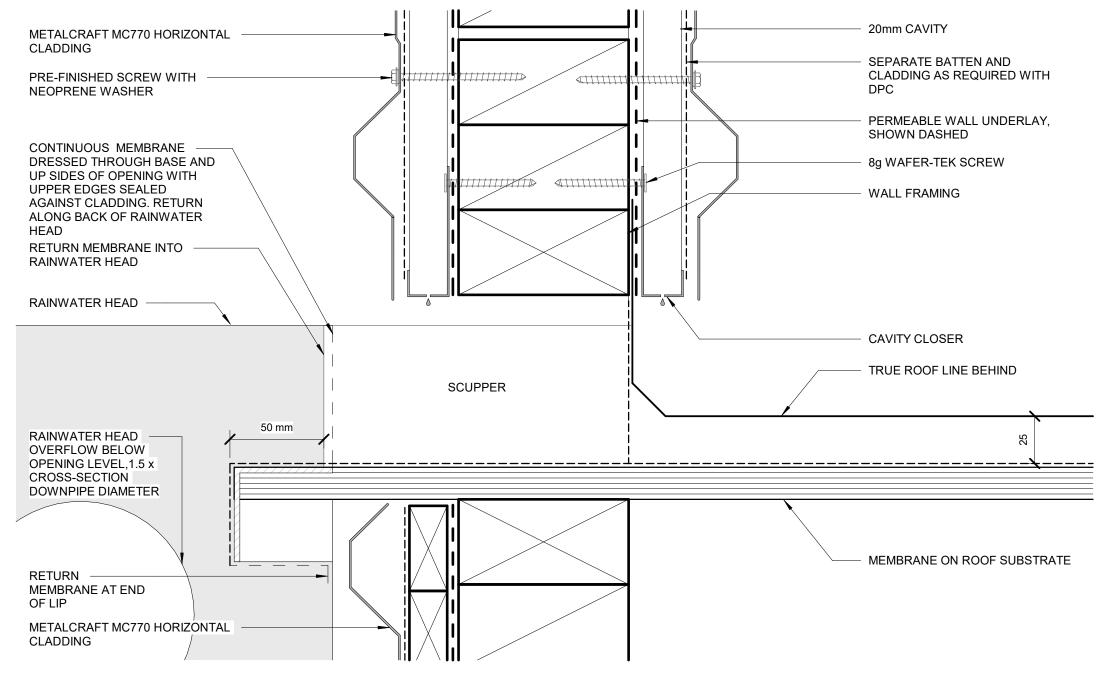
Scale 1:2

Details of the supporting mechanisms are indicative only. Compliance of the supporting mechanisms is the responsibility of the designer. Construction detail can vary for wall cladding. The underlay is detailed

as a single line for simplicity and is indicative only. Building paper type and method of installation should

comply with underlay manufacturers recommendations and NZBC regulations.

www.metalcraftgroup.co.nz





DISCLAIMER:
All details are to be used for indicative purposes only and the designer should consult both the MRM code of practice version 3.0 / 2022, E2 and all other relevant building codes

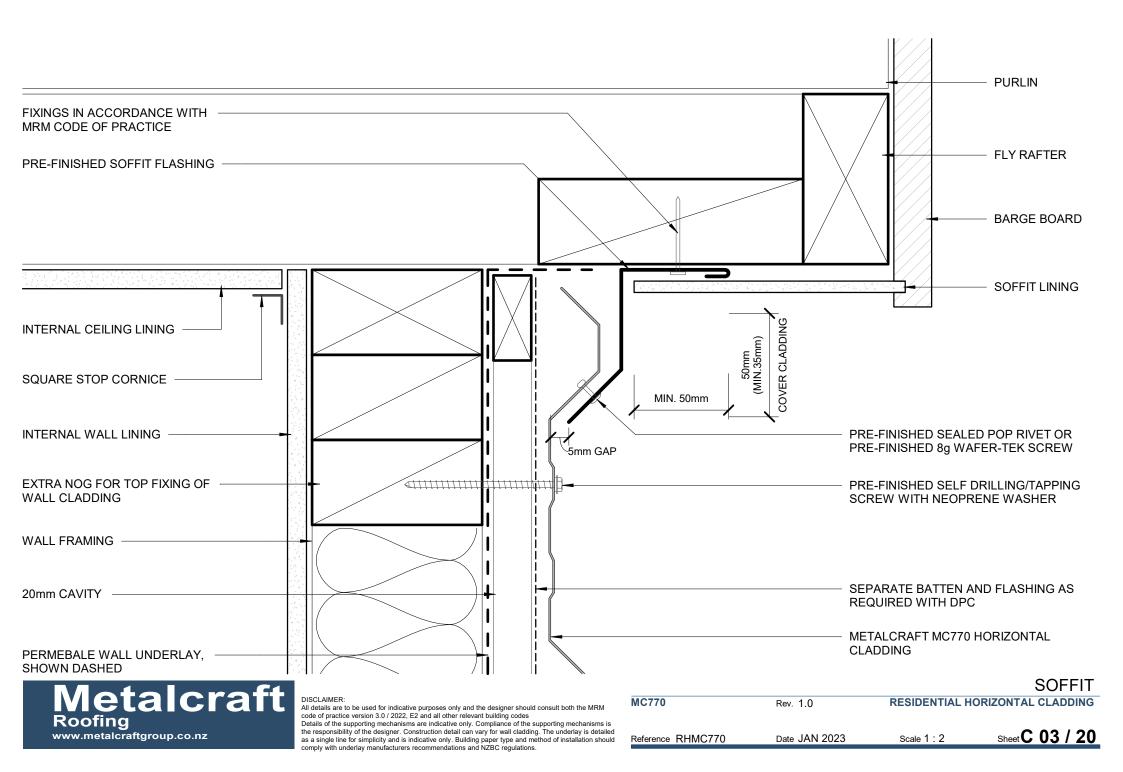
Details of the supporting mechanisms are indicative only. Compliance of the supporting mechanisms is

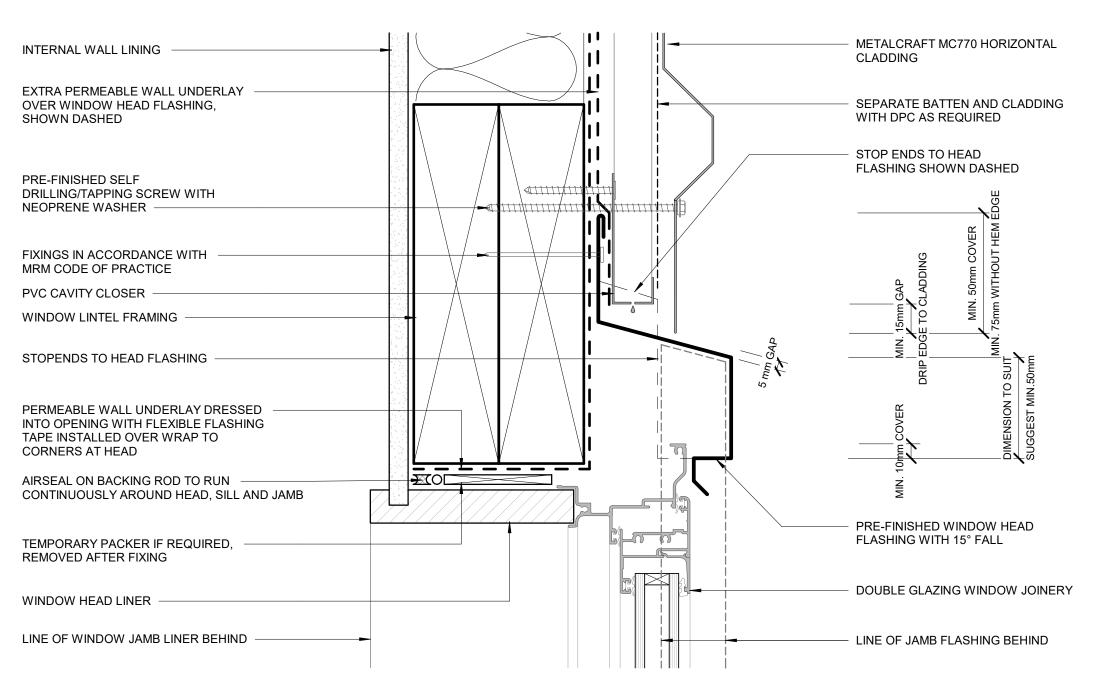
the responsibility of the designer. Construction detail can vary for wall cladding. The underlay is detailed as a single line for simplicity and is indicative only. Building paper type and method of installation should comply with underlay manufacturers recommendations and NZBC regulations.

SCUPPER W/ RAINWATER HEAD

MC770 Rev. 1.0 RESIDENTIAL HORIZONTAL CLADDING

Sheet C 02 / 20 Date JAN 2023 Scale 1:2 Reference RHMC770





MC770



DISCLAIMER:
All details are to be used for indicative purposes only and the designer should consult both the MRM code of practice version 3.0 / 2022, E2 and all other relevant building codes

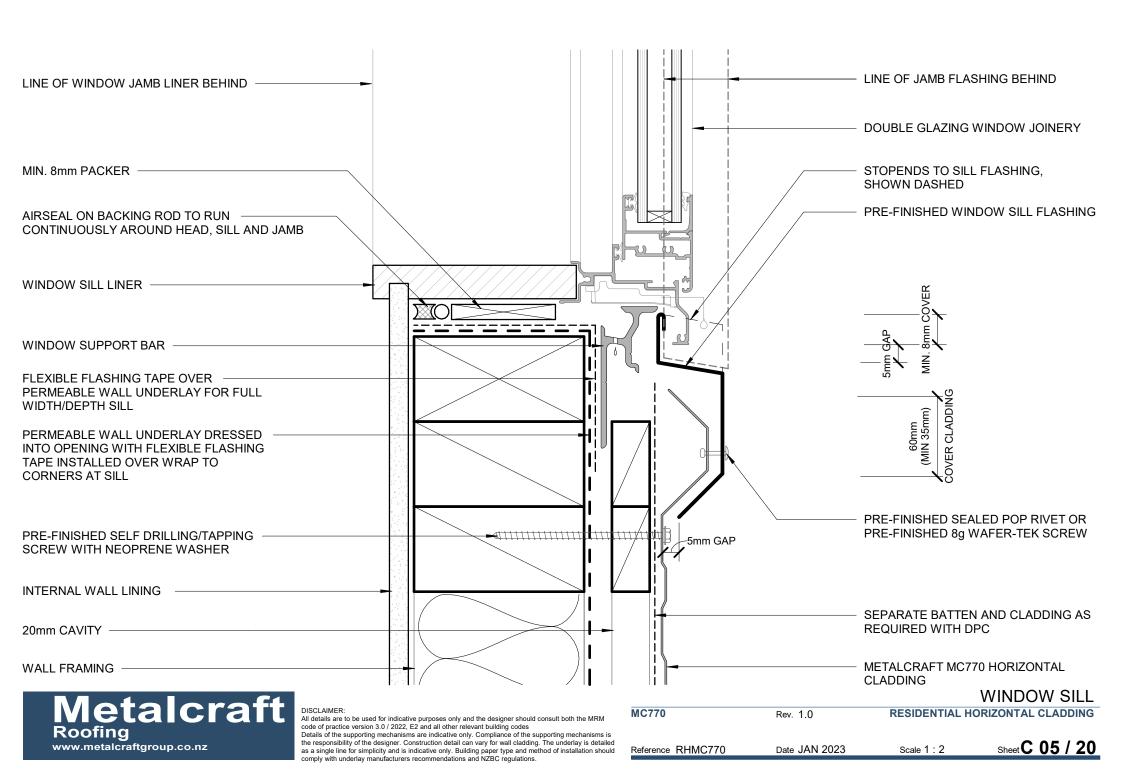
Details of the supporting mechanisms are indicative only. Compliance of the supporting mechanisms is

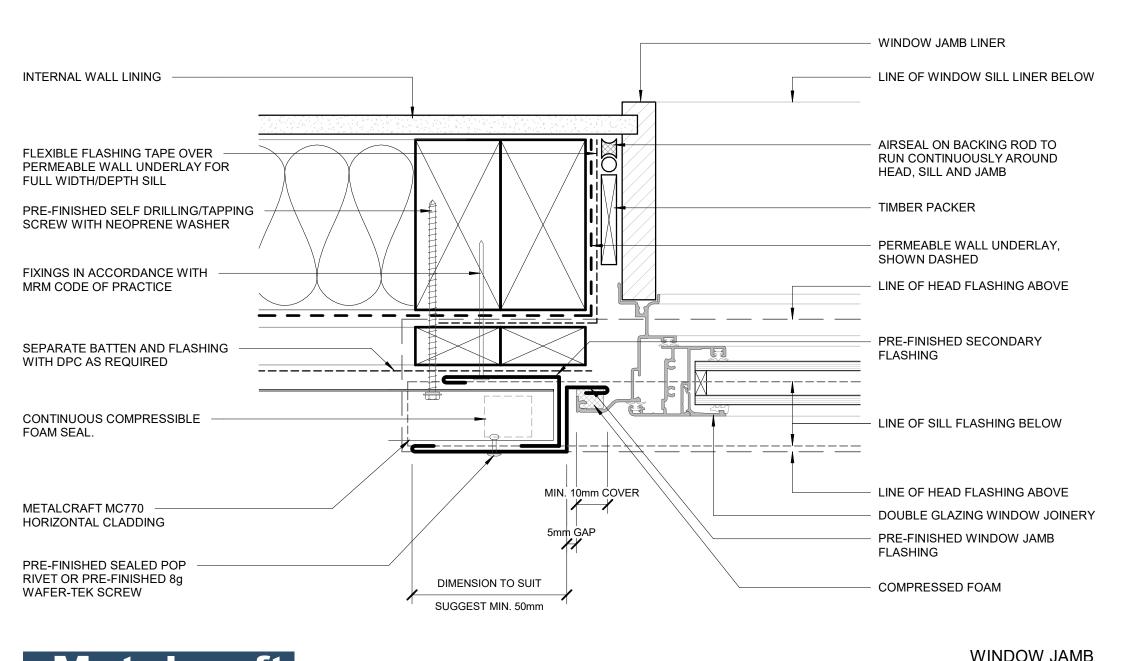
the responsibility of the designer. Construction detail can vary for wall cladding. The underlay is detailed as a single line for simplicity and is indicative only. Building paper type and method of installation should comply with underlay manufacturers recommendations and NZBC regulations.

WINDOW HEAD RESIDENTIAL HORIZONTAL CLADDING Rev. 1.0

Date JAN 2023 Scale 1:2 Reference RHMC770

Sheet C 04 / 20





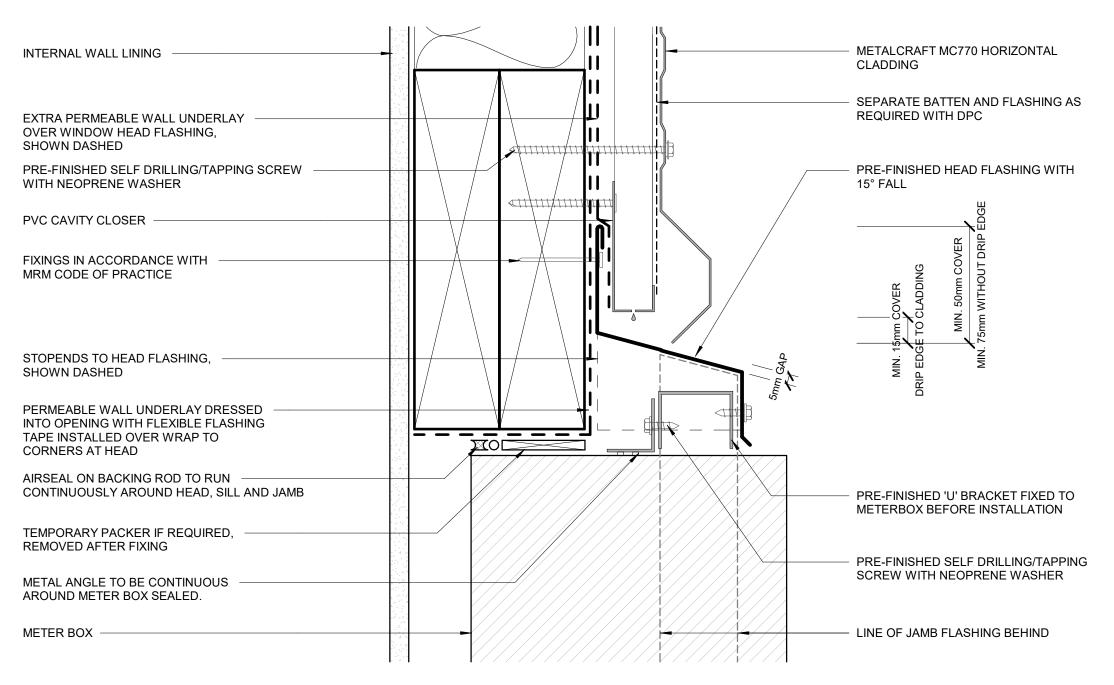


All details are to be used for indicative purposes only and the designer should consult both the MRM code of practice version 3.0 / 2022, E2 and all other relevant building codes

Details of the supporting mechanisms are indicative only. Compliance of the supporting mechanisms is the responsibility of the designer. Construction detail can vary for wall cladding. The underlay is detailed as a single line for simplicity and is indicative only. Building paper type and method of installation should comply with underlay manufacturers recommendations and NZBC regulations.

RESIDENTIAL HORIZONTAL CLADDING MC770 Rev. 1.0

Sheet C 06 / 20 Date JAN 2023 Scale 1:2 Reference RHMC770





DISCLAIMER:

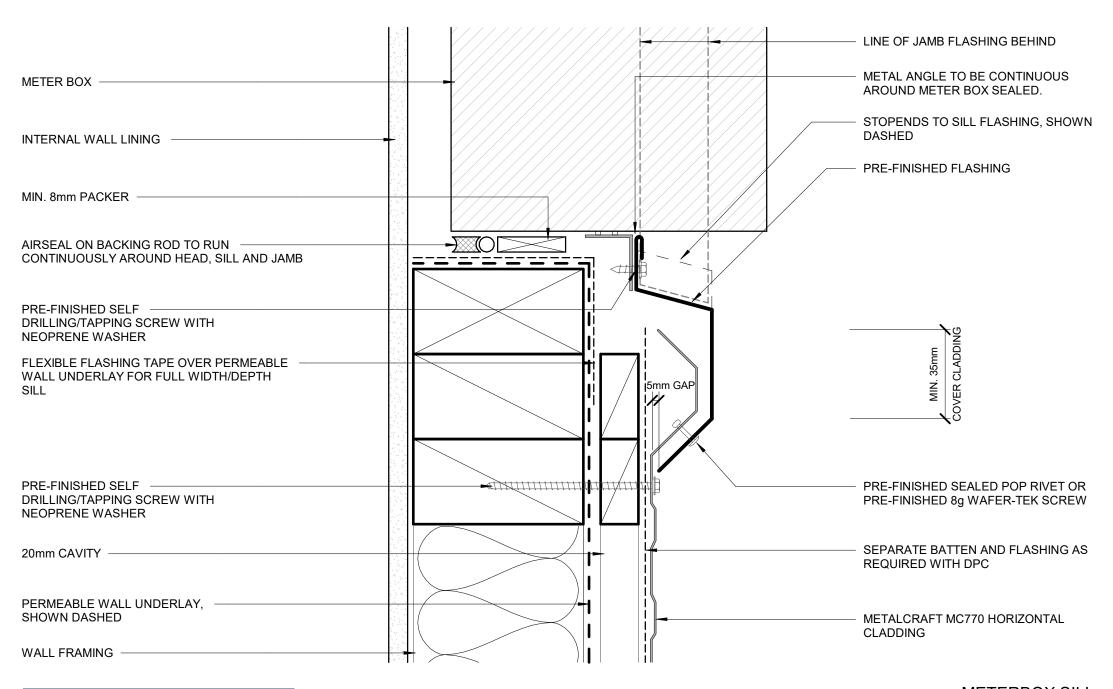
All details are to be used for indicative purposes only and the designer should consult both the MRM code of practice version 3.0 / 2022, E2 and all other relevant building codes

Details of the supporting mechanisms are indicative only. Compliance of the supporting mechanisms is the responsibility of the designer. Construction detail can vary for wall cladding. The underlay is detailed as a single line for simplicity and is indicative only. Building paper type and method of installation should comply with underlay manufacturers recommendations and NZBC regulations.

METERBOX HEAD

MC770 Rev. 1.0 RESIDENTIAL HORIZONTAL CLADDING

Sheet C 07 / 20 Date JAN 2023 Scale 1:2 Reference RHMC770

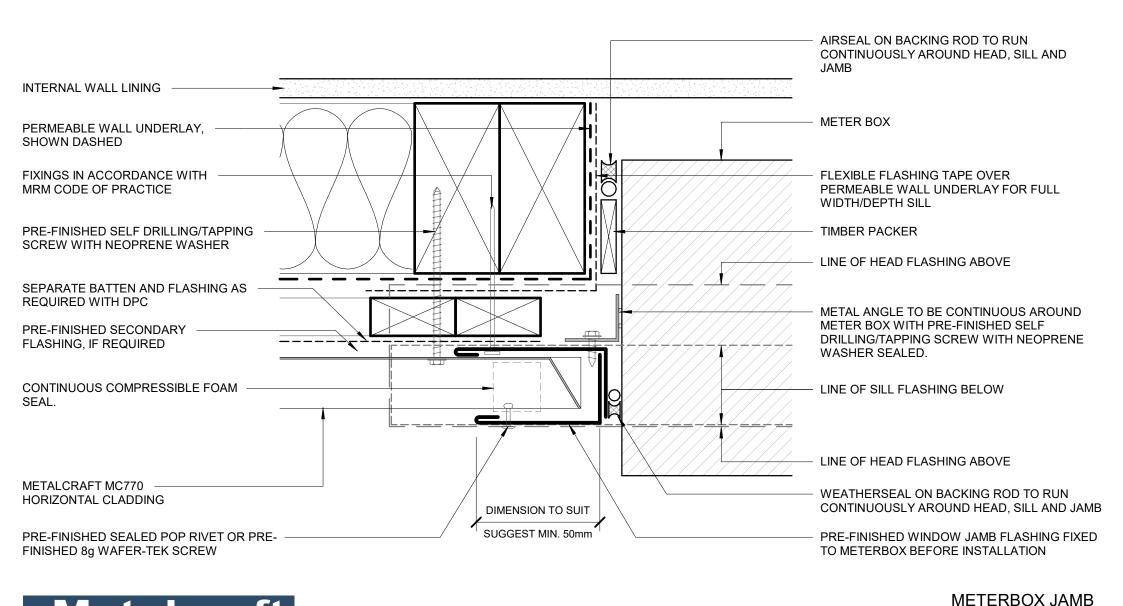




DISCLAIMER:
All details are to be used for indicative purposes only and the designer should consult both the MRM code of practice version 3.0 / 2022, E2 and all other relevant building codes
Details of the supporting mechanisms are indicative only. Compliance of the supporting mechanisms is the responsibility of the designer. Construction detail can vary for wall cladding. The underlay is detailed as a single line for simplicity and is indicative only. Building paper type and method of installation should comply with underlay manufacturers recommendations and NZBC regulations.

METERBOX SILL MC770 Rev. 1.0 RESIDENTIAL HORIZONTAL CLADDING

Sheet C 08 / 20 Date JAN 2023 Reference RHMC770 Scale 1:2



Metalcraft
Roofing
www.metalcraftgroup.co.nz

DISCLAIMER:

All details are to be used for indicative purposes only and the designer should consult both the MRM code of practice version 3.0 / 2022, E2 and all other relevant building codes

Details of the supporting mechanisms are indicative only. Compliance of the supporting mechanisms is the responsibility of the designer. Construction detail can vary for wall cladding. The underlay is detailed as a single line for simplicity and is indicative only. Building paper type and method of installation should comply with underlay manufacturers recommendations and NZBC regulations.

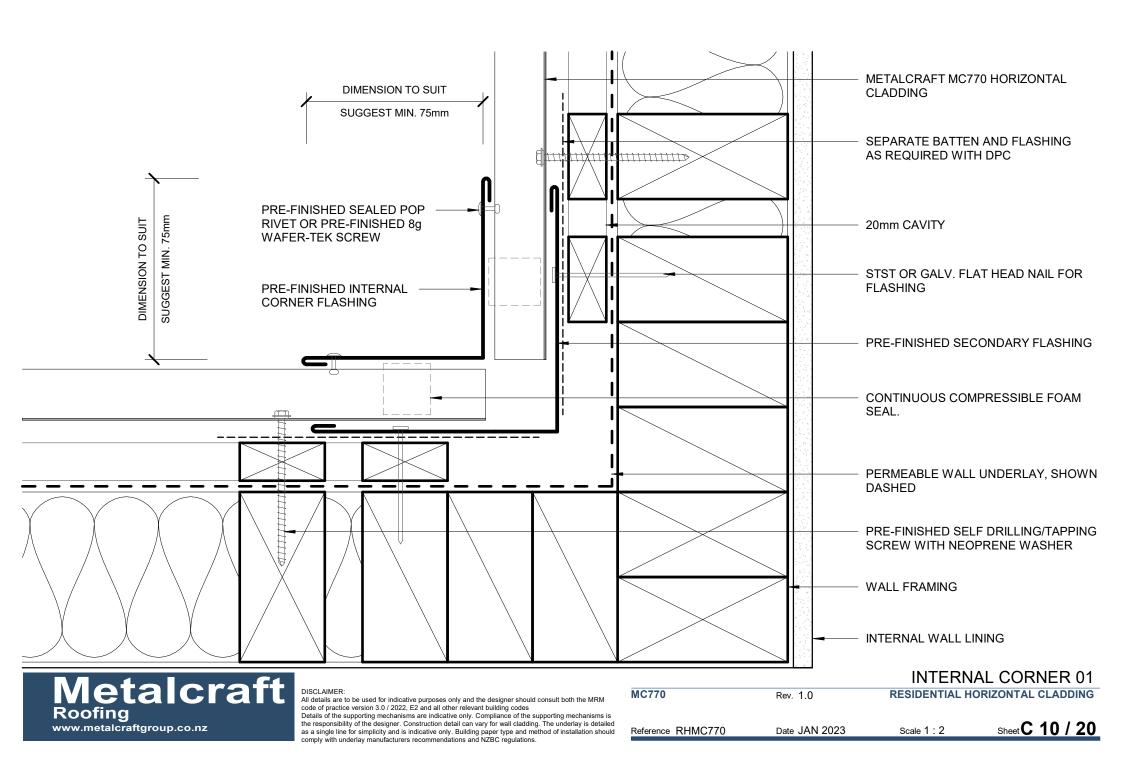
MC770 Rev. 1.0

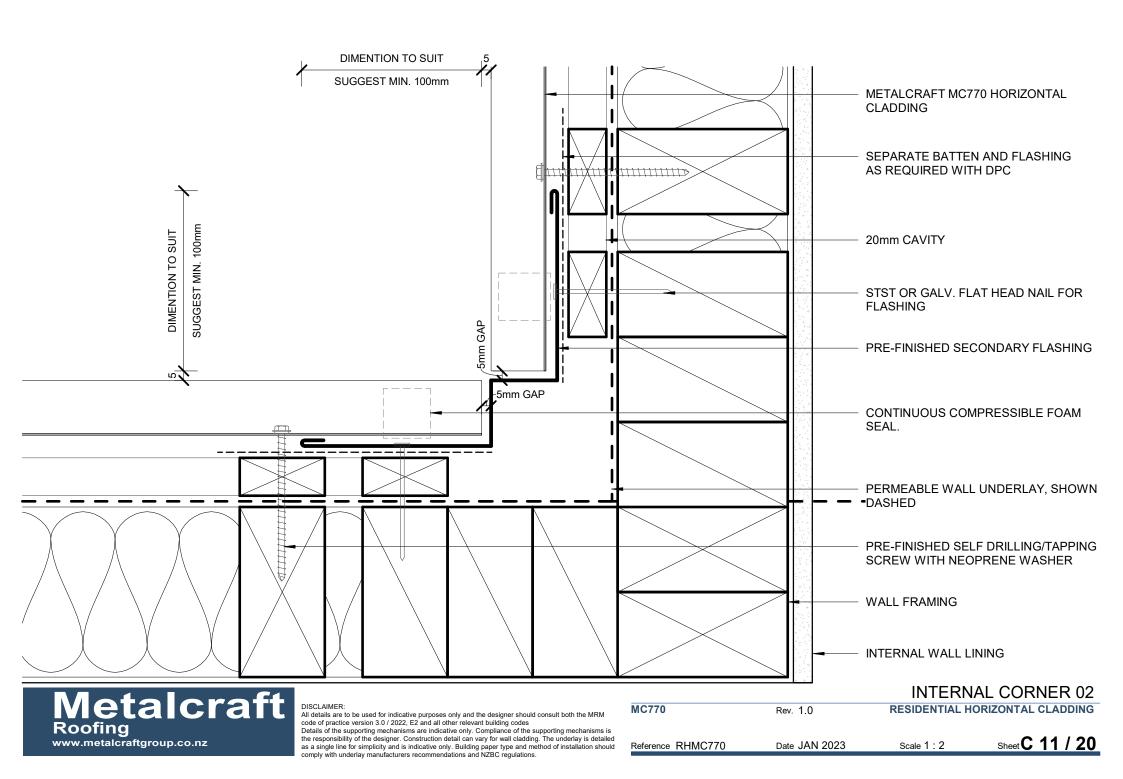
RESIDENTIAL HORIZONTAL CLADDING

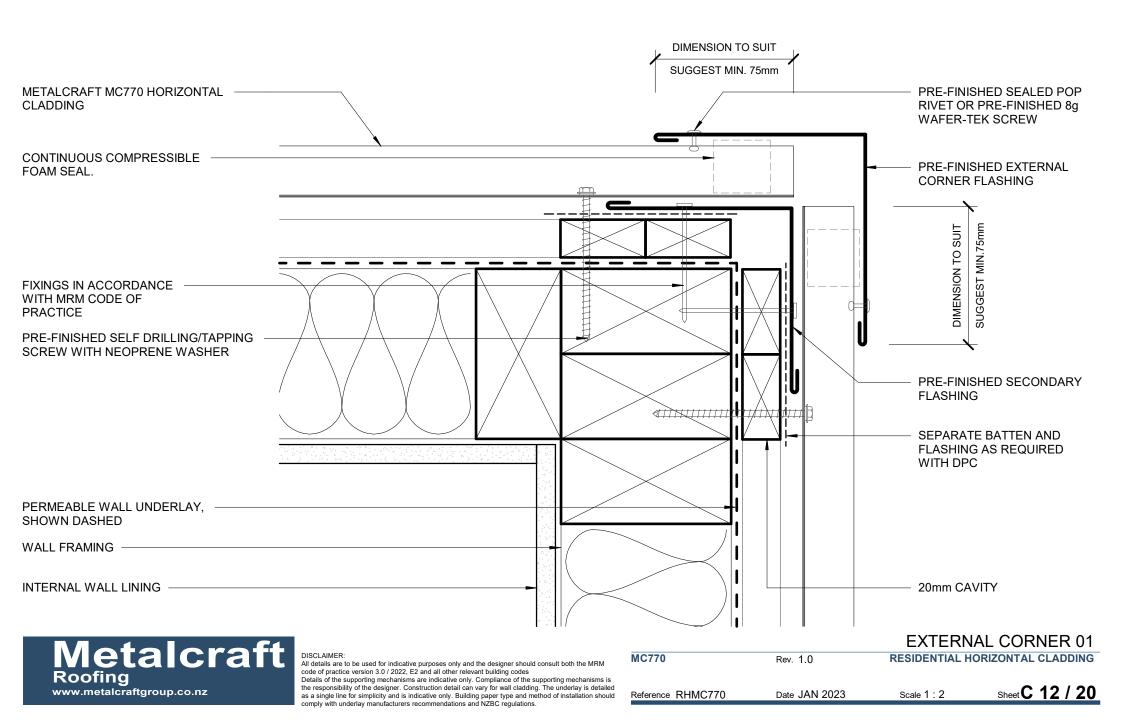
Reference RHMC770

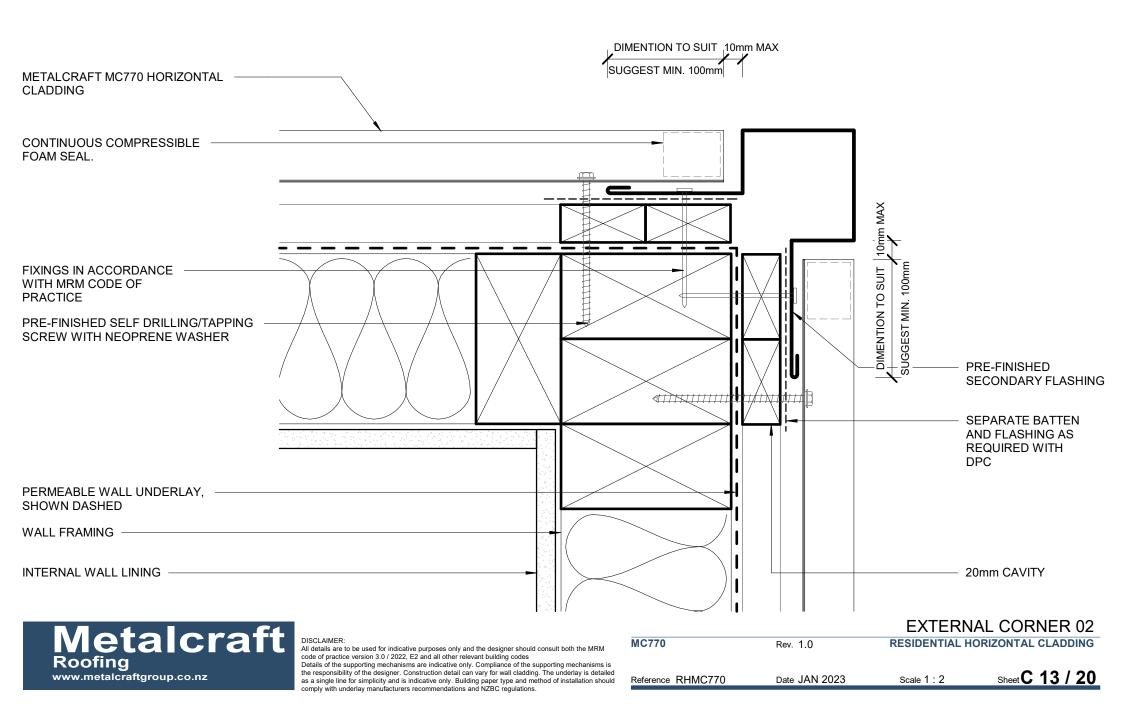
Date JAN 2023 Scale 1:2

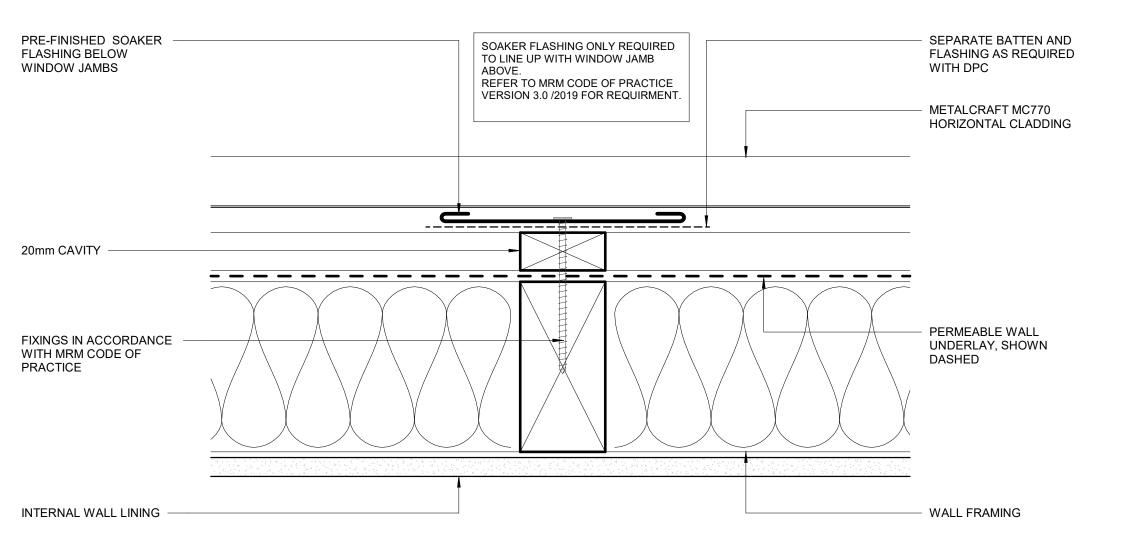
Sheet C 09 / 20











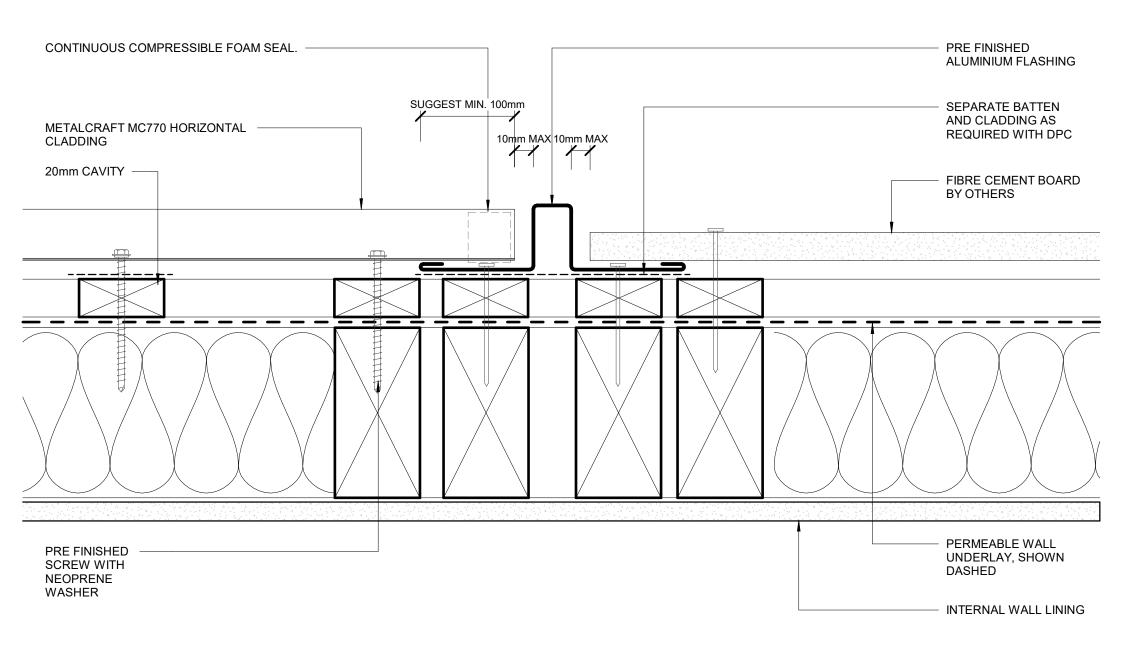


DISCLAIMER:
All details are to be used for indicative purposes only and the designer should consult both the MRM code of practice version 3.0 / 2022, E2 and all other relevant building codes Details of the supporting mechanisms are indicative only. Compliance of the supporting mechanisms is the responsibility of the designer. Construction detail can vary for wall cladding. The underlay is detailed as a single line for simplicity and is indicative only. Building paper type and method of installation should comply with underlay manufacturers recommendations and NZBC regulations.

SOAKER FLASHING

MC770 Rev. 1.0 RESIDENTIAL HORIZONTAL CLADDING

Sheet C 14 / 20 Date JAN 2023 Reference RHMC770 Scale 1:2





DISCLAIMER:

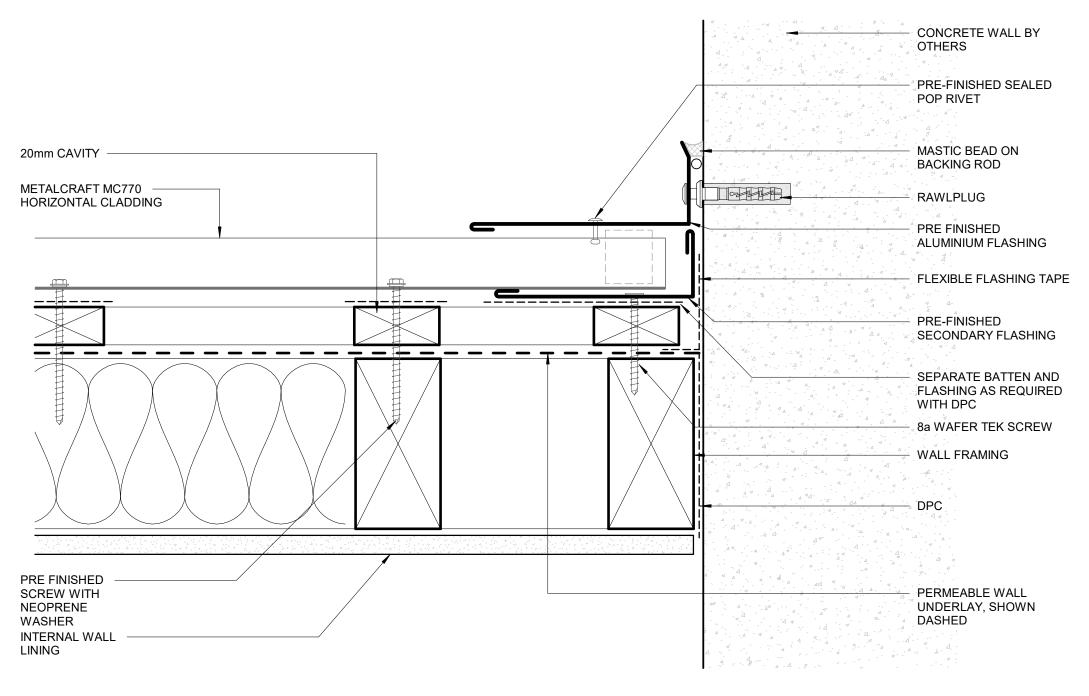
All details are to be used for indicative purposes only and the designer should consult both the MRM code of practice version 3.0 / 2022, E2 and all other relevant building codes

Details of the supporting mechanisms are indicative only. Compliance of the supporting mechanisms is the responsibility of the designer. Construction detail can vary for wall cladding. The underlay is detailed as a single line for simplicity and is indicative only. Building paper type and method of installation should comply with underlay manufacturers recommendations and NZBC regulations.

CHANGE IN CLADDING

MC770 Rev. 1.0 RESIDENTIAL HORIZONTAL CLADDING

Sheet C 15 / 20 Date JAN 2023 Reference RHMC770 Scale 1:2



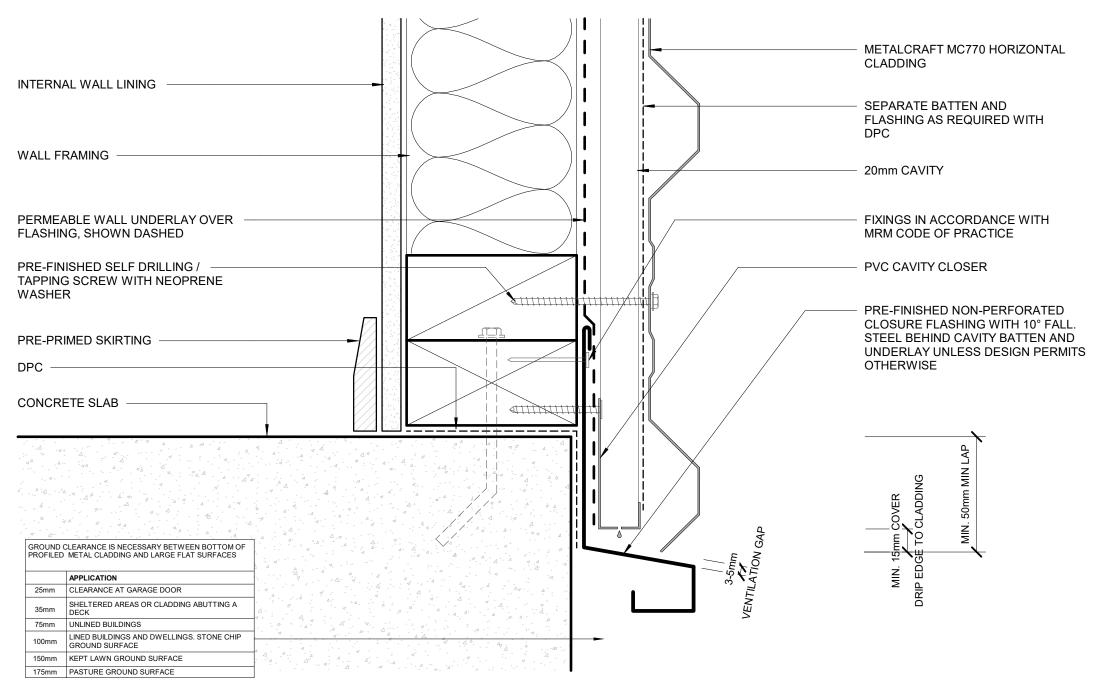
Metalcraft www.metalcraftgroup.co.nz

DISCLAIMER:
All details are to be used for indicative purposes only and the designer should consult both the MRM code of practice version 3.0 / 2022, E2 and all other relevant building codes
Details of the supporting mechanisms are indicative only. Compliance of the supporting mechanisms is the responsibility of the designer. Construction detail can vary for wall cladding. The underlay is detailed as a single line for simplicity and is indicative only. Building paper type and method of installation should comply with underlay manufacturers recommendations and NZBC regulations.

CLADDING ABUTMENT

MC770 Rev. 1.0 RESIDENTIAL HORIZONTAL CLADDING

Sheet C 16 / 20 Date JAN 2023 Scale 1:2 Reference RHMC770





DISCLAIMER:
All details are to be used for indicative purposes only and the designer should consult both the MRM code of practice version 3.0 / 2022, E2 and all other relevant building codes
Details of the supporting mechanisms are indicative only. Compliance of the supporting mechanisms is the responsibility of the designer. Construction detail can vary for wall cladding. The underlay is detailed as a single line for simplicity and is indicative only. Building paper type and method of installation should comply with underlay manufacturers recommendations and NZBC regulations.

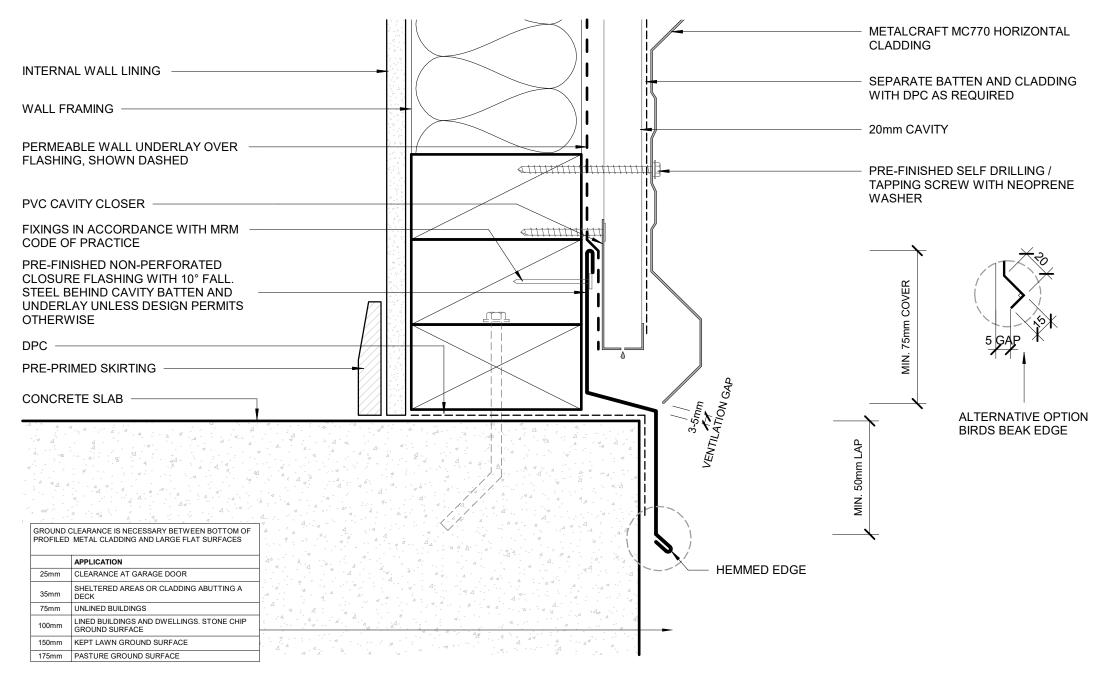
BOTTOM OF CLADDING (FLUSH)

MC770 Rev. 1.0 RESIDENTIAL HORIZONTAL CLADDING

Date JAN 2023 Reference RHMC770

Scale 1:2

Sheet C 17 / 20





DISCLAIMER:
All details are to be used for indicative purposes only and the designer should consult both the MRM code of practice version 3.0 / 2022, E2 and all other relevant building codes
Details of the supporting mechanisms are indicative only. Compliance of the supporting mechanisms is the responsibility of the designer. Construction detail can vary for wall cladding. The underlay is detailed as a single line for simplicity and is indicative only. Building paper type and method of installation should comply with underlay manufacturers recommendations and NZBC regulations.

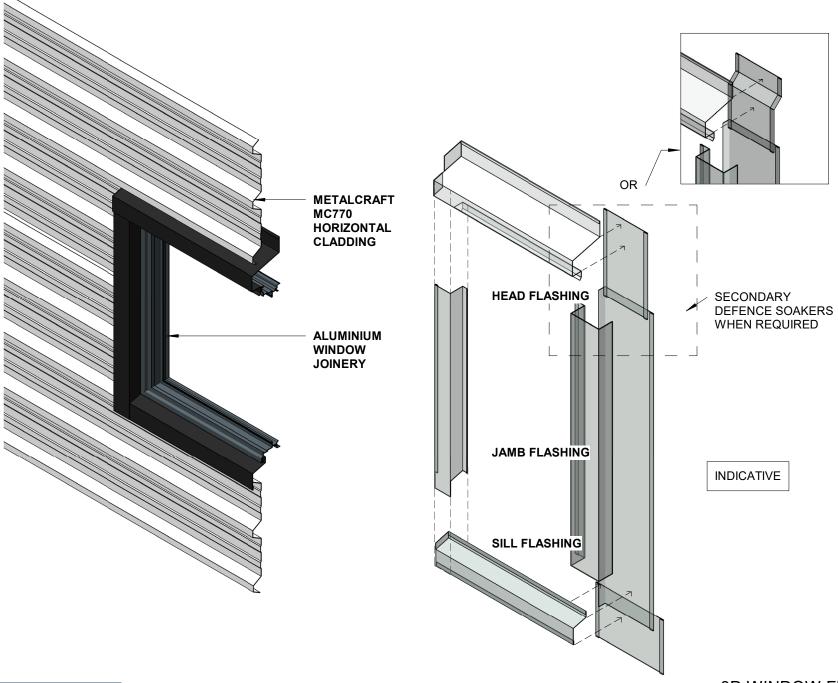
BOTTOM OF CLADDING (RECESSED)

MC770 Rev. 1.0 RESIDENTIAL HORIZONTAL CLADDING

Date JAN 2023 Reference RHMC770

Scale 1:2

Sheet C 18 / 20

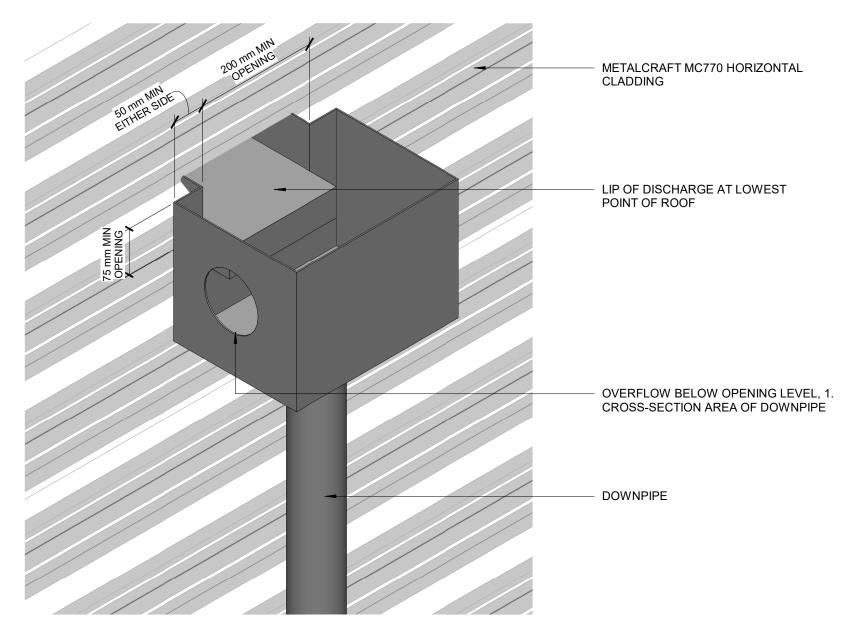




DISCLAIMER:
All details are to be used for indicative purposes only and the designer should consult both the MRM code of practice version 3.0 / 2022, E2 and all other relevant building codes
Details of the supporting mechanisms are indicative only. Compliance of the supporting mechanisms is the responsibility of the designer. Construction detail can vary for wall cladding. The underlay is detailed as a single line for simplicity and is indicative only. Building paper type and method of installation should comply with underlay manufacturers recommendations and NZBC regulations.

3D WINDOW FLASHINGS MC770 Rev. 1.0 RESIDENTIAL HORIZONTAL CLADDING

Sheet C 19 / 20 Date JAN 2023 Reference RHMC770





DISCLAIMER:
All details are to be used for indicative purposes only and the designer should consult both the MRM code of practice version 3.0 / 2022, E2 and all other relevant building codes
Details of the supporting mechanisms are indicative only. Compliance of the supporting mechanisms is the responsibility of the designer. Construction detail can vary for wall cladding. The underlay is detailed as a single line for simplicity and is indicative only. Building paper type and method of installation should comply with underlay manufacturers recommendations and NZBC regulations.

3D RAINWATER HEAD

RESIDENTIAL HORIZONTAL CLADDING MC770 Rev. 1.0

Sheet **C** 20 / 20 Date JAN 2023 Reference RHMC770 Scale