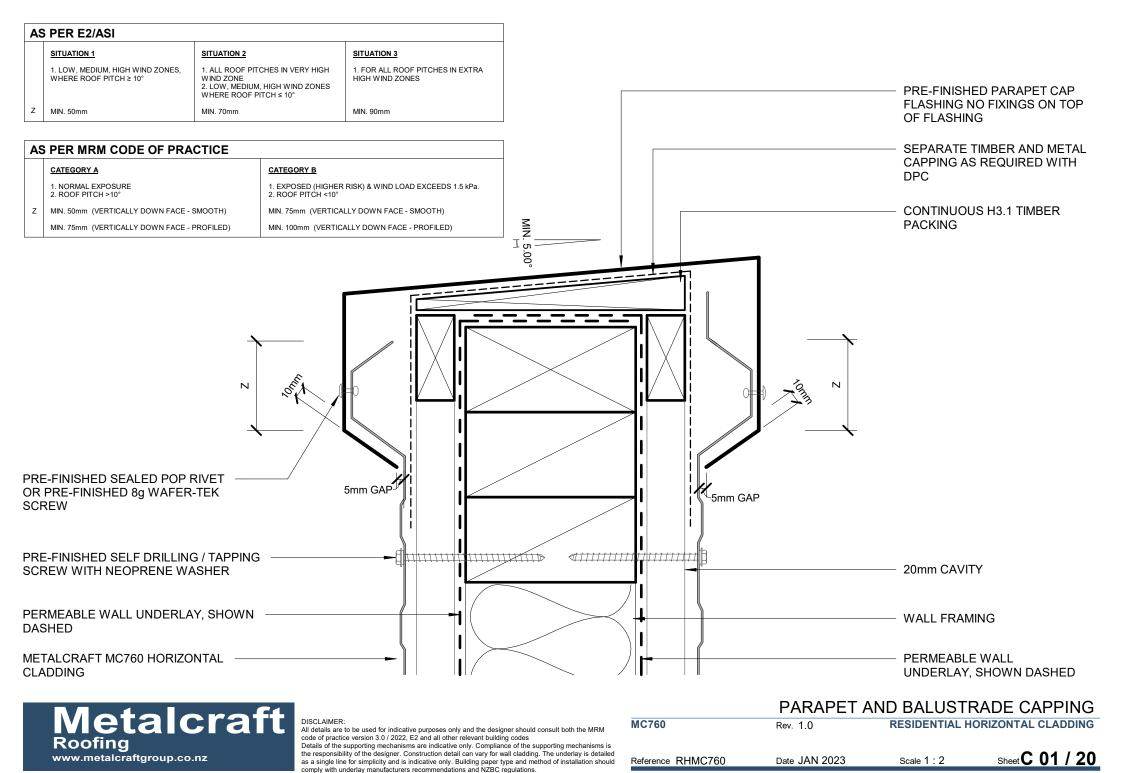
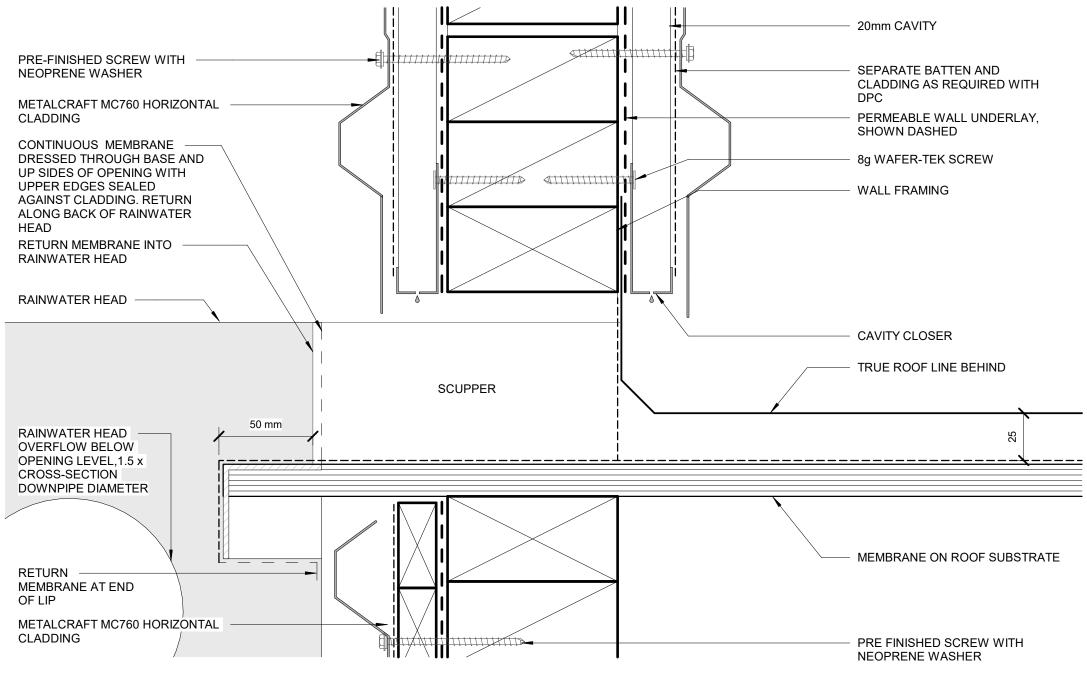
RESIDENTIAL HORIZONTAL CLADDING

DETAIL LIST		Revision	<u>Date</u>
C 00 / 20	COVER SHEET		
C 01 / 20	PARAPET AND BALUSTRADE CAPPING	1.0	MAY 2022
C 02 / 20	SCUPPER W/ RAINWATER HEAD	1.0	MAY 2022
C 03 / 20	SOFFIT	1.0	MAY 2022
C 04 / 20	WINDOW HEAD	1.0	MAY 2022
C 05 / 20	WINDOW SILL	1.0	MAY 2022
C 06 / 20	WINDOW JAMB	1.0	MAY 2022
C 07 / 20	METERBOX HEAD	1.0	MAY 2022
C 08 / 20	METERBOX SILL	1.0	MAY 2022
C 09 / 20	METERBOX JAMB	1.0	MAY 2022
C 10 / 20	INTERNAL CORNER 01	1.0	MAY 2022
C 11 / 20	INTERNAL CORNER 02	1.0	MAY 2022
C 12 / 20	EXTERNAL CORNER 01	1.0	MAY 2022
C 13 / 20	EXTERNAL CORNER 02	1.0	MAY 2022
C 14 / 20	SOAKER FLASHING	1.0	MAY 2022
C 15 / 20	CHANGE IN CLADDING	1.0	MAY 2022
C 16 / 20	CLADDING ABUTMENT	1.0	MAY 2022
C 17 / 20	BOTTOM OF CLADDING (FLUSH)	1.0	MAY 2022
C 18 / 20	BOTTOM OF CLADDING (RECESSED)	1.0	MAY 2022
C 19 / 20	3D WINDOW FLASHINGS	1.0	MAY 2022
C 20 / 20	3D RAINWATER HEAD	1.0	MAY 2022









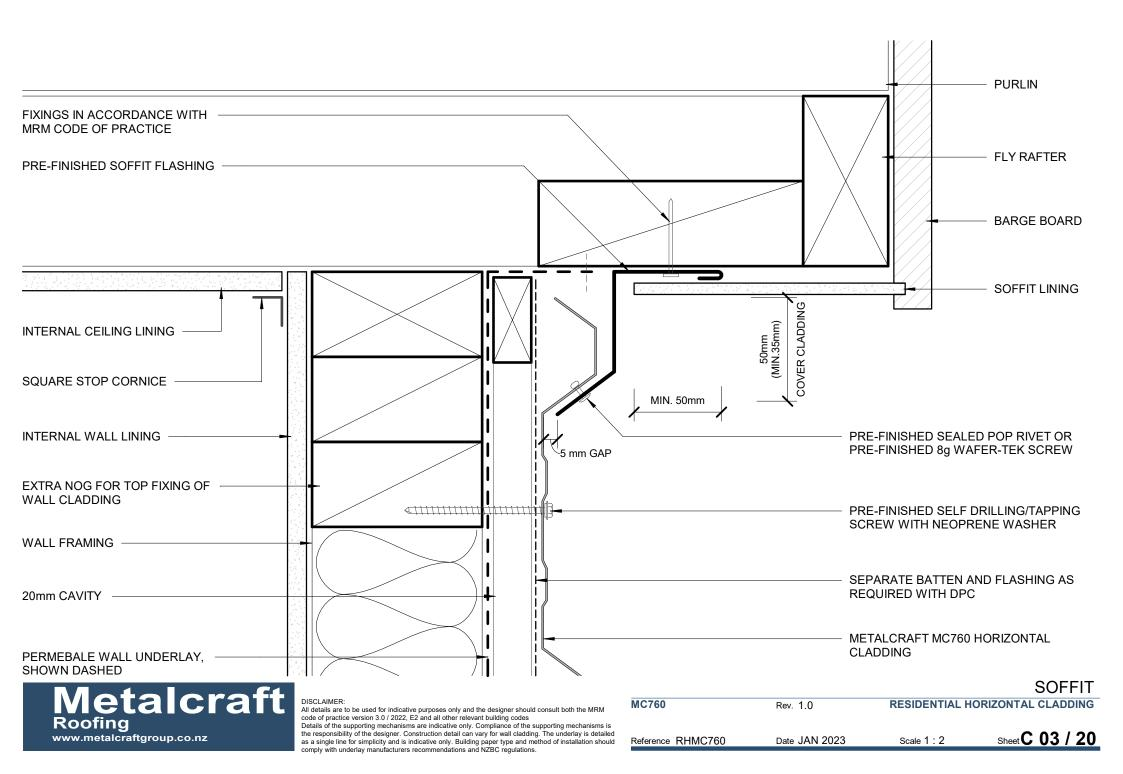
DISCLAIMER:
All details are to be used for indicative purposes only and the designer should consult both the MRM code of practice version 3.0 / 2022, E2 and all other relevant building codes
Details of the supporting mechanisms are indicative only. Compliance of the supporting mechanisms is

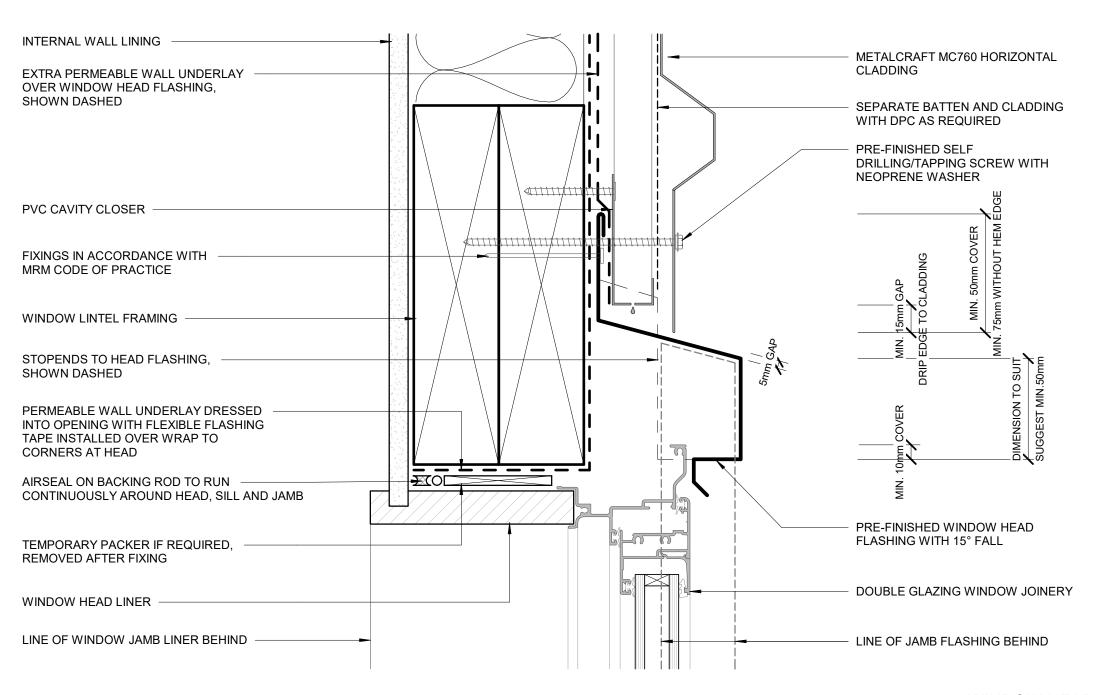
the responsibility of the designer. Construction detail can vary for wall cladding. The underlay is detailed as a single line for simplicity and is indicative only. Building paper type and method of installation should comply with underlay manufacturers recommendations and NZBC regulations.

SCUPPER W/ RAINWATER HEAD

MC760 Rev. 1.0 RESIDENTIAL HORIZONTAL CLADDING

Sheet C 02 / 20 Date JAN 2023 Scale 1:2 Reference RHMC760



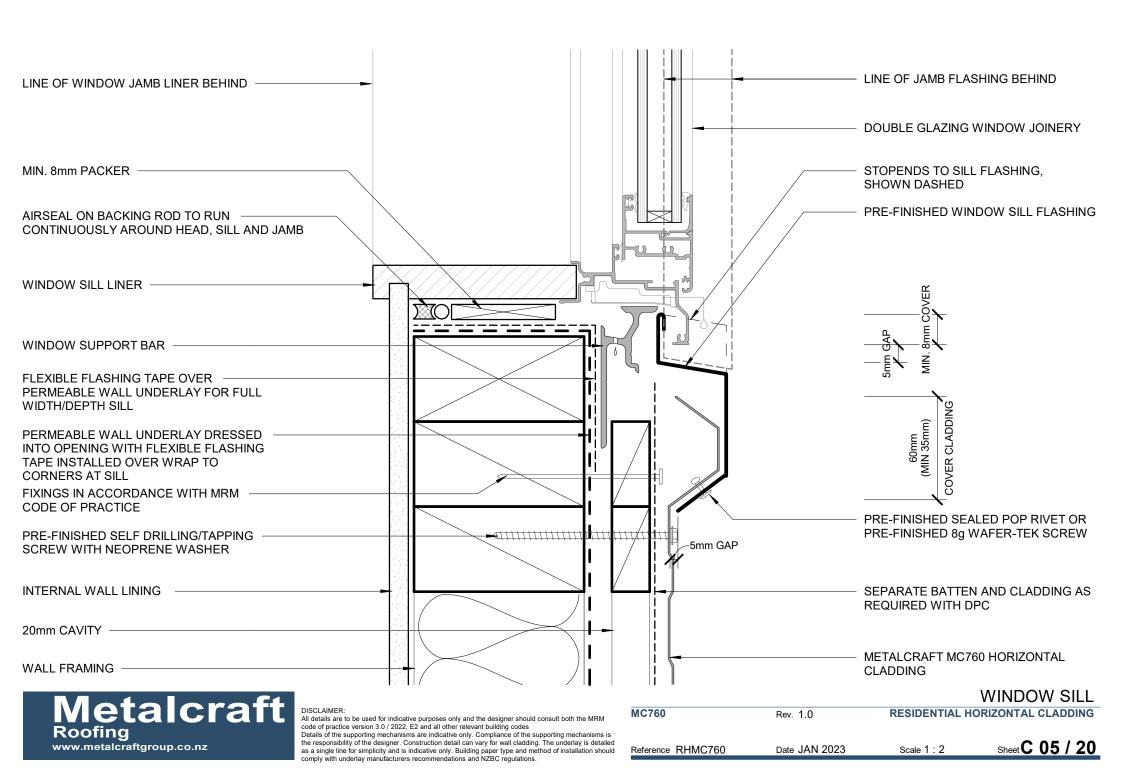


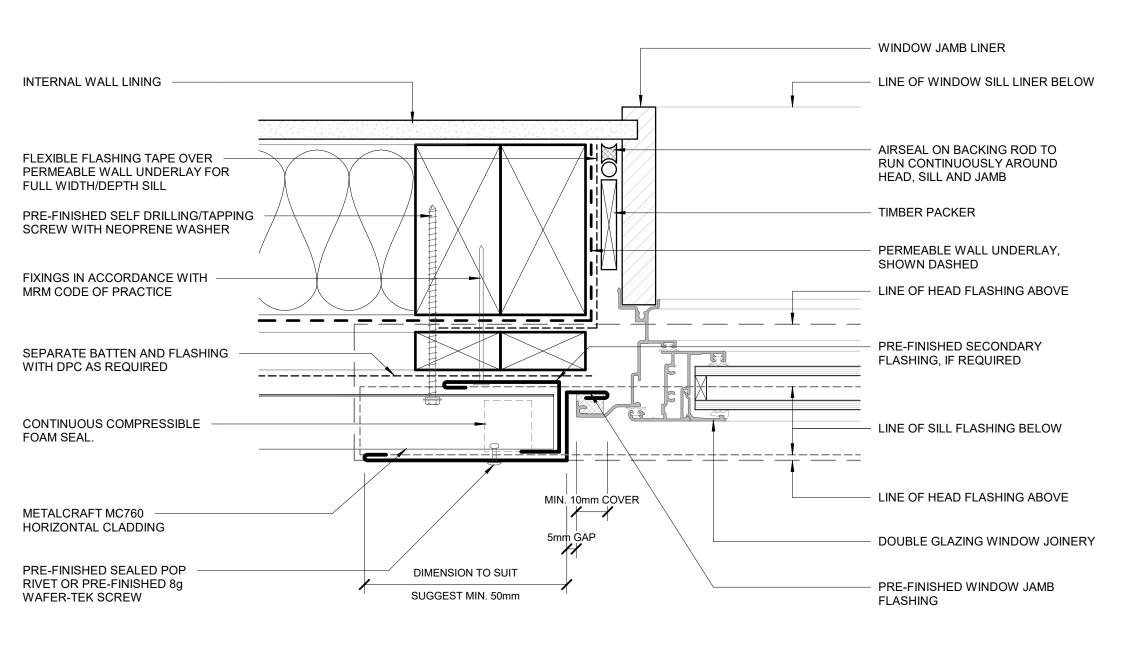


DISCLAIMER:
All details are to be used for indicative purposes only and the designer should consult both the MRM code of practice version 3.0 / 2022, E2 and all other relevant building codes Details of the supporting mechanisms are indicative only. Compliance of the supporting mechanisms is the responsibility of the designer. Construction detail can vary for wall cladding. The underlay is detailed as a single line for simplicity and is indicative only. Building paper type and method of installation should comply with underlay manufacturers recommendations and NZBC regulations.

WINDOW HEAD Rev. 1.0 RESIDENTIAL HORIZONTAL CLADDING

Sheet C 04 / 20 Date JAN 2023 Scale 1:2 Reference RHMC760







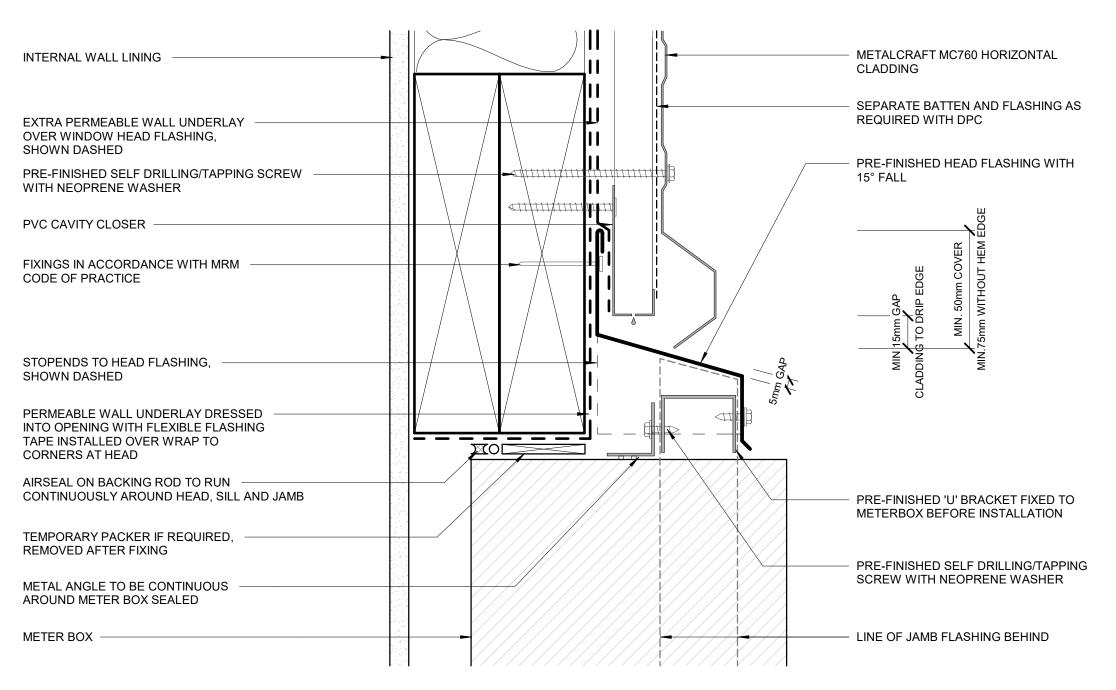
All details are to be used for indicative purposes only and the designer should consult both the MRM code of practice version 3.0 / 2022, E2 and all other relevant building codes

Details of the supporting mechanisms are indicative only. Compliance of the supporting mechanisms is the responsibility of the designer. Construction detail can vary for wall cladding. The underlay is detailed as a single line for simplicity and is indicative only. Building paper type and method of installation should comply with underlay manufacturers recommendations and NZBC regulations.

WINDOW JAMB RESIDENTIAL HORIZONTAL CLADDING Rev. 1.0

Sheet C 06 / 20

Date JAN 2023 Scale 1:2 Reference RHMC760





DISCLAIMER:

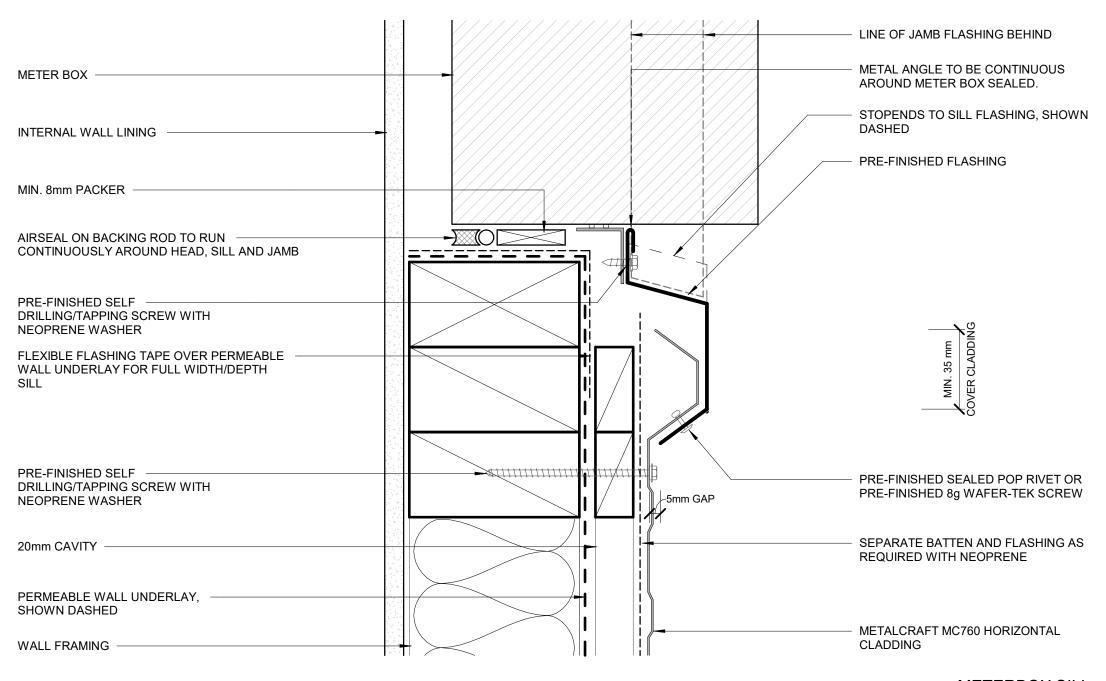
All details are to be used for indicative purposes only and the designer should consult both the MRM code of practice version 3.0 / 2022, E2 and all other relevant building codes

Details of the supporting mechanisms are indicative only. Compliance of the supporting mechanisms is the responsibility of the designer. Construction detail can vary for wall cladding. The underlay is detailed as a single line for simplicity and is indicative only. Building paper type and method of installation should comply with underlay manufacturers recommendations and NZBC regulations.

METERBOX HEAD

MC760 Rev. 1.0 RESIDENTIAL HORIZONTAL CLADDING

Sheet C 07 / 20 Date JAN 2023 Scale 1:2 Reference RHMC760

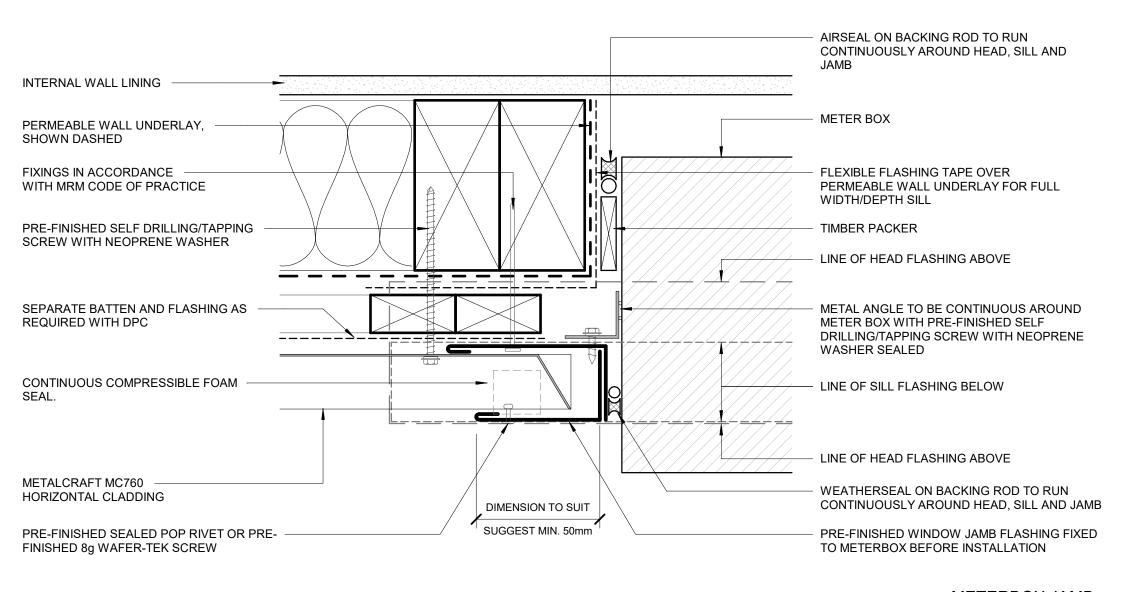




DISCLAIMER:
All details are to be used for indicative purposes only and the designer should consult both the MRM code of practice version 3.0 / 2022, E2 and all other relevant building codes
Details of the supporting mechanisms are indicative only. Compliance of the supporting mechanisms is the responsibility of the designer. Construction detail can vary for wall cladding. The underlay is detailed as a single line for simplicity and is indicative only. Building paper type and method of installation should comply with underlay manufacturers recommendations and NZBC regulations.

		METERBOX SILL
MC760	Rev. 1.0	RESIDENTIAL HORIZONTAL CLADDING

Sheet C 08 / 20 Date JAN 2023 Scale 1:2 Reference RHMC760





DISCLAIMER:

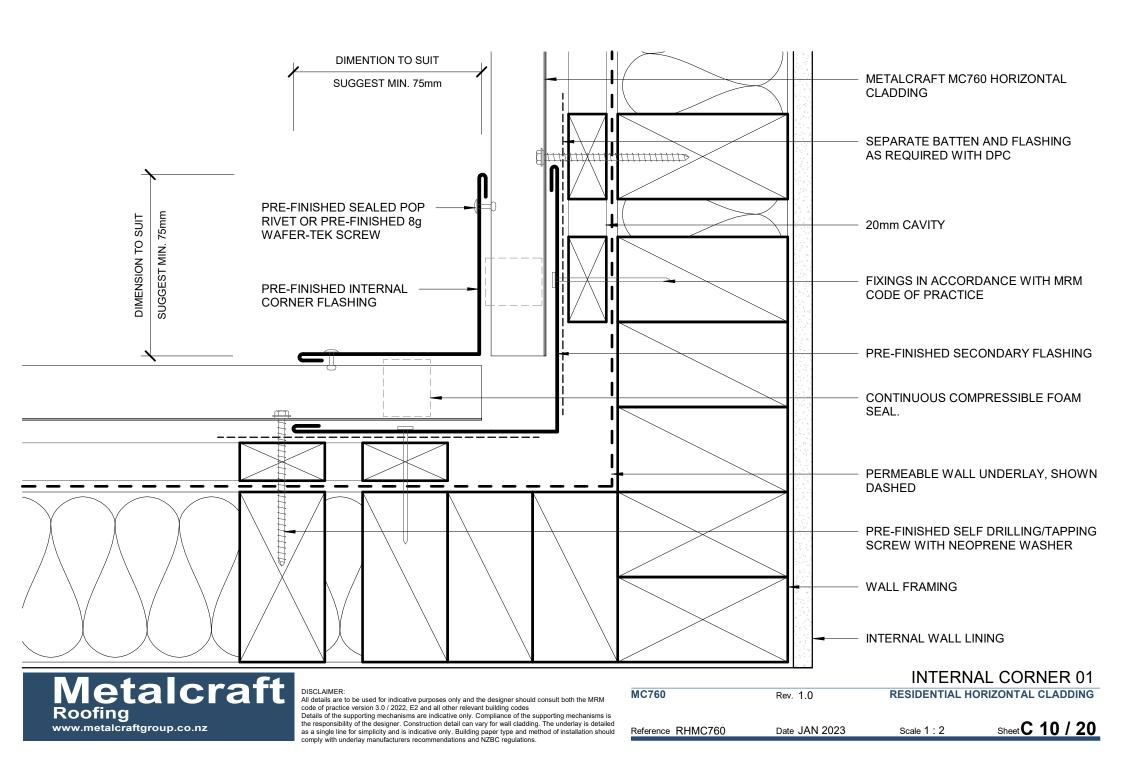
All details are to be used for indicative purposes only and the designer should consult both the MRM code of practice version 3.0 / 2022, E2 and all other relevant building codes

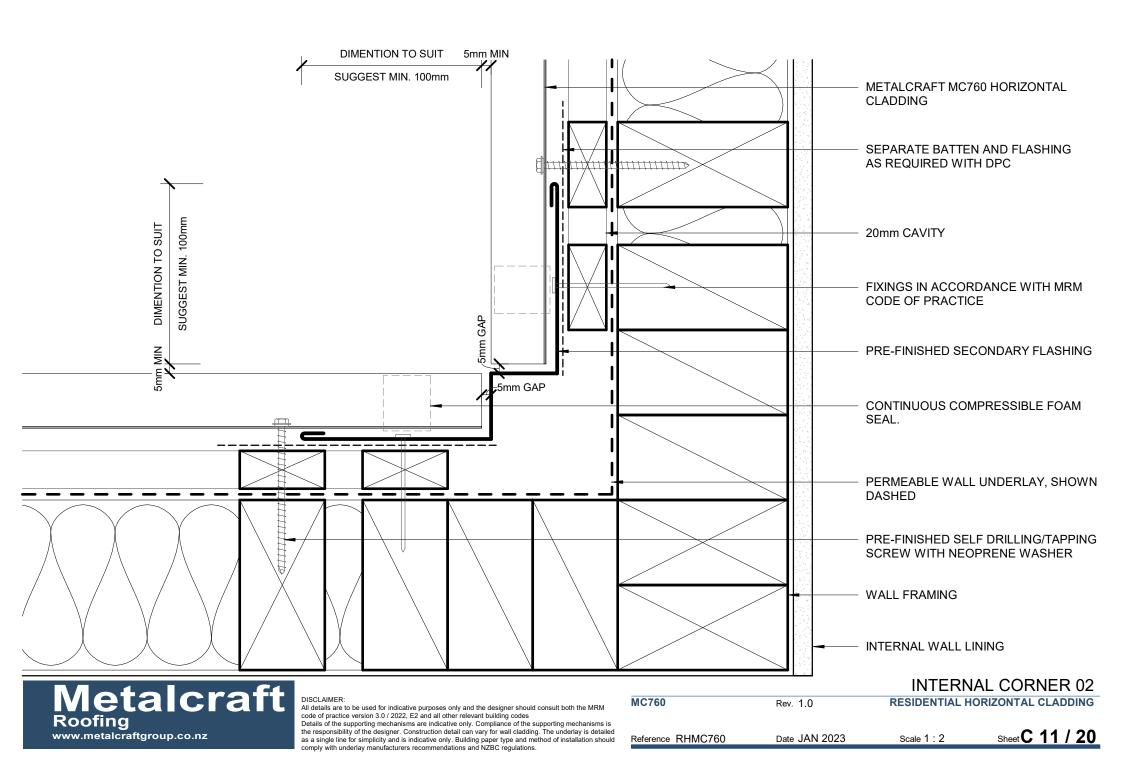
Details of the supporting mechanisms are indicative only. Compliance of the supporting mechanisms is the responsibility of the designer. Construction detail can vary for wall cladding. The underlay is detailed as a single line for simplicity and is indicative only. Building paper type and method of installation should comply with underlay manufacturers recommendations and NZBC regulations.

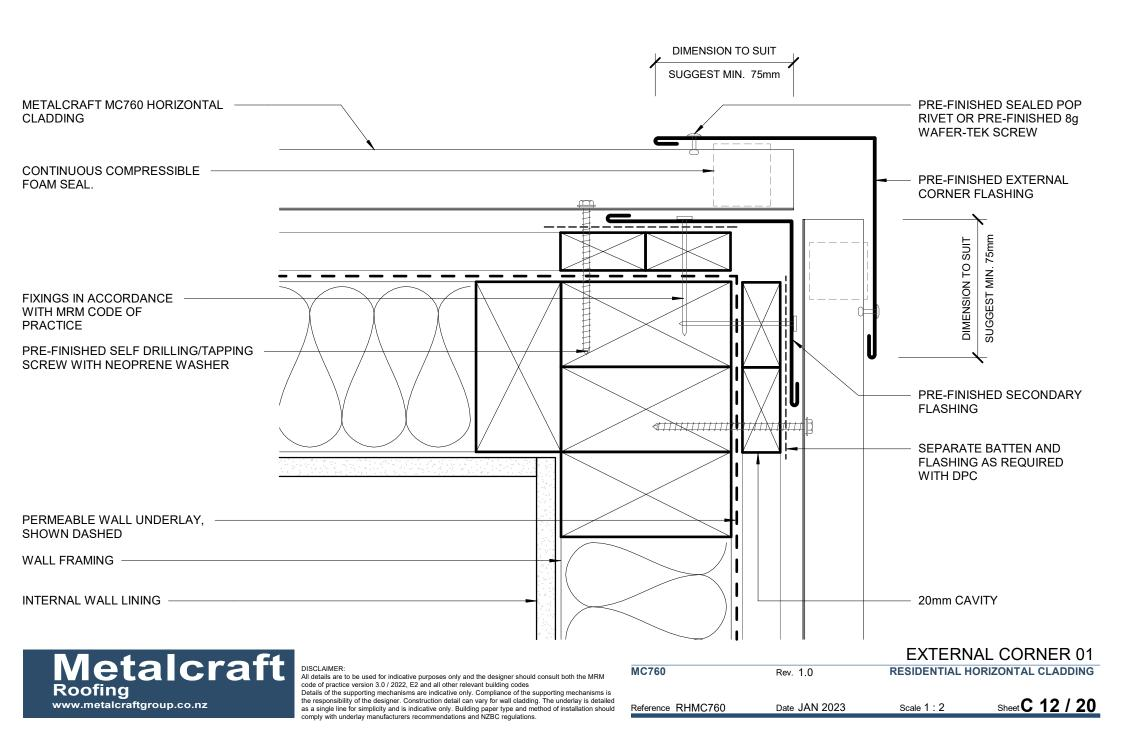
METERBOX JAMB

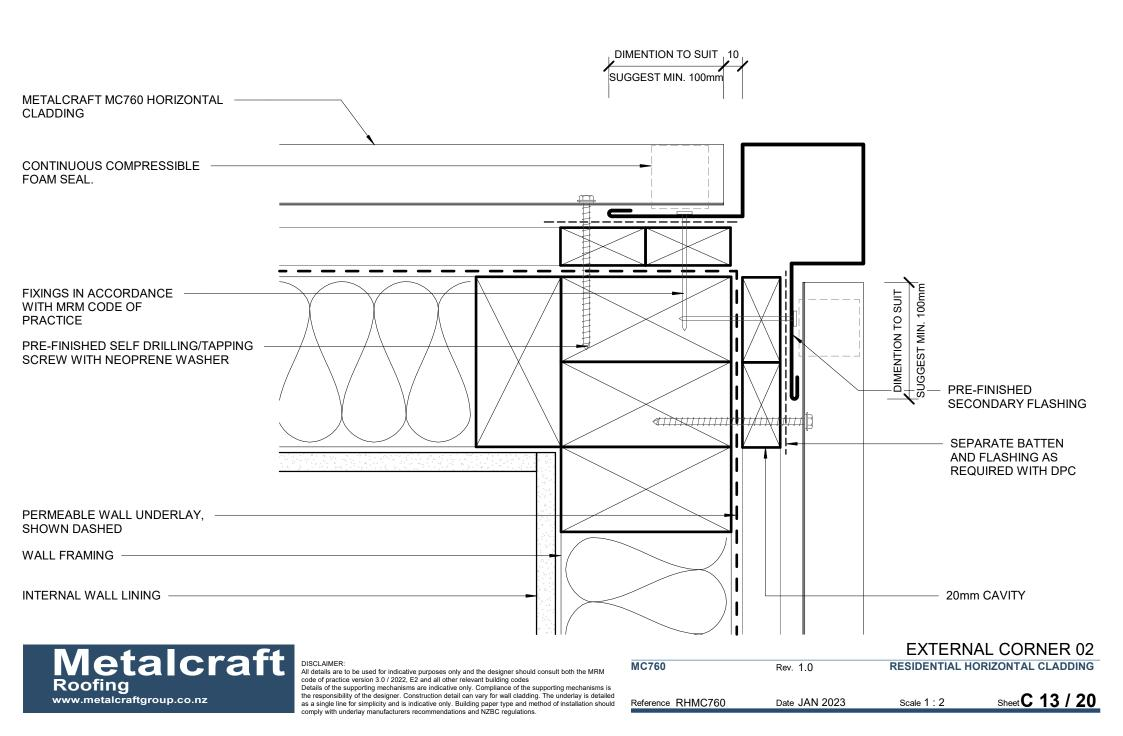
Rev. 1,0 RESIDENTIAL HORIZONTAL CLADDING

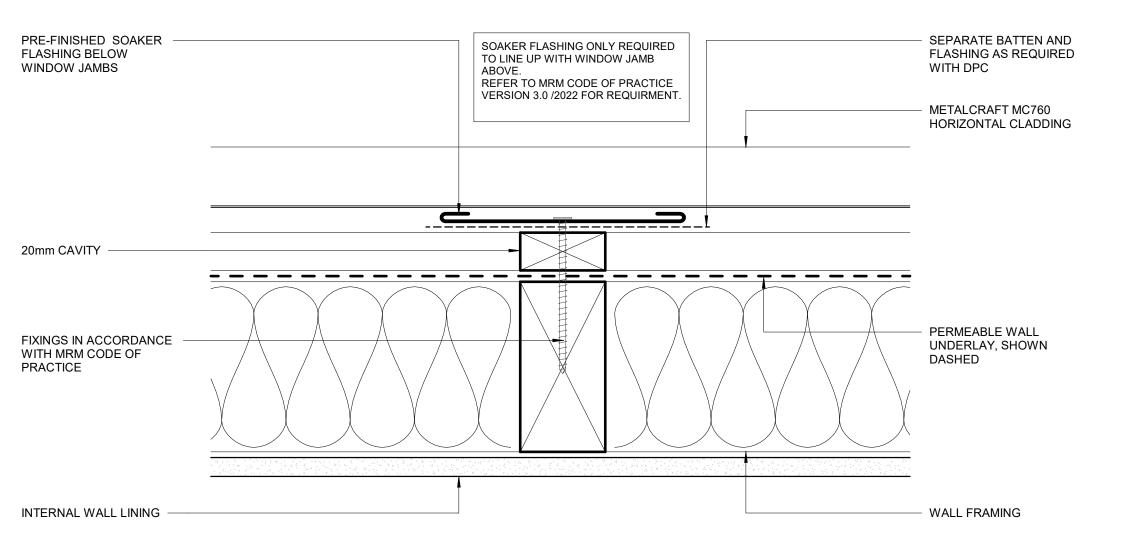
Reference RHMC760 Date JAN 2023 Scale 1 : 2 Sheet **C 09 / 20**











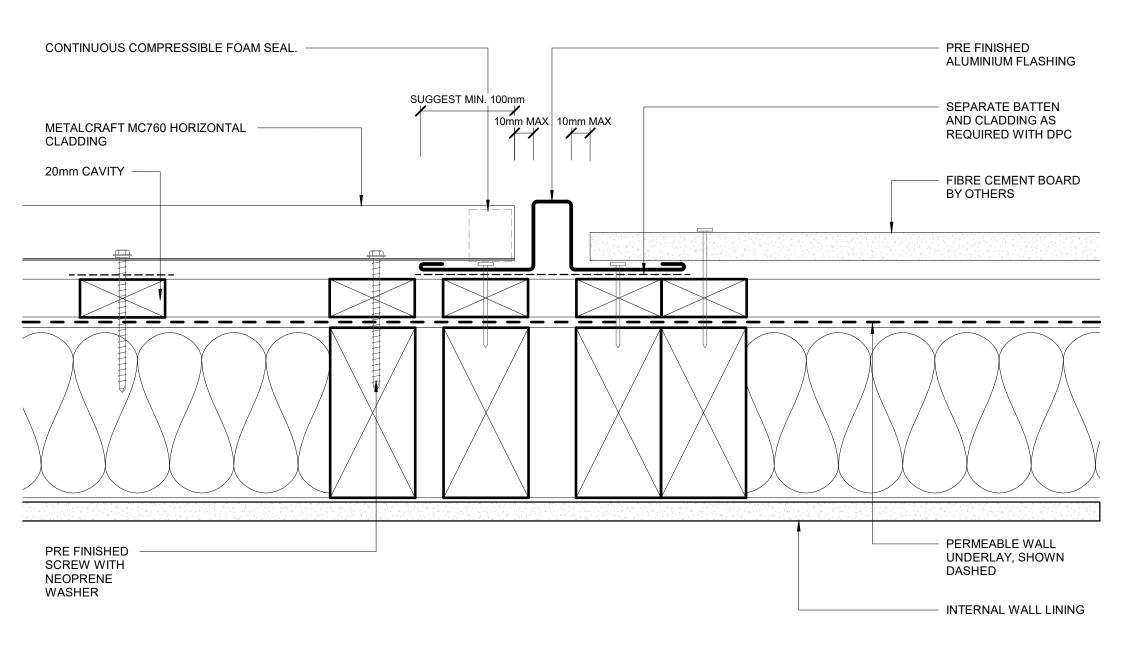


DISCLAIMER:
All details are to be used for indicative purposes only and the designer should consult both the MRM code of practice version 3.0 / 2022, E2 and all other relevant building codes Details of the supporting mechanisms are indicative only. Compliance of the supporting mechanisms is the responsibility of the designer. Construction detail can vary for wall cladding. The underlay is detailed as a single line for simplicity and is indicative only. Building paper type and method of installation should comply with underlay manufacturers recommendations and NZBC regulations.

SOAKER FLASHING

MC760 Rev. 1.0 RESIDENTIAL HORIZONTAL CLADDING

Sheet C 14 / 20 Date JAN 2023 Scale 1:2 Reference RHMC760





DISCLAIMER:

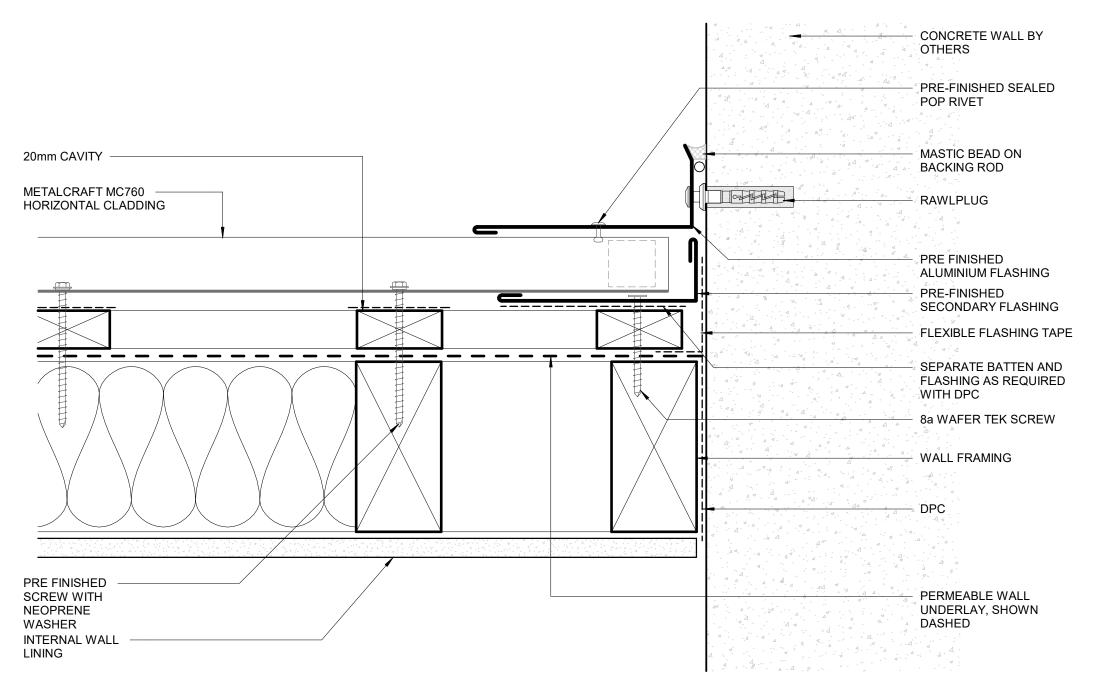
All details are to be used for indicative purposes only and the designer should consult both the MRM code of practice version 3.0 / 2022, E2 and all other relevant building codes

Details of the supporting mechanisms are indicative only. Compliance of the supporting mechanisms is the responsibility of the designer. Construction detail can vary for wall cladding. The underlay is detailed as a single line for simplicity and is indicative only. Building paper type and method of installation should comply with underlay manufacturers recommendations and NZBC regulations.

CHANGE IN CLADDING

MC760 Rev. 1.0 RESIDENTIAL HORIZONTAL CLADDING

Sheet C 15 / 20 Date JAN 2023 Reference RHMC760 Scale 1:2



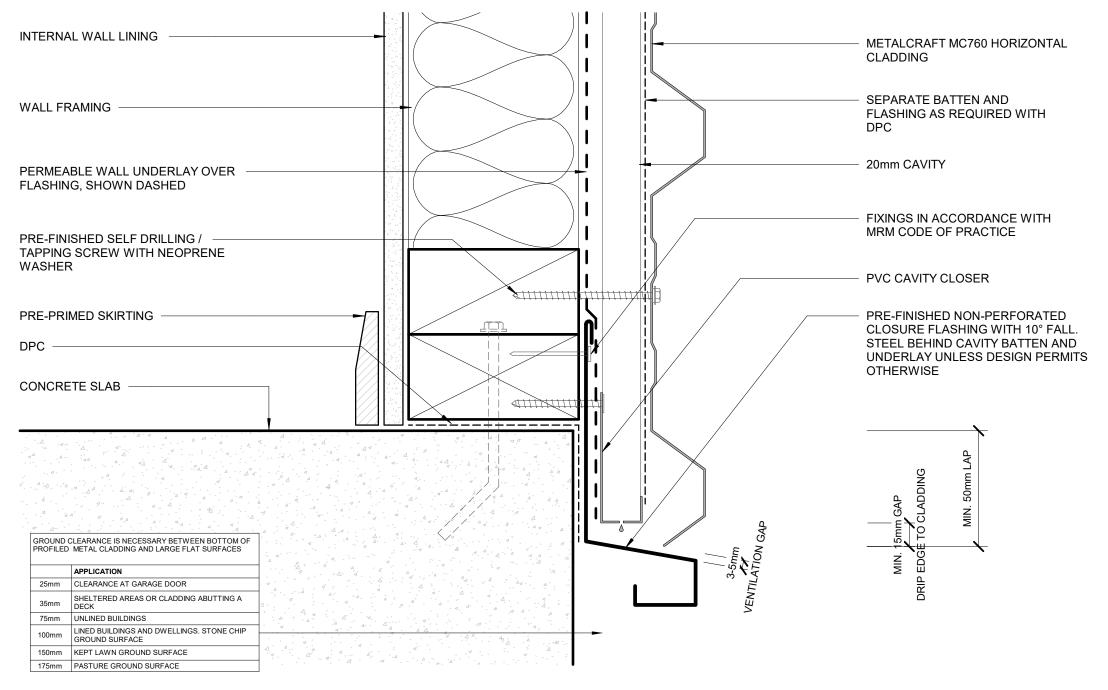


DISCLAIMER:
All details are to be used for indicative purposes only and the designer should consult both the MRM code of practice version 3.0 / 2022, E2 and all other relevant building codes
Details of the supporting mechanisms are indicative only. Compliance of the supporting mechanisms is the responsibility of the designer. Construction detail can vary for wall cladding. The underlay is detailed as a single line for simplicity and is indicative only. Building paper type and method of installation should comply with underlay manufacturers recommendations and NZBC regulations.

CLADDING ABUTMENT

MC760 Rev. 1.0 RESIDENTIAL HORIZONTAL CLADDING

Sheet C 16 / 20 Date JAN 2023 Scale 1:2 Reference RHMC760





DISCLAIMER:
All details are to be used for indicative purposes only and the designer should consult both the MRM code of practice version 3.0 / 2022, E2 and all other relevant building codes
Details of the supporting mechanisms are indicative only. Compliance of the supporting mechanisms is the responsibility of the designer. Construction detail can vary for wall cladding. The underlay is detailed as a single line for simplicity and is indicative only. Building paper type and method of installation should comply with underlay manufacturers recommendations and NZBC regulations.

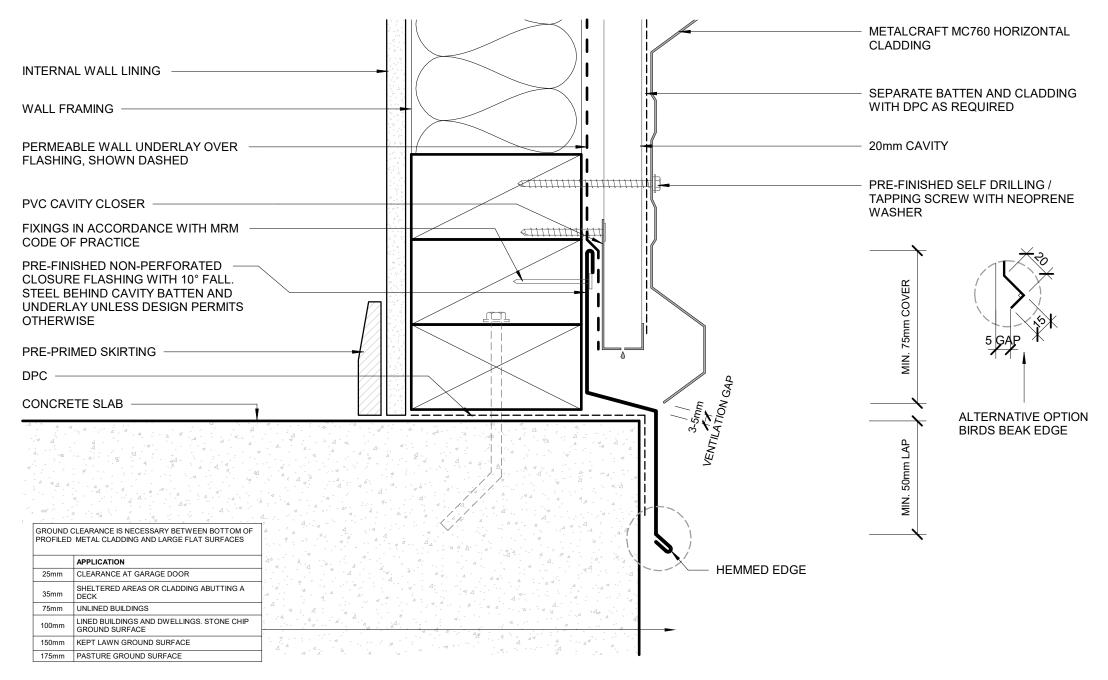
BOTTOM OF CLADDING (FLUSH)

MC760 Rev. 1.0 RESIDENTIAL HORIZONTAL CLADDING

Date JAN 2023 Reference RHMC760

Scale 1:2

Sheet C 17 / 20





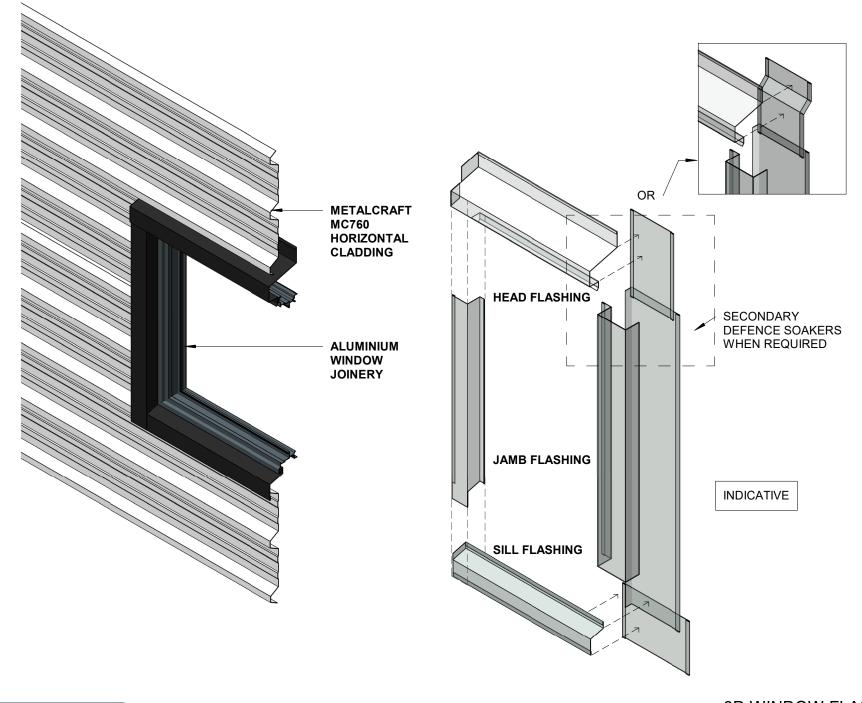
DISCLAIMER:
All details are to be used for indicative purposes only and the designer should consult both the MRM code of practice version 3.0 / 2022, E2 and all other relevant building codes
Details of the supporting mechanisms is indicative only. Compliance of the supporting mechanisms is

the responsibility of the designer. Construction detail can vary for wall cladding. The underlay is detailed as a single line for simplicity and is indicative only. Building paper type and method of installation should comply with underlay manufacturers recommendations and NZBC regulations.

BOTTOM OF CLADDING (RECESSED)

MC760 Rev. 1.0 RESIDENTIAL HORIZONTAL CLADDING

Sheet C 18 / 20 Date JAN 2023 Scale 1:2 Reference RHMC760

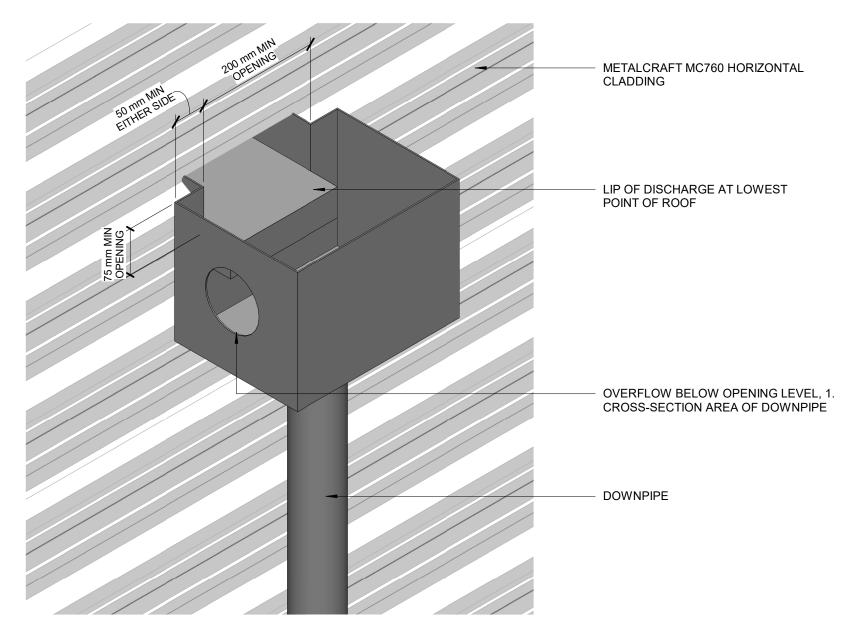




DISCLAIMER:
All details are to be used for indicative purposes only and the designer should consult both the MRM code of practice version 3.0 / 2022, E2 and all other relevant building codes
Details of the supporting mechanisms are indicative only. Compliance of the supporting mechanisms is the responsibility of the designer. Construction detail can vary for wall cladding. The underlay is detailed as a single line for simplicity and is indicative only. Building paper type and method of installation should comply with underlay manufacturers recommendations and NZBC regulations.

3D WINDOW FLASHINGS Rev. 1.0 RESIDENTIAL HORIZONTAL CLADDING

Sheet C 19 / 20 Date JAN 2023 Reference RHMC760 Scale





DISCLAIMER:
All details are to be used for indicative purposes only and the designer should consult both the MRM code of practice version 3.0 / 2022, E2 and all other relevant building codes
Details of the supporting mechanisms are indicative only. Compliance of the supporting mechanisms is the responsibility of the designer. Construction detail can vary for wall cladding. The underlay is detailed as a single line for simplicity and is indicative only. Building paper type and method of installation should comply with underlay manufacturers recommendations and NZBC regulations.

3D RAINWATER HEAD

RESIDENTIAL HORIZONTAL CLADDING MC760 Rev. 1.0

Sheet **C** 20 / 20 Date JAN 2023 Reference RHMC760 Scale