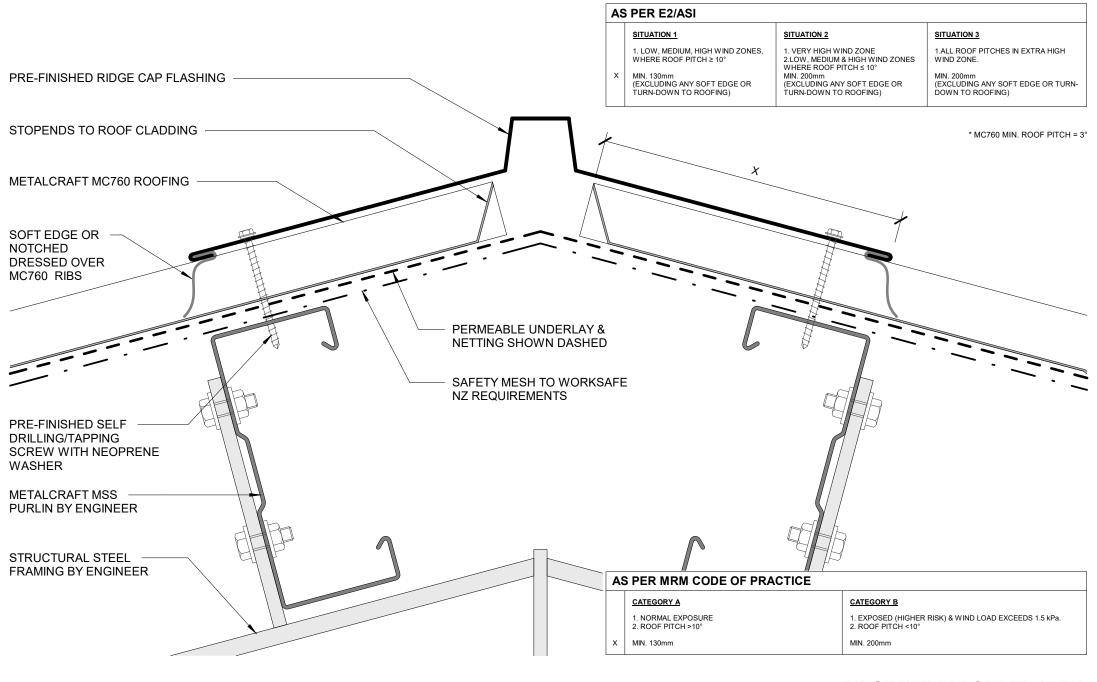
MC760

COMMERCIAL ROOFING

<u>DETAIL LIST</u>		Revision	<u>Date</u>
D 00 / 17	COVER SHEET		
D 01 / 17	RIDGE WITH PROFILED APEX	1.0	JAN 2023
D 02 / 17	RIDGE WITH NON PROFILED APEX	1.0	JAN 2023
D 03 / 17	SAWTOOTH RIDGE	1.0	JAN 2023
D 04 / 17	INTERNAL GUTTER	1.0	JAN 2023
D 05 / 17	FLUSH EAVE WITH PAN FIXED GUTTER	1.0	JAN 2023
D 06 / 17	FLUSH EAVE WITH EXTERNAL GUTTER BRACKET	1.0	JAN 2023
D 07 / 17	BARGE WITH PROFILED CLADDING	1.0	JAN 2023
D 08 / 17	BARGE OVERHANG	1.0	JAN 2023
D 09 / 17	PARAPET WITH TRANSVERSE APRON	1.0	JAN 2023
D 10 / 17	TRANSVERSE APRON	1.0	JAN 2023
D 11 / 17	PARALLEL APRON	1.0	JAN 2023
D 12 / 17	PARALLEL HIDDEN GUTTER	1.0	JAN 2023
D 13 / 17	PARALLEL HIDDEN GUTTER (2 PART FLASHING)	1.0	JAN 2023
D 14 / 17	ROOF STEP	1.0	JAN 2023
D 15 / 17	TRANSLUCENT SHEETS - LONG SECTION	1.0	JAN 2023
D 16 / 17	TRANSLUCENT SHEETS - CROSS	1.0	JAN 2023
D 17 / 17	3D TRANSLUCENT SHEETS	1.0	JAN 2023







DISCLAIMER:

All details are to be used for indicative purposes only and the designer should consult both the MRM code of practice version 3.0 / 2022, E2 and all other relevant building codes

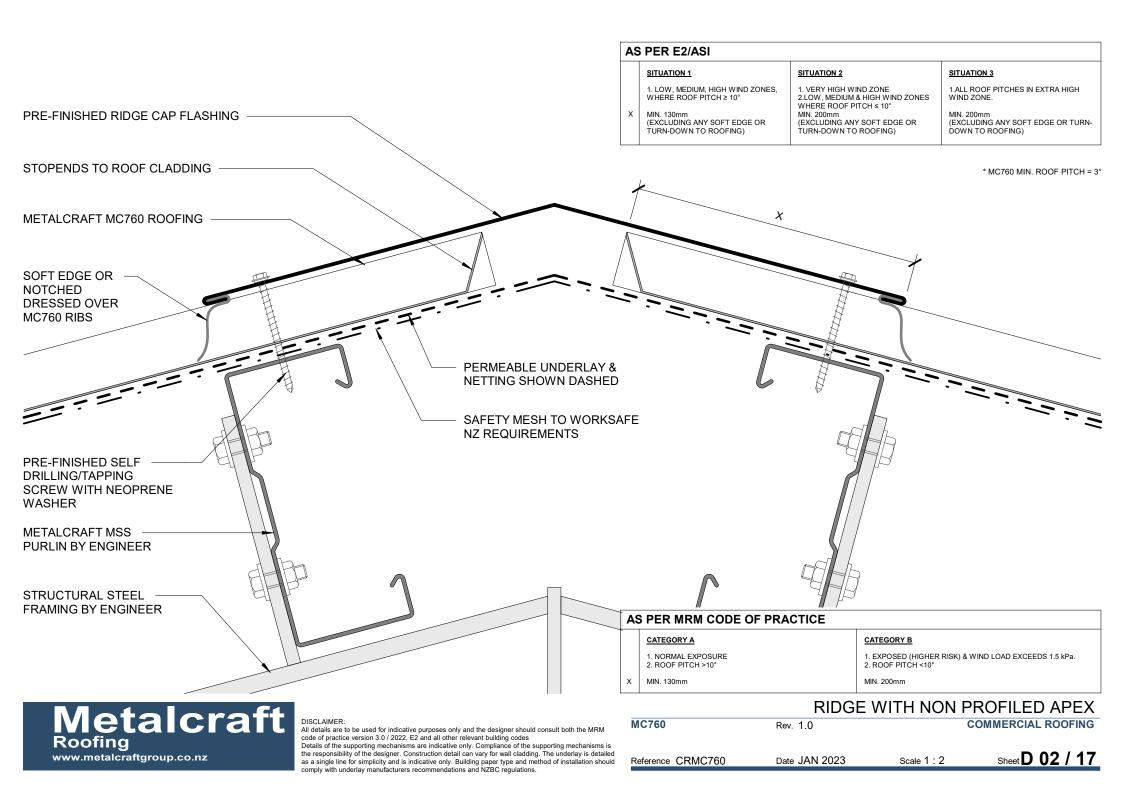
Details of the supporting mechanisms are indicative only. Compliance of the supporting mechanisms is the responsibility of the designer. Construction detail can vary for wall cladding. The underlay is detailed as a single line for simplicity and is indicative only. Building paper type and method of installation should comply with underlay manufacturers recommendations and NZBC regulations.

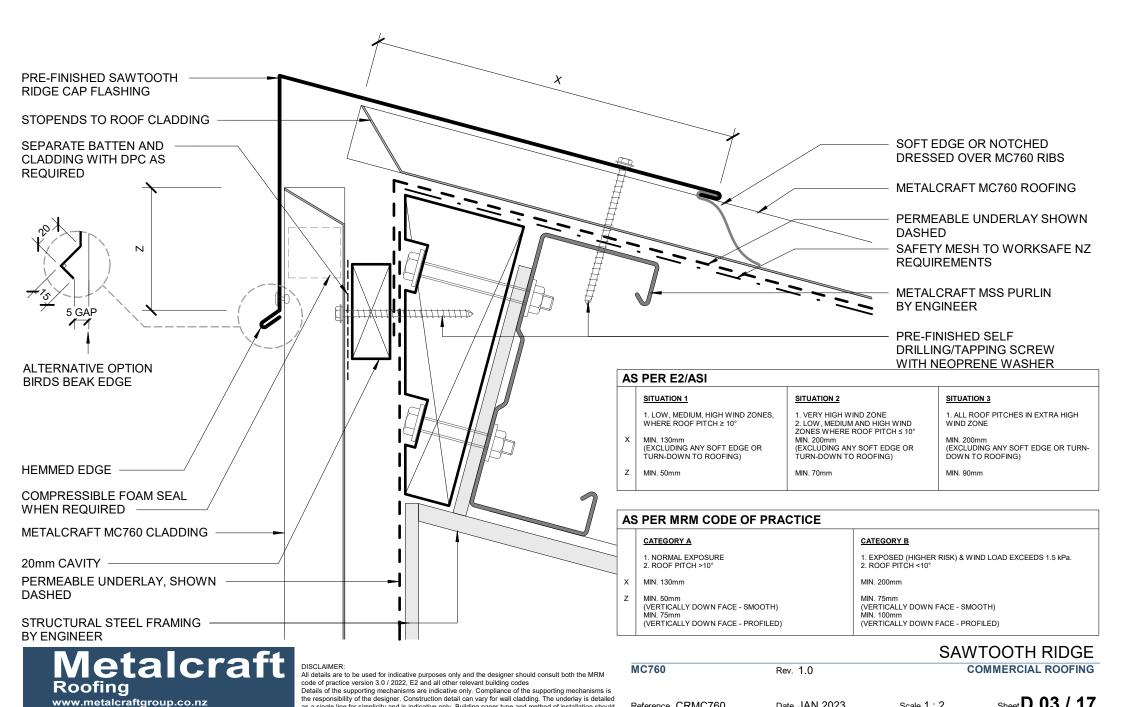
RIDGE WITH PROFILED APEX

MC760 Rev. 1.0 **COMMERCIAL ROOFING**

Date JAN 2023 Reference CRMC760

Sheet **D** 01 / 17 Scale 1:2

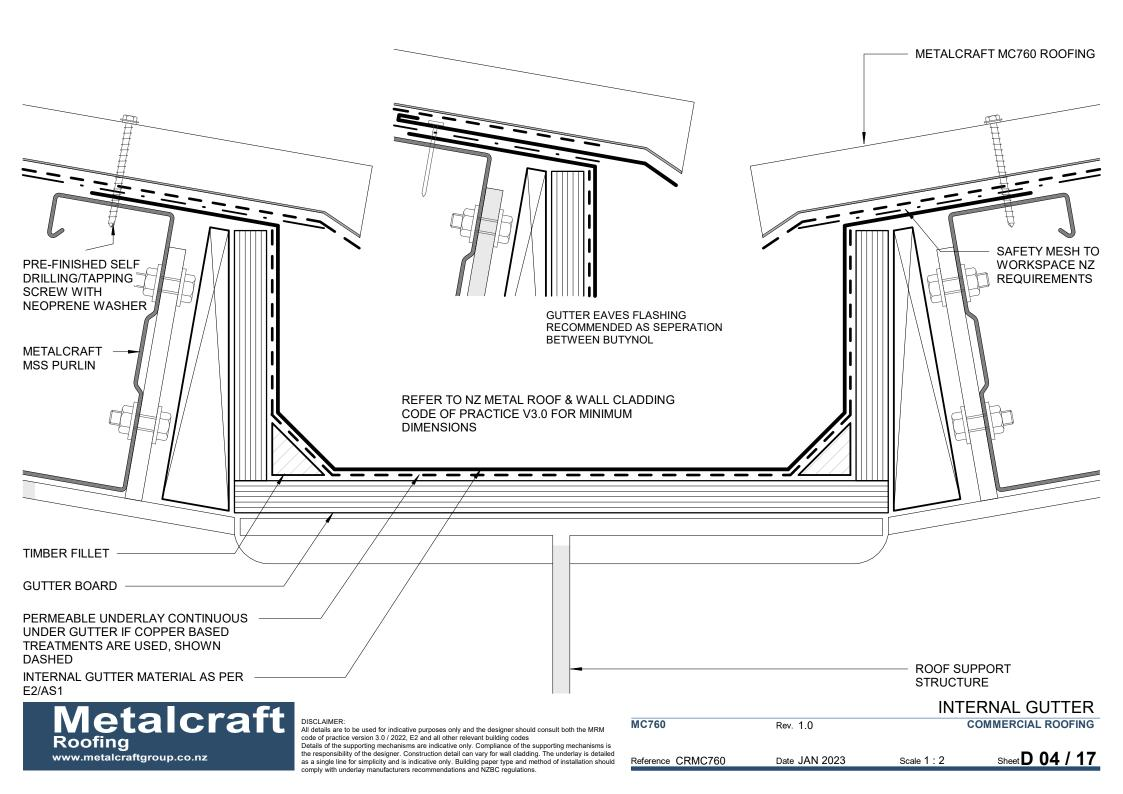


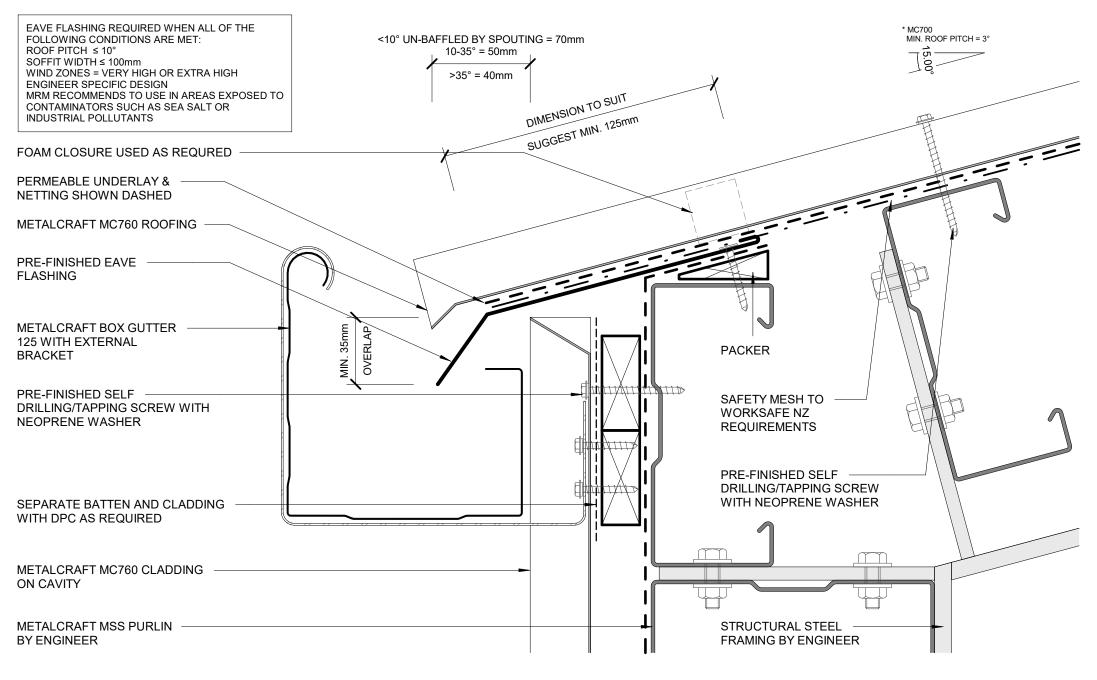


as a single line for simplicity and is indicative only. Building paper type and method of installation should

comply with underlay manufacturers recommendations and NZBC regulations.

Sheet **D** 03 / 17 Date JAN 2023 Reference CRMC760 Scale 1:2





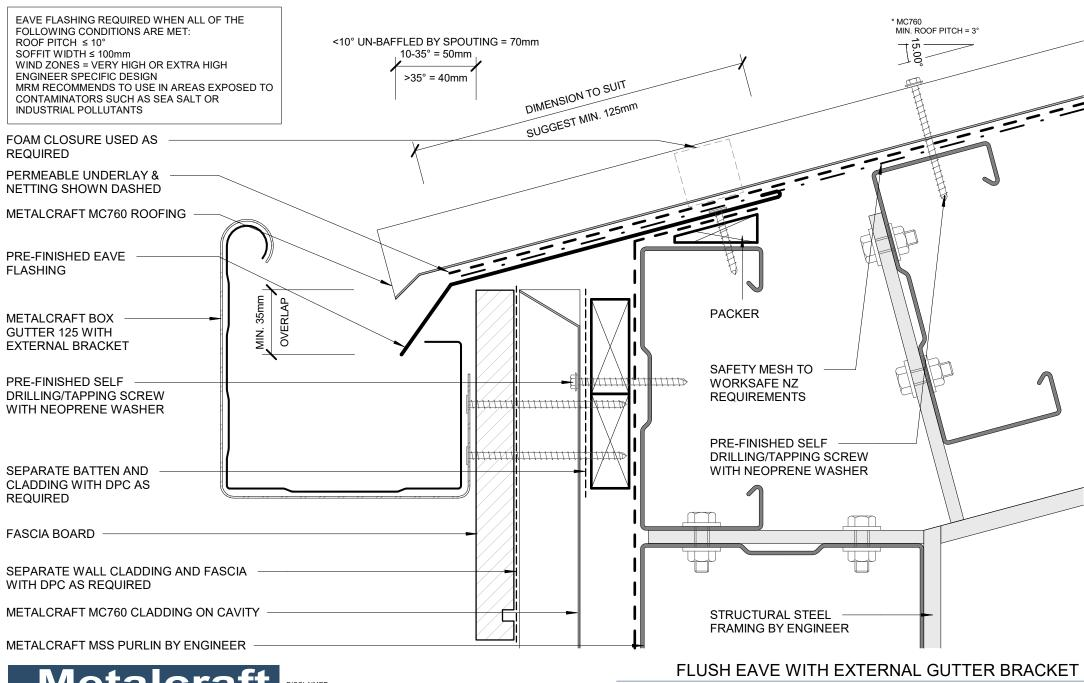


DISCLAIMER:
All details are to be used for indicative purposes only and the designer should consult both the MRM code of practice version 3.0 / 2022, E2 and all other relevant building codes
Details of the supporting mechanisms are indicative only. Compliance of the supporting mechanisms is the responsibility of the designer. Construction detail can vary for wall cladding. The underlay is detailed as a single line for simplicity and is indicative only. Building paper type and method of installation should comply with underlay manufacturers recommendations and NZBC regulations.

FLUSH EAVE WITH PAN FIXED GUTTER

MC760 Rev. 1.0 **COMMERCIAL ROOFING**

Sheet **D** 05 / 17 Date JAN 2023 Scale 1:2 Reference CRMC760



Metalcraft www.metalcraftgroup.co.nz

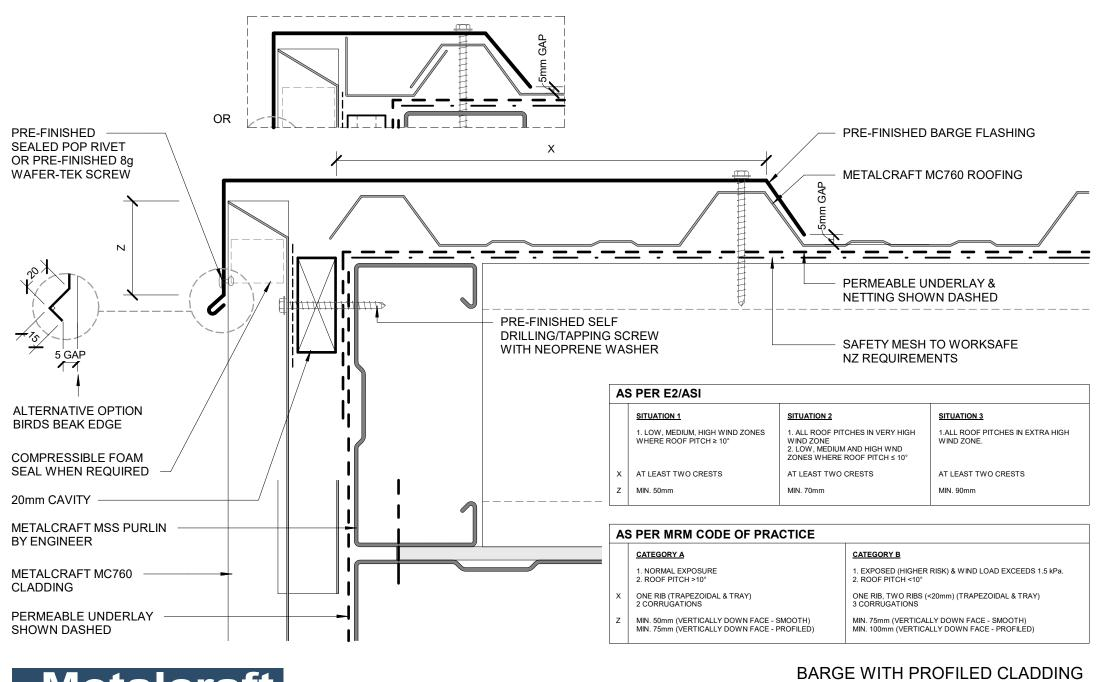
DISCLAIMER:
All details are to be used for indicative purposes only and the designer should consult both the MRM code of practice version 3.0 / 2022, E2 and all other relevant building codes
Details of the supporting mechanisms is indicative only. Compliance of the supporting mechanisms is

the responsibility of the designer. Construction detail can vary for wall cladding. The underlay is detailed as a single line for simplicity and is indicative only. Building paper type and method of installation should comply with underlay manufacturers recommendations and NZBC regulations.

MC760 **COMMERCIAL ROOFING** Rev. 1.0

Date JAN 2023 Scale 1:2 Reference CRMC760

Sheet **D** 06 / 17



Metalcraft Roofing www.metalcraftgroup.co.nz

DISCLAIMER:
All details are to be used for indicative purposes only and the designer should consult both the MRM code of practice version 3.0 / 2022, E2 and all other relevant building codes

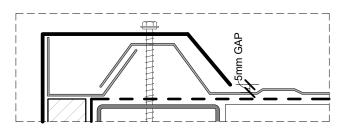
Details of the supporting mechanisms are indicative only. Compliance of the supporting mechanisms is the responsibility of the designer. Construction detail can vary for wall cladding. The underlay is detailed as a single line for simplicity and is indicative only. Building paper type and method of installation should comply with underlay manufacturers recommendations and NZBC regulations.

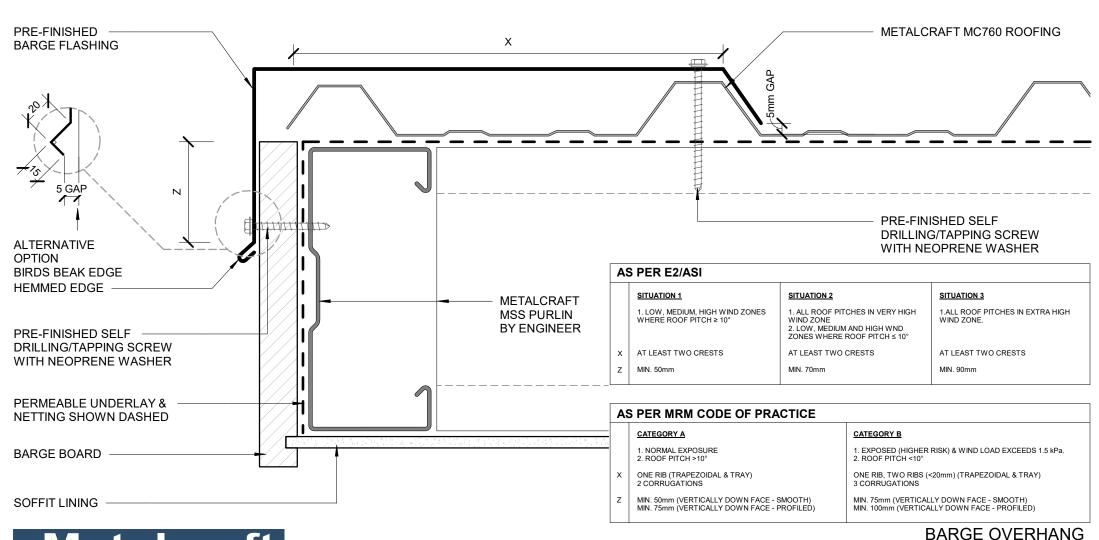
MC760 Rev. 1.0 **COMMERCIAL ROOFING**

Date JAN 2023 Reference CRMC760

Scale 1:2

Sheet **D** 07 / 17





Metalcraft Roofing www.metalcraftgroup.co.nz

DISCLAIMER:
All details are to be used for indicative purposes only and the designer should consult both the MRM code of practice version 3.0 / 2022, E2 and all other relevant building codes

Details of the supporting mechanisms are indicative only. Compliance of the supporting mechanisms is the responsibility of the designer. Construction detail can vary for wall cladding. The underlay is detailed as a single line for simplicity and is indicative only. Building paper type and method of installation should comply with underlay manufacturers recommendations and NZBC regulations.

MC760

COMMERCIAL ROOFING

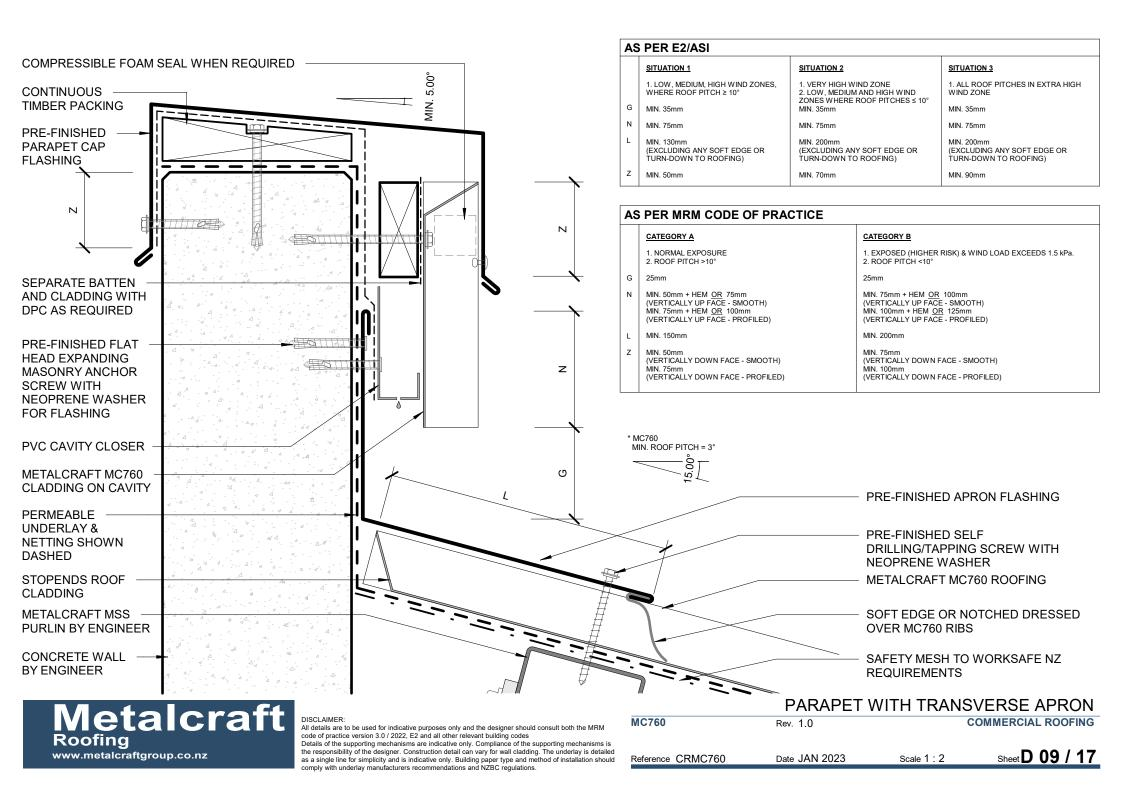
Reference CRMC760

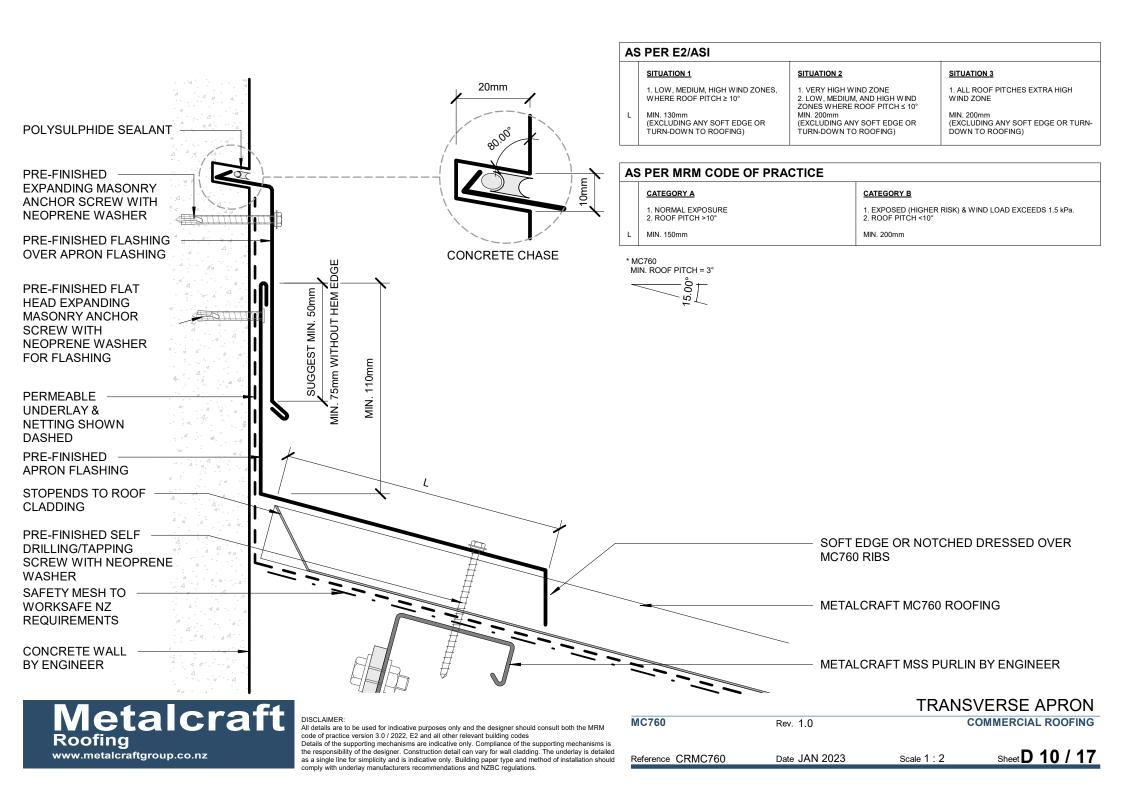
Sheet **D** 08 / 17

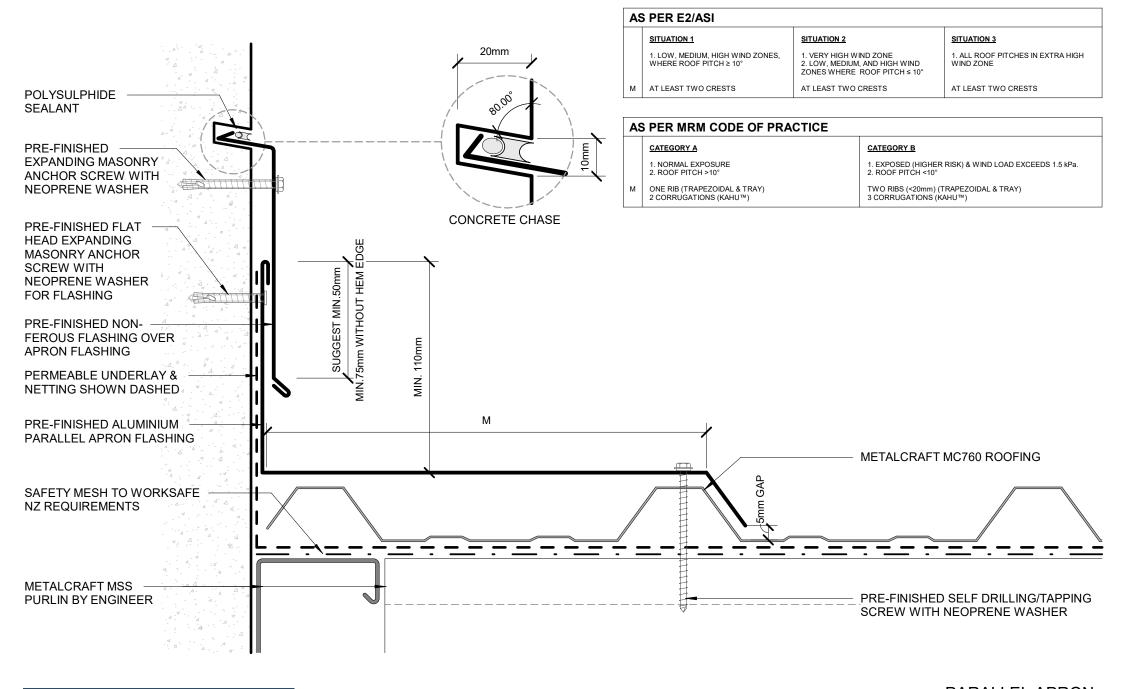
Date JAN 2023

Rev. 1.0

Scale 1:2









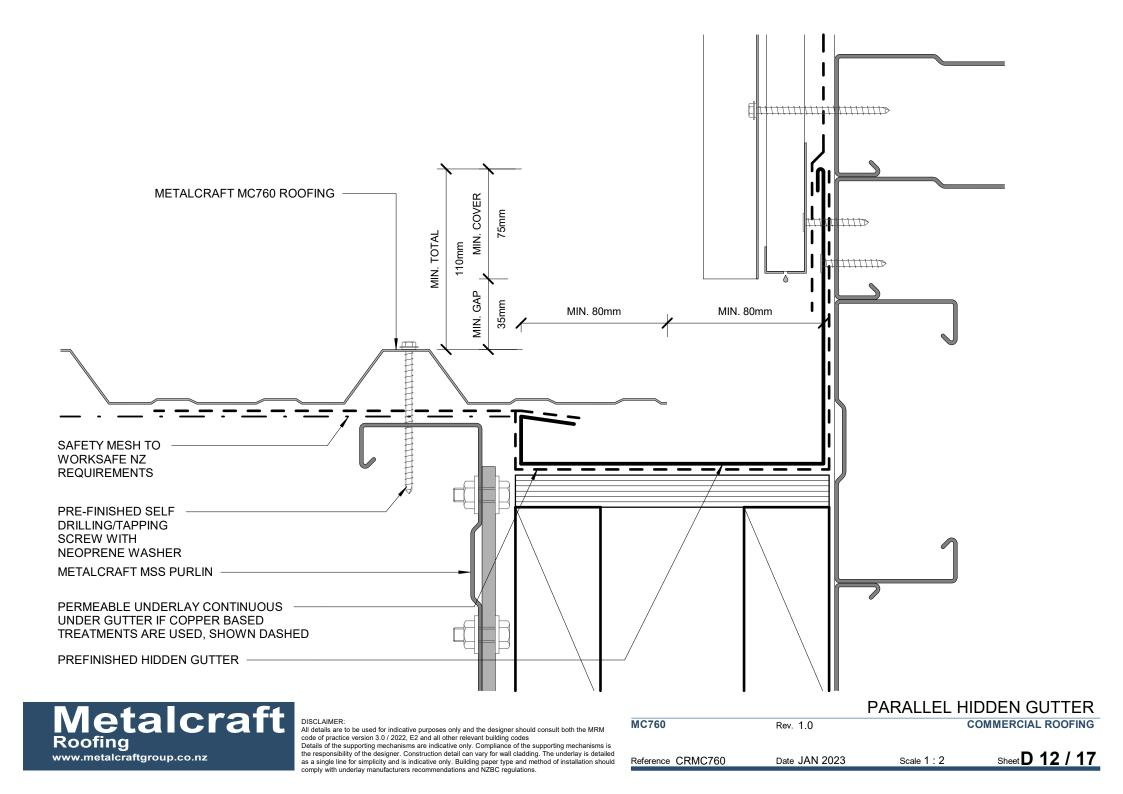
DISCLAIMER:
All details are to be used for indicative purposes only and the designer should consult both the MRM code of practice version 3.0 / 2022, E2 and all other relevant building codes
Details of the supporting mechanisms is indicative only. Compliance of the supporting mechanisms is

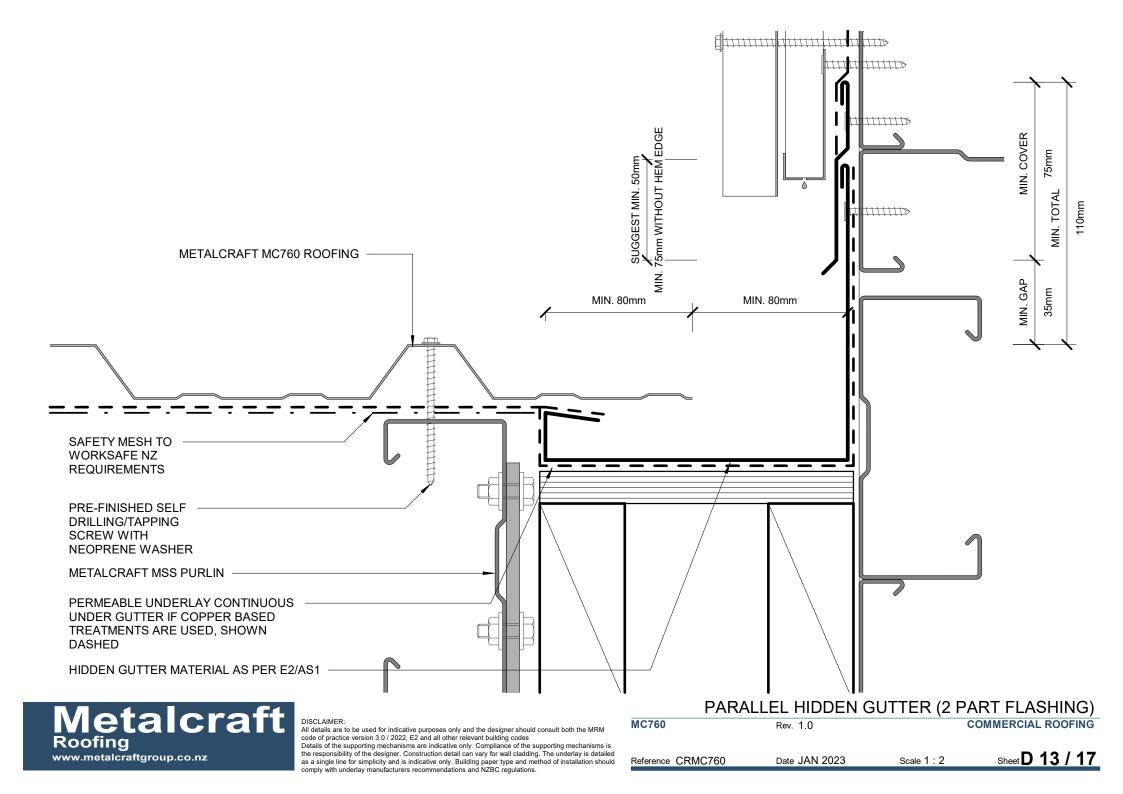
the responsibility of the designer. Construction detail can vary for wall cladding. The underlay is detailed as a single line for simplicity and is indicative only. Building paper type and method of installation should comply with underlay manufacturers recommendations and NZBC regulations.

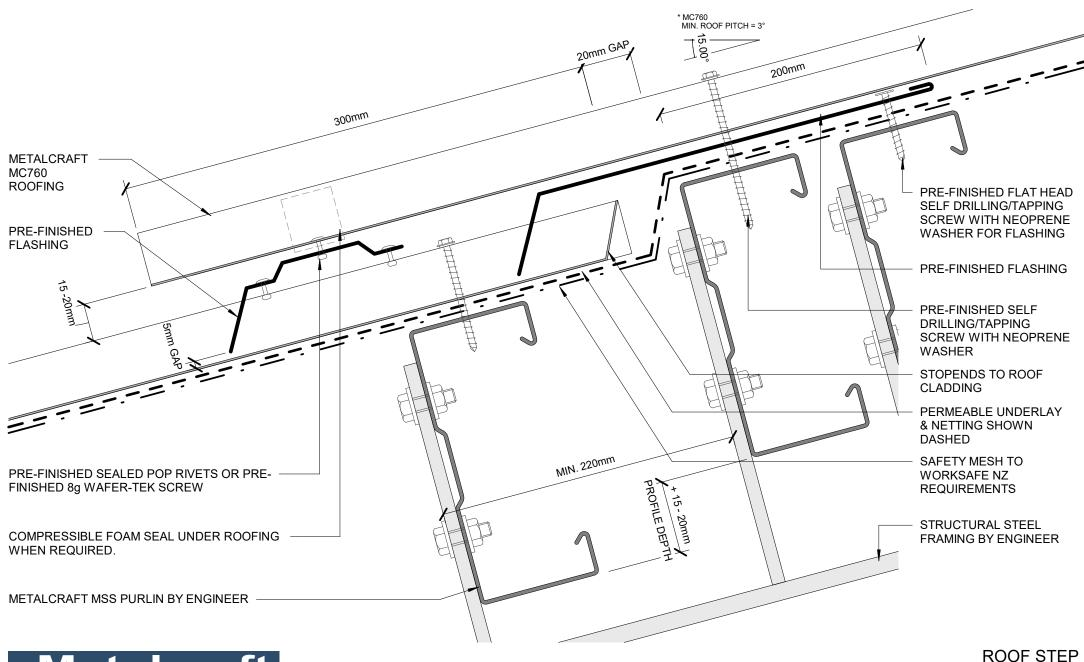
PARALLEL APRON

MC760 **COMMERCIAL ROOFING** Rev. 1.0

Sheet **D** 11 / 17 Date JAN 2023 Scale 1:2 Reference CRMC760







Metalcraft www.metalcraftgroup.co.nz

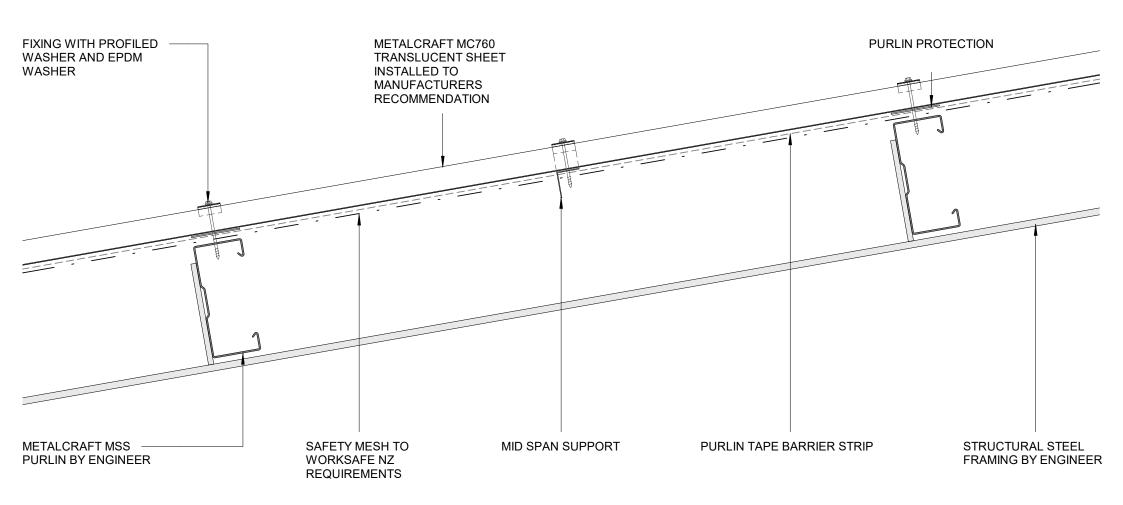
DISCLAIMER:
All details are to be used for indicative purposes only and the designer should consult both the MRM code of practice version 3.0 / 2022, E2 and all other relevant building codes
Details of the supporting mechanisms are indicative only. Compliance of the supporting mechanisms is the responsibility of the designer. Construction detail can vary for wall cladding. The underlay is detailed as a single line for simplicity and is indicative only. Building paper type and method of installation should comply with underlay manufacturers recommendations and NZBC regulations.

MC760 Rev. 1.0 **COMMERCIAL ROOFING**

Reference CRMC760

Date JAN 2023

Sheet **D 14 / 17** Scale 1:2



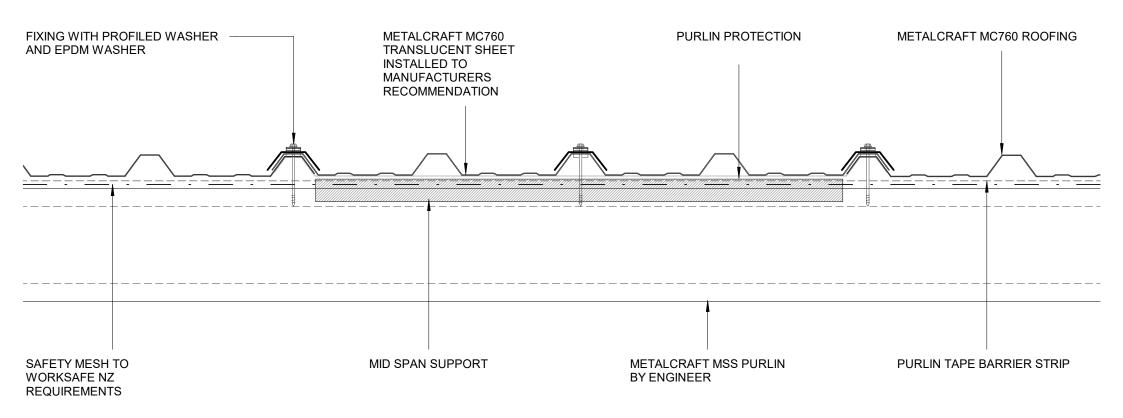


DISCLAIMER:
All details are to be used for indicative purposes only and the designer should consult both the MRM code of practice version 3.0 / 2022, E2 and all other relevant building codes
Details of the supporting mechanisms are indicative only. Compliance of the supporting mechanisms is the responsibility of the designer. Construction detail can vary for wall cladding. The underlay is detailed as a single line for simplicity and is indicative only. Building paper type and method of installation should comply with underlay manufacturers recommendations and NZBC regulations.

TRANSLUCENT SHEETS - LONG SECTION

MC760 Rev. 1.0 **COMMERCIAL ROOFING**

Sheet **D** 15 / 17 Date JAN 2023 Reference CRMC760 Scale 1:5





DISCLAIMER:
All details are to be used for indicative purposes only and the designer should consult both the MRM code of practice version 3.0 / 2022, E2 and all other relevant building codes Details of the supporting mechanisms are indicative only. Compliance of the supporting mechanisms is the responsibility of the designer. Construction detail can vary for wall cladding. The underlay is detailed as a single line for simplicity and is indicative only. Building paper type and method of installation should comply with underlay manufacturers recommendations and NZBC regulations.

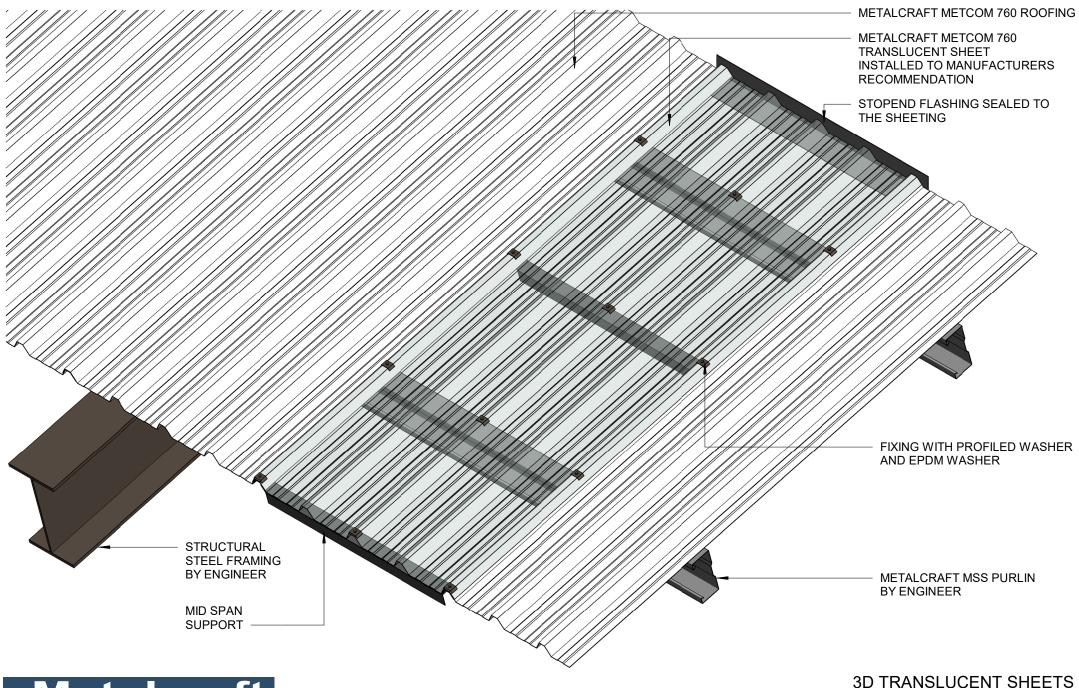
TRANSLUCENT SHEETS - CROSS

MC760 Rev. 1.0 **COMMERCIAL ROOFING**

Date JAN 2023 Reference CRMC760

Scale 1:5

Sheet **D** 16 / 17



Metalcraft Roofing www.metalcraftgroup.co.nz

DISCLAIMER:
All details are to be used for indicative purposes only and the designer should consult both the MRM code of practice version 3.0 / 2022, E2 and all other relevant building codes
Details of the supporting mechanisms are indicative only. Compliance of the supporting mechanisms is the responsibility of the designer. Construction detail can vary for wall cladding. The underlay is detailed as a single line for simplicity and is indicative only. Building paper type and method of installation should comply with underlay manufacturers recommendations and NZBC regulations.

MC760 **COMMERCIAL ROOFING** Rev. 1.0

Sheet **D** 17 / 17 Date JAN 2023 Reference CRMC760