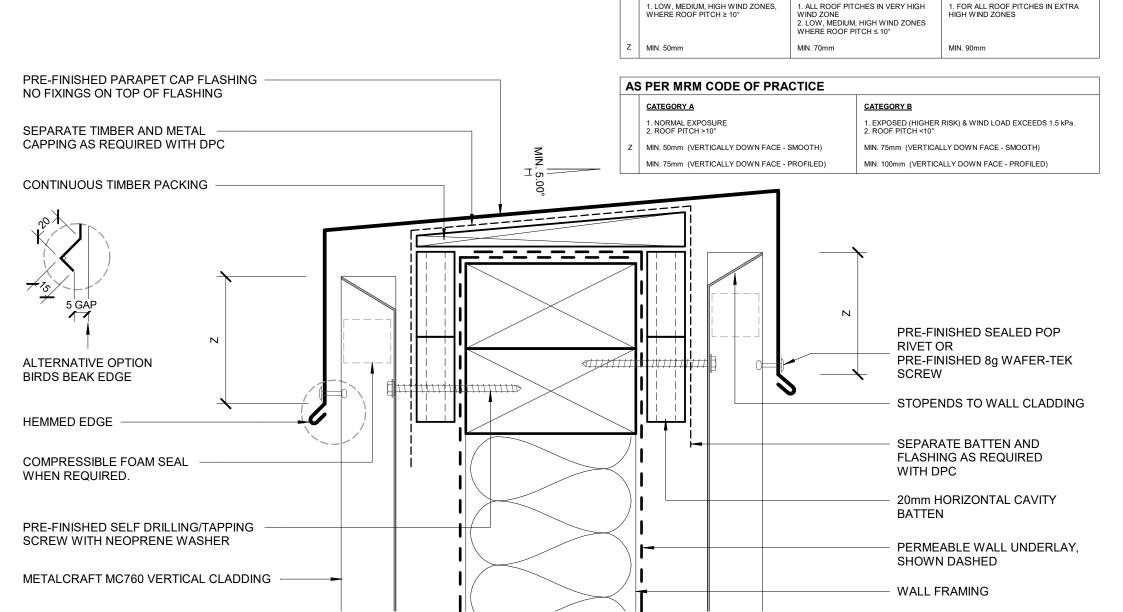
## **RESIDENTIAL VERTICAL CLADDING**

<b>DETAIL LIST</b>		Revision	<u>Date</u>
B 00 / 18	COVER SHEET		
B 01 / 18	PARAPET AND BALUSTRADE CAPPING	1.0	<b>JAN 2023</b>
B 02 / 18	SCUPPER W/ RAINWATER HEAD	1.0	<b>JAN 2023</b>
B 03 / 18	SOFFIT	1.0	<b>JAN 2023</b>
B 04 / 18	WINDOW HEAD	1.0	<b>JAN 2023</b>
B 05 / 18	WINDOW SILL	1.0	<b>JAN 2023</b>
B 06 / 18	WINDOW JAMB	1.0	<b>JAN 2023</b>
B 07 / 18	METERBOX HEAD	1.0	<b>JAN 2023</b>
B 08 / 18	METERBOX SILL	1.0	<b>JAN 2023</b>
B 09 / 18	METERBOX JAMB	1.0	<b>JAN 2023</b>
B 10 / 18	INTERNAL CORNER	1.0	<b>JAN 2023</b>
B 11 / 18	EXTERNAL CORNER	1.0	<b>JAN 2023</b>
B 12 / 18	SOAKER FLASHING	1.0	<b>JAN 2023</b>
B 13 / 18	CHANGE IN CLADDING	1.0	<b>JAN 2023</b>
B 14 / 18	CLADDING ABUTMENT	1.0	<b>JAN 2023</b>
B 15 / 18	BOTTOM OF CLADDING (FLUSH)	1.0	<b>JAN 2023</b>
B 16 / 18	BOTTOM OF CLADDING (RECESSED)	1.0	<b>JAN 2023</b>
B 17 / 18	3D WINDOW FLASHINGS	1.0	<b>JAN 2023</b>
B 18 / 18	3D RAINWATER HEAD	1.0	<b>JAN 2023</b>





AS PER E2/ASI SITUATION 1

SITUATION 2

SITUATION 3



DISCLAIMER:
All details are to be used for indicative purposes only and the designer should consult both the MRM code of practice version 3.0 / 2022, E2 and all other relevant building codes

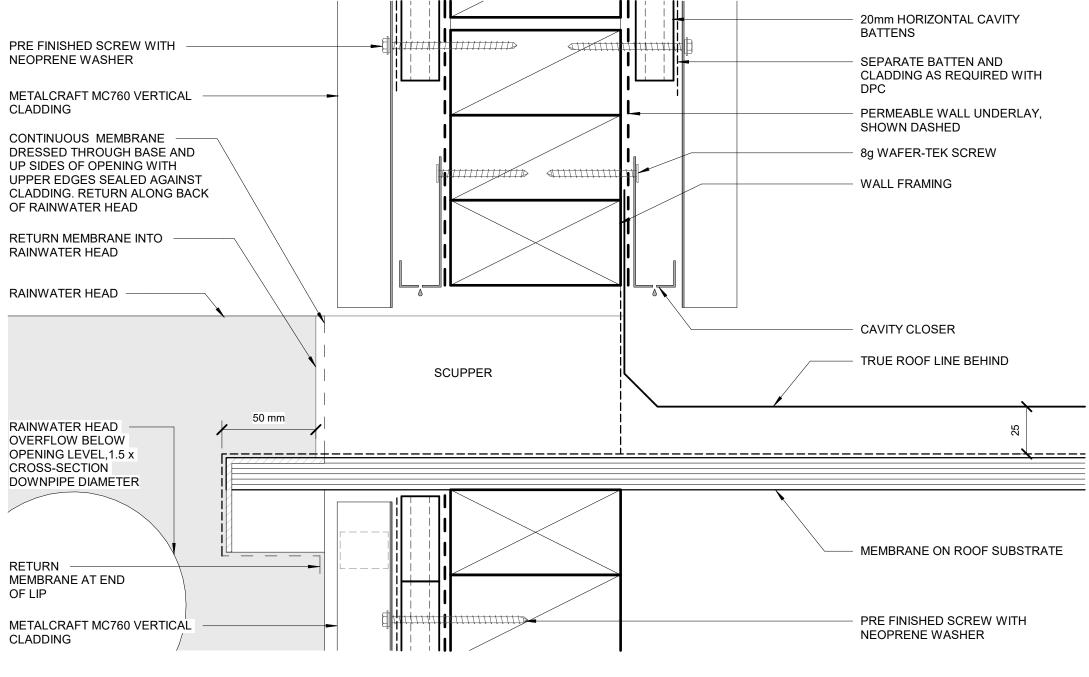
Details of the supporting mechanisms are indicative only. Compliance of the supporting mechanisms is

the responsibility of the designer. Construction detail can vary for wall cladding. The underlay is detailed as a single line for simplicity and is indicative only. Building paper type and method of installation should comply with underlay manufacturers recommendations and NZBC regulations.

#### PARAPET AND BALUSTRADE CAPPING

**RESIDENTIAL VERTICAL CLADDING** MC760 Rev. 1.0

Sheet **B** 01 / 18 Date JAN 2023 Scale 1:2 Reference RVMC760



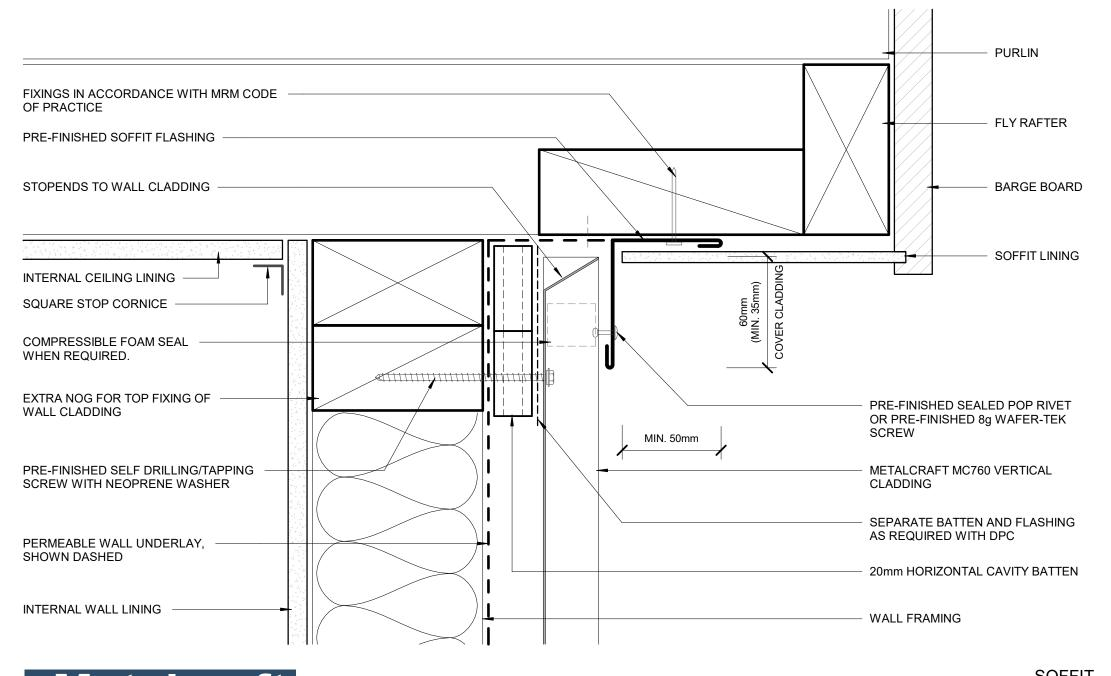


the responsibility of the designer. Construction detail can vary for wall cladding. The underlay is detailed as a single line for simplicity and is indicative only. Building paper type and method of installation should comply with underlay manufacturers recommendations and NZBC regulations.

SCUPPER W/ RAINWATER HEAD

MC760 Rev. 1.0 RESIDENTIAL VERTICAL CLADDING

Sheet **B** 02 / 18 Date JAN 2023 Scale 1:2 Reference RVMC760

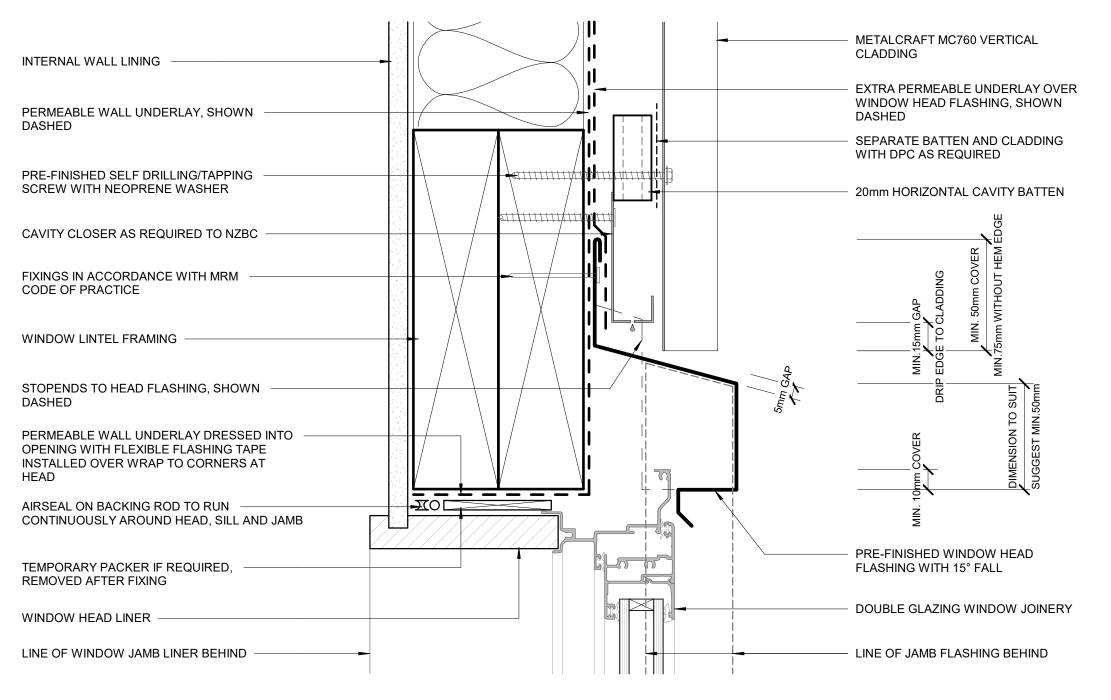




the responsibility of the designer. Construction detail can vary for wall cladding. The underlay is detailed as a single line for simplicity and is indicative only. Building paper type and method of installation should comply with underlay manufacturers recommendations and NZBC regulations.

		307711
MC760	Rev. 1.0	RESIDENTIAL VERTICAL CLADDING

Sheet **B** 03 / 18 Date JAN 2023 Scale 1:2 Reference RVMC760





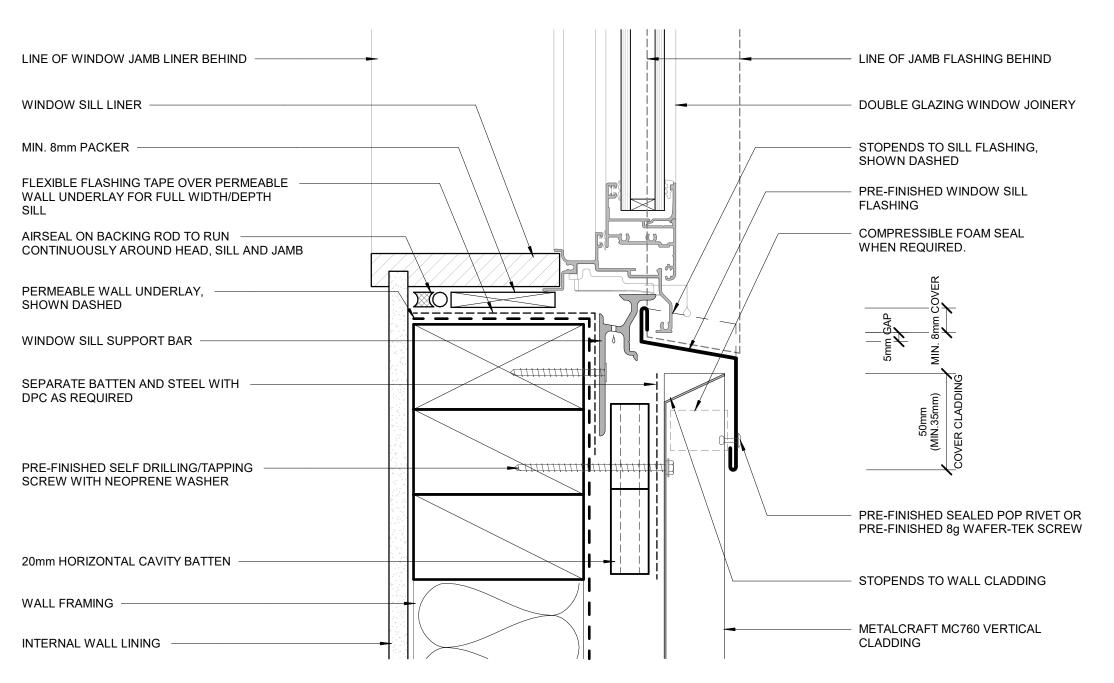
DISCLAIMER:
All details are to be used for indicative purposes only and the designer should consult both the MRM code of practice version 3.0 / 2022, E2 and all other relevant building codes

Details of the supporting mechanisms are indicative only. Compliance of the supporting mechanisms is

the responsibility of the designer. Construction detail can vary for wall cladding. The underlay is detailed as a single line for simplicity and is indicative only. Building paper type and method of installation should comply with underlay manufacturers recommendations and NZBC regulations.

WINDOW HEAD Rev. 1.0 RESIDENTIAL VERTICAL CLADDING

Sheet **B** 04 / 18 Date JAN 2023 Scale 1:2 Reference RVMC760



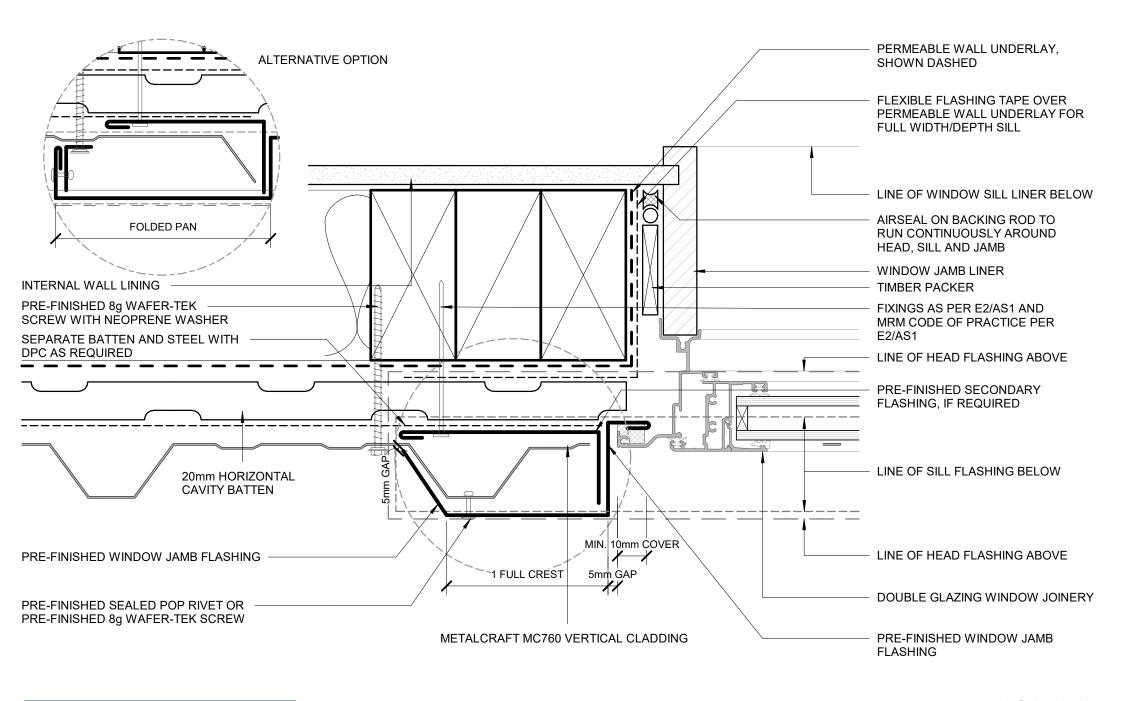
Reference RVMC760



DISCLAIMER:
All details are to be used for indicative purposes only and the designer should consult both the MRM code of practice version 3.0 / 2022, E2 and all other relevant building codes Details of the supporting mechanisms are indicative only. Compliance of the supporting mechanisms is the responsibility of the designer. Construction detail can vary for wall cladding. The underlay is detailed as a single line for simplicity and is indicative only. Building paper type and method of installation should comply with underlay manufacturers recommendations and NZBC regulations.

WINDOW SILL Rev. 1.0 RESIDENTIAL VERTICAL CLADDING

Sheet **B** 05 / 18 Date JAN 2023 Scale 1:2



Reference RVMC760

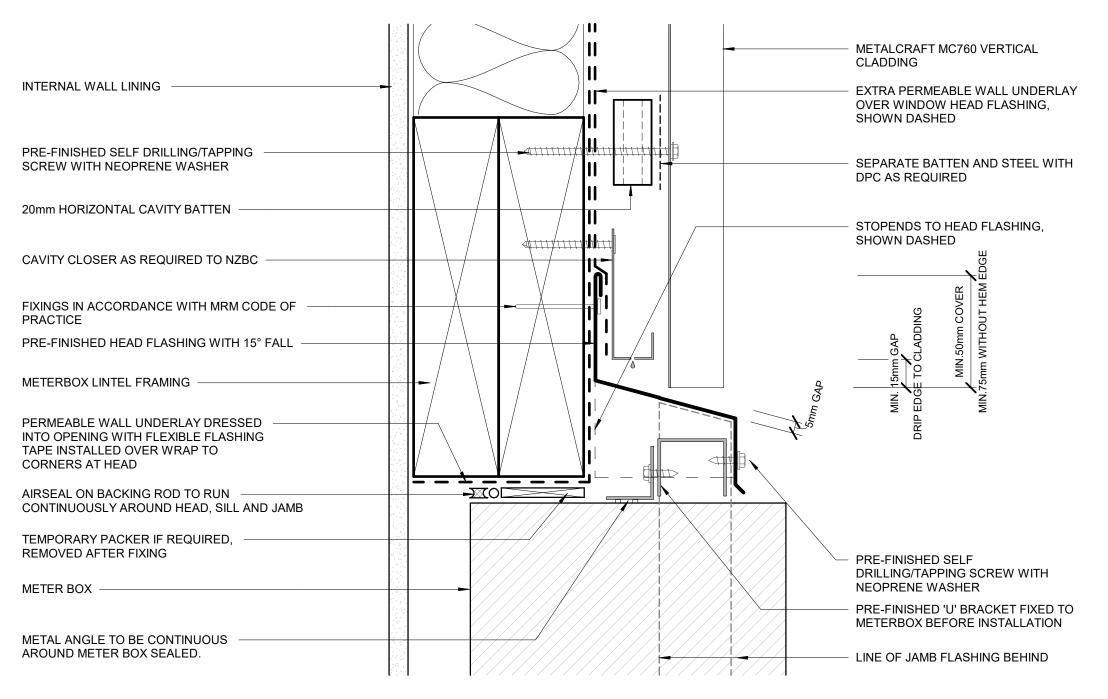


DISCLAIMER:
All details are to be used for indicative purposes only and the designer should consult both the MRM code of practice version 3.0 / 2022, E2 and all other relevant building codes

Details of the supporting mechanisms are indicative only. Compliance of the supporting mechanisms is the responsibility of the designer. Construction detail can vary for wall cladding. The underlay is detailed as a single line for simplicity and is indicative only. Building paper type and method of installation should comply with underlay manufacturers recommendations and NZBC regulations.

WINDOW JAMB Rev. 1.0 RESIDENTIAL VERTICAL CLADDING

Sheet **B** 06 / 18 Date JAN 2023 Scale 1:2



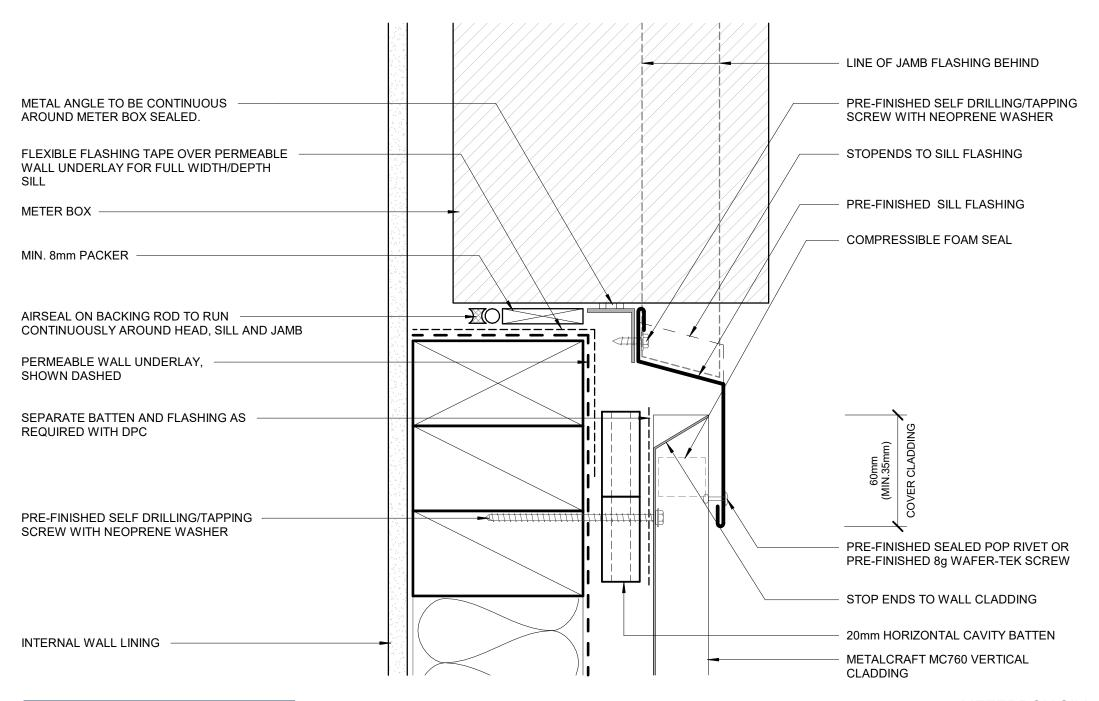


the responsibility of the designer. Construction detail can vary for wall cladding. The underlay is detailed as a single line for simplicity and is indicative only. Building paper type and method of installation should comply with underlay manufacturers recommendations and NZBC regulations.

METERBOX HEAD

MC760 Rev. 1.0 RESIDENTIAL VERTICAL CLADDING

Sheet **B** 07 / 18 Date JAN 2023 Scale 1:2 Reference RVMC760



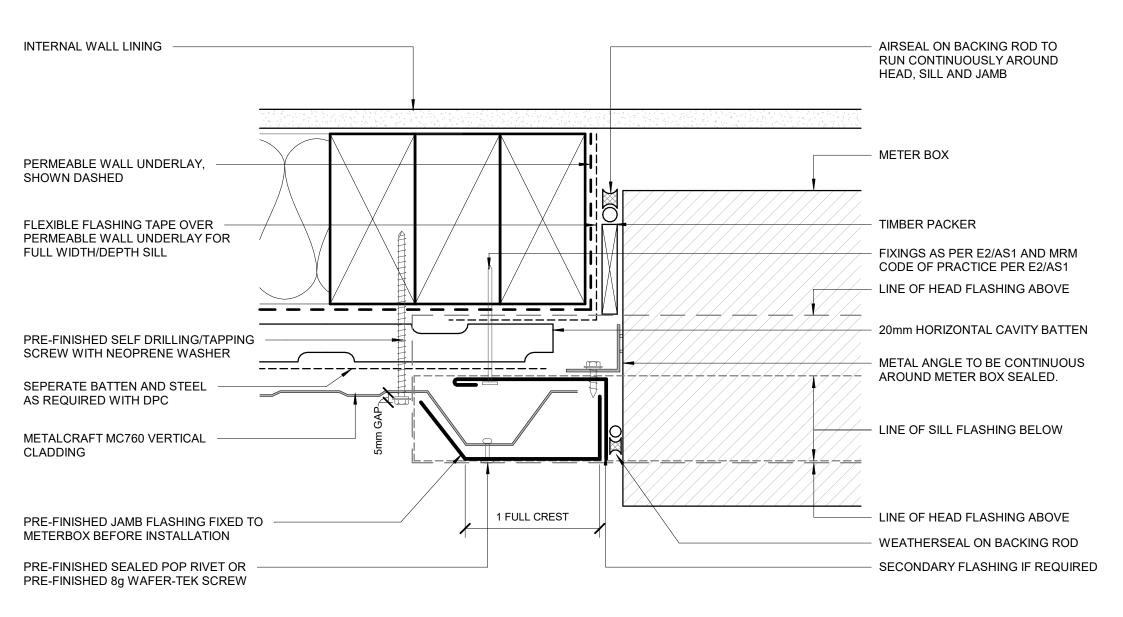


DISCLAIMER:

All details are to be used for indicative purposes only and the designer should consult both the MRM code of practice version 3.0 / 2022, E2 and all other relevant building codes Details of the supporting mechanisms are indicative only. Compliance of the supporting mechanisms is the responsibility of the designer. Construction detail can vary for wall cladding. The underlay is detailed as a single line for simplicity and is indicative only. Building paper type and method of installation should comply with underlay manufacturers recommendations and NZBC regulations.

**METERBOX SILL** Rev. 1.0 RESIDENTIAL VERTICAL CLADDING

Sheet **B** 08 / 18 Date JAN 2023 Scale 1:2 Reference RVMC760





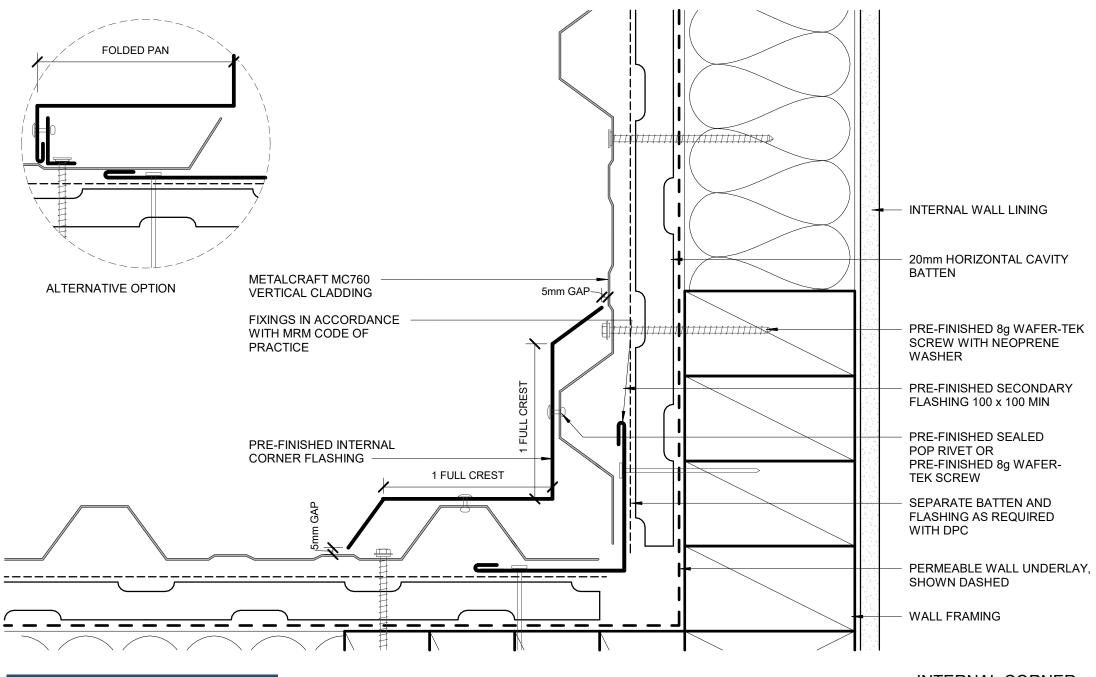
DISCLAIMER:

All details are to be used for indicative purposes only and the designer should consult both the MRM code of practice version 3.0 / 2022, E2 and all other relevant building codes

Details of the supporting mechanisms are indicative only. Compliance of the supporting mechanisms is the responsibility of the designer. Construction detail can vary for wall cladding. The underlay is detailed as a single line for simplicity and is indicative only. Building paper type and method of installation should comply with underlay manufacturers recommendations and NZBC regulations.

METERBOX JAMB
Rev. 1,0 RESIDENTIAL VERTICAL CLADDING

Reference RVMC760 Date JAN 2023 Scale 1 : 2 Sheet **B 09 / 18** 





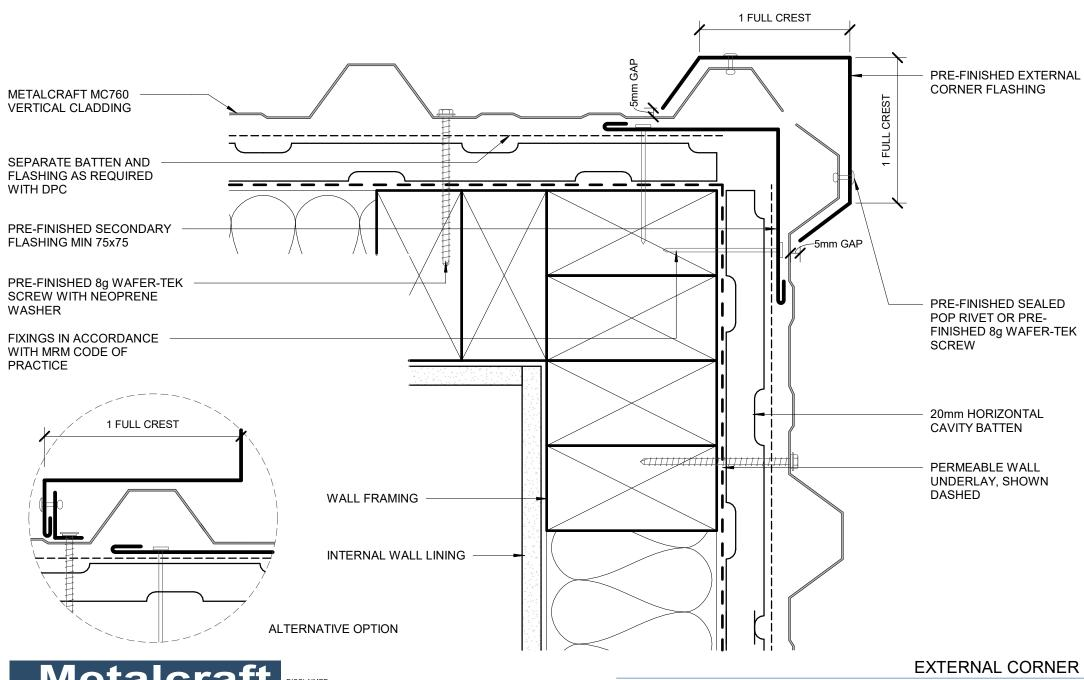
DISCLAIMER:

All details are to be used for indicative purposes only and the designer should consult both the MRM code of practice version 3.0 / 2022, E2 and all other relevant building codes

Details of the supporting mechanisms are indicative only. Compliance of the supporting mechanisms is the responsibility of the designer. Construction detail can vary for wall cladding. The underlay is detailed as a single line for simplicity and is indicative only. Building paper type and method of installation should comply with underlay manufacturers recommendations and NZBC regulations.

INTERNAL CORNER Rev. 1.0 RESIDENTIAL VERTICAL CLADDING

Sheet **B** 10 / 18 Date JAN 2023 Reference RVMC760 Scale 1:2



Metalcraft www.metalcraftgroup.co.nz

DISCLAIMER:
All details are to be used for indicative purposes only and the designer should consult both the MRM code of practice version 3.0 / 2022, E2 and all other relevant building codes

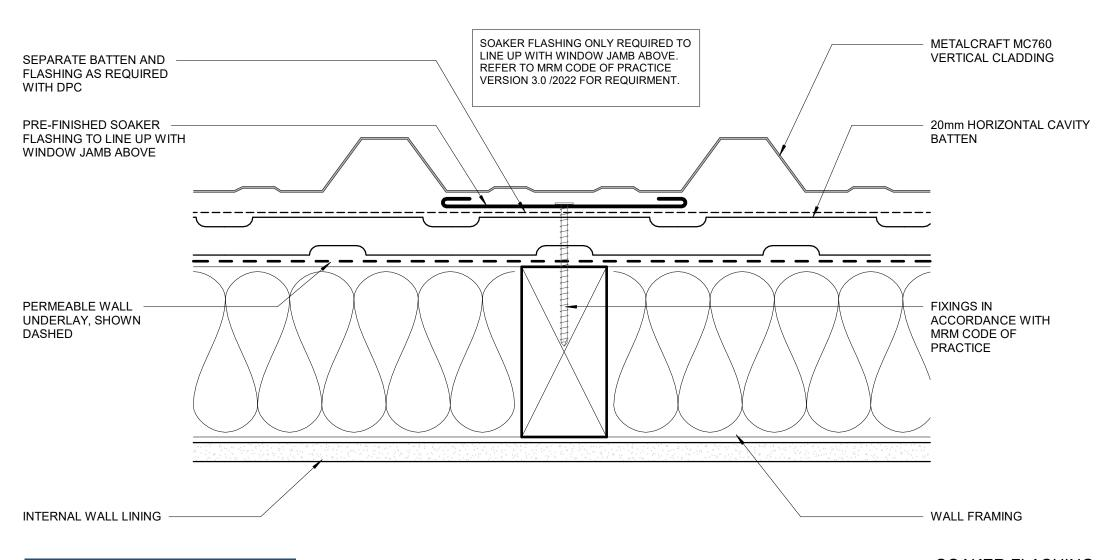
Details of the supporting mechanisms are indicative only. Compliance of the supporting mechanisms is

the responsibility of the designer. Construction detail can vary for wall cladding. The underlay is detailed as a single line for simplicity and is indicative only. Building paper type and method of installation should comply with underlay manufacturers recommendations and NZBC regulations.

MC760 Rev. 1.0 RESIDENTIAL VERTICAL CLADDING

Date JAN 2023 Reference RVMC760

Sheet **B** 11 / 18 Scale 1:2



Metalcraft www.metalcraftgroup.co.nz

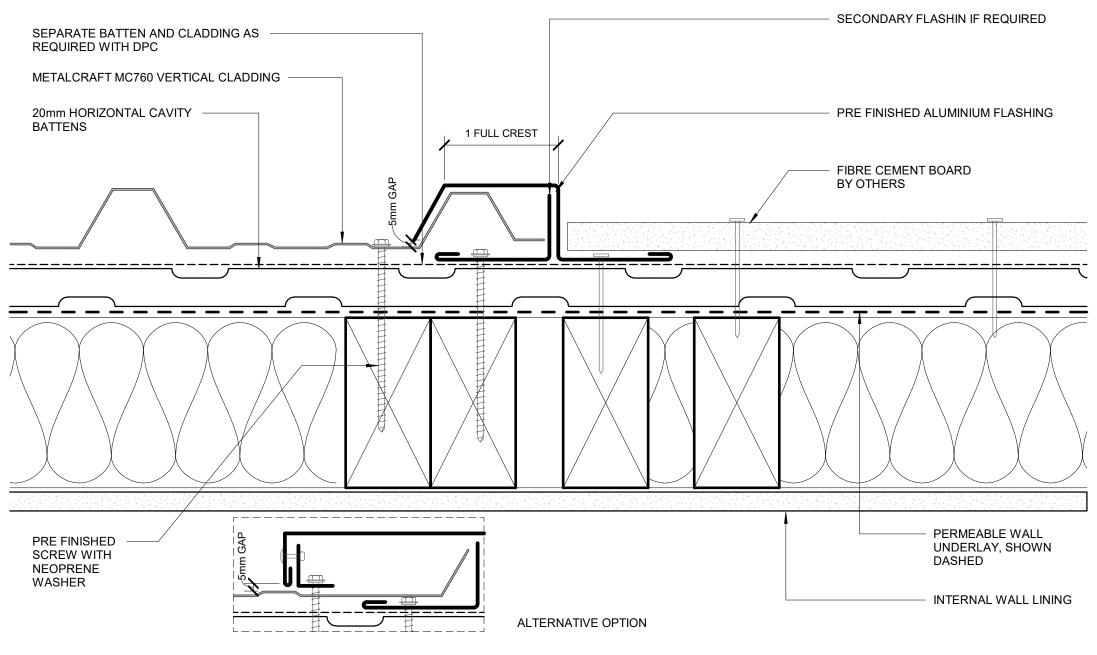
DISCLAIMER:
All details are to be used for indicative purposes only and the designer should consult both the MRM code of practice version 3.0 / 2022, E2 and all other relevant building codes

Details of the supporting mechanisms is indicative only. Compliance of the supporting mechanisms is

the responsibility of the designer. Construction detail can vary for wall cladding. The underlay is detailed as a single line for simplicity and is indicative only. Building paper type and method of installation should comply with underlay manufacturers recommendations and NZBC regulations.

SOAKER FLASHING Rev. 1.0 RESIDENTIAL VERTICAL CLADDING

Sheet **B 12 / 18** Date JAN 2023 Reference RVMC760 Scale 1:2



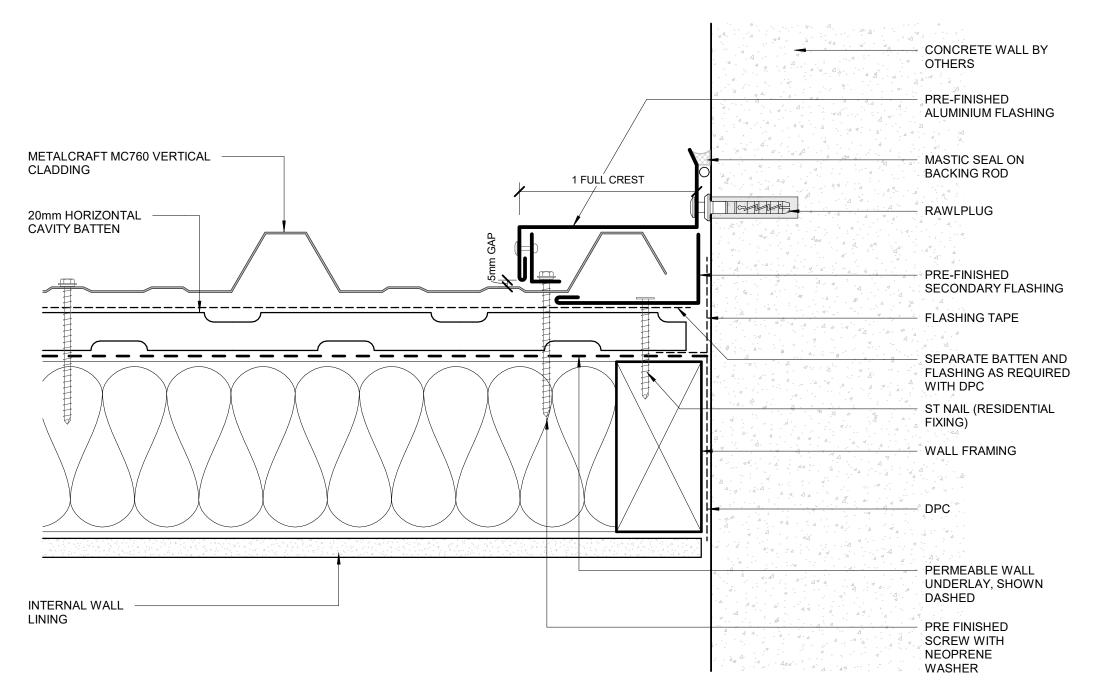


DISCLAIMER:
All details are to be used for indicative purposes only and the designer should consult both the MRM code of practice version 3.0 / 2022, E2 and all other relevant building codes
Details of the supporting mechanisms are indicative only. Compliance of the supporting mechanisms is the responsibility of the designer. Construction detail can vary for wall cladding. The underlay is detailed as a single line for simplicity and is indicative only. Building paper type and method of installation should comply with underlay manufacturers recommendations and NZBC regulations.

CHANGE IN CLADDING

MC760 Rev. 1.0 RESIDENTIAL VERTICAL CLADDING

Sheet **B** 13 / 18 Date JAN 2023 Reference RVMC760 Scale 1:2





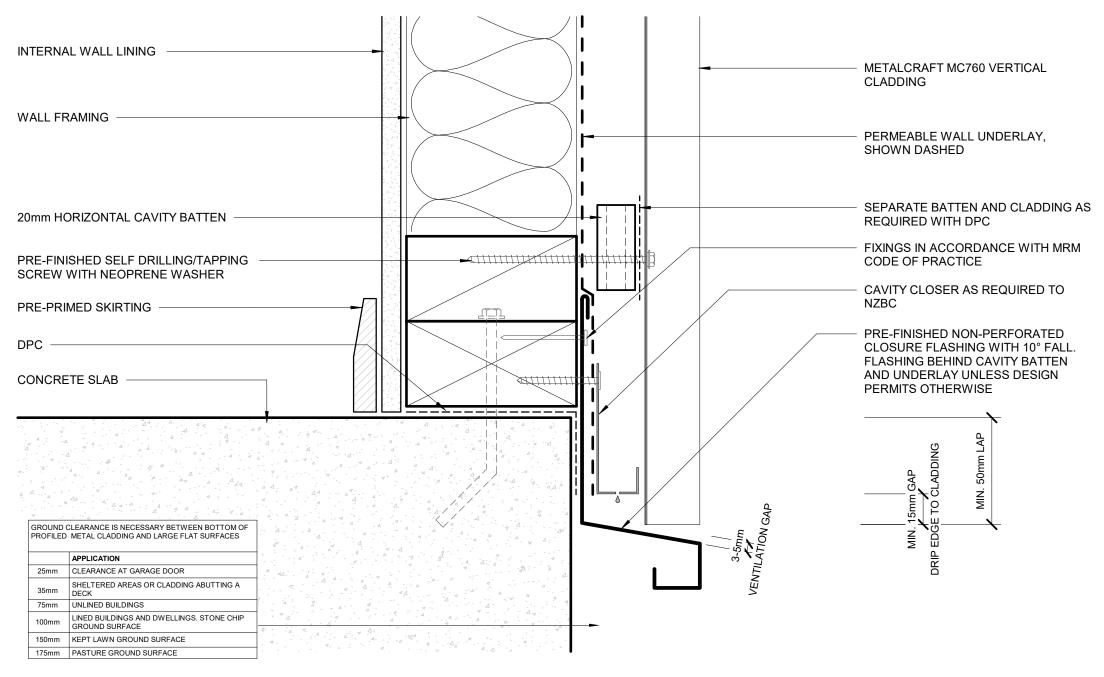
DISCLAIMER:

All details are to be used for indicative purposes only and the designer should consult both the MRM code of practice version 3.0 / 2022, E2 and all other relevant building codes Details of the supporting mechanisms are indicative only. Compliance of the supporting mechanisms is the responsibility of the designer. Construction detail can vary for wall cladding. The underlay is detailed as a single line for simplicity and is indicative only. Building paper type and method of installation should comply with underlay manufacturers recommendations and NZBC regulations.

**CLADDING ABUTMENT** 

MC760 Rev. 1.0 RESIDENTIAL VERTICAL CLADDING

Sheet **B 14 / 18** Date JAN 2023 Reference RVMC760 Scale 1:2



### Metalcraft www.metalcraftgroup.co.nz

DISCLAIMER:
All details are to be used for indicative purposes only and the designer should consult both the MRM code of practice version 3.0 / 2022, E2 and all other relevant building codes

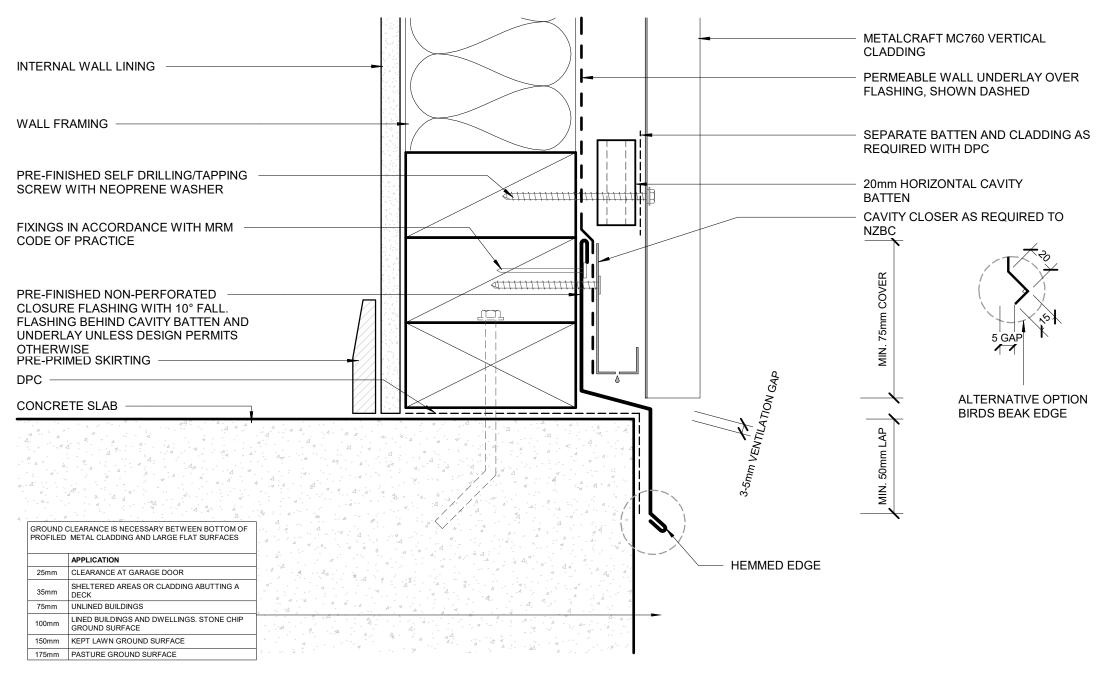
Details of the supporting mechanisms are indicative only. Compliance of the supporting mechanisms is

the responsibility of the designer. Construction detail can vary for wall cladding. The underlay is detailed as a single line for simplicity and is indicative only. Building paper type and method of installation should comply with underlay manufacturers recommendations and NZBC regulations.

**BOTTOM OF CLADDING (FLUSH)** 

MC760 Rev. 1.0 RESIDENTIAL VERTICAL CLADDING

Sheet **B** 15 / 18 Date JAN 2023 Scale 1:2 Reference RVMC760






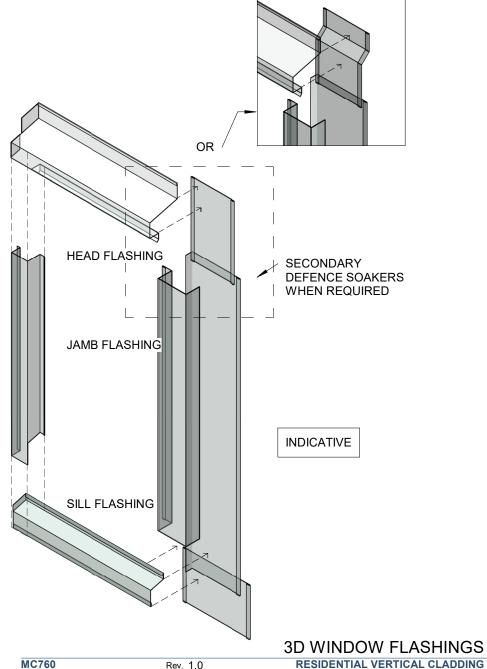
the responsibility of the designer. Construction detail can vary for wall cladding. The underlay is detailed as a single line for simplicity and is indicative only. Building paper type and method of installation should comply with underlay manufacturers recommendations and NZBC regulations.

#### BOTTOM OF CLADDING (RECESSED)

MC760 Rev. 1.0 RESIDENTIAL VERTICAL CLADDING

Sheet **B** 16 / 18 Date JAN 2023 Scale 1:2 Reference RVMC760





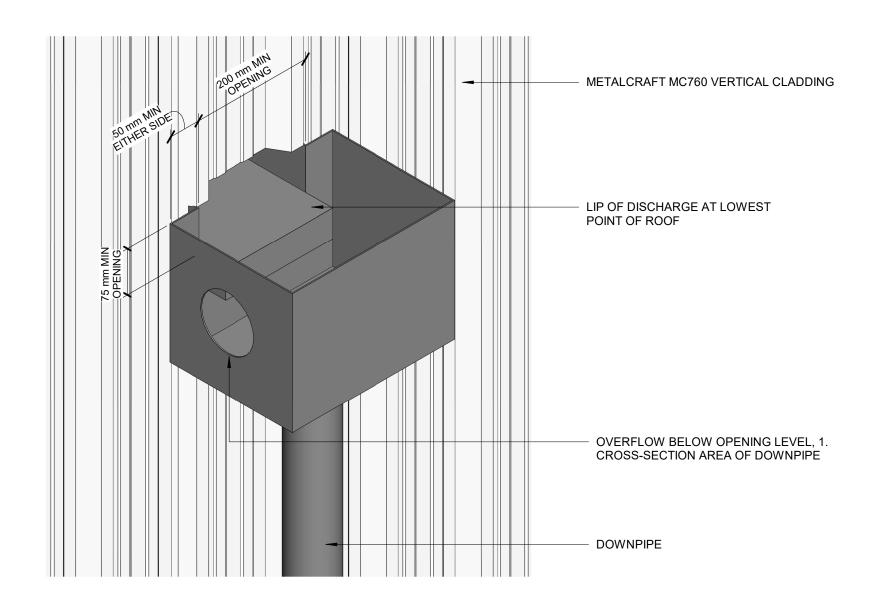
Metalcraft www.metalcraftgroup.co.nz

DISCLAIMER:
All details are to be used for indicative purposes only and the designer should consult both the MRM code of practice version 3.0 / 2022, E2 and all other relevant building codes
Details of the supporting mechanisms are indicative only. Compliance of the supporting mechanisms is the responsibility of the designer. Construction detail can vary for wall cladding. The underlay is detailed as a single line for simplicity and is indicative only. Building paper type and method of installation should comply with underlay manufacturers recommendations and NZBC regulations.

Date JAN 2023 Reference RVMC760

Sheet **B** 17 / 18

Scale





DISCLAIMER:

All details are to be used for indicative purposes only and the designer should consult both the MRM code of practice version 3.0 / 2022, E2 and all other relevant building codes

Details of the supporting mechanisms are indicative only. Compliance of the supporting mechanisms is the responsibility of the designer. Construction detail can vary for wall cladding. The underlay is detailed as a single line for simplicity and is indicative only. Building paper type and method of installation should comply with underlay manufacturers recommendations and NZBC regulations.

3D RAINWATER HEAD

MC760 Rev. 1.0 RESIDENTIAL VERTICAL CLADDING

Sheet **B** 18 / 18 Date JAN 2023 Reference RVMC760 Scale