Corrugate

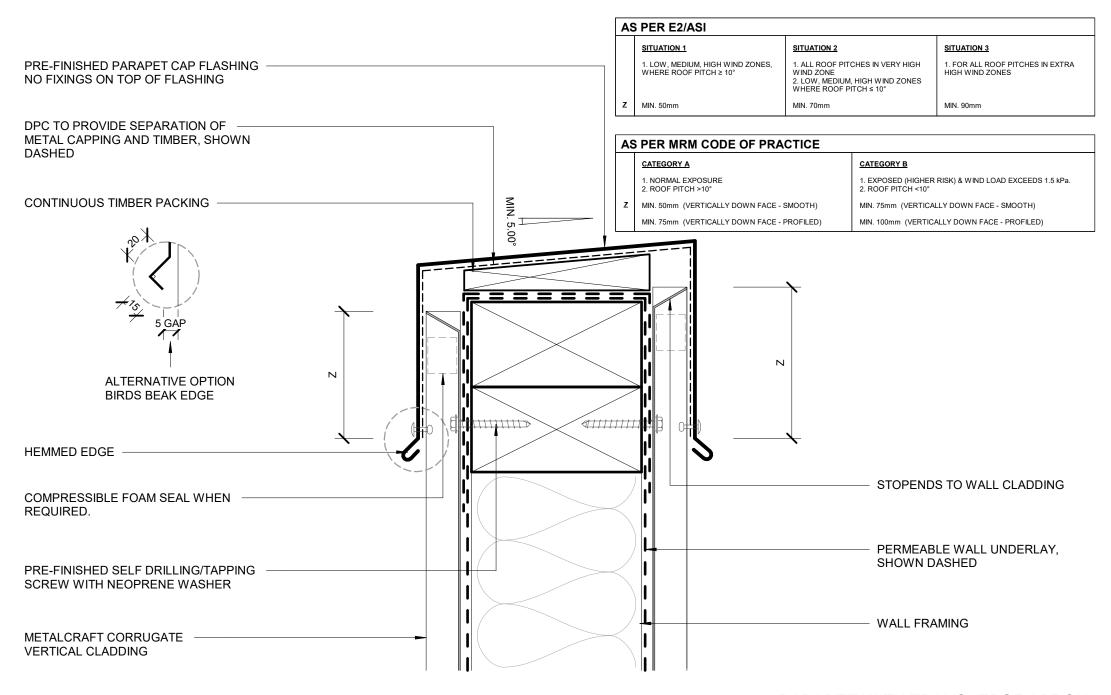
RESIDENTIAL VERTICAL CLADDING - DIRECT FIX

<u>DETAIL LIST</u>		Revision	<u>Date</u>
C 00 / 15	COVER SHEET		
C 01 / 15	PARAPET WITH TRANSVERSE APRON	1.0	JAN 2023
C 02 / 15	SCUPPER W/ RAINWATER HEAD	1.0	JAN 2023
C 03 / 15	SOFFIT	1.0	JAN 2023
C 04 / 15	WINDOW HEAD	1.0	JAN 2023
C 05 / 15	WINDOW SILL	1.0	JAN 2023
C 06 / 15	WINDOW JAMB	1.0	JAN 2023
C 07 / 15	INTERNAL CORNER	1.0	JAN 2023
C 08 / 15	EXTERNAL CORNER	1.0	JAN 2023
C 09 / 15	SOAKER FLASHING	1.0	JAN 2023
C 10 / 15	CHANGE IN CLADDING	1.0	JAN 2023
C 11 / 15	CLADDING ABUTMENT	1.0	JAN 2023
C 12 / 15	BOTTOM OF CLADDING (FLUSH)	1.0	JAN 2023
C 13 / 15	BOTTOM OF CLADDING (RECESSED)	1.0	JAN 2023
C 14 / 15	3D WINDOW FLASHINGS	1.0	JAN 2023
C 15 / 15	3D RAINWATER HEAD	1.0	JAN 2023

SUITABLE UP TO RISK MATRIX OF 20, HOWEVER CORRUGATE ON CAVITY IS RECOMMENDED









DISCLAIMER:
All details are to be used for indicative purposes only and the designer should consult both the MRM code of practice version 3.0 / 2022, E2 and all other relevant building codes

Details of the supporting mechanisms are indicative only. Compliance of the supporting mechanisms is

the responsibility of the designer. Construction detail can vary for wall cladding. The underlay is detailed as a single line for simplicity and is indicative only. Building paper type and method of installation should comply with underlay manufacturers recommendations and NZBC regulations.

PARAPET WITH TRANSVERSE APRON

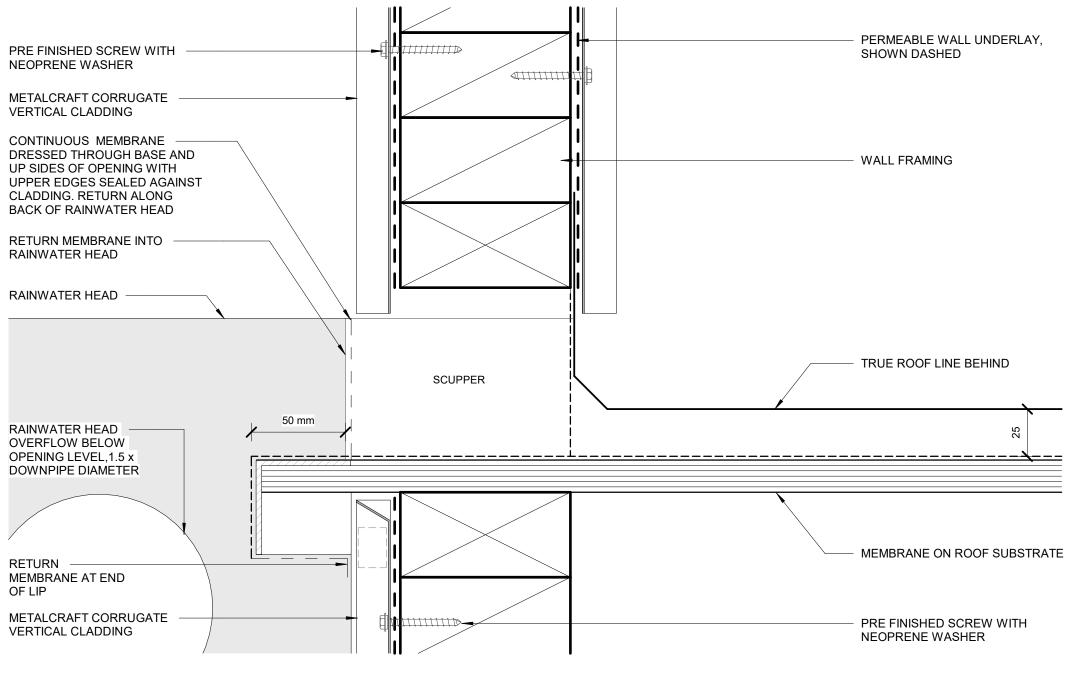
Rev. 1.0 Corrugate

RESIDENTIAL DIRECT FIX **VERTICAL CLADDING**

Date JAN 2023 Reference RVCG DF

Scale 1:2

Sheet C 01 / 15





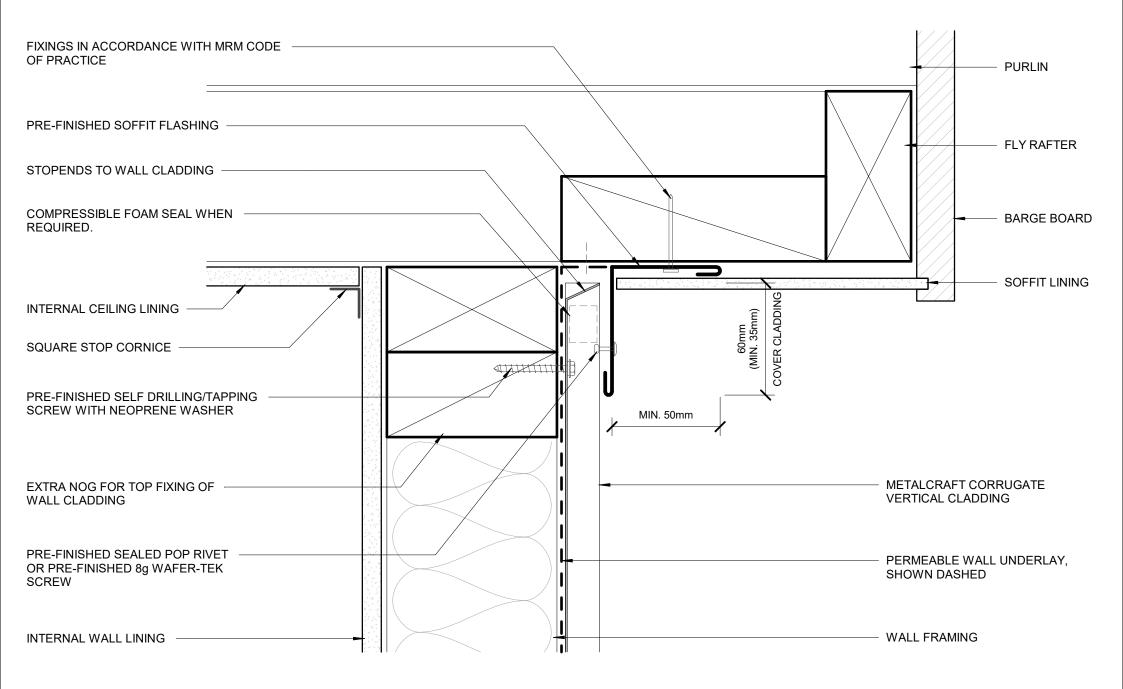
DISCLAIMER:
All details are to be used for indicative purposes only and the designer should consult both the MRM code of practice version 3.0 / 2022, E2 and all other relevant building codes Details of the supporting mechanisms are indicative only. Compliance of the supporting mechanisms is the responsibility of the designer. Construction detail can vary for wall cladding. The underlay is detailed as a single line for simplicity and is indicative only. Building paper type and method of installation should comply with underlay manufacturers recommendations and NZBC regulations.

SCUPPER W/ RAINWATER HEAD

Corrugate Rev. 1.0 **RESIDENTIAL DIRECT FIX VERTICAL CLADDING**

Reference RVCG DF Date JAN 2023 Scale 1:2

Sheet C 02 / 15





DISCLAIMER:
All details are to be used for indicative purposes only and the designer should consult both the MRM code of practice version 3.0 / 2022, E2 and all other relevant building codes Details of the supporting mechanisms are indicative only. Compliance of the supporting mechanisms is the responsibility of the designer. Construction detail can vary for wall cladding. The underlay is detailed as a single line for simplicity and is indicative only. Building paper type and method of installation should comply with underlay manufacturers recommendations and NZBC regulations.

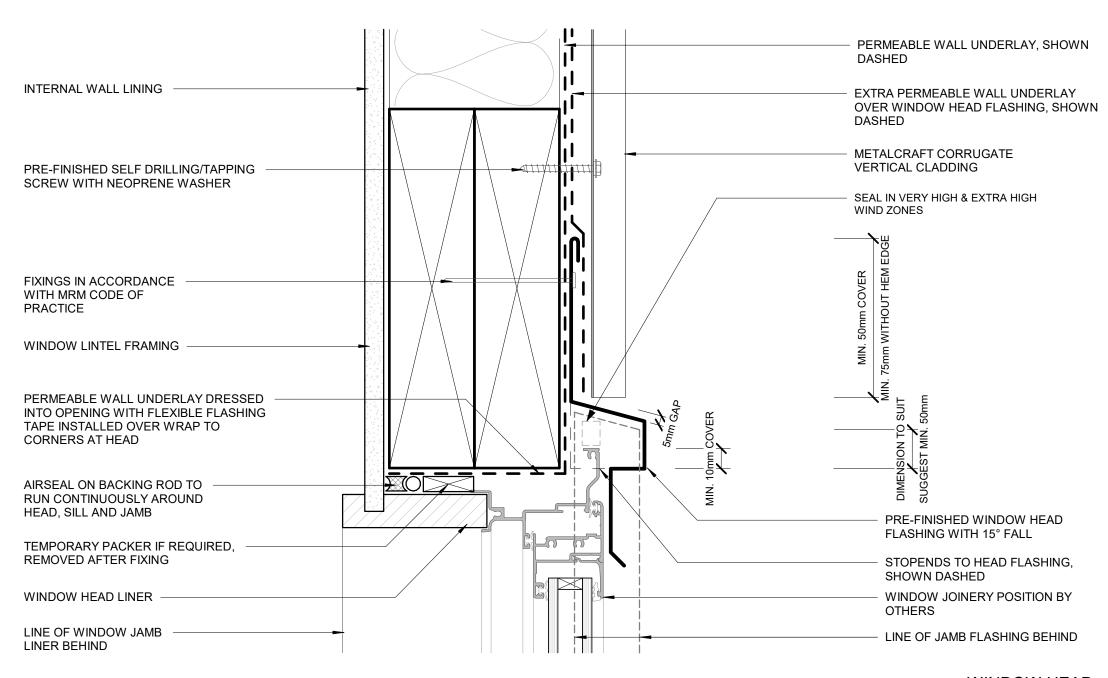
Corrugate Rev. 1.0 **RESIDENTIAL DIRECT FIX VERTICAL CLADDING**

Date JAN 2023 Reference RVCG DF

Scale 1:2

Sheet C 03 / 15

SOFFIT





DISCLAIMER:
All details are to be used for indicative purposes only and the designer should consult both the MRM code of practice version 3.0 / 2022, E2 and all other relevant building codes
Details of the supporting mechanisms are indicative only. Compliance of the supporting mechanisms is the responsibility of the designer. Construction detail can vary for wall cladding. The underlay is detailed as a single line for simplicity and is indicative only. Building paper type and method of installation should comply with underlay manufacturers recommendations and NZBC regulations.

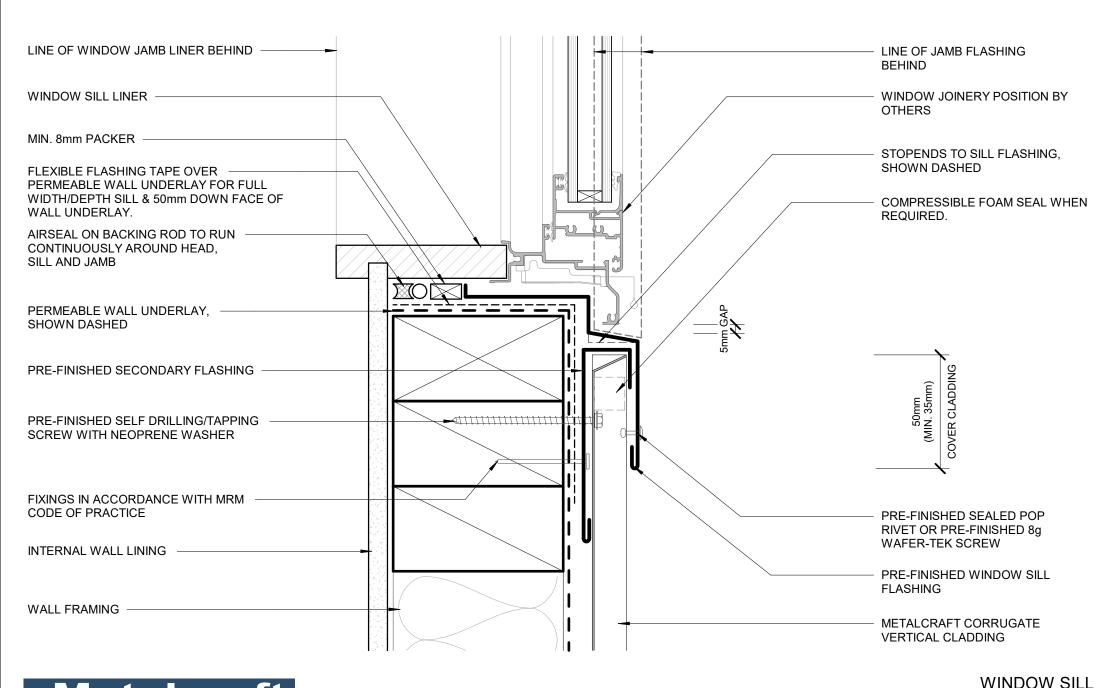
WINDOW HEAD

Rev. 1.0 **RESIDENTIAL DIRECT FIX VERTICAL CLADDING**

Date JAN 2023 Reference RVCG DF Scale 1:2

Corrugate

Sheet C 04 / 15





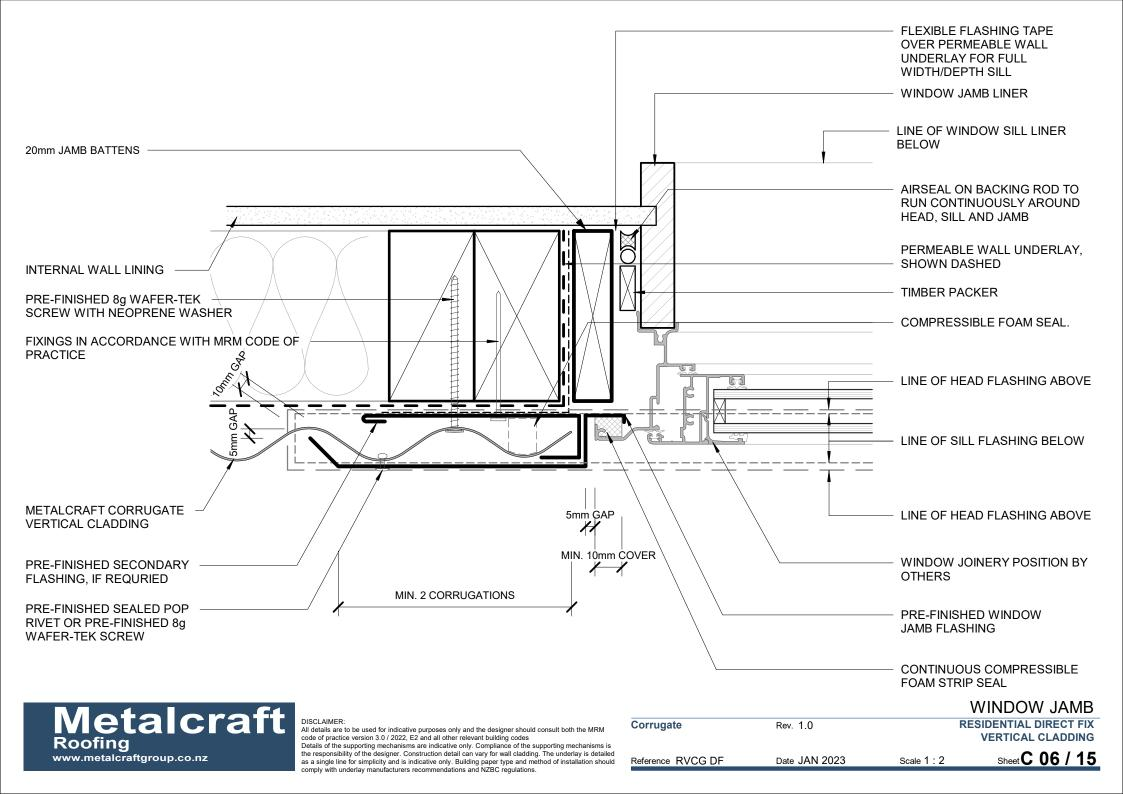
DISCLAIMER:
All details are to be used for indicative purposes only and the designer should consult both the MRM code of practice version 3.0 / 2022, E2 and all other relevant building codes
Details of the supporting mechanisms are indicative only. Compliance of the supporting mechanisms is the responsibility of the designer. Construction detail can vary for wall cladding. The underlay is detailed as a single line for simplicity and is indicative only. Building paper type and method of installation should comply with underlay manufacturers recommendations and NZBC regulations.

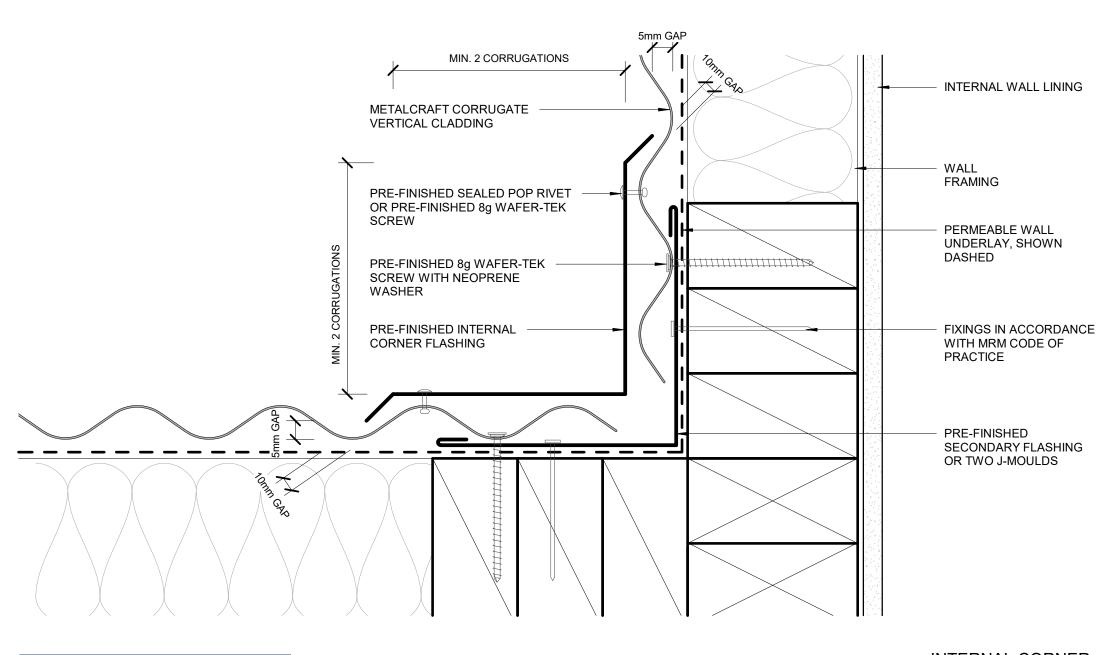
Corrugate Rev. 1.0 **RESIDENTIAL DIRECT FIX VERTICAL CLADDING**

Date JAN 2023 Reference RVCG DF

Scale 1:2

Sheet C 05 / 15





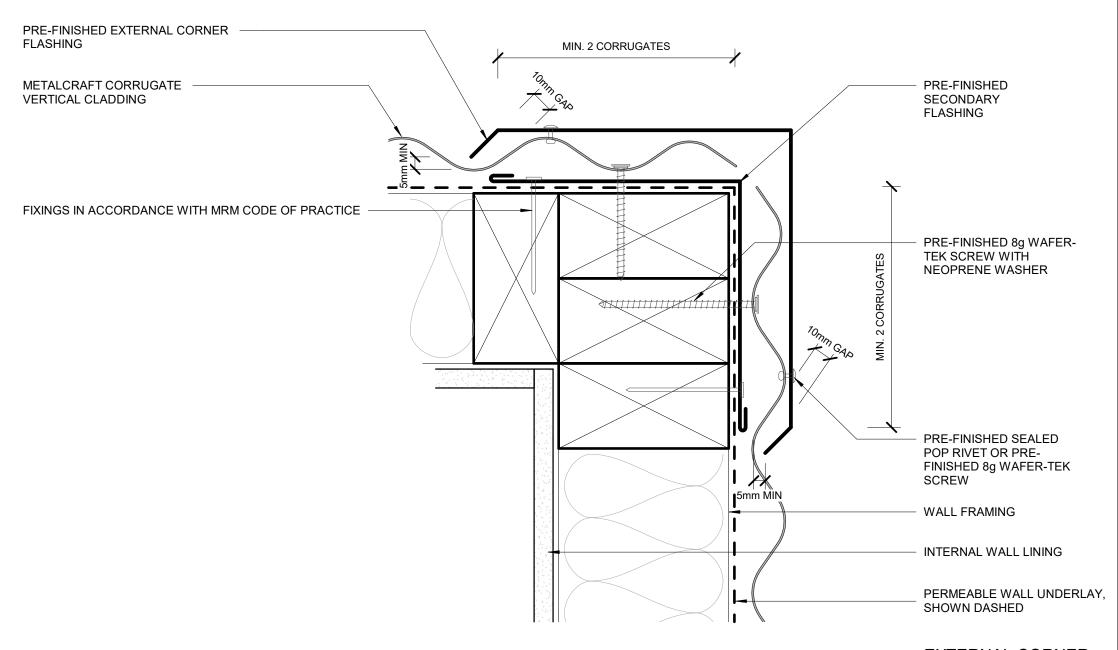


DISCLAIMER:
All details are to be used for indicative purposes only and the designer should consult both the MRM code of practice version 3.0 / 2022, E2 and all other relevant building codes
Details of the supporting mechanisms are indicative only. Compliance of the supporting mechanisms is the responsibility of the designer. Construction detail can vary for wall cladding. The underlay is detailed as a single line for simplicity and is indicative only. Building paper type and method of installation should comply with underlay manufacturers recommendations and NZBC regulations.

INTERNAL CORNER Corrugate Rev. 1.0

RESIDENTIAL DIRECT FIX **VERTICAL CLADDING**

Date JAN 2023 Reference RVCG DF Scale 1:2 Sheet C 07 / 15





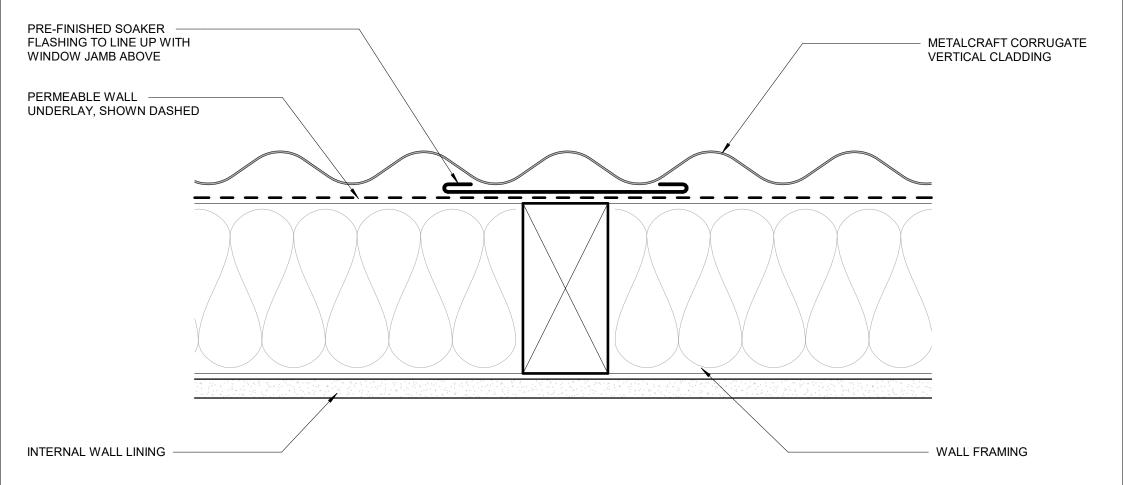
DISCLAIMER:
All details are to be used for indicative purposes only and the designer should consult both the MRM code of practice version 3.0 / 2022, E2 and all other relevant building codes
Details of the supporting mechanisms are indicative only. Compliance of the supporting mechanisms is the responsibility of the designer. Construction detail can vary for wall cladding. The underlay is detailed as a single line for simplicity and is indicative only. Building paper type and method of installation should comply with underlay manufacturers recommendations and NZBC regulations.

EXTERNAL CORNER

Corrugate Rev. 1.0 RESIDENTIAL DIRECT FIX **VERTICAL CLADDING**

Sheet C 08 / 15 Date JAN 2023 Reference RVCG DF Scale 1:2

SOAKER FLASHING ONLY REQUIRED TO LINE UP WITH WINDOW JAMB ABOVE. REFER TO MRM CODE OF PRACTICE VERSION 3.0 /2022 FOR REQUIREMENT.





DISCLAIMER:

All details are to be used for indicative purposes only and the designer should consult both the MRM code of practice version 3.0 / 2022, E2 and all other relevant building codes

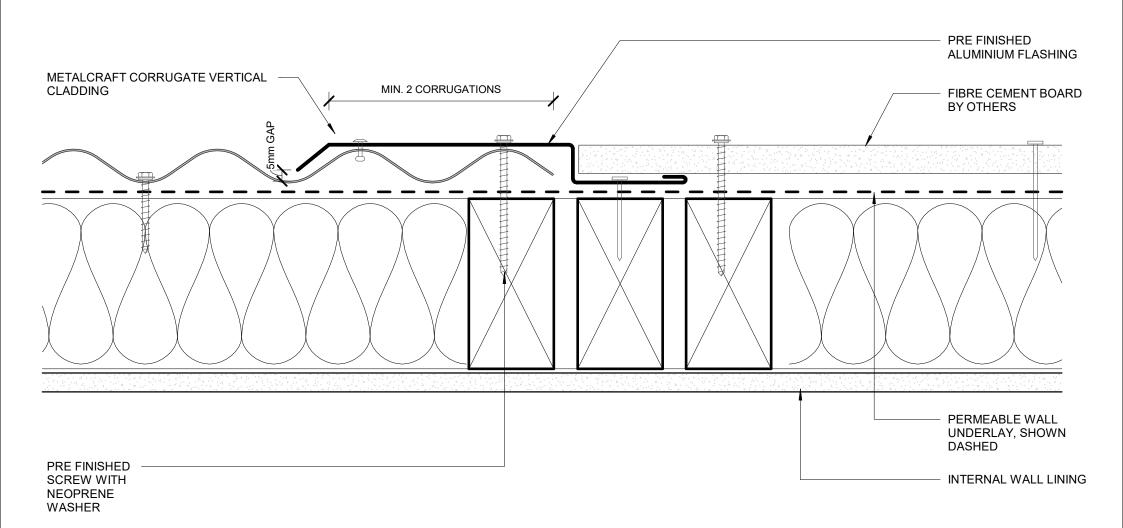
Details of the supporting mechanisms are indicative only. Compliance of the supporting mechanisms is the responsibility of the designer. Construction detail can vary for wall cladding. The underlay is detailed as a single line for simplicity and is indicative only. Building paper type and method of installation should comply with underlay manufacturers recommendations and NZBC regulations.

SOAKER FLASHING

Corrugate Rev. 1.0 RESIDENTIAL DIRECT FIX **VERTICAL CLADDING**

Date JAN 2023 Scale 1:2 Reference RVCG DF

Sheet C 09 / 15



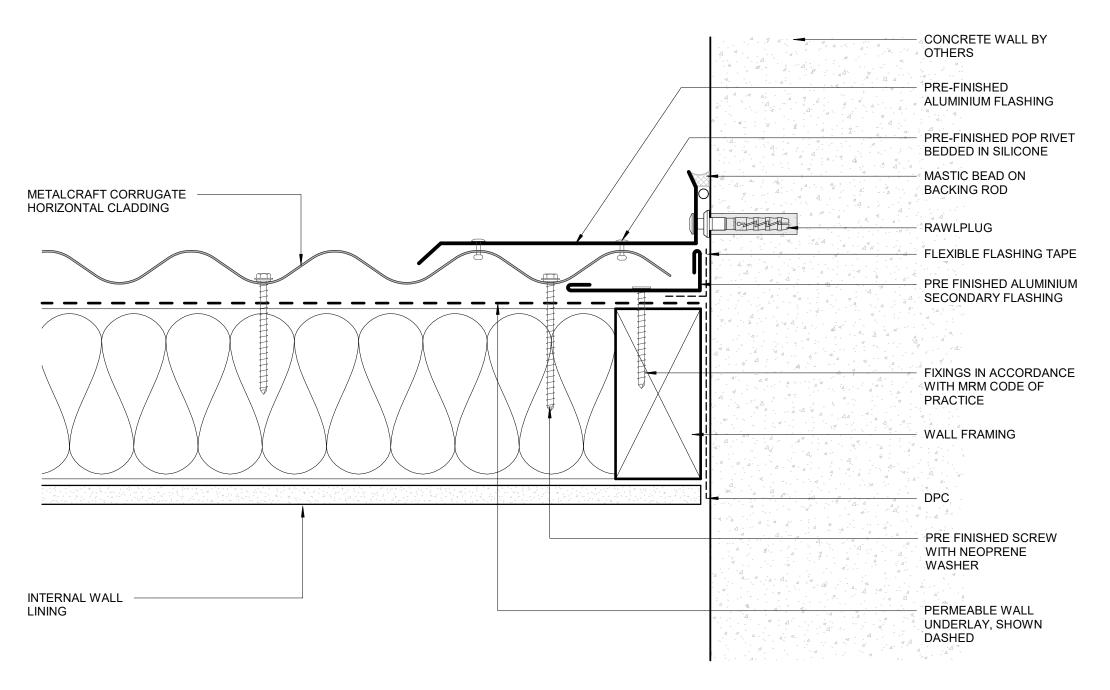


DISCLAIMER:
All details are to be used for indicative purposes only and the designer should consult both the MRM code of practice version 3.0 / 2022, E2 and all other relevant building codes
Details of the supporting mechanisms are indicative only. Compliance of the supporting mechanisms is the responsibility of the designer. Construction detail can vary for wall cladding. The underlay is detailed as a single line for simplicity and is indicative only. Building paper type and method of installation should comply with underlay manufacturers recommendations and NZBC regulations.

CHANGE IN CLADDING

Corrugate Rev. 1.0 RESIDENTIAL DIRECT FIX VERTICAL CLADDING

Sheet C 10 / 15 Date JAN 2023 Scale 1:2 Reference RVCG DF





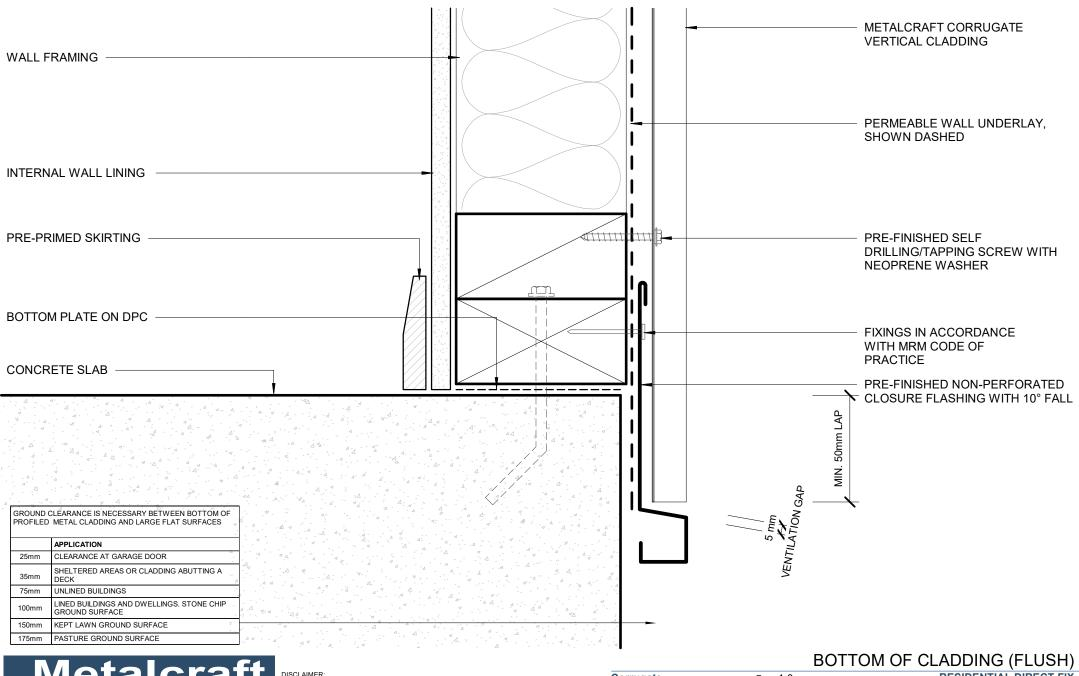
DISCLAIMER:
All details are to be used for indicative purposes only and the designer should consult both the MRM code of practice version 3.0 / 2022, E2 and all other relevant building codes
Details of the supporting mechanisms are indicative only. Compliance of the supporting mechanisms is the responsibility of the designer. Construction detail can vary for wall cladding. The underlay is detailed as a single line for simplicity and is indicative only. Building paper type and method of installation should comply with underlay manufacturers recommendations and NZBC regulations.

CLADDING ABUTMENT

Corrugate Rev. 1.0 **RESIDENTIAL DIRECT FIX VERTICAL CLADDING**

Date JAN 2023 Reference RVCG DF Scale 1:2

Sheet C 11 / 15



etalcraft www.metalcraftgroup.co.nz

DISCLAIMER:
All details are to be used for indicative purposes only and the designer should consult both the MRM code of practice version 3.0 / 2022, E2 and all other relevant building codes Details of the supporting mechanisms are indicative only. Compliance of the supporting mechanisms is the responsibility of the designer. Construction detail can vary for wall cladding. The underlay is detailed as a single line for simplicity and is indicative only. Building paper type and method of installation should comply with underlay manufacturers recommendations and NZBC regulations.

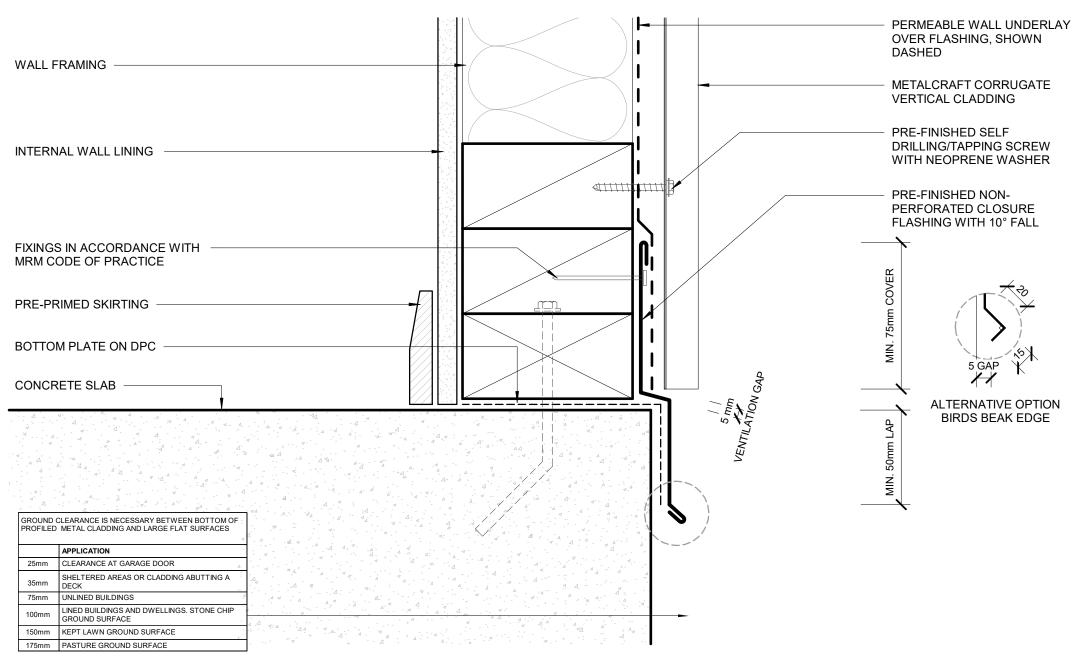
Rev. 1.0 Corrugate

RESIDENTIAL DIRECT FIX VERTICAL CLADDING

Date JAN 2023 Reference RVCG DF

Scale 1:2

Sheet C 12 / 15



Metalcraft www.metalcraftgroup.co.nz

DISCLAIMER:
All details are to be used for indicative purposes only and the designer should consult both the MRM code of practice version 3.0 / 2022, E2 and all other relevant building codes

Details of the supporting mechanisms are indicative only. Compliance of the supporting mechanisms is

the responsibility of the designer. Construction detail can vary for wall cladding. The underlay is detailed as a single line for simplicity and is indicative only. Building paper type and method of installation should comply with underlay manufacturers recommendations and NZBC regulations.

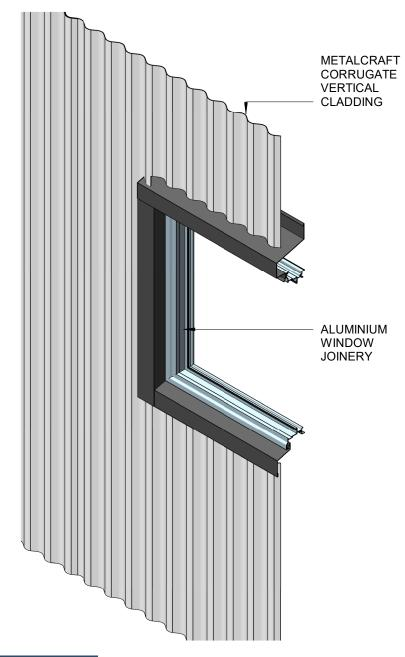
BOTTOM OF CLADDING (RECESSED)

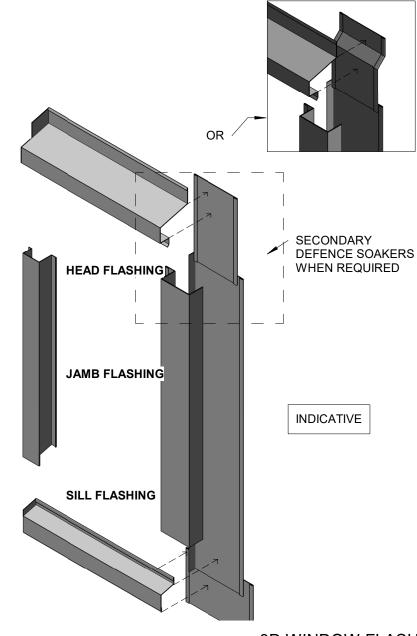
Corrugate Rev. 1.0 RESIDENTIAL DIRECT FIX **VERTICAL CLADDING**

Date JAN 2023 Reference RVCG DF

Scale 1:2

Sheet C 13 / 15





Metalcraft www.metalcraftgroup.co.nz

DISCLAIMER:
All details are to be used for indicative purposes only and the designer should consult both the MRM code of practice version 3.0 / 2022, E2 and all other relevant building codes
Details of the supporting mechanisms are indicative only. Compliance of the supporting mechanisms is the responsibility of the designer. Construction detail can vary for wall cladding. The underlay is detailed as a single line for simplicity and is indicative only. Building paper type and method of installation should comply with underlay manufacturers recommendations and NZBC regulations.

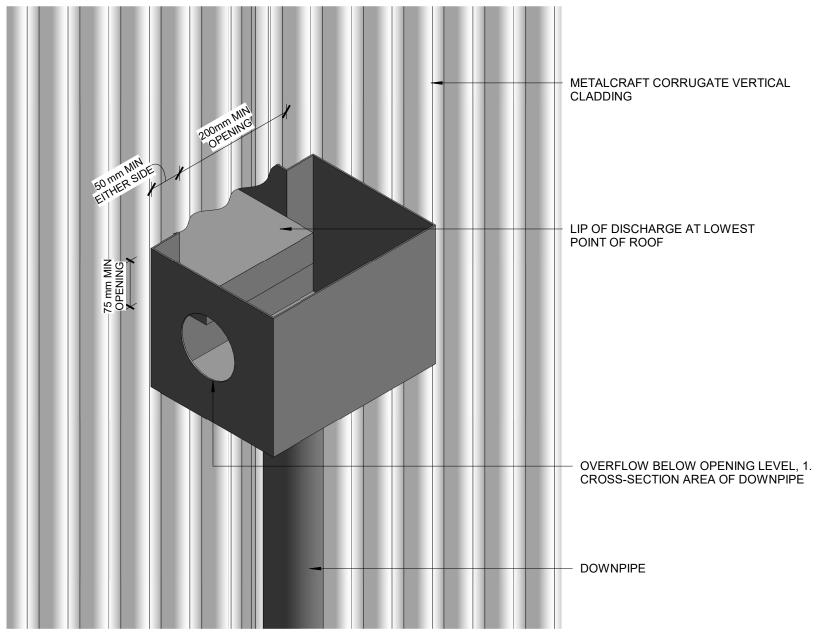
3D WINDOW FLASHINGS

Corrugate Rev. 1.0 RESIDENTIAL DIRECT FIX VERTICAL CLADDING

Date JAN 2023 Reference RVCG DF

Scale

Sheet C 14 / 15





DISCLAIMER:
All details are to be used for indicative purposes only and the designer should consult both the MRM code of practice version 3.0 / 2022, E2 and all other relevant building codes
Details of the supporting mechanisms are indicative only. Compliance of the supporting mechanisms is the responsibility of the designer. Construction detail can vary for wall cladding. The underlay is detailed as a single line for simplicity and is indicative only. Building paper type and method of installation should comply with underlay manufacturers recommendations and NZBC regulations.

3D RAINWATER HEAD

Scale

Corrugate Rev. 1.0 RESIDENTIAL DIRECT FIX VERTICAL CLADDING

Date JAN 2023 Reference RVCG DF

Sheet C 15 / 15